

COMMONWEALTH OF KENTUCKY DEPARTMENT OF REVENUE FRANKFORT, KENTUCKY 40620

42A740(PKT) (10-16)

2016 Kentucky Individual Income Tax Forms



www.revenue.ky.gov



Electronic Filing—It's to your advantage! Choose one of these easy methods!

Federal/State Electronic Filing—Individuals who use a professional tax practitioner to prepare their Kentucky income tax return can file both their state and federal returns by using the E-File Program. With no data entry, you can have your refund in just a few short weeks.

Federal/State Online Filing—This filing method offers the same benefits as the Federal/State E-Filing Program, but you prepare and file your return from the convenience of your own home computer.

TAXPAYER ASSISTANCE—www.revenue.ky.gov

Refund Inquiries—You may check the status of your refund at **www.revenue.ky.gov** or by calling our automated line at (502) 564-1600. These systems are available 24 hours a day, 7 days a week, and are updated nightly.

The following information from your return will be required:

- Your Social Security number shown on the return.
- The exact whole-dollar amount to be refunded to you.

Kentucky Taxpayer Service Centers – Information and forms are available in the following locations:

Ashland 1539 Greenup Avenue, 41101–7695 (606) 920–2037

Bowling Green 201 West Professional Park Court, 42104–3278 (270) 746–7470

Corbin 15100 North US 25E, Suite 2, 40701–6188 (606) 528–3322

Frankfort 501 High Street, 40601-2103

(502) 564–4581 (General Information) (502) 564–3658 (Forms)

Hopkinsville

181 Hammond Drive, 42240–7926 (270) 889–6521 Louisville

600 West Cedar Street 2nd Floor West, 40202–2310 (502) 595–4512

Northern Kentucky Turfway Ridge Office Park 7310Turfway Road, Suite 190 Florence, 41042–4871 (859) 371–9049

Owensboro Corporate Center 401 Frederica Street Building C, Suite 201, 42301 (270) 687–7301

Paducah Clark Business Complex, Suite G 2928 Park Avenue, 42001–4024 (270) 575–7148

Pikeville Uniplex Center, Suite 203 126 Trivette Drive, 41501–1275 (606) 433–7675



What's New

FAMILY SIZE TAX CREDIT—This credit provides benefits to individuals and families at incomes up to 133 percent of the threshold amount based on the federal poverty level. The 2016 threshold amount is \$11,880 for a family size of one, \$16,020 for a family of two, \$20,160 for a family of three and \$24,300 for a family of four or more.

STANDARD DEDUCTION—For 2016, the standard deduction is \$2,460.

SIGNING YOUR RETURN—In addition to signing the tax return, the Department of Revenue is requesting that taxpayers also include a driver's license or state issued identification number. This additional information will assist the Department of Revenue's efforts to protect the taxpayer and their identity. Kentucky has implemented many internal measures along with partnering with outside sources to prevent tax fraud and identity theft. Safeguarding tax information is very important to the Department of Revenue.

INDIVIDUAL INCOME TAX REFUND CONTRIBUTIONS—An individual income taxpayer required to file a return under KRS 141.180 who is entitled to an income tax refund may designate an amount, not to exceed the amount of the refund, to be paid to a selected fund. Effective for taxable years beginning on or after Jan. 1, 2016, new options have been added to the Kentucky Individual Income Tax Return which allow a designation of all or portion of an individual's refund to be contributed to the taxpayer's fund(s) of choice. The new options are as follows:

SPECIAL OLYMPICS KENTUCKY—KRS 141.443 allows an individual's refund to be contributed to Special Olympics Kentucky. Designated funds support health, education and athletic programs serving children and adults with intellectual disabilities in the Special Olympics Kentucky program.

PEDIATRIC CANCER RESEARCH TRUST FUND—KRS 141.445 allows an individual's refund to be contributed to the Pediatric Cancer Research Trust Fund. Designated funds support pediatric cancer research and treatment for Kentucky patients.

RAPE CRISIS CENTER TRUST FUND–KRS 141.447 allows an individual's refund to be contributed to the Rape Crisis Center Trust Fund. Designated funds support centers which serve victims of rape and their families by providing counseling and other support.

KENTUCKY ENERGY EFFICIENCY PRODUCTS TAX CREDIT (FORM 5695-K)—This nonrefundable credit was established by HB 2 in the 2008 General Assembly for tax periods beginning after Dec. 31, 2008, and before Jan. 1, 2016. The nonrefundable credit may be applied against tax imposed under KRS 141.020 or 141.040 and KRS 141.0401. Any unused credit may be carried forward one year. Thus, for tax year 2016 this credit has expired and the only allowable Kentucky Energy Efficiency Products Tax Credit will be any unused credit carryforward from 2015 income tax returns.

PREPAID DEBIT CARD AVAILABLE AS REFUND OPTION—Taxpayers may choose to receive their refund on a prepaid debit card issued by Bank of America by checking the appropriate box under Refund Options. Taxpayers also have the option of receiving the debit card disclosure material in Spanish.

FORM EPAY—This new form was created in order to authorize the Kentucky Department of Revenue and its designated Financial Agent to initiate an ACH electronic funds withdrawal to the financial institution account indicated by the taxpayer for payment of taxes and estimated tax other than at the time of filing the individual income tax return. If the request is being made at the time of filing the individual income Tax Declaration For Electronic Filing should be completed.

ANGEL INVESTOR TAX CREDIT—Effective for taxable years beginning on or after January 1, 2015, KRS 141.396 makes available a nonrefundable personal income tax credit under the Kentucky angel investment credit program to individuals who invest a minimum of \$10,000 in certain Kentucky small businesses with high-growth potential that are engaged in knowledge-based activities, such as bioscience, environmental and energy technology, health and human development, information technology and communications, and materials science and advanced manufacturing, that will further the establishment or expansion of small businesses, create additional jobs, and foster the development of new products and technologies.

General Information

Which form should I file?

File Form 740-EZ if you are a Kentucky resident for the entire year and:

- are filing federal Form 1040EZ.
- file as single.
- do not claim additional credits for being age 65 or over, blind, or a member of the Kentucky National Guard at the end of 2016.
- had only wages, salaries, tips, unemployment compensation, taxable scholarship or fellowship grants, and taxable interest was \$1,500 or less.

File Form 740 if you are a full-year Kentucky resident and:

- have farm, business, rental and/or capital gain income or losses.
- itemize deductions.
- have additions to or subtractions from federal adjusted gross income (see instructions). Schedule M required.
- report on an accrual basis.
- claim Kentucky estimated tax payments.
- have pension income.

File Form 740-NP if you are a nonresident and:

• had income from Kentucky sources.

or are a part-year Kentucky resident and:

- moved into or out of Kentucky during the taxable year.
- had income while a Kentucky resident.
- had income from Kentucky sources while a nonresident.

Computer-Generated Returns and 2-D Bar Code

Most software packages produce a 2-D bar code. The Department of Revenue scans the bar code that contains all of the information needed to process your return. The bar code is printed in the upper right-hand corner of the return when you prepare your return using an approved software package. Last minute changes should be entered into the program and the entire return printed again so that the bar code also contains the correct information. This bar code should not be covered up or marked through. Using the bar code reduces data entry errors for the department and results in a faster refund for you.

Check to be sure your software generates an acceptable form. A list of vendors whose software has been approved is posted on the Internet at **www.revenue.ky.gov**, the Department of Revenue's Web site.

Where to Get Forms

Forms and instructions are available online from the Department of Revenue's Web site at **www.revenue.ky.gov** and at all Kentucky Taxpayer Service Centers. They may also be obtained by writing FORMS, Kentucky Department of Revenue, P. O. Box 518, Frankfort, KY 40602-0518, or by calling (502) 564-3658.

Address Change

If you move after you file your tax return, please notify the Kentucky Department of Revenue of your new address. This can be done by sending a change of address card (available at your local post office) to:Taxpayer Assistance Section, Kentucky Department of Revenue, P.O. Box 181, Station 56, Frankfort, KY 40602-0181. Notification can also be made to any Kentucky Taxpayer Service Center. A list of locations is included in your packet.

Refund Inquiries

You may check the status of your refund at **www.revenue.ky.gov** or by calling our automated line at (502) 564-1600. These systems are available 24 hours a day, 7 days a week, and are updated nightly. The following information from your return will be required:

- Your Social Security Number shown on the return.
- The **exact** whole-dollar amount to be refunded to you.

Information about electronically filed returns should be available within 72 hours of receipt. Information about other refund request filed on paper will be available after the return has completed initial processing (approximately 12 weeks).

Need a Copy of Your Tax Return?

If you need a copy of your tax return, you must send your request in writing to: Taxpayer Assistance Section, Kentucky Department of Revenue, P.O. Box 181, Station 56, Frankfort, KY 40602-0181. Please include your name(s) as it appeared on your return, Social Security number(s), your complete mailing address, and a photo ID. To ensure confidentiality, all requests must include your signature.

How Long Should Records be Kept?

Keep a copy of your tax return, worksheets and records of all items appearing on it (such as Forms W-2 and 1099 or other receipts) until the statute of limitations runs out for that return.

Usually, this is four years from the date the return was due or filed (with extensions), or the date the tax was paid, whichever is later. You should keep some records longer. For example, keep property



records (including those on your home) as long as they are needed to figure the basis of the original or replacement property.

Filing as an Injured Spouse on Your Federal Form 1040?

Kentucky does not recognize the federal injured spouse form. Income tax refunds may be withheld by the department if you owe money to the Kentucky Department of Revenue, another state agency or the Internal Revenue Service.

Kentucky law requires the offset of the entire refund if a joint return is filed. If spouses want to keep their tax liabilities and/or refunds separate, each must file a separate tax form. If you choose to file separately on a combined return, for agencies other than the Department of Revenue, the refund will be apportioned between spouses, based on each spouse's income. The indebted spouse's refund will then be paid to the appropriate agency.

Death of a Taxpayer

If a taxpayer died before filing a return for 2016, the taxpayer's spouse or personal representative may have to file and sign a return for that taxpayer. A personal representative can be an executor, administrator or anyone who is in charge of the deceased taxpayer's property. If the deceased taxpayer did not have to file a return but had tax withheld, a return must be filed to get a refund. The person who files the return should enter "**DECD**" after the deceased taxpayer's name and write "**DECEASED**" and the date of death across the top of the return.

If your spouse died in 2016 and you did not remarry in 2016, you can file jointly or separately on a combined return. The return should show your spouse's 2016 income before death and your income for all of 2016. You can also file jointly or separately on a combined return if your spouse died in 2017 before filing a 2016 return. Write "**Filing as surviving spouse**" in the area where you sign the return. If someone else is the personal representative, he or she must also sign.

Death of Military Personnel Killed in Line of Duty

KRS 141.010(10)(t) exempts all income earned by soldiers killed in the line of duty from Kentucky tax for the year during which the death occurred and the year prior to the year during which the death occurred.

The exemption applies to tax years beginning after December 31, 2001. The income exclusion applies to all income from all sources of the decedent, not just military income. The exclusion includes all federal and state death benefits payable to the estate or any beneficiaries.

Amended returns may be filed for the year the soldier was killed in the line of duty and the year prior to the year of death. The amended returns must be filed within the statute of limitations period; four years from the due date, the extended due date or the date the tax was paid, whichever is later. If a combined return was filed, the exclusion would apply to the income reported in Column A or Column B of the Kentucky return attributable to the military member. If a joint return was filed, the income must be separated accordingly. Refunds will be issued in the names on the original return. Beneficiaries or estates that received death benefits that were included in a Kentucky return may file an amended return to request a refund of taxes paid on the benefit.

The Department of Revenue will use the Veterans Administration definition for "in the line of duty," which states that a soldier is in the line of duty when he is in active military service, whether on active duty or authorized leave; unless the death was the result of the person's own willful misconduct.

Income Tax Withholding for 2017

If the amount you owe or the amount you overpaid is large, you may want to change the amount of income tax withheld from your 2017 pay. To do so you must file a new Form K-4 with your employer.

The Family Size Tax Credit is based on modified gross income and the size of the family. See instructions for Lines 20 and 21 for further explanation of these limitations. Changes have been made to the Special Withholding Exemption Certificate (Form K-4E) to reflect the Family Size Tax Credit. If you do not expect to have any tax liability for the current year and you meet the modified gross income requirements, you may be entitled to claim exemption from withholding of Kentucky income tax. The Special Withholding Exemption Certificate (Form K-4E) can be downloaded at http://revenue.ky.gov/ Withholding/Pages/Employer-Payroll-Withholding.aspx, the Department of Revenue's Web site.

2017 Estimated Tax Payments

Persons who reasonably expect to have income in excess of \$5,000 from which no Kentucky income tax will be withheld may be required to make estimated tax payments on Form 740-ES. However, if the amount of estimated tax is \$500 or less, no estimated payments are required. Persons who do not prepay at least 70 percent of the tax liability may be subject to a 10 percent penalty for underpayment of estimated tax. If you are required to make estimated tax payments you may also be subject to interest if the payments are not made timely. Prepayments for 2017 may be made through withholding, a credit forward of a 2016 overpayment or estimated tax installment payments.

Estimated tax installments may now be made electronically using Form EPAY, or when electronically filing your return using Form 8879-K, or through mailing a 740-ES with payment.

The instructions for Form 740-ES include a worksheet for calculating the amount of estimated tax due and for making installment payments. These forms may be obtained from the Kentucky Department of Revenue, P. O. Box 518, Frankfort, KY 40602-0518, or any KentuckyTaxpayer Service Center, or by calling (502) 564-3658.

Return Adjustments

If the Department of Revenue adjusts your return and you do not understand the adjustment, you may write to Taxpayer Assistance, Kentucky Department of Revenue, P.O. Box 181, Station 56, Frankfort, KY 40602-0181 or call (502) 564-4581. If you disagree with an adjustment made to your return, you may appeal that adjustment by submitting a written protest within 45 days of notification.

Amended Returns

If you discover that you omitted deductions or otherwise improperly prepared your return, you may obtain a refund by filing an amended return within four years of the due date of the original return. You are required to file an amended return to report omitted income. You may obtain Form 740-X by contacting a Kentucky Taxpayer Service Center or writing FORMS, Kentucky Department of Revenue, P. O. Box 518, Frankfort, KY 40602-0518. You may also download Form 740-X at www.revenue.ky.gov, the Department of Revenue's Web site.

Federal Audit Adjustments



Taxpayers who have received a final determination of an Internal Revenue Service audit must submit a copy to the department within 30 days of its conclusion. The information should be submitted to the Individual Governmental Program Section, Kentucky Department of Revenue, P.O. Box 1074, Station 68, Frankfort, KY 40602-1074.

Confidentiality

Kentucky Revised Statute 131.190 requires the Department of Revenue to maintain strict confidentiality of all taxpayer records. No employee of the Department of Revenue may divulge any information regarding the tax returns, schedules or reports required to be filed. However, the Department of Revenue is not prohibited from providing evidence to or testifying in any court of law concerning official tax records. Also, Department of Revenue employees or any other person authorized to access confidential state information are prohibited from intentionally viewing such information without an official need to view.

The department may provide official information on a confidential basis to the Internal Revenue Service or to any other governmental agency with which it has an exchange of information agreement whereby the department receives similar or useful information in return. Individuals who receive a federal extension are not required to request a separate Kentucky extension. They can meet the requirements by attaching a copy of the application for automatic federal extension to the Kentucky return.

IRS extensions by *e-file* (by personal computer or a tax professional)—Attach a copy of Form 4868 with the confirmation number in the lower righthand corner of the form or a copy of the electronic acknowledgment.

Military Personnel—Kentucky residents who are in the military are often granted extensions for tax filings when serving outside the United States. Any extension granted for federal income tax purposes will be honored for Kentucky income tax purposes.

Combat Zone Extension—Members of the Army, Navy, Marines, Air Force, or Public Health Service of the United States government who serve in an area designated as a combat zone by presidential proclamation shall not be required to file an income tax return and pay the taxes, which would otherwise become due during the period of service, until 12 months after the service is completed. Members of the National Guard or any branch of the Reserves called to active duty to serve in a combat zone are granted the same extension.

Interest and Penalties—Interest at the "tax interest rate" applies to any income tax paid after the original due date of the return. If the amount of tax paid by the original due date is less than 75 percent of the tax due, a **late payment penalty** may be assessed (minimum penalty is \$10).

Interest and penalty charges can be avoided or reduced by sending payment with your extension request by the due date. If you wish to make a payment prior to the due date of your return when using the:

- (1) Kentucky Extension—Complete Section II, Kentucky Extension PaymentVoucher, of the Application for Extension of Time to File, Form 40A102, and send with payment. Write "KY Income Tax—2016" and your Social Security number(s) on the face of the check.
- (2) Federal Automatic Extension—Make a copy of the lower portion of the federal Application for Automatic Extension, Form 4868, and send with payment. Write "KY Income Tax-2016" and your Social Security number(s) on the face of the check.

Personal Property Forms

Kentucky business taxpayers are reminded to report all taxable personal property, except motor vehicles, owned on January 1 to either the property valuation administrator in the county of residence (or location of business) or the Office of Property Valuation in Frankfort. Tangible personal property is

to be reported on the Tangible Personal Property Tax Return, Form 62A500. The due date for this return is May 15.



Do not mail this return with your income tax return; use a separate envelope.

Extension of Time to File

Taxpayers who are unable to file a return by April 18 may request an extension. Taxpayers may elect to file this request electronically or by mailing the extension to the Department of Revenue on or before the due date of the return. The request must state a reasonable cause for the inability to file. Inability to pay is not an acceptable reason. Acceptable reasons include, but are not limited to, destruction of records by fire or flood and serious illness of the taxpayer. Extensions are limited to six months. A copy of the Kentucky extension request must be attached to the return. Kentucky Department of Revenue Mission Statement

As part of the Finance and Administration Cabinet, the mission of the Kentucky Department of Revenue is to administer tax laws, collect revenue, and provide services in a fair, courteous, and efficient manner for the benefit of the Commonwealth and its citizens.

* * * * * * * * * * * * * * * * * * *

The Kentucky Department of Revenue does not discriminate on the basis of race, color, national origin, sex, age, religion, disability, sexual orientation, gender identity, veteran status, genetic information or ancestry in employment or the provision of services.

2016 FEDERAL/KENTUCKY INDIVIDUAL INCOME TAX DIFFERENCES

Kentucky income tax law is based on the federal income tax law in effect on December 31, 2013. The Department of Revenue generally follows the administrative regulations and rulings of the Internal Revenue Service in those areas where no specific Kentucky law exists. The chart below provides a quick reference guide to the major federal/Kentucky differences. It is not intended to be all inclusive. Items not listed may be referred to the Department of Revenue to determine Kentucky tax treatment.

	PROVISION	FEDERAL TAX TREATMENT	KENTUCKY TAX TREATMENT
1.	Interest from Federal Obligations	Taxable	Exempt
2.	Retirement Income from:		Partially exempt if retired
	Commonwealth of Kentucky Retirement Systems	Taxable	after December 31, 1997; exempt if retired before
	Kentucky Local Government Retirement Systems	Taxable	January 1, 1998; Schedule P may be required
	Federal and Military Retirement Systems	Taxable	
3.	Pensions and Annuities Starting After 7/1/86 and Before 1/1/90	3-year recovery rule eliminated	3-year recovery rule retained
4.	Other Pension and Annuity Income	Taxable	100% excludable up to \$41,110 per taxpayer; Schedule P may be required
5.	Benefits from U.S. Railroad Retirement Board	May be taxable	Exempt; Schedule P may be required
	Social Security Benefits	May be taxable	Exempt
	Capital Gains on Sale of Kentucky Turnpike Bonds	Taxable Exempt	Exempt Taxable
	Other States' Municipal Bond Interest Income Kentucky Local Government Lease Interest Payments	Taxable	Exempt
	Long-Term Care Insurance Premiums Paid With After-Tax Dollars	Limited deduction as self-employed health insurance	100% adjustment to gross
11.	Medical and Dental Insurance Premiums Paid With After-Tax Dollars	Limited deduction as self-employed health insurance	100% adjustment to gross income
12.	Capital Gains on PropertyTaken by Eminent Domain	Taxable	Exempt
13.	Election Workers—Income for Training or Working at Election Booths	Taxable	Exempt
14.	Artistic Contributions	Noncash contribution allowed as itemized deduction	Appraised value allowed as itemized deduction or adjustment to income
15.	State Income Taxes	Deductible	Nondeductible
16.	Leasehold Interest—Charitable Contribution	May be deductible	Deductible; Schedule HH required
17.	Kentucky UnemploymentTax Credit	No credit allowed	\$100 per certified employee; Schedule UTC required
18.	Work Opportunity Credit (federal Form 5884)	Tax credit allowed; wage expense reduced by amount of credit	No credit allowed; entire wage expense is deductible
19.	Welfare to Work Credit (federal Form 8861)	Tax credit allowed; wage expense reduced by amount of credit	No credit allowed; wage expense reduced by amount of federal credit
	Child and Dependent Care Credit	Tax credit based on expenses	20% of federal credit
	Family Size Tax Credit Education Tuition Tax Credit	No credit allowed Tax credit based on expenses	Decreasing tax credit allowed Credit allowed
23.	Taxpayer Who May be Claimed as Dependent on Another's Return (i.e., full-time student)	May not claim self	Form 8863-K required May claim self
	Child's Income Reported by Parent National Tobacco Settlement TLAP Income	Permitted; taxed at parent's rate Taxable	Not permitted Exempt
	Quota Buyout (including imputed interest)		
	Domestic Production Activities Deduction	Deductible	Deductible; may be limited
	Active Duty Military Pay	Taxable Deductible	Exempt Nondeductible
20.	Certain Business Expenses of Reservists	Deductible	Nondeddollble

INSTRUCTIONS 2016 FORM 740

Do You Have to File a Kentucky Return?

If you were a Kentucky resident for the entire year, your filing requirement depends upon your family size, modified gross income, Kentucky adjusted gross income and income from self-employment. You must file if your modified gross income exceeds the amount in Chart A and your Kentucky adjusted gross income exceeds the amount in Chart B.

Complete your federal tax return first. If you are not required to file a federal tax return, see instructions for Line 5.

MODIFIED GROSS INCOME AND FAMILY SIZE (Use With Chart A)

Family Size—Consists of yourself, your spouse if married and living in the same household and qualifying children. For the purposes of computing the Family Size Tax Credit, the maximum family size is four.

Qualifying Dependent Child—Means a qualifying child as defined in Internal Revenue Code Section 152(c), and includes a child who lives in the household but cannot be claimed as a dependent if the provisions of Internal Revenue Code Section 152(e)(2) and 152(e)(4) apply. In general, to be a taxpayer's qualifying child, a person must satisfy four tests:

- **Relationship**—The taxpayer's child or stepchild (whether by blood or adoption), foster child, sibling or stepsibling, or a descendant of one of these.
- **Residence**—Has the same principal residence as the taxpayer for more than half the tax year. A qualifying child is determined without regard to the exception for children of divorced or separated parents. Other federal exceptions apply.
- Age—Must be under the age of 19 at the end of the tax year, or under the age of 24 if a full-time student for at least five months of the year, or be permanently and totally disabled at any time during the year.
- **Support**—Did not provide more than one-half of his/her own support for the year.

Modified Gross Income—Modified gross income is the greater of federal adjusted gross income adjusted to include interest income derived from municipal bonds (non-Kentucky) and lump-sum pension distributions not included in federal adjusted gross income; *or* Kentucky adjusted gross income adjusted to include lump-sum pension distributions not included in federal adjusted gross income.

Chart A

If Your Family Size is:		Your <i>Modified Gross</i> Income is greater than:
Two Three	and and	\$11,880 \$16,020 \$20,160 \$24,300

KENTUCKY ADJUSTED GROSS INCOME (Use Chart B if Modified Gross Income is Greater Than the Amounts in Chart A)

Kentucky Adjusted Gross Income—Consists of your federal adjusted gross income plus any additions and subtractions from Schedule M, Modifications to Federal Adjusted Gross Income.

Ohar	
Char If Your Filing Status is:	T B Your Kentucky Adjusted Gross Income is greater than:
Single Person— Under age 65	and \$ 2,960
Single Person— Age 65 or over or blind	and \$ 4,960
Single Person— Age 65 or over and blind	and \$ 6,460
Taxpayer and Spouse— Both under age 65	and \$ 3,460
Taxpayer and Spouse— One age 65 or over	and \$ 5,460
Taxpayer and Spouse— Both age 65 or over	and \$ 6,760

TAXPAYERS WITH SELF-EMPLOYMENT INCOME—Must file a Kentucky individual income tax return regardless of the amount of Kentucky adjusted gross income used in the Chart B if you have gross receipts from self-employment in excess of modified gross income for your family size in Chart A.



TIP: Even though the filing requirements are not met, an income tax return must be filed to claim a refund of the Kentucky taxes withheld.

FILING REQUIREMENTS (Continued)

Part-time or part-year workers may have income taxes withheld from their paychecks even though the filing requirements are not met. An income tax return must be filed to claim a refund of the Kentucky taxes withheld.

A child meeting the filing requirements must file a return even though being claimed as a dependent by the parent. Kentucky income tax law contains no special provisions for taxing the income of a minor child at the parent's tax rates nor the reporting of income of a child on the parent's return.

Generally, all income of Kentucky residents, regardless of where it was earned, is subject to Kentucky income tax.

Nonresidents and part-year residents must report income on Form 740-NP.

Military Personnel-MILITARY PAY EXCLUSION-Effective for taxable years beginning on or after January 1, 2010, all military pay received by active duty members of the Armed Forces of the United States, members of reserve components of the Armed Forces of the United States, and members of the National Guard will be exempt from Kentucky income tax. KRS 141.010(10)(u)

Soldiers will claim the exemption by excluding military pay when filing a Kentucky individual income tax return starting with the 2010 return. Provided the military member has no income other than military pay, he or she would not be required to file a Kentucky income tax return. The military pay exemption applies to all Kentucky military members regardless of where the member is stationed. Kentucky income tax should no longer be withheld from checks received for military pay, beginning January 1, 2010. If Kentucky income tax is incorrectly withheld from a soldier's military pay, the Department of Revenue will refund the tax withheld.

Kentucky residents who are in the military are often granted extensions for military service when serving outside the United States. Any extension granted for federal income tax purposes will be honored for Kentucky income tax purposes.

For Fiscal Year Filers Only-Most people pay taxes for a calendar year. However, if you file for a taxable year other than a calendar year or for part of a year, enter the beginning and ending dates of that year on the line at the top of the form.

When and Where to File

The income tax return for calendar year 2016 must be postmarked or submitted electronically no later than April 18, 2017, to avoid penalties and interest. Mail to:

APRIL 2017													
s	м	т	w	т	F	s							
2	3	4	5	6	7	1 8							
9	10	1 C	2	13	14	15							
16 23 30	10 17 24	20)9 ∠6	20 27	21 28	22 29							

Refund/Other Returns

Kentucky Department of Revenue P. O. Box 856970 Louisville, KY 40285-6970

Pay Returns

Kentucky Department of Revenue P. O. Box 856980 Louisville, KY 40285-6980

Taxpayers who expect refunds should file as early as possible to receive refunds promptly. If you have your tax return prepared by another person, you may wish to mail the return yourself in order to ensure prompt filing.

Social Security Number—You are required to provide your social security number per Section 405, Title 42, of the United States Code. This information will be used to establish your identity for tax purposes only.

Political Party Fund Designation

You may designate \$2 of your taxes to either the Democratic or Republican party if you have a tax liability of at least \$2 (\$4 for married persons filing joint returns). Fifty cents will be paid to the corresponding political organization in your county of residence and the remainder will be paid to the respective state political party. This designation will not increase your tax or decrease your refund. You may make this designation by checking the applicable box. A taxpayer and spouse may

each make a designation. Persons making no designation should check the "No Designation" box.



Reporting Periods and Accounting Procedures

Kentucky law requires taxpayers to report income on the same calendar or fiscal year and to use the same methods of accounting as required for federal income tax purposes. Any federally approved change in accounting period or methods must be reported to the Kentucky Department of Revenue. Attach a copy of the federal approval.

Changes to federal income tax law made after the Internal Revenue Code reference date contained in KRS 141.010(3) shall not apply for purposes of Chapter 141 unless adopted by the General Assembly.

Filing Status

Legal liabilities are affected by the choice of filing status. Married persons who file joint or combined returns are jointly and severally liable for all income taxes due for the period covered by the return. That is, each spouse may be held legally responsible for payment of taxes on income earned by the other. If spouses want to credit the refund of one against the liability of the other or combine their tax liabilities or refunds, they must file a combined return. If spouses want to keep their tax liabilities and/or refunds separate, each must file a separate tax form.



Check the box that describes your filing status. If you are married, filed a joint federal return and both you and your spouse had income, you may be able to reduce your tax by using Filing Status 2 rather than Filing Status 3.

Filing Status 1, Single–Use this filing status if you are unmarried, divorced, widowed, legally separated by court decree, or if you filed as "Head of Household" or "Qualifying Widow(er)" on your federal return.

Filing Status 2, Married Filing Separately on This Combined Return—Use this filing status to report your incomes individually but on only one tax form. You do this by filling in both Columns A and B. You may file separately on this combined return regardless of whether you filed jointly or separately for federal purposes if both you and your spouse had income. This filing status usually results in a lower tax than Filing Status 3.

Each spouse must claim his or her own income and deductions. The total of Line 5, Columns A and B, must equal your and your spouse's federal adjusted gross income.

Filing Status 3, Married Filing Joint Return—Use this filing status if you and your spouse choose to file a joint return even if one spouse had no income. Jointly means that you and your spouse add your incomes together and report in Column B. If both you and your spouse have income, it may be to your benefit to use Filing Status 2.

Filing Status 4, Married Filing Separate Returns – If using this filing status, you and your spouse must file two separate tax forms. When filing separate returns, the name and Social Security number of each spouse must be entered on both returns. Enter the spouse's Social Security number in the block provided, and enter the name on Line 4.

Adjusted Gross Income

LINE 5, Federal Adjusted Gross Income

Enter the total amount of your federal adjusted gross income from your federal income tax return in Column B if Filing Status 1, 3 or 4 is used. Use Column A only when entering your spouse's income on a combined return (Filing Status 2). When using Filing Status 2, Columns A and B, Line 5, must equal your federal adjusted gross income. **(Do not confuse federal adjusted gross income with federal taxable income shown on the federal return.)**

Where taxpayer and spouse have filed a joint return for federal income tax purposes and have not elected to file a joint Kentucky income tax return, each spouse must claim his or her own income and deductions.

If you are not required to file a federal income tax return, enter on Line 5 the total of wages, salaries, tips, fees, commissions, bonuses, other payments for personal services, taxable scholarships and fellowships, taxable interest and dividends, trade or business income, unemployment compensation and all other income from sources within and without Kentucky including amounts not reported on attached wage and tax statements. If you have income not supported by a wage and tax statement, attach a supporting schedule showing the source and amount.

Determining Kentucky Adjusted Gross Income—Kentucky law requires that the individual income tax return begin with federal adjusted gross income and be adjusted for any differences to arrive at Kentucky adjusted gross income. Schedule M is designed to make "additions to" federal adjusted gross income and provides for "subtractions from" federal adjusted gross income. For a list of differences, see the Federal/Kentucky Individual IncomeTax Differences chart and the line-by-line instructions.

LINE 6—Additions to Federal Adjusted Gross Income—Enter amount from Schedule M, Part I, Line 8.

LINE 8—Subtractions from Federal Adjusted Gross Income—Enter amount from Schedule M, Part II, Line 20.

LINE 9—Kentucky Adjusted Gross Income—Subtract Line 8 from Line 7. This is your Kentucky Adjusted Gross Income.

Taxable Income

LINE 10, Deductions—Taxpayers may elect to itemize deductions or elect to use the standard deduction of \$2,460. *If one spouse itemizes deductions, the other must itemize.* See specific instructions for Schedule A.

Itemizers, complete Schedule A and enter allowable deductions on Line 10.

Nonitemizers, enter the standard deduction of \$2,460. If married filing separately on a combined return, enter \$2,460 in both Columns A and B. If filing a joint return, only one \$2,460 standard deduction is allowed.

LINE 11—Subtract Line 10 from Line 9. This is your **Taxable Income**.

Тах

LINE 12—Determining Your Tax

Tax Table or Computation—An optional tax table is located elsewhere in this publication for your convenience. You may use this table whether or not you itemize. Married taxpayers filing separately on a combined return may use the tax table or the tax rate schedule, or one spouse may use the tax table and the other the tax rate schedule. If you choose not to use the tax table, compute your tax using the tax rate schedule below.

Tax Rate Schedule

If taxable amount is:	Tax is:
\$3,000 or less	2% of taxable amount
over \$3,000 but not over \$4,000	\$60 plus 3% of amount over \$3,000
over \$4,000 but not over \$5,000	\$90 plus 4% of amount over \$4,000
over \$5,000 but not over \$8,000	\$130 plus 5% of amount over \$5,000
over \$8,000 but not over \$75,000	\$280 plus 5.8% of amount over \$8,000
over \$75,000	\$4,166 plus 6% of amount over \$75,000

Farm Income Averaging, Schedule J-If you elect

farm income averaging on your federal return, you may also use this method for Kentucky. The amount of income you may average is limited



to the amount elected for federal purposes. Enter tax from Schedule J, Line 22, on Form 740, Line 12, and check the box for "Schedule J." Attach completed Schedule J. LINE 13, Lump-sum Distribution – Special 10–Year Averaging – Kentucky allows a special 10-year averaging method for determining tax on lump-sum distributions received from certain retirement plans that qualify for federal 10-year averaging. If this special method is used for federal purposes, Form 4972-K, KentuckyTax on Lump-Sum Distributions, and Schedule P, Pension Income Exclusion, must be filed with Form 740. Enter tax from Form 4972-K and check the box.

Recycling Composting Recapture—Enter amount from Schedule RC-R and check the box.

Distilled Spirits Recapture—Enter amount from Schedule DS-R and check the box.

Angel Investor Recapture—Enter amount of Angel investor income tax credit recapture and check the box.

If Form 4972-K, Schedule RC-R, Schedule DS-R and/or you had an angel investor recapture, add the amounts together and enter the total on Line 13.

LINE 15—Enter amounts from page 3, Section A. See instructions for Section A.

LINE 17—Enter amounts from page 3, Section B. See instructions for Section B.

LINE 19, Total Tax Liability—Married taxpayers filing a combined return must add the amounts on Line 18, Columns A and B, and enter the sum on Line 19. Other taxpayers should enter the amount from Line 18, Column B, on Line 19.

LINE 20 and LINE 21, Family Size Tax Credit — The Family Size Tax Credit is based on modified gross income (MGI) and the size of the family. If your total MGI is \$32,319 or less, you may qualify for Kentucky Family Size Tax Credit.

STEP ONE—Determine your family size. Check the box on Line 20 to the right of the number that represents your family size.

Family Size—Consists of yourself, your spouse if married and living in the same household and qualifying children.

Family Size 1 is an individual either single, or married living apart from his or her spouse for the entire year. You may qualify for the Family Size Tax Credit even if you are claimed as a dependent on your parent's tax return.

Family Size 2 is an individual with one qualifying child or a married couple.

Family Size 3 is an individual with two qualifying children or a married couple with one qualifying child.

Family Size 4 is an individual with three or more qualifying children or a married couple with two or more qualifying children.

Qualifying Dependent Child—Means a qualifying child as defined in Internal Revenue Code Section 152(c), and includes a child who lives in the household but cannot be claimed as a dependent if the provisions of Internal Revenue Code Section 152(e)(2) and 152(e)(4) apply. In general, to be a taxpayer's qualifying child, a person must satisfy four tests:

Relationship—Must be the taxpayer's child or stepchild (whether by blood or adoption), foster child, sibling or stepsibling, or a descendant of one of these.

Residence—Has the same principal residence as the taxpayer for more than half the tax year. A qualifying child is determined without regard to the exception for children of divorced or separated parents.

Age—Must be under the age of 19 at the end of the tax year, or under the age of 24 if a full-time student for at least five months of the year, or be permanently and totally disabled at any time during the year.

Support—Did not provide more than one-half of his/her own support for the year.

STEP Two—Determine modified gross income.

FORM 740 WORKSHEET FOR COMPUTATION OF MODIFIED GROSS INCOME FOR FAMILY SIZE TAX CREDIT

(a)	Enter your federal adjusted gross income from Line 5. If zero or less, enter zero	(a)
(b)	If married filing separately on a combined return or married filing separate returns and living	
	in the same household, enter your spouse's federal adjusted gross income. If zero or less, enter zero	(b)
(c)	Enter tax-exempt interest from municipal bonds (non-Kentucky)	(c)
(d)	Enter amount of lump-sum distributions not included in federal adjusted gross income (federal Form 4972)	(d)
(e)	Enter total of Lines (a), (b), (c) and (d)	(e)
(f)	Enter your Kentucky adjusted gross income from Line 9. If zero or less, enter zero	(f)
(g)	If married filing separately on a combined return or married filing separate returns and living in the same	
	household, enter your spouse's Kentucky adjusted gross income from Line 9. If zero or less, enter zero	(g)
(h)	Enter amount of lump-sum distributions not included in adjusted gross income (Kentucky Form 4972-K)	(h)
(i)	Enter total of Lines (f), (g) and (h)	(i)
(j)	Enter the greater of Line (e) or (i). This is your Modified Gross Income.	
	Use this amount to determine if you qualify for the Family Size Tax Credit	(j)

STEP THREE—Use the Family Size Table to look up the percentage of credit and enter in the space provided on Line 21.

Family Size		One		Two	r I	Three	Four	Credit		
If MGI	is over	is not over	is over is not over		is over is not over		is over	is not over	Percentage is	
	\$	\$ 11,880	\$	\$16,020	\$	\$20,160	\$	\$24,300	100	
	11,880	12,355	16,020	16,661	20,160	20,966	24,300	25,272	90	
	12,355	12,830	16,661	17,302	20,966	21,773	25,272	26,244	80	
	12,830	13,306 17,3		17,942	21,773	22,579	26,244	27,216	70	
	13,306	13,781	17,942	18,583	22,579	23,386	27,216	28,188	60	
01	13,781	14,256	18,583	19,224	23,386	24,192	28,188	29,160	50	
0	14,256	14,731	19,224	19,865	24,192	24,998	29,160	30,132	40	
	14,731	15,088	19,865	20,345	24,998	25,603	30,132	30,861	30	
	15,088	15,444	20,345	20,826	25,603	26,208	30,861	31,590	20	
	15,444	15,800	20,826	21,307	26,208	26,813	31,590	32,319	10	
	15,800		21,307		26,813		32,319		0	

STEP FOUR—Multiply tax from Line 19 by the percentage and enter on Line 21. This is your Family Size Tax Credit.

LINE 23, Education Tuition Tax Credit—Complete Form 8863–K to claim this credit. See form and instructions.

LINE 25, Child and Dependent Care Credit—Enter in the space provided the amount of credit calculated on federal Form 2441, Line 9, for child and dependent care expenses. Multiply this amount by 20 percent (.20), and enter result on Line 25.

If you do not meet the filing requirements to file a federal income tax return but would have been entitled to the federal child and dependent care credit, you may claim the child and dependent care credit for Kentucky purposes. Complete and attach federal Form 2441, state on the form "did not meet federal filing requirements" and follow instructions for Line 25.

LINE 27, Kentucky Use Tax

Important Reminder from the Department of Revenue About Out-of-State Purchases:

If you made <u>untaxed</u> purchases from out-of-state retailers, the use tax line on your return should contain a number.

Like every other state that has a sales tax, Kentucky has a use tax that requires that out-of-state purchases of tangible personal property or digital property for use in Kentucky be taxed at the same amount as if they had taken place in Kentucky and subjected to Kentucky's sales tax. This ensures equality of treatment between in-state and out-of-state transactions. Although the use tax has been in the tax code since 1960, it is now more relevant than ever because of the increasing percentage of online sales. Pursuant to KRS 139.330, a 6 percent use tax is due if you make out-of-state purchases for storage, use or other consumption in Kentucky and did not pay at least 6 percent state sales tax to the seller at the time of purchase. For example, if you order from catalogs, make purchases through the Internet, or shop outside Kentucky for items such as clothing, shoes, jewelry, cleaning supplies, furniture, computer equipment, pre-written computer software, office supplies, books, souvenirs, exercise equipment or subscribe to magazines, you may owe use tax to Kentucky. It is important to remember that use tax applies *only* to items purchased from a retailer outside Kentucky, including another country, which would have been taxed if purchased in Kentucky.

For your convenience, a Use Tax Calculation Worksheet and Optional Use Tax Table are provided below. The Optional Use Tax Table is designed for those purchases of less than \$1,000. If you made <u>untaxed</u> out-of-state purchases in amounts under \$1,000, but do not have records readily available that show the amount of those purchases, you may use the Optional Use Tax Table below to estimate the compensating use tax based on your Kentucky Adjusted Gross Income (KYAGI). All <u>untaxed</u> purchases in the amount of \$1,000 or greater must be accounted for on an actual basis using the Use Tax Calculation Worksheet. Failure to timely report may result in assessment of penalty and interest in addition to the tax amount due.

Optional Use Tax Table	Use Tax Calculation	Worksheet
KY AGI* Tax \$0 - \$10,000	Call 502-564-5170 for assistance.	
\$30,001 - \$40,000\$28 \$40,001 - \$50,000\$36 \$50,001 - \$75,000\$50 \$75,001 - \$100,000\$70	 Purchases of \$0 to \$1,000 x 6 percent (.06) OR Use Tax Table Amount 	\$
Above \$100,000 Multiply AGI by 0.08% (0.0008)	 Purchases of \$1,000 or more x 6 percent (.06) 	\$
* AGI from Line 9 on KY Form 740 or KY Form 740-NP or Line 1 on KY Form 740-EZ.	 Total UseTax Due (add lines 1 and 2) 	\$
	Report this amount on Form 740 or 74 Line 9.	0-NP, Line 27; or 740-EZ,

Credit Against the Kentucky Use Tax Due

You may reduce or eliminate the amount of Kentucky use tax due by the amount of state sales tax paid to the out-of-state seller on the same transaction. The reduction may not exceed the amount of Kentucky use tax due on the purchase. For example, if Georgia state sales tax of 4 percent is paid, only the additional 2 percent is due to Kentucky, or if Illinois state sales tax of 6.25 percent is paid, no additional Kentucky use tax is due. Sales tax paid to a city, county or another country cannot be used as a credit against Kentucky use tax due.

Need more information about use tax?

Visit our Web site at: www.revenue.ky.gov

Call or write: Kentucky Department of Revenue Attention: UseTax P.O. Box 181, Station 53 Frankfort, KY 40602-0181



Monday—Friday 8 a.m.—5:00 p.m., ET (502) 564-5170 LINE 30(a), TaxWithheld—Enter the amount of 2016 Kentucky income tax withheld by your employer(s). This amount is shown on wage and tax statements, including Forms 1099 and W-2G, which you must attach to Form 740 in the designated area.

You will not be given credit for Kentucky income tax withheld unless you attach the wage and tax statements or other supporting documents reflecting Kentucky withholding.

Employers are required to give these statements to employees no later than January 31, 2017. If by March 1 you are unable to obtain a wage and tax statement from an employer, contact the Department of Revenue for instructions.

You may not claim credit for tax **withheld** by another state. Within certain limitations, Kentucky residents may claim a credit for nonrefundable individual income tax **paid** to other states. See Section A, Line 5.

Local government occupational, license or income tax must not be included on Line 30(a).

LINE 30(b), Estimated Tax Paid—Enter Kentucky estimated tax payments made for 2016 and amounts credited from the 2015 return.

Also, include on Line 30(b) payments prepaid with extension requests. Identify as "prepaid with extension."

LINE 30(c), Refundable Certified Rehabilitation Credit— Enter 2016 approved refundable certified rehabilitation credit per KRS 141.382(1)(b).

LINE 30(d), Film Industry Tax Credit—Enter 2016 approved refundable film industry tax credit per KRS 141.383. Attach Schedule K-1, if applicable.

LINE 31—Total of amounts on Lines 30(a) through 30(d).

Compare the amounts on Lines 29 and 31. If Line 31 is larger than Line 29, subtract Line 29 from Line 31. Enter the difference on Line 32. This is the **AMOUNT OVERPAID**.

If Line 31 is smaller than Line 29, you owe additional tax. Subtract Line 31 from Line 29. Enter on Line 37. For instructions on payment, see Line 40, Amount You Owe.

LINE 32, Amount Overpaid — If you have an overpayment on Line 32 you may have all of this amount refunded to you. You also may contribute all or part of it to the Nature and Wildlife Fund, the Child Victims' Trust Fund, the Veterans' Program Trust Fund, the Breast Cancer Research and Education Trust Fund, the Farms to Food BanksTrust Fund, Local HistoryTrust Fund, Special Olympics Kentucky, Pediatric Cancer Research Trust Fund, Rape Crisis Center Trust Fund and/or credit all or part of it toward your 2017 estimated tax.

Voluntary Refund Contributions

Donations to the following funds are voluntary and amounts donated will reduce your refund. You may contribute all or a portion of your overpayment to one or more of the following funds. Enter the amount you wish to contribute on the appropriate lines.

LINE 33(a), Nature and Wildlife Fund—Contributions will purchase and protect Kentucky's finest natural areas as state nature preserves and for nongame species protection. The Kentucky Department of Fish and Wildlife Resources and the Kentucky State Nature Preserves Commission



work together to protect Kentucky's rare plants and animals; and acquire the most naturally outstanding forests, wetlands and prairies in order to provide a home for Kentucky's unique and diverse wildlife. Your tax deductible contributions play a critical

role in protecting the wildlands that make Kentucky famous. Contributions may also be made directly to the Nature and Wildlife Fund, c/o the Kentucky State Nature Preserves Commission, or c/o the Kentucky Department of Fish and Wildlife Resources, Frankfort, KY 40601.

Help keep the Bluegrass state green!

Kentucky Department of Fish and Wildlife Resources: http://www.fw.ky.gov

Kentucky State Nature Preserves Commission: http://naturepreserves.ky.gov

LINE 33(b), Child Victims' Trust Fund (CVTF)—Contributions to this fund finance regional and statewide prevention programs which utilize innovative strategies to provide children with personal safety skills, teach adults how to keep children safe

from child sexual abuse and exploitation, and inform the public about mandatory reporting of suspected child abuse. The CVTF also provides partial reimbursement for child sexual abuse medical exams at



Children's Advocacy Centers across the state. This fund is administered through the Attorney General's office and relies on tax-deductible contributions and private donations. *Contributions may be made directly to the Child Victims' Trust Fund, Office of Victims Advocacy, 1024 Capital Center Drive, Suite 200, Frankfort, KY 40601. For more information call (502) 696-5312.*

LINE 33(c), Veterans' Program Trust Fund-Contributions



to this fund are administered by a Board of Directors. The Trust Fund is used to provide services to veterans that are not already resourced by state law or federal appropriation. In an effort to recognize the service and sacrifice of Kentucky's deserving veterans, the fund supports

programs such as state veterans nursing homes, state veterans cemeteries, homeless veterans transition facilities, transportation for disabled veterans and other veteran related projects. *Contributions may also be made directly to the Kentucky Veterans' Program Trust Fund, 1111B Louisville Road, Frankfort, KY 40601.*

LINE 33(d), Breast Cancer Research and Education Trust Fund Contribution—Contributions will be used to fund breast cancer research, education, awareness, treatment and screening. Additional information may be obtained from the Division of Women's Health, (502) 564-3236 or at

http://chfs.ky.gov/dph/info/dwh/. Contributions may also be made directly to the state Department for Public Health, Division of Administration and Financial Management, 275 East Main Street, HS1GWA, Frankfort, KY 40621, (502) 564-6663.



LINE 33(e), Farms to Food Banks Trust Fund Contribution— Contributions to this fund are used to offset farmers' costs for providing surplus Kentucky-grown fruits and vegetables to food banks. Cash flow for farmers is strengthened while access to healthy food among struggling Kentuckians is increased. This fund is administered by the Kentucky Department of Agriculture. *Contributions can also be made*



directly to the Farms to Food Banks Trust Fund, c/o the Kentucky Department of Agriculture, 500 Mero Street, Capital Plaza Tower, 7th Floor, Frankfort, KY 40601, (502) 564-4696.

LINE 33(f), Local History Trust Fund – Contributions to this fund support grants for local history organizations—museums, cemetery preservation groups, educators, genealogical societies and more—that help preserve their communities' heritage as well as share their role in Kentucky's development and the lasting impact they have made on our commonwealth and nation. The fund is administered through the Kentucky Historical Society. Contributions may also be made directly to the Local History Trust Fund, Kentucky Historical Society, 100 W. Broadway, Frankfort, KY 40601.

LINE 33(g), Special Olympics Kentucky—Contributions will help Special Olympics Kentucky provide confidence and self-esteem building sports programs for more than 7,800 athletes with intellectual disabilities in Kentucky. They will

also help Special Olympics Kentucky provide more than 1,000 free medical screenings through our Healthy Athletes Program and give small children with intellectual disabilities a head start through our Young Athletes program. Contributions will also



support our school-based programs that help build bridges and foster understanding between students with intellectual disabilities and their peers. *Contributions can also be made directly to Special Olympics Kentucky, 105 Lakeview Ct., Frankfort, KY 40601.*

Help Special Olympics Kentucky Change Lives!

Special Olympics Kentucky http://www.soky.org

LINE 33(h), Pediatric Cancer Research Trust Fund – Contributions will be used to fund pediatric cancer research

and treatment for Kentucky patients. Additional information may be obtained from the Division of Prevention and Quality Improvement, (502) 564-7996 or at http://chfs.ky.gov/dph/info/dpqi/cd. *Contributions may also be made directly to the Pediatric Cancer Research Trust Fund, Department* for Public Health, Division of Prevention and Quality Improvement, Chronic Disease Prevention Branch, 275 East Main Street, HS2WE, Frankfort, KY 40621.

LINE 33(i), Rape Crisis Center Trust Fund—Contributions to this fund are used to provide direct services to Kentucky citizens who have experienced sexual violence, sexual assault, or rape at any time in their lifetime as well as serving their family and friends. It is also used to provide programs to prevent perpetration of sexual assault against Kentucky's youth. Services and programs are provided by Kentucky's 13 regional rape crisis centers designated by the Cabinet for Health and Family Services, Department for Community Based Services. Contributions can also be made directly to Family Violence Prevention Branch, 275 East Main Street 3E-A, Frankfort, KY 40621, (502) 564-9433. Additional information on how to access services or programs can be viewed at www.kasap.org

LINE 35, Estimated Tax—You may credit all or part of the overpayment toward your estimated tax liability for 2017. Enter the amount you want credited on Line 35.

LINE 36—Subtract amounts entered on Lines 34 and 35 from Line 32. Enter the difference, if any, on Line 36. This amount will be refunded to you. If the total of Lines 34 and 35 equals the amount on Line 32, enter a zero on Line 36. Taxpayers may elect to receive their refund on a Bank of America Prepaid Debit Card.

Note: If the amount of Kentucky tax you overpaid is excessive, obtain a copy of Form K-4A from your employer. If you are entitled to additional allowances, file a new Form K-4 with your employer to reduce the amount of Kentucky tax withheld.

LINE 37—This is your additional tax due before penalties and interest.

Penalties and Interest

LINE 38(a), Underpayment of Estimated Tax and/or Interest – If the amount owed is more than \$500 and more than 30 percent of the income tax liability on Line 26, you may be subject to a penalty of 10 percent of the underpayment of estimated tax.

The amount of the penalty may be calculated on Form 2210–K. Form 2210–K may also be used by qualifying farmers and others to claim exemption to the penalty. If paying the penalty or claiming an exemption, complete Form 2210–K, attach it to your return and check the box beside Line 38(a). Enter the amount of the penalty on Line 38(a). The minimum penalty is \$25.

Failure to make four equal installment payments timely may result in interest due. See Form 2210-K and instructions.

If your return is filed after April 18, 2017, or any tax due on the return is paid after April 18, 2017, you may be subject to additional penalties and interest.

LINE 38(b), Interest—Interest will be assessed at the "tax interest rate" from the original due date of the return until the date of payment.

LINE 38(c), Late Payment Penalty—If the amount of tax due as shown on Line 37 is not paid by the original due date of the return, a penalty of 2 percent of the tax computed due may be assessed for each 30 days or fraction thereof that the tax is past due, not to exceed 20 percent. The minimum penalty is \$10. However, if the amount timely paid is 75 percent of the tax determined due by the Department of Revenue, no late payment penalty will be assessed.

LINE 38(d), Late Filing Penalty—If a return is not filed by the due date or the extended due date, a penalty of 2 percent of the total tax due for each 30 days or fraction thereof that a return is not filed may be assessed, not to exceed 20 percent. The minimum penalty is \$10.

Note: Penalties but not interest may be reduced or waived if reasonable cause for reduction or waiver can be shown.

LINE 40, Amount You Owe—When filing the return, you must pay any tax due shown on Line 40.

Your 2016 individual income tax liability may be paid using any of the following options:

- Form EPAY (42A740), if supported by your software vendor, may be used to make an electronic payment of tax due separately from filing your tax return. Refer to the Form EPAY (42A740) instructions for additional information.
- Form 8879-K, for use when simultaneously making an electronic payment and filing your return.
- Pay by Credit Card or ACH Debit through April 18, 2017. Kentucky accepts MasterCard, VISA, Discover or American Express. Access the Department of Revenue's secure Web site (www.revenue.ky.gov) to make electronic payments.
- Pay by check using Form 740-V if you filed your return electronically. Make check payable to Kentucky State Treasurer, write "KY Income Tax-2016" and your Social Security number on the face of the check. Enclose the check and Form 740-V in the same envelope.

If you need assistance with payment options, you may call the Department of Revenue at (502) 564-4581.

Note: If you cannot pay your tax in full, file your return and pay as much as possible by April 18. Contact the Department of Revenue for additional payment information.

SECTION A-BUSINESS INCENTIVE AND OTHER TAX CREDITS

Line 1, Nonrefundable Limited Liability EntityTax Credit (KRS 141.0401(2))

An individual that is a partner, member or shareholder of a limited liability pass-through entity is allowed a limited liability entity tax (LLET) credit against the income tax imposed by KRS 141.020 equal to the individual's proportionate share of LLET computed on the gross receipts or gross profits of the limited liability pass-through entity as provided by KRS 141.0401(2), after the LLET is reduced by the minimum tax of \$175 and by other tax credits which the limited liability pass-through entity may be allowed. The credit allowed an individual that is a partner, member, or shareholder of a limited liability pass-through entity against income tax shall be applied only to income tax assessed on the individual's proportionate share of distributive income from the limited liability pass-through entity as provided by KRS 141.0401(3) (b). Any remaining LLET credit shall be disallowed and shall not be carried forward to the next year.

Nonrefundable Kentucky limited liability entity tax credit (KRS 141.0401(2))—The credit amount is shown on Kentucky Schedule(s) K–1 from pass-through entities (PTEs) or Form(s) 725 for single member limited liability companies. **Copies of Kentucky Schedule(s) K-1 or Form(s) 725 must be attached to your return.**

Kentucky Limited Liability Entity Tax Credit Worksheet

Complete a separate worksheet for each LLE. Retain for your records.

Nar	ne	
Ado	dress	
FEI	N	
Per	centage of Ownership	%
1.	Enter Kentucky taxable income	
2	from Form 740, Line 11 Enter LLE income as shown	
۷.	on Kentucky Schedule K-1	
	or Form 725	
3.	Subtract Line 2 from Line 1 and	
	enter total here	
4.	Enter Kentucky tax on income	
-	amount on Line 1	
5.	Enter Kentucky tax on income amount on Line 3	
6	Subtract Line 5 from Line 4. If Line 5	
0.	is larger than Line 4, enter zero.	
	This is your tax savings if income	
	is ignored	
7.	Enter nonrefundable limited liability	
	entity tax credit (from Kentucky	
	Schedule K-1 or Form 725)	
8.	Enter the lesser of Line 6 or Line 7.	
	This is your credit. Enter here and	
_	on Form 740, Section A, Line 1	

Line 2, Kentucky Small Business Tax Credit—For taxable years beginning after December 31, 2010, a small business may be eligible for a nonrefundable credit of up to one hundred percent (100%) of the Kentucky income tax imposed under KRS 141.020 or 141.040, and the limited liability entity tax imposed under KRS 141.0401.

The small business development credit program authorized by KRS 154.60-020 and KRS 141.384 was amended to allow the credit to apply to taxable years beginning after December 31, 2010. The definition of base year for purposes of the credit computation was changed to the first full year of operation that begins on or after January 1, 2009 and before January 1, 2010.

Small businesses are eligible to apply for credits and receive final approval for these credits one (1) year after the small business:

- Creates and fills one (1) or more eligible positions over the base employment, and that position or positions are created and filled for twelve (12) months; and
- Invests five thousand dollars (\$5,000) or more in qualifying equipment or technology.

The small business shall submit all information necessary to the Kentucky Economic Development Finance Authority to determine credit eligibility for each year and the amount of credit for which the small business is approved.

A small business that is a pass-through entity not subject to the tax imposed by KRS 141.040 and that has tax credits approved under Subchapter 60 of KRS Chapter 154 shall apply the credits against the limited liability entity tax imposed by KRS 141.0401, and shall also distribute the amount of the approved tax credits to each partner, member, or shareholder based on the partner's, member's, or shareholder's distributive share of income as determined for the year during which the tax credits are approved.

The maximum amount of credits that may be committed in each fiscal year by the Kentucky Economic Development Finance Authority shall be capped at three million dollars (\$3,000,000).

The maximum amount of credit for each small business for each year shall not exceed twenty-five thousand dollars (\$25,000). The credit shall be claimed on the tax return for the year during which the credit was approved. As per KRS 141.0205, individuals entitled to this credit will claim the credit on Line 2, Section A – Business Incentive and Other Tax Credits.

Unused credits may be carried forward for up to five (5) years.

Line 3, Skills Training Investment Tax Credit—Enter the amount of credit certified by the Bluegrass State Skills Corporation. A copy of the Kentucky Schedule K-1 for the year the credit was approved must be attached to the return in the first year the credit is claimed. The excess credit over the income tax liability in the year approved may be carried forward for three successive taxable years. For information regarding the application and approval process for this credit, contact the Cabinet for Economic Development, Bluegrass State Skills Corporation at (502) 564-2021. Line 4, Nonrefundable Certified Rehabilitation Credit – This credit is available to owner-occupied residential and commercial preservation projects for structures that are listed in the National Register of Historic Places, or in a National Register historic district, up to \$3 million annually. The credit is 30 percent of certified rehabilitation expenses for owneroccupied residential properties, not to exceed \$60,000 per project, and 20 percent for commercial and income-producing properties. To qualify, an owner must spend at least \$20,000 on rehabilitation.

Individuals or businesses can apply the credit against their state income tax liability, carry the credit forward up to seven years or transfer it to a banking institution to leverage financing. For applications submitted on or after **April 30**, **2010**, the credit shall be refundable if the taxpayer makes an election under KRS 171.397(2)(b). For more information regarding this credit, visit the Kentucky Heritage Council's Web site at **www.heritage.ky.gov**, or call (502) 564–7005.

Line 5, Credit for Tax Paid to Another State—Kentucky residents are required to report all income received including income from sources outside Kentucky. Within certain limitations, a credit for income tax paid to another state may be claimed. The credit is **limited** to the amount of Kentucky tax savings had the income reported to the other state been omitted, or the amount of tax paid to the other state, whichever is less.

You may not claim credit for tax withheld by another state. You must file a return with the other state and pay tax on income also taxed by Kentucky in order to claim the credit. A copy of the other state's return including a schedule of income sources must be attached to verify this credit. If you owe tax in more than one state, the credit for each state must be computed separately.

Reciprocal States—Kentucky has reciprocal agreements with specific states. These agreements provide for taxpayers to be taxed by their state of residence, and not the state where income is earned. Persons who live in Kentucky for more than 183 days during the tax year are considered residents and reciprocity does not apply. The states and types of exemptions are as follows:

Illinois, West Virginia-wages and salaries

- Indiana-wages, salaries and commissions
- Michigan, Wisconsin—income from personal services (including salaries and wages)
- **Ohio**—wages and salaries. **Note:** Wages which an S corporation pays to a shareholder–employee if the shareholder–employee is a "twenty (20) percent or greater" direct or indirect equity investor in the S corporation shall not be exempt under the reciprocity agreement.

Virginia-commuting daily, salaries and wages

Kentucky does not allow a credit for tax paid to a reciprocal state on the above income. If tax was withheld by a reciprocal state, you must file directly with the other state for a refund of those taxes.

Credit for Taxes Paid to Other State Worksheet

Kentucky residents/part-year residents only. Complete a separate worksheet for each state. See instructions for Form 740, Section A, Line 5.

TIP—Credit for taxes paid to another state may be reduced or eliminated if gambling losses are claimed on Schedule A.

Name of other state..... 1. List Kentucky taxable income from Form 740, Line 11..... 2. List any gambling losses from Schedule A, Line 32..... 3. Add Lines 1 and 2 and enter total here..... 4. List income reported to other state included on Kentucky return 5. Subtract Line 4 from Line 3 and enter total here 6. Adjusted gambling losses. Compute gambling losses allowed on Kentucky return if income from other state is ignored..... 7. Subtract Line 6 from Line 5 and enter total here..... Enter Kentucky tax on income 8 amount on Line 7 9. Enter Kentucky tax on income amount on Line 1 10. Subtract Line 8 from Line 9. This is the tax savings on return if other state's income is ignored..... 11. Enter tax paid to other state on income claimed on Kentucky return.... 12. Enter the lesser of Line 10 or Line 11. This is your credit for tax paid to other state. Carry this total to Form 740, Section A, Line 5.....

Line 6, Employer's Unemployment Tax Credit—If you hired unemployed Kentucky residents to work for you during the last six months of 2015 or during 2016, you may be eligible to claim the unemployment tax credit. In order to claim a credit, each person hired must meet specific criteria. For each qualified person, you may claim a tax credit of \$100. The period of unemployment must be certified by the Office of Employment and Training, Education Cabinet, 275 East Main Street, 2-WA, Frankfort, KY 40621-0001, and you must maintain a copy of the certification in your files. A copy of Schedule UTC must be attached to your return.

Line 7, Recycling and/or Composting Tax Credit—Individuals who purchase recycling or composting equipment to be used exclusively in Kentucky for recycling or composting postconsumer waste materials, are entitled to a credit against the tax equal to 50 percent of the installed cost of the equipment pursuant to KRS 141.390. Application for this credit must be made on Schedule RC, which may be obtained from the Department of Revenue. A copy of Schedule RC and/or Schedule RC (K-1) reflecting the amount of credit approved by the Department of Revenue must be attached to the return.

Line 8, Kentucky Investment Fund Tax Credit—Limits on Kentucky Investment Fund Act (KIFA) Credits—An investor whose cash contribution to an investment fund has been certified by the Kentucky Economic Development Finance Authority (KEDFA) is entitled to a nonrefundable credit against Kentucky income tax equal to 40 percent of the cash contribution. For investments before July 1, 2002, the amount of credit that may be claimed in any given year is limited to 25 percent of the total amount certified by the Kentucky Economic Development Finance Authority (KEDFA). For investments after June 30, 2002, the credit is claimed on the tax return filed for the tax year following the year in which the credit is granted and is limited in any tax year to 50 percent of the initial aggregate credit apportioned to the investor. Attach a copy of the certification by KEDFA in the first year claimed. Any excess credit may be carried forward. No credit may extend beyond 15 years of the initial certification.

Line 9, Coal Incentive Tax Credit—A company that owns and operates an alternative fuel facility or a gasification facility as defined in KRS 154.27-010 may be entitled to a coal incentive tax credit. Application for this credit is made on Schedule CI, Application for Coal Incentive Tax Credit, and a copy of the credit certificate issued by the Kentucky Department of Revenue must be attached to the return on which the credit is claimed.

Line 10, Qualified Research Facility Tax Credit – A nonrefundable credit is allowed against individual and corporation income taxes equal to 5 percent of the cost of constructing and equipping new facilities or expanding or remodeling existing facilities in Kentucky for qualified research. "Qualified research" is defined to mean qualified research as defined in Section 41 of the IRC. Any unused credit may be carried forward 10 years. Complete and attach Schedule QR, Qualified Research Facility Tax Credit.

Line 11, Employer GED Incentive Tax Credit—KRS Chapter 164.0062 provides a nonrefundable income tax credit for employers who assist employees in completing a learning contract in which the employee agrees to obtain his or her high school equivalency diploma. The employer shall complete the lower portion of the GED-Incentive Program Final Report (Form DAEL-31) and attach a copy to the return to claim this credit. Shareholders and partners should attach a copy of Schedule K-1 showing the amount of credit distributed. For information regarding the program, contact the Education Cabinet, Kentucky Adult Education, Council on Postsecondary Education.

Line 12, Voluntary Environmental Remediation Credit — This line should be completed only if the taxpayers have an agreed order with the Environmental and Public Protection Cabinet under the provisions of KRS 224.01-518 and have been approved for the credit by the Department of Revenue. Maximum credit allowed to be claimed per taxable year is 25 percent of approved credit. For more information regarding credit for voluntary environmental remediation property, contact the Environmental and Public Protection Cabinet at (502) 564-3350. To claim this credit, Schedule VERB must be attached.

Line 13, Biodiesel and Renewable Diesel Credit—Producers and blenders of biodiesel and producers of renewable diesel are entitled to a tax credit against the taxes imposed by KRS 141.020, KRS 141.040 and KRS 141.0401. The taxpayer must file a claim for biodiesel and renewable diesel credit with the Department of Revenue by January 15 each year for biodiesel produced or blended and the renewable diesel produced in the previous calendar year. The department shall issue a credit certification to the taxpayer by April 15. The credit certification must be attached to the tax return claiming this credit.

Line 14, Environmental Stewardship Tax Credit – An approved company may be permitted a credit against the Kentucky income tax imposed by KRS 141.020, KRS 141.040 or KRS 141.0401 on the income of the approved company generated by or arising out of a project as determined under KRS 154.48-020. An "environmental stewardship product" means any new manufactured product or substantially improved existing manufactured product that has a lesser or reduced adverse effect on human health and the environment or provides for improvement to human health and the environment when compared with existing products or competing products that serve the same purpose. A company must have eligible costs of at least \$5 million and within six months after the activation date, the approved company compensates a minimum of 90 percent of its full-time employees whose jobs were created or retained base hourly wages equal to either: (1) 75 percent of the average hourly wage for the Commonwealth; or (2) 75 percent of the average hourly wage for the county in which the project is to be undertaken. The maximum amount of negotiated inducement that can be claimed by a company for any single tax year may be up to 25 percent of the authorized inducement. The agreement shall expire on the earlier of the date the approved company has received inducements equal to the approved costs of its project, or 10 years from the activation date. For more information, contact the Cabinet for Economic Development, Old Capitol Annex, 300 West Broadway, Frankfort, KY 40601.

KRS 141.430 was amended to provide that for tax years beginning on or after June 4, 2010, the base tax year is reduced by fifty percent (50%). The base tax year is the combined income tax and LLET for the first taxable year after December 31, 2005, that ends immediately prior to the activation date. If the base year is for a taxable year beginning before January 1, 2007, the LLET will not apply.

Caution: An approved company under the Environmental Stewardship Act shall not be entitled to the recycling credit provided under the provisions of KRS 141.390 for equipment used in the production of an environmental stewardship project.

Line 15, Clean Coal Incentive Tax Credit—A nonrefundable, nontransferable credit against taxes imposed by KRS 136.120, KRS 141.020, KRS 141.040 or KRS 141.0401 shall be allowed for a clean coal facility. As provided by KRS 141.428, a clean coal facility means an electric generation facility beginning commercial operation on or after January 1, 2005, at a cost greater than \$150 million that is located in the Commonwealth of Kentucky and is certified by the Environmental and Public Protection Cabinet as reducing emissions of pollutants released during generation of electricity through the use of clean coal equipment and technologies. The amount of the credit shall be two dollars (\$2) per ton of eligible coal purchased that is used to generate electric power at a certified clean coal facility, except that no credit shall be allowed if the eligible coal has been used to generate a credit under KRS 141.0405 for the taxpayer, parent or a subsidiary.

Line 16, Ethanol Tax Credit—An ethanol producer shall be eligible for a nonrefundable tax credit against the taxes imposed by KRS 141.020 or 141.040 and 141.0401 in an amount

certified by the department. The credit rate shall be one dollar (\$1) per ethanol gallon produced, unless the total amount of approved credit for all ethanol producers exceeds the annual ethanol tax credit cap. If the total amount of approved credit for all ethanol producers exceeds the annual ethanol tax credit cap, the department shall determine the amount of credit each ethanol producer receives by multiplying the annual ethanol tax credit cap by a fraction, the numerator of which is the amount of approved credit for the ethanol producer and the denominator of which is the total approved credit for all ethanol producers. The credit allowed shall be applied both to the income tax imposed under KRS 141.020 or 141.040 and to the limited liability entity tax imposed under KRS 141.0401, with the ordering of credits as provided in KRS 141.0205. Any remaining ethanol credit shall be disallowed and shall not be carried forward to the next year. "Ethanol producer" is defined as an entity that uses corn, soybeans, or wheat to manufacture ethanol at a location in this Commonwealth.

Line 17, Cellulosic Ethanol Tax Credit—A cellulosic ethanol producer shall be eligible for a nonrefundable tax credit against the taxes imposed by KRS 141.020 or 141.040 and 141.0401 in an amount certified by the department. The credit rate shall be one dollar (\$1) per cellulosic ethanol gallon produced, unless the total amount of approved credit for all cellulosic ethanol producers exceeds the annual cellulosic ethanol tax credit cap. If the total amount of approved credit for all cellulosic ethanol producers exceeds the annual cellulosic ethanol tax credit cap, the department shall determine the amount of credit each cellulosic ethanol producer receives by multiplying the annual cellulosic ethanol tax credit cap by a fraction, the numerator of which is the amount of approved credit for the cellulosic ethanol producer and the denominator of which is the total approved credit for all cellulosic ethanol producers. The credit allowed shall be applied both to the income tax imposed under KRS 141.020 or 141.040 and to the limited liability entity tax imposed under KRS 141.0401, with the ordering of credits as provided in KRS 141.0205. Any remaining cellulosic ethanol credit shall be disallowed and shall not be carried forward to the next year. "Cellulosic ethanol producer" is defined as an entity that uses cellulosic biomass materials to manufacture cellulosic ethanol at a location in this Commonwealth.

Line 18, Energy Efficiency Products Tax Credits—Enter any unused credit from 2015.

Line 19, Railroad Maintenance and Improvement Credit—The railroad maintenance and improvement credit provided by KRS 141.385 is a nonrefundable credit that can be applied against the taxes imposed by KRS 141.020, KRS 141.040 and KRS 141.0401. The tax credit shall be used in the tax year of the qualified expenditures which generated the tax credit and cannot be carried forward to a return for any other period.

An *eligible taxpayer* means the owner of a Class II or Class III railroad located in Kentucky, the transporter of property using the rail facilities of a Class II or III railroad in Kentucky, or any person that furnishes railroad-related property or services to a Class II or Class III railroad located in Kentucky. A copy of Schedule RR-I must be attached to your return.

Line 20, Endow Kentucky Credit—Effective for taxable years beginning on or after January 1, 2011, the Endow Kentucky Tax Credit was created to encourage donations to community foundations across the Commonwealth. KRS 141.438 was created to allow a nonrefundable income tax and limited liability entity tax credit of 20 percent of the value of the endowment gift, not to exceed \$10,000.

A taxpayer shall attach a copy of the approved Schedule ENDOW to the tax return each year to claim the tax credit against the taxes imposed by KRS 141.020 or 141.040 and 141.0401.

A partner, member or shareholder of a pass–through entity shall attach a copy of Schedule K–1, Form 720S; Schedule K–1, Form 765; or Schedule K–1, Form 765–GP to the partner's, member's or shareholder's tax return each year to claim the tax credit.

Unused credit may be carried forward for use in a subsequent taxable year, for a period not to exceed five years.

Line 21, New Markets Development Program Tax Credit — A taxpayer that makes a qualified equity investment in a qualified community development entity may be eligible for a credit that may be taken against the corporation income tax, individual income tax, insurance premiums taxes and limited liability entity tax. The qualified community development entity must first submit an application to the Department of Revenue for approval. The person or entity actually making the loan or making the equity investment will be able to claim a credit, subject to a \$10 million credit cap each fiscal year, by completing Form 8874(K)-A.

Line 22, Food Donation Credit—For taxable years beginning on or after January 1, 2014, but before January 1, 2018, a qualified taxpayer shall be allowed a nonrefundable credit against the tax imposed by KRS 141.020, or 141.040 and 141.0401, with the ordering of credits as provided in KRS 141.0205, in an amount equal to ten percent (10%) of the value of donated edible agriculture products to a nonprofit organization operating a food program in Kentucky that is exempt from federal income tax under Section 501(c)(3) of the Internal Revenue Code.

A qualified taxpayer means a person responsible for and deriving income from: (i) growing fruits, vegetables, or other edible agriculture products; or (ii) raising beef, poultry, pork, fish, or other edible agriculture products. Edible agriculture products means fruits, vegetables, beef, poultry, pork, fish, or any other edible product raised or grown in Kentucky that is intended for and fit for human consumption. For more information, see KRS 141.392.

Attach a copy of the Schedule(s) FD. If this credit cannot be taken in full in the year of the donation you may carry the credit forward four (4) years.

Line 23, Distilled Spirits Credit—Nonrefundable and nontransferable distilled spirits ad valorem tax credit may be claimed by income taxpayers who pay Kentucky property tax on distilled spirits. If the taxpayer is a passthrough entity, such as a partnership or limited liability company classified as a partnership for Kentucky income tax purposes, the taxpayer may apply the credit against the LLET and pass the credit through to its members, partners, or shareholders in the same proportion as the distributive share of income or loss is passed through. For tax year 2016, the distilled spirits credit is equal to forty percent (40%) of the tax assessed under KRS 132.160 and paid under KRS 132.180 on a timely basis on or after January 1, 2016. For more information, see KRS 141.389.

Line 24, Angel Investor Credit—Effective for taxable years beginning on or after January 1, 2015, a nonrefundable personal income tax credit is available under the Kentucky angel investment credit program to individuals who invest a minimum of \$10,000 in certain Kentucky small businesses with high-growth potential that are engaged in knowledgebased activities, such as bioscience, environmental and energy technology, health and human development, information technology and communications, and materials science and advanced manufacturing, that will further the establishment or expansion of small businesses, create additional jobs, and foster the development of new products and technologies.

The maximum amount of credit that may be claimed by a taxpayer in any taxable year shall not exceed fifty percent (50%) of the total amount of credit awarded or transferred to the taxpayer.

Any amount of credit that a taxpayer is unable to utilize during a taxable year may be carried forward for use in a succeeding taxable year for a period not to exceed fifteen (15) years. Any amount of credit not used within fifteen (15) years shall be lost. No amount of credit may be carried back by any taxpayer. For more information, see KRS 141.396.



KENTUCKY INDIVIDUAL INCOME TAX RETURN Full-Year Residents Only



For	For calendar year or other taxable year beginning,					, 2016, and ending , 20								T UI												<u> </u>		
	A. s	Spouse's Social Secur	ial Security Number B. Your Social Security N					Num	ber																			
L	ame_l a	st, First, Middle Initial	(loint	or combine	d retu		both na	mes ar	d initi	als)																		
Ī																												_
N	lailing Ad	ldress (Number and S	treet ir	ncluding Ap	artme	nt Numb	er or P.C	D. Box)																				
С	ity, Town (or Post Office																			Stat	te			ZIP	Code		
[[
																							L					_
	_	FILING STATU	JS (s	ee instru	ctior	ns)															TICAL							
1 2	H	Single <i>Married</i> , filing		aratoly	n th	is com	hinod	rotur	m (If	bot	h had	linco	mo	,			esig	natin	g \$2	will	not ch A		ge you Douse				ax due ırself	
2	Н	Married, filing					omeu	retui	· · · · · ·	bot	ii iiau	mee	Jine.	•,			Dei	mocra	atic			(1)	_			(4)		
4		Married, filing			urns	. Enter	spou	se's S	Socia	l Sec	curity	num	nber	abo	ove		Rep	oublic	can		((2)				(5)		
		and full name	e here	e													No	Desig	gnat	ion	((3)				(6)		
IN	COME/	ТАХ													Α.	Spc	ouse	(Use	if			E	З.	Yo	ourse	elf		-
5		amount from fe			-	-		-							Filing	g Stat	tus 2	? is ch	ecke	d.)		\perp		(or	Joi	nt)		
		Z, line 4. (If tota qualify for the Fa								-				5 L						00	5	;					00	0
6		ions from Sched	•						-					6 L					(00	6						00	0
		ines 5 and 6												7 [(00	7						00	0
8		actions from Sch												8 L					(00	8						00	0
		act line 8 from li												9 [(00	9						00	0
		zers: Enter itemiz												Ĩ														
		emizers: Enter \$											1(0						00	10)					00	0
11	Subtra	act line 10 from	line 9). This is	your	Taxab	le Inco	ome					1	1					(00	11						00	0
12		tax from Tax Tab																										
	Check	t if from Schedul	eJ[]									1:	2						00	12	<u>!</u>					00	0
13		tax from Form 4																		~ ~								~
		dule DS-R 🔲 ; A											1;							00	13						00	-
		ines 12 and 13 a											14							00	14						00	
15		amounts from p	-										1!							00	15						00	-
16		act line 15 from				-							10							00	16						00	-
17		r personal tax cro											1							00	17						00	
18		act line 17 from				-							18	_						00	18						00	
19		ax amount(s) in																			19			2 [3	00	
20		the box that rep																				Έ		2 L		3		
21		ply line 19 by Fai																									00	
22		act line 21 from																									00	
23		the Education Tu																									00	
24		act line 23 from																			24	′ -						<u> </u>
25		Child and Deper federal Form 244			euit							x 20'	% (.2	20).							25	;					0	0
26		ne Tax Liability. S			5 fro	m line	24. lf	line 2	25 is	lara				- /													00	
27		KENTUCKY US																									00	
		ines 26 and 27. E											•			-				-		_					00	
						_ ,																						٠

FORM 740 (2016)



Pane	2	of	З
Page	Z	01	3

REF	UND/TAX PAYMENT SUMMARY		
29	Enter amount from page 1, line 28. This is your Total Tax Liability	9 0	00
31 32	(a) Enter Kentucky income tax withheld as shown on attached 30(a) 00(a) 2016 Form W-2(s) and other supporting statements 30(a) 00(a) (b) Enter 2016 Kentucky estimated tax payments 30(b) 00(a) (c) Enter 2016 refundable certified rehabilitation credit (KRS 141.382(1)(b)) 30(c) 00(a) (d) Enter 2016 film industry tax credit (KRS 141.383) 30(d) 00(a) Add lines 30(a) through 30(d) 30(d) 30(d) If line 31 is larger than line 29, enter AMOUNT OVERPAID (see instructions) 32 Fund Contributions; See instructions. 32))) 1(00
(a)	Nature and Wildlife Fund 00 (e) Farms to Food Banks Trust Fund 00		
(b)	Child Victims' Trust Fund 00 (f) Local History Trust Fund 00		
(c)	Veterans' Program Trust Fund 00 (g) Special Olympics Kentucky 00)	
(d)	Breast Cancer Research / (h) Pediatric Cancer Research Trust Fund 00		
	Education Trust Fund	<u>)</u>	
35 36	Add lines 33(a) through 33(i) 34 Amount of line 32 to be CREDITED TO YOUR 2017 ESTIMATED TAX CREDIT FORWARD Subtract lines 34 and 35 from line 32. Amount to be REFUNDED TO YOU REFUND REFUND OPTIONS (Not available for amended returns) 34 Check here if you would like your refund issued on a Bank of America Prepaid Debit Card 1 Check here if you would like to receive your Debit Card material in Spanish 1	5 (00
37	If line 29 is larger than line 31, enter ADDITIONAL TAX DUE	7 (00
38	(a) Estimated tax penalty and/or interest. Check if Form 2210-K attached 38(a)		
	(b) Interest)	
	(c) Late payment penalty	$\overline{\mathbf{D}}$	
	(d) Late filing penalty	$\overline{\mathbf{D}}$	
39	Add lines 38(a) through 38(d). Enter here	9	00
	Add lines 37 and 39 and enter here. This is the AMOUNT YOU OWE		00
-		L	

• Visit www.revenue.ky.gov for electronic payment options; or

• Make check payable to Kentucky State Treasurer, include your Social Security number and "KY Income Tax – 2016."

SE	CTION A-BUSINESS INCENTIVE AND OTHER TAX CREDITS		A. Spouse		B. Yourself
1	Enter nonrefundable limited liability entity credit (KRS 141.0401(2))	1	0) 1	00
2	Enter Kentucky small business tax credit	2	0) 2	00
3	Enter skills training investment credit (attach copy(ies) of certification)	3	0) 3	00
4	Enter nonrefundable certified rehabilitation credit (KRS 171.397(1)(a))	4	0) 4	00
5	Enter credit for tax paid to another state (attach copy of other state's return(s))	5	0) 5	00
6	Enter unemployment credit (attach Schedule UTC)	6	0) 6	00
7	Enter recycling and/or composting equipment credit (attach Schedule RC)	7	0) 7	00
8	Enter Kentucky investment fund credit (attach copy(ies) of certification)	8	0) 8	00
9	Enter coal incentive credit	9	0	9	00
10	Enter qualified research facility credit (attach Schedule QR)	10	0	D 10	00
11	Enter GED incentive credit (attach Form DAEL-31)	11	0	D 11	00
12	Enter voluntary environmental remediation credit (attach Schedule VERB)	12	0) 12	00
13	Enter biodiesel and renewable diesel credit	13	0) 13	00
14	Enter environmental stewardship credit	14	0	D 14	00
15	Enter clean coal incentive credit	15	0	D 15	00
16	Enter ethanol credit (attach Schedule ETH)	16	0	D 16	00
17	Enter cellulosic ethanol credit (attach Schedule CELL)	17	0) 17	00
18	Enter energy efficiency products credit carryforward from 2015	18	0) 18	00



SE	CTION A-BUSINESS INCEN	ITIVE AND OTI	HER TAX CREDITS (cor	ntinue	d)		Α.	Spouse			B.	Yours	elf
19	Enter railroad maintenance	and improver	nent credit (attach Sch	nedule	RR-I)	. 19			00	19			00
	Enter Endow Kentucky crec	•							00	20			00
21	Enter New Markets Develop	pment Prograr	n credit			. 21			00	21			00
22	Enter food donation credit	(attach Schedu	le FD)			. 22			00	22			00
23	Enter distilled spirits credit	(attach Schedu	ule DS)			. 23			00	23			00
24	Enter angel investor credit.					. 24			00	24			00
25	Add lines 1 through 24, Col	lumns A and B	. Enter here and on pa	nge 1, l	ine 15 .	. 25			00	25			00
SE	CTION B-PERSONAL TAX C	REDITS											
		Check Regular	Check all four if 65 or over		ck all fou if blind	ır Che		h for Kentucky nal Guard					
1	1 (a) Credits for yourself:								1	Enter			
	(b) Credits for spouse:						Γ				checke e 1		
2	Dependents:								2	Enter depen	numbe dents v		
Fi	rst and Last Name		Dependent's Check if qualifying child for family size tax credit				• lived	/ou					
												with you tions)	
Γ										 othe 	r depe	ndents	
Γ													
3	Add total number of credits If married filing separately own credits from line 1, div	on a combined	d return (Filing Status .						3		total cr bouse	edits	 Yourself
	filers enter the amount from		,						>	3A		3B	
4	Multiply credits on line 3A l	bv \$10 and ent	er on line 4A. Multiply	/ credi	ts on lin	e 3B bv :	\$10 ar	ıd			x \$ 1	10	x \$10
	enter on line 4B. Enter here									4A		4B	
	CTION C—FAMILY SIZE TAX st the name and Social Secu		qualifying children the	at are	not clair	ned as d	lepend	dents in Section	B.)				
Fi	rst and Last Name		Social Security number		First and	Last Name	9			So	cial Sec	urity numb	er
									1		$ \uparrow $		
At	ach a complete copy of fede	ral Form 1040	if you received farm, b	usines	s, or rer	ital inco	me or	loss. If not requ	uired	l, chec	k here	. 🗆	
	he undersigned, declare und the best of my knowledge an												

the provisions of Regulation 103 KAR 17:020 will result in refunds being made payable to us jointly and in each of us being jointly and severally liable for all taxes accruing under this return.

		()
Your Signature (If joint or combined return, both must sign.)	Driver's License/State Issued ID No.	Date Signed Telephone Number (daytime)
Spouse's Signature	Driver's License/State Issued ID No.	Date Signed
Typed or Printed Name of Preparer Other than Taxpayer	I.D. Number of Preparer	Date

Firm Name

EIN

Date



Kentucky Department of Revenue, P. O. Box 856970, Louisville, KY 40285-6970.

Kentucky Department of Revenue, P. O. Box 856980, Louisville, KY 40285-6980.



KENTUCKY INDIVIDUAL INCOME TAX RETURN Full-Year Residents Only



For	r calendar year or other taxable year beginning, 2016, and ending							ling _		_ , 20	0	_ ·		T UI	Tun-Tear Mesidents Only								2010					
	A. Spouse's Social Security Number B. Your S							our Social Security Number																				
L	ame_la	st, First, Middle Initial	(loint	or combine	d retu		both na	mes ar	d initi	als)																		
Ī																												_
N	lailing Ad	ldress (Number and S	treet ir	ncluding Ap	artme	nt Numb	er or P.(D. Box)																				
С	ity, Town (Fown or Post Office																			Stat	te			ZIP	Code		
[[
																							L					_
	_	FILING STATU	JS (s	ee instru	ctior	ns)															TICAL							
1 2	H	Single <i>Married</i> , filing		aratoly	n th	is com	hinod	rotur	m (If	bot	h had	linco	mo	,			esig	natin	g \$2	will	not ch A		ge you Douse				ax due ırself	
2	Н	Married, filing					omeu	retui	· · · · · ·	bot	ii iiau	mee	Jine.	•,			Dei	mocra	atic			(1)	_			(4)		
4		Married, filing			urns	. Enter	spou	se's S	Socia	l Sec	curity	num	nber	abo	ove		Rep	oublic	can		((2)				(5)		
		and full name	e here	ə													No	Desig	gnat	ion	((3)				(6)		
IN	COME/	ТАХ													Α.	Spc	ouse	(Use	if			E	З.	Yo	ourse	elf		-
5		amount from fe			-	-		-							Filing	g Stat	tus 2	? is ch	ecke	d.)		\bot		(or	Joi	nt)		
		Z, line 4. (If tota qualify for the Fa								-				5 L						00	5	;					00	0
6		ions from Sched	•						-					6 L					(00	6						00	0
		ines 5 and 6												7 [(00	7						00	0
8		actions from Sch												8 L					(00	8						00	0
		act line 8 from li												9 [(00	9						00	0
		zers: Enter itemiz												Ĩ														
		emizers: Enter \$											1(0						00	10)					00	0
11	Subtra	act line 10 from	line 9). This is	your	Taxab	le Inco	ome					1	1					(00	11						00	0
12		tax from Tax Tab																										
	Check	t if from Schedul	eJ[]									1:	2						00	12	<u>!</u>					00	0
13		tax from Form 4																		~ ~								~
		dule DS-R 🔲 ; A											1;							00	13						00	-
		ines 12 and 13 a											14							00	14						00	
15		amounts from p	-										1!							00	15						00	-
16		act line 15 from				-							10							00	16						00	-
17		r personal tax cro											1							00	17						00	
18		act line 17 from				-							18	_						00	18						00	
19		ax amount(s) in																			19			2 [3	00	
20		the box that rep																				Έ		2 L		3 <u> </u>		
21		ply line 19 by Fa																									00	
22		act line 21 from																									00	
23		the Education Tu																									00	
24		act line 23 from																			24	′ -						<u> </u>
25		Child and Deper federal Form 244			euit							x 20'	% (.2	20).							25	;					0	0
26		ne Tax Liability. S			5 fro	m line	24. lf	line 2	25 is	lara				- /													00	
27		KENTUCKY US																									00	
		Add lines 26 and 27. Enter here and on page 2, line 29																										
						_ ,																						٠

FORM 740 (2016)



Pane	2	of	З
Page	Z	01	3

REF	UND/TAX PAYMENT SUMMARY		
29	Enter amount from page 1, line 28. This is your Total Tax Liability	9 0	00
31 32	(a) Enter Kentucky income tax withheld as shown on attached 30(a) 00(a) 2016 Form W-2(s) and other supporting statements 30(a) 00(a) (b) Enter 2016 Kentucky estimated tax payments 30(b) 00(a) (c) Enter 2016 refundable certified rehabilitation credit (KRS 141.382(1)(b)) 30(c) 00(a) (d) Enter 2016 film industry tax credit (KRS 141.383) 30(d) 00(a) Add lines 30(a) through 30(d) 30(c) 30(c) If line 31 is larger than line 29, enter AMOUNT OVERPAID (see instructions) 32 Fund Contributions; See instructions. 32))) 1(00
(a)	Nature and Wildlife Fund 00 (e) Farms to Food Banks Trust Fund 00		
(b)	Child Victims' Trust Fund 00 (f) Local History Trust Fund 00		
(c)	Veterans' Program Trust Fund 00 (g) Special Olympics Kentucky 00)	
(d)	Breast Cancer Research / (h) Pediatric Cancer Research Trust Fund 00		
	Education Trust Fund	<u>)</u>	
35 36	Add lines 33(a) through 33(i) 34 Amount of line 32 to be CREDITED TO YOUR 2017 ESTIMATED TAX CREDIT FORWARD Subtract lines 34 and 35 from line 32. Amount to be REFUNDED TO YOU REFUND REFUND OPTIONS (Not available for amended returns) 34 Check here if you would like your refund issued on a Bank of America Prepaid Debit Card 1 Check here if you would like to receive your Debit Card material in Spanish 1	5 (00
37	If line 29 is larger than line 31, enter ADDITIONAL TAX DUE	7 (00
38	(a) Estimated tax penalty and/or interest. Check if Form 2210-K attached 38(a)		
	(b) Interest)	
	(c) Late payment penalty	$\overline{\mathbf{D}}$	
	(d) Late filing penalty	$\overline{\mathbf{D}}$	
39	Add lines 38(a) through 38(d). Enter here	9	00
	Add lines 37 and 39 and enter here. This is the AMOUNT YOU OWE		00
-		L	

• Visit www.revenue.ky.gov for electronic payment options; or

• Make check payable to Kentucky State Treasurer, include your Social Security number and "KY Income Tax – 2016."

SE	CTION A-BUSINESS INCENTIVE AND OTHER TAX CREDITS		A. Spouse		B. Yourself
1	Enter nonrefundable limited liability entity credit (KRS 141.0401(2))	1	0) 1	00
2	Enter Kentucky small business tax credit	2	0) 2	00
3	Enter skills training investment credit (attach copy(ies) of certification)	3	0) 3	00
4	Enter nonrefundable certified rehabilitation credit (KRS 171.397(1)(a))	4	0) 4	00
5	Enter credit for tax paid to another state (attach copy of other state's return(s))	5	0) 5	00
6	Enter unemployment credit (attach Schedule UTC)	6	0) 6	00
7	Enter recycling and/or composting equipment credit (attach Schedule RC)	7	0) 7	00
8	Enter Kentucky investment fund credit (attach copy(ies) of certification)	8	0) 8	00
9	Enter coal incentive credit	9	0	9	00
10	Enter qualified research facility credit (attach Schedule QR)	10	0	D 10	00
11	Enter GED incentive credit (attach Form DAEL-31)	11	0	D 11	00
12	Enter voluntary environmental remediation credit (attach Schedule VERB)	12	0) 12	00
13	Enter biodiesel and renewable diesel credit	13	0) 13	00
14	Enter environmental stewardship credit	14	0	D 14	00
15	Enter clean coal incentive credit	15	0	D 15	00
16	Enter ethanol credit (attach Schedule ETH)	16	0	D 16	00
17	Enter cellulosic ethanol credit (attach Schedule CELL)	17	0) 17	00
18	Enter energy efficiency products credit carryforward from 2015	18	0) 18	00



SE	CTION A-BUSINESS INCEN	ITIVE AND OTI	HER TAX CREDITS (cor	ntinue	d)		Α.	Spouse			B.	Yours	elf
19	Enter railroad maintenance	and improver	nent credit (attach Sch	nedule	RR-I)	. 19			00	19			00
	Enter Endow Kentucky crec	•							00	20			00
21	Enter New Markets Develop	pment Program	n credit			. 21			00	21			00
22	Enter food donation credit	(attach Schedu	le FD)			. 22			00	22			00
23	Enter distilled spirits credit	(attach Schedu	ule DS)			. 23			00	23			00
24	Enter angel investor credit.					. 24			00	24			00
25	Add lines 1 through 24, Col	lumns A and B	. Enter here and on pa	nge 1, l	ine 15 .	. 25			00	25			00
SE	CTION B-PERSONAL TAX C	REDITS											
		Check Regular	Check all four if 65 or over		ck all fou if blind	ır Che		h for Kentucky nal Guard					
1	1 (a) Credits for yourself:								1	Enter			
	(b) Credits for spouse:						Γ				checke e 1		
2	Dependents:								2	Enter depen	numbe dents v		
Fi	rst and Last Name		Dependent's Check if qualifying child for family size tax credit				• lived	/ou					
												with you tions)	
Γ										 othe 	r depe	ndents	
Γ													
3	Add total number of credits If married filing separately own credits from line 1, div	on a combined	d return (Filing Status .						3		total cr bouse	edits	 Yourself
	filers enter the amount from		,						>	3A		3B	
4	Multiply credits on line 3A l	bv \$10 and ent	er on line 4A. Multiply	/ credi	ts on lin	e 3B bv :	\$10 ar	ıd			x \$ 1	10	x \$10
	enter on line 4B. Enter here									4A		4E	
	CTION C—FAMILY SIZE TAX st the name and Social Secu		qualifying children the	at are	not clair	ned as d	lepend	dents in Section	B.)				
Fi	rst and Last Name		Social Security number		First and	Last Name	9			So	cial Sec	urity numb	er
									1		$ \uparrow $		
At	ach a complete copy of fede	ral Form 1040	if you received farm, b	usines	s, or rer	ital inco	me or	loss. If not requ	uired	l, chec	k here	. 🗆	
	he undersigned, declare und the best of my knowledge an												

the provisions of Regulation 103 KAR 17:020 will result in refunds being made payable to us jointly and in each of us being jointly and severally liable for all taxes accruing under this return.

		()
Your Signature (If joint or combined return, both must sign.)	Driver's License/State Issued ID No.	Date Signed Telephone Number (daytime)
Spouse's Signature	Driver's License/State Issued ID No.	Date Signed
Typed or Printed Name of Preparer Other than Taxpayer	I.D. Number of Preparer	Date

Firm Name

EIN

Date



Kentucky Department of Revenue, P. O. Box 856970, Louisville, KY 40285-6970.

Kentucky Department of Revenue, P. O. Box 856980, Louisville, KY 40285-6980.

740-EZ

Single Persons With No Dependents 42A740-EZ

KENTUCKY INDIVIDUAL INCOME TAX RETURN



Ir Social S				1																				
First, Mid	dle Initia	l (Joint d	or comb	oined i	return, gi	ve both	names a	nd ini	tials.)															
(N)				A																		_		-
	ber and a		ciuaing	Apart		mber o	Р.О. Вох	.)						-										
Post Offic	е																	S	tate			ZIP	Code	
						_								_							1	_	2	3
		-	-			-								ion.										
ederal	Adjus	ted Gi	ross l	ncor	me froi	m For	m 104	0EZ,	line 4.	This	is yoı	ur Ken t	tuck	y Mo	odifie	d Gr	oss							
e (lf \$1!	5,800	or less	, you	may	y quali	fy for	the Fa	mily	Size Ta	x Cre	dit. S	ee ins	truc	tions	s on p	bage	2.) .		1					00
ard dec	luctio	n																	2				2,460	00
ict line	2 fror	n line	1. Thi	s is y	yourTa	axable	e Incor	ne											3					00
ax fror	n Tax T	Table o	orTax	Cor	mputat	tion fo	or amo	unt	on line	3									4					00
																			5				10	00
ict line	5 fror	n line	4. lf li	ine 5	5 is lar	ger th	an line	e 4, e	enter ze	ro									6					00
y line 6	by the	e Fami	ly Size	eTax	Credit	for F a	mily S	ize 1	decima	lamo	ount _		_(_		_%)				Γ					
ter here	e (see	instruc	tions	on p	bage 2)														7					00
ict line	7 fror	n line	6.Thi	s is	your Ir	ncom	e Tax L	iabil	ity										8					00
Kentuc	ky Us	e Tax c	lue or	n Inte	ernet, r	mail o	rder, o	r oth	er out-o	of-sta	te pu	rchases	s (se	e ins	tructi	ions)			9					00
nes 8 a	nd 9.1	This is	your	Tota	al Tax L	iabili	ty											1						00
												-							— Г					00
	-					UNT	OVERP	AID (see ins	ructi	ons).							1	2					00
Contrib	ution	s; See	instr	uctio	ons.								г						_					
ure and	Wildl	ife Fun	d									13	3(a)					_	_					
													1 i F						_					
													i i F											
																			_					
	-												- F					-						
-	-		-										- F											
													i i F											
													· · •						- 1					00
		-																	F					
ID OP1 here if here if	T ONS you v you v	(Not a vould vould	availa like y like to	able our o rec	for am refund ceive y	l issu our D	d retu ed on a ebit C	r ns) a Bai ard r	nk of A nateria	merio I in S	ca Pre Spani	epaid E sh	Debit	t Car	d C]		1	5					00
	0					,				• •					te Tre			1	6					00
					of perju	iry that	l have (exami	ined this	retur	n, inclu	uding ar	ту асо	comp	anyin	g stat	emen			the b	est of	my l	nowled	lge
															-	<u>.</u>			_					
ature								Dr	iver's Lie	ense/	State Is	sued ID	No.		Date	Signe	ed		Tel	ephor	ne Nun	nber	(daytim	e)
	Post Office Post Office Post Office AL Federal le (If \$19 ard dec act line act line act line (If \$19 ard dec act line (If \$19 art can act line (If \$10 act line (If \$10	Post Office Post Office Designed Federal Adjust e (If \$15,800 (Contribution) and deduction act line 2 from tax from Tax T and tax credit act line 5 from ty line 6 by the ter here (see internet of the second ter here if you without of the second ter signed, declar f, it is true, correct et ure Printed Name of the second ter ter ter ter ter ter ter ter ter ter	Post Office Designatin Box 1 for D Federal Adjusted Gr e (If \$15,800 or less and deduction fact line 2 from line tax from Tax Table of al tax credit fact line 5 from line by line 6 by the Familiter here (see instruct fact line 7 from line by line 6 by the Familiter here (see instruct fact line 7 from line Kentucky Use Tax of thes 8 and 9. This is Kentucky Income Ta 11 is larger than line Contributions; See fure and Wildlife Fun Id Victims' Trust Fun erans' Program Trust ast Cancer Research ms to Food Banks Tr al History Trust Funder fact line 14 from line cial Olympics Kentu itartic Cancer Research ms to Food Banks Tr al History Trust Funder for line 14 from line vour Social Security ersigned, declare under f, it is true, correct and ature	Post Office Designating \$2 Box 1 for Demo Federal Adjusted Gross I e (If \$15,800 or less, you ard deduction	Post Office Designating \$2 will Box 1 for Democrat Federal Adjusted Gross Incore (If \$15,800 or less, you may ard deduction	Post Office Designating \$2 will not ch Box 1 for Democratic , Box rederal Adjusted Gross Income fro- e (If \$15,800 or less, you may quali- ard deduction	Post Office Post Office Designating \$2 will not change Box 1 for Democratic, Box 2 for rederal Adjusted Gross Income from For e (If \$15,800 or less, you may qualify for ard deduction	Post Office Prost Office Prost Office Prost Pro	AL Designating \$2 will not change your refund Box 1 for Democratic, Box 2 for Republicat Federal Adjusted Gross Income from Form 1040EZ, e (If \$15,800 or less, you may qualify for the Family and deduction act line 2 from line 1. This is your Taxable Income act strom Tax Table or Tax Computation for amount of the 5 from line 4. If line 5 is larger than line 4, et y line 6 by the Family Size Tax Credit for Family Size 1 ter here (see instructions on page 2) act line 7 from line 6. This is your Income Tax Liabilit Kentucky Use Tax due on Internet, mail order, or other thes 8 and 9. This is your Total Tax Liability Kentucky Income Tax withheld as shown on attached 11 is larger than line 10, enter AMOUNT OVERPAID (Contributions; See instructions. ure and Wildlife Fund ast Cancer Research/Education Trust ms to Food Banks Trust Fund ast Cancer Research/Education Trust ms to Food Banks Trust Fund attric Cancer Research Trust Fund mes 13(a) through 13(i) act Line 14 from line 12. Amount to be refunded to the VD OPTIONS (Not available for amended returns) here if you would like your refund issued on a Ban here if you would like your refund issued on a Ban here if you would like your refund issued on a Ban here if you would like your refund issued on a Ban here if you would like your refund issued on a Ban here if you would like your refund issued on a Ban here if you would like to receive your Debit Card r 10 is larger than line 11, enter amount you owe. Enclo your Social Security Number and "KY Income Tax-20 ersigned, declare under penaltie	Post Office Post Post Post Off	Poat Office	Net Office N Designating \$2 will not change your refund or tax due. Mar Box 1 for Democratic, Box 2 for Republican, or Box 3 for Net rederal Adjusted Gross Income from Form 1040EZ, line 4. This is your rederal Adjusted Gross Income from Form 1040EZ, line 4. This is your red (If \$15,800 or less, you may qualify for the Family Size Tax Credit. S ard deduction	Point Office AL Designating \$2 will not change your refund or tax due. Mark an X Box 1 for Democratic, Box 2 for Republican, or Box 3 for No Designating \$2 will not change your refund or tax due. Mark an X Box 1 for Democratic, Box 2 for Republican, or Box 3 for No Designation of the tax or and tax credit	Pear Office Pear Office Pear O	Port Office Put Designating \$2 will not change your refund or tax due. Mark an X in Box 1 for Democratic, Box 2 for Republican, or Box 3 for No Designation. Federal Adjusted Gross Income from Form 1040EZ, line 4. This is your Kentucky M e (If \$15,800 or less, you may qualify for the Family Size Tax Credit. See instructions ard deduction	Per Office	Point Office NL Designating \$2 will not change your refund or tax due. Mark an X in Box 1 for Democratic, Box 2 for Republican, or Box 3 for No Designation. Federal Adjusted Gross Income from Form 1040EZ, line 4. This is your Kentucky Modified Gre eff \$15,800 or less, you may qualify for the Family SizeTax Credit. See instructions on page and deduction ict (if \$15,800 or less, you may qualify for the Family SizeTax Credit. See instructions on page and deduction ict line 2 from line 1. This is your Taxable Income ict line 2 from line 4. If line 5 is larger than line 4, enter zero iy line 6 by the Family SizeTax Credit for Family Size 1 decimal amount y line 6 by the Family Size Tax Credit for Family Size 1 decimal amount is your Income Tax Liability Kentucky Use Tax due on Internet, mail order, or other out-of-state purchases (see instructions) is larger than line 10, enter AMOUNT OVERPAID (see instructions) is larger than line 10, enter AMOUNT OVERPAID (see instructions) contributions; See instructions. ure and Wildlife Fund 13(a) at History Trust Fund 13(c) ast Cancer Research/Education Trust 13(d) ia History Trust Fund 13(i) is Cancer Research Trust Fund 13(i) is to Food Banks Trust Fund 13(i) is trus concer Research Trust Fund <td< td=""><td>Per Office</td><td>NL Designating \$2 will not change your refund or tax due. Mark an X in Box 1 for Democratic, Box 2 for Republican, or Box 3 for No Designation. Tederal Adjusted Gross Income from Form 1040EZ, line 4. This is your Kentucky Modified Gross e (If \$15,800 or less, you may qualify for the Family Size Tax Credit. See instructions on page 2.) ard deduction</td><td>Number of the second state state of the second state state second state second state state second state state second state state second state second state state second state state second state state second state second</td><td>Nu Designating \$2 will not change your refund or tax due. Mark an X in Box 1 for Democratic, Box 2 for Republican, or Box 3 for No Designation. iederal Adjusted Gross Income from Form 1040E2, line 4. This is your Kentucky Modified Gross (If \$158,00 or less, you may qualify for the Family Size Tax Credit. See instructions on page 2.) 1 ard deduction</td><td>Number of Property License/State Instructions State Number of Program Trust Fund 1 Designating S2 will not change your refund or tax due. Mark an X in Box 1 for Democratic, Box 2 for Republican, or Box 3 for No Designation. 1 Index adjusted Gross Income from from 1040EZ, line 4. This is your Kentucky Modified Gross is (If \$15.800 or less, you may qualify for the Family Size Tax Credit. See instructions on page 2). 1 et dine 2 from line 1. This is yourTaxable Income 3 aax from Tax Table or Tax Computation for amount on line 3. 4 hal tax credit 5 tot line 6. This is your Income Tax Liability 8 Kentucky Use Tax due on Internet, mail order, or other out-of-state purchases (see instructions) 9 nes 8 and 9. This is your Total Tax Liability 8 Kentucky Use Tax due on Internet, mail order, or other out-of-state purchases (see instructions) 1 11 is larger than line 10, enter AMOUNT OVERPAID (see instructions) 12 Contributions: See instructions. 13(a) 00 use ad Wildliff Fund 13(a) 00 12 is larger than line 10, enter AMOUNT OVERPAID (see instructions) 12 Contributions: See instructions. 14 14 14 ottering Trust Fund 13(a) 00</td><td>Next Office State 2P ML Designating \$2 will not change your refund or tax due. Mark an X in Box 1 for Democratic, Box 2 for Republican, or Box 3 for No Designation. 1 Indext Adjusted Gross Income from Form 1040EZ, line 4. This is your Kentucky Modified Gross el (If \$15,800 or less, you may qualify for the Family Size Tax Credit. See instructions on page 2.) 1 Int deduction 2 ext line 2 from line 1. This is your Taxable Income 3 aax from Tax Table or Tax Computation for amount on line 3</td><td>Net Office State ZP Code Number of Program Control (Sec) State ZP Code Number of Program Control (Sec) Sec) State of Program Control (Sec) State of Program Control (Sec) Index of Democratic, Box 2 for Republican, or Box 3 for No Designation. Image 2 (Sec) Image 2 (Sec) Image 2 (Sec) Index of Adjusted Gross Income from Form 1040EZ, line 4. This is your Kentucky Modified Gross Image 2 (Sec) Im</td></td<>	Per Office	NL Designating \$2 will not change your refund or tax due. Mark an X in Box 1 for Democratic, Box 2 for Republican, or Box 3 for No Designation. Tederal Adjusted Gross Income from Form 1040EZ, line 4. This is your Kentucky Modified Gross e (If \$15,800 or less, you may qualify for the Family Size Tax Credit. See instructions on page 2.) ard deduction	Number of the second state state of the second state state second state second state state second state state second state state second state second state state second state state second state state second	Nu Designating \$2 will not change your refund or tax due. Mark an X in Box 1 for Democratic, Box 2 for Republican, or Box 3 for No Designation. iederal Adjusted Gross Income from Form 1040E2, line 4. This is your Kentucky Modified Gross (If \$158,00 or less, you may qualify for the Family Size Tax Credit. See instructions on page 2.) 1 ard deduction	Number of Property License/State Instructions State Number of Program Trust Fund 1 Designating S2 will not change your refund or tax due. Mark an X in Box 1 for Democratic, Box 2 for Republican, or Box 3 for No Designation. 1 Index adjusted Gross Income from from 1040EZ, line 4. This is your Kentucky Modified Gross is (If \$15.800 or less, you may qualify for the Family Size Tax Credit. See instructions on page 2). 1 et dine 2 from line 1. This is yourTaxable Income 3 aax from Tax Table or Tax Computation for amount on line 3. 4 hal tax credit 5 tot line 6. This is your Income Tax Liability 8 Kentucky Use Tax due on Internet, mail order, or other out-of-state purchases (see instructions) 9 nes 8 and 9. This is your Total Tax Liability 8 Kentucky Use Tax due on Internet, mail order, or other out-of-state purchases (see instructions) 1 11 is larger than line 10, enter AMOUNT OVERPAID (see instructions) 12 Contributions: See instructions. 13(a) 00 use ad Wildliff Fund 13(a) 00 12 is larger than line 10, enter AMOUNT OVERPAID (see instructions) 12 Contributions: See instructions. 14 14 14 ottering Trust Fund 13(a) 00	Next Office State 2P ML Designating \$2 will not change your refund or tax due. Mark an X in Box 1 for Democratic, Box 2 for Republican, or Box 3 for No Designation. 1 Indext Adjusted Gross Income from Form 1040EZ, line 4. This is your Kentucky Modified Gross el (If \$15,800 or less, you may qualify for the Family Size Tax Credit. See instructions on page 2.) 1 Int deduction 2 ext line 2 from line 1. This is your Taxable Income 3 aax from Tax Table or Tax Computation for amount on line 3	Net Office State ZP Code Number of Program Control (Sec) State ZP Code Number of Program Control (Sec) Sec) State of Program Control (Sec) State of Program Control (Sec) Index of Democratic, Box 2 for Republican, or Box 3 for No Designation. Image 2 (Sec) Image 2 (Sec) Image 2 (Sec) Index of Adjusted Gross Income from Form 1040EZ, line 4. This is your Kentucky Modified Gross Image 2 (Sec) Im

REFUNDS Kentucky Department of Revenue, P. O. Box 856970, Louisville, KY 40285-6970.

Kentucky Department of Revenue, P. O. Box 856980, Louisville, KY 40285-6980

PAYMENTS

Who May Use Form 740-EZ—You may use Form 740-EZ if all five of the following apply:

- ✓ you were a Kentucky resident for the entire year;
- ✓ you are filing federal Form 1040EZ;
- ✓ your filing status is single;
- ✓ you do not claim additional credits for being age 65 or over, blind, or a member of the Kentucky National Guard at the end of 2016; and
- ✓ you had only wages, salaries, tips, unemployment compensation, taxable scholarship or fellowship grants, and your taxable interest was \$1,500 or less.

If you do not meet all five of the above requirements, see Form 740 instructions.

When to File—The 2016 Form 740-EZ must be postmarked no later than April 18, 2017, to avoid penalties and interest.

Social Security Number—You are required to provide your social security number per Section 405, Title 42, of the United States Code. This information will be used to establish your identity for tax purposes only.

COMPLETING FORM 740-EZ—For more information, see the General Instructions. You may also contact the Department of Revenue in Frankfort at (502) 564-4581 or a Kentucky Taxpayer Service Center.

Please print your numbers inside the boxes with black ink. Do not use dollar signs.

Political Party Fund Designation—You may designate \$2 of your taxes to either the Democratic or Republican party if you have a tax liability of at least \$2.

LINE-BY-LINE INSTRUCTIONS

Line 1—Enter federal adjusted gross income from Form 1040EZ, Line 4. (Do not confuse federal adjusted gross income with federal taxable income shown on the federal return.) If \$15,800 or less, see instructions for Line 7 and enter the decimal amount on Line 7.

If you are not required to file a federal income tax return, enter the total income from sources within and without Kentucky.

Line 2—The standard deduction of \$2,460 has been preprinted. If your itemized deductions exceed \$2,460, it will benefit you to file Form 740 and itemize your deductions on Schedule A.

Line 4—Compute your tax using the following tax rate schedule.

If taxable ind	come is: Ta	ax before credit is:
\$0-	- \$3,000	2% of taxable income
\$3,001 —	- \$4,000	3% of taxable income minus \$30
\$4,001 —	- \$5,000	4% of taxable income minus \$70
\$5,001 —	- \$8,000	5% of taxable income minus \$120
\$8,001 —	- \$75,000	5.8% of taxable income minus \$184
\$75,001 a	nd up	6% of taxable income minus \$334
Exampl	le: (Taxable income)	\$8,500 x 5.8% - \$184 = \$309

Note: An optional tax table is available online at www.revenue.ky.gov or by calling the Department of Revenue, (502) 564-4581.

Line 7—Family Size Tax Credit—For single persons eligible to file Form 740-EZ, Kentucky family size is one and Kentucky modified gross income is equal to federal adjusted gross income. A family size tax credit is allowed for single persons whose Kentucky modified gross income is not over \$15,800. If over \$15,800, you do not qualify for this tax credit. Skip Line 7. Enter in the space provided the decimal amount from the following table.

Family One		Percent of Tax as Family Size Tax Credit						
If the Kentuck gross income		Enter decimal amount on Line 7						
over \$ 0 \$11,880 \$12,355 \$12,830 \$13,306 \$13,781 \$14,256 \$14,731	\$12,355 \$12,830 \$13,306 \$13,781 \$14,256 \$14,731	1.00 (100%) 0.90 (90%) 0.80 (80%) 0.70 (70%) 0.60 (60%) 0.50 (50%) 0.40 (40%) 0.30 (30%)						
\$15,088 \$15,444		0.20 (20%) 0.10 (10%)						

Multiply amount on Line 6 by decimal amount. Enter result on Line 7. This is your Family Size Tax Credit.

Line 9, Kentucky UseTax—Enter 6 percent of out-of-state purchases for use in Kentucky on which sales tax was not charged. Include Internet and catalog purchases, subscriptions, furniture, carpet, boats, etc.

Line 11, Kentucky Tax Withheld—Enter the amount of Kentucky income tax withheld as shown on your 2016 wage and tax statements. These statements must be attached to your return. Make sure you file the copy designated to be filed with your state return. Do not include amounts withheld by your employer for other states. Amounts withheld in other states cannot be credited to your Kentucky income tax. Local government occupational, license or income taxes must not be included on Line 11.

Line 12—If the amount on Line 11 (Kentucky Tax Withheld) is more than the amount on Line 10 (Total Tax Liability), you have an overpayment and are due a refund. Subtract Line 10 from Line 11, and enter the difference on Line 12 as an overpayment. However, if your Total Tax Liability on Line 10 is larger than Line 11, you owe additional tax. Subtract Line 11 from Line 10 and enter on Line 16.

Line 13—If you show an overpayment on Line 12, you may contribute to: (a) the Nature and Wildlife Fund, (b) the Child Victims' Trust Fund, (c) the Veterans' Program Trust Fund, (d) the Breast Cancer Research and Education Trust Fund, (e) the Farms to Food Banks Trust Fund, (f) the Local History Trust Fund, (g) Special Olympics Kentucky, (h) the Pediatric Cancer Research Trust Fund, and/or (i) the Rape Crisis Center Trust Fund. Donations are voluntary and amounts donated will be deducted from your refund.

Enter the amount(s) you wish to contribute on Lines 13(a) through 13(i). The total of these amounts cannot exceed the amount of the overpayment.

Line 16—You must pay any tax due shown on Line 16. Make check payable to **Kentucky State Treasurer**, and attach it to your return. On the face of the check, please write "KY Income Tax–2016" and your Social Security number.

Underpayment of Estimated Tax—If the amount owed is more than 30 percent of the income tax liability on Line 8, you may be subject to a penalty of 10 percent of the underpayment of estimated tax. The minimum penalty is \$25. The amount of the penalty may be calculated on Form 2210-K, which may be obtained from the Department of Revenue.

Interest and Penalties—File your return and pay any additional tax due by April 18, 2017 to avoid interest and penalties. See the General Instructions or contact the Department of Revenue for additional information.

Note: Penalties but not interest may be reduced or waived if reasonable cause can be shown.

740-EZ

Single Persons With No Dependents 42A740-EZ

KENTUCKY INDIVIDUAL INCOME TAX RETURN



			ity it	umber																										
-																														
st, Fir	st, Mio	ddle li	nitial	(Joint	or co	mbine	ed retur	n, give l	oth na	nes a	nd init	ials.)					_													
	(N)							N					_																	
aress		iber a		reet in	ciuai	ng Ap	artmen		er or P.C	. вох)												_							Т	
or Po	st Offic	ce																			_		S	tate			ZI	P Code		
201		_	_										_	_	_			_			_		_			1		2	_	3
JAL	•		-		-														n.							Ĺ		$\overline{\Box}$	[_
r feo	deral	Adj	uste	ed G	ross	s Inc	ome	from l	Form	1040)EZ,	line 4	. Th	nis is	s you	ır Ken	tuc	ky l	Modi	fied	Gro	oss								
me	(lf \$1	5,80	00 O	r less	s, yo	ou m	nay qu	alify	or th	e Fai	mily	Size	ax	Cree	dit. S	ee ins	tru	ctio	ns o	n pa	ge 2	2.) .		1						00
dar	d de	duc	tion																					2				2,46	0	00
ract	t line	e 2 fi	om	line	1. T	his i	s you	rTaxa	ble Ir	ncon	ne													3					\downarrow	00
r ta:	x fro	m Ta	ax Ta	able	orTa	ax C	ompu	Itatio	n for a	amo	unt	on lin	e 3.											4						00
																								5				1	0	00
ract	t line	e 5 fi	om	line	4. l [.]	fline	e 5 is	largei	than	line	e 4, e	enter a	zerc											6						00
iply	line (6 by	the	Fami	ly S	izeT	ax Cre	dit foi	Fami	ly Si	ze 1	decim	al a	amo	unt _		_(6)										
ente	r her	e (se	ee in	stru	ctior	ns or	n page	2)																7					\square	00
ract	t line	e 7 fi	om	line	6.T	his i	is you	r Inco	meT	ax Li	iabili	ity												8						00
r Ke	entuo	cky∣	Use	Tax	due	on l	nterne	et, ma	l orde	er, or	oth	er out	-of-	stat	e pui	chase	s (s	ee i	nstru	ctior	1s).			9						00
									-															· F						00
																-								— Г						00
		-							IT OV	ERP/	AID (see in	stru	uctio	ons).								1	2						00
																		_												
																	• •							_						
																	• •							_						
																	• •						-	-						
																								_						
		-																┝					-							
-						-											-													
																	. ,													
•																	• •	-						- 1					-	00
				-															- F					Ī						
JNC sk he sk he	O OP ere if ere if	TIOI f yo f yo	VS (u wo u wo	(Not ould ould	ava like like	i lab e you e to r	le for ur refu receiv	amen Ind is e you	ded ı sued r Deb	etur on a oit Ca	ns) a Bar ard r	nk of <i>i</i> nater	۹m ial i	eric in S	a Pre panis	epaid [sh [Deb]	oit C	Card				I	5						00
		0						,										•					1	6						00
								erjury 1	hat I h	ave e	exami	ned th	is re	eturn	, inclu	ıding aı	ny a	ccor	mpany	ving s	tate	men			the t	oest o	of my	knowl	ədge	9
																							-	_						
gnatu	ire										Dr	iver's l	icen.	nse/S	tate Is	sued ID	No.		D	ate Si	gneo	d		Tel	epho	ne Nu	ımbe	r (daytiı	ne)	
	CAL reconner rac rac rac rac rac rac rac ra	r Post Offin r Post Offin r Post Offin r federal ne (If \$1 dard de ract line ract line	Ar Post Office CAL Deg Br Federal Adj ne (If \$15,80 dard deduct ract line 2 fr tax from Ta onal tax creat ract line 5 fr ply line 6 by inter here (se ract line 7 fr r Kentucky II ines 8 and 3 Kentucky II ature and With hild Victims? recast Cancer rms to Food ocal History To becial Olympediatric Cancer ocal History To becial Olympediatric Cancer ines 13(a) t ract line 14 IND OPTIOI k here if you k here if you k here if you cature and we be a to a concer ryour Social dersigned, de ef, it is true, concer nature	Ar Post Office CAL Desig Box 1 Federal Adjuster ne (If \$15,800 or dard deduction ract line 2 from tax from Tax Ta onal tax credit . ract line 5 from ply line 6 by the inter here (see in ract line 7 from r Kentucky Use lines 8 and 9. Th Kentucky Incor a this larger that <i>Contributions</i> , ature and Wildliff field Victims' Trust terans' Program east Cancer Res rms to Food Bal ocal History Trust becial Olympics rediatric Cancer Res rms to Food Bal ocal History Trust becial Olympics diatric Cancer Res rms to Food Bal ocal History Trust becial Olympics rediatric Cancer Res rms to Food Bal ocal History Trust rediatric Cancer Res rms to Food Bal rdd Cancer Res rdd Cancer Res rdd Cancer Res rdd Cancer Res rdd Cancer Res rdd Cancer Res	AL Designatin Box 1 for I Federal Adjusted G in e (If \$15,800 or less dard deduction ract line 2 from line tax from Tax Table of onal tax credit ract line 5 from line ply line 6 by the Famil inter here (see instruct ract line 7 from line of Kentucky Use Tax of lines 8 and 9. This is Kentucky Income Ta a 11 is larger than line a 11 is larger than line f Contributions; See ature and Wildlife Fun- bild Victims' Trust Fun- terans' Program Trust east Cancer Research rms to Food Banks Ti- ocal History Trust Fun- becial Olympics Kent and this cancer Research rms to Food Banks Ti- ocal History Trust Fun- becial Olympics Kent and there if you would k here if you would a 10 is larger than line your Social Security dersigned, declare under inture	AL Designating \$ Box 1 for Dem federal Adjusted Gross ne (If \$15,800 or less, young dard deduction	AL Designating \$2 wi Box 1 for Democra refederal Adjusted Gross Income (If \$15,800 or less, you me dard deduction	AL Designating \$2 will not Box 1 for Democratic, E federal Adjusted Gross Income for the (If \$15,800 or less, you may que dard deduction	r Post Office CAL Designating \$2 will not change Box 1 for Democratic, Box 2 for federal Adjusted Gross Income from In the (If \$15,800 or less, you may qualify for the federal Adjusted Gross Income from In the (If \$15,800 or less, you may qualify for the federal Adjusted Gross Income from In the (If \$15,800 or less, you may qualify for the federal Adjusted Gross Income from In the (If \$15,800 or less, you may qualify for the federal Adjusted Gross Income from In the (If \$15,800 or less, you may qualify for the federal Adjusted Gross Income from In the (If \$15,800 or less, you may qualify for the federal Adjusted Gross Income from In the (If \$15,800 or less, you may qualify for the federal Adjusted Gross Income from Inter the for the federal Inter the form Inter 6. This is your Income from the federal Inter the Inter the federal Inter Inter the Inter	AL Designating \$2 will not change yo Box 1 for Democratic, Box 2 for Research I deduction	r Post Office CAL Designating \$2 will not change your re Box 1 for Democratic, Box 2 for Reput federal Adjusted Gross Income from Form 1040 fine (If \$15,800 or less, you may qualify for the Fau dard deduction fract line 2 from line 1. This is your Taxable Incom tax from Tax Table or Tax Computation for amo tax credit from line 4. If line 5 is larger than line ply line 6 by the Family SizeTax Credit for Family Si inter here (see instructions on page 2) fract line 7 from line 6. This is your Income Tax Li tree (see instructions on page 2) fract line 7 from line 6. This is your Income Tax Li tree (see instructions on page 2) fract line 7 from line 6. This is your Income Tax Li tree (see instructions on page 2) fract line 7 from line 10, enter AMOUNT OVERP for Contributions; See instructions. The autre and Wildlife Fund for the frame for the fund for the form for the f	AL Designating \$2 will not change your refunders box 1 for Democratic, Box 2 for Republication is the provided of the provided o	r Post Office	Pest Office Pest Office Designating \$2 will not change your refund or tax of Box 1 for Democratic, Box 2 for Republican, or Box federal Adjusted Gross Income from Form 1040EZ, line 4. The (If \$15,800 or less, you may qualify for the Family Size Tax dard deduction	r Poet Office FAL Designating \$2 will not change your refund or tax due. Box 1 for Democratic, Box 2 for Republican, or Box 3 for federal Adjusted Gross Income from Form 1040EZ, line 4. This is me (If \$15,800 or less, you may qualify for the Family Size Tax Credidard deduction	Prest Office CAL Designating \$2 will not change your refund or tax due. Mar Box 1 for Democratic, Box 2 for Republican, or Box 3 for No refederal Adjusted Gross Income from Form 1040EZ, line 4. This is you fine (If \$15,800 or less, you may qualify for the Family Size Tax Credit. S dard deduction ract line 2 from line 1. This is your Taxable Income ract line 2 from line 1. This is your Taxable Income ract line 5 from line 4. If line 5 is larger than line 4, enter zero ply line 6 by the Family Size Tax Credit for Family Size 1 decimal amount inter here (see instructions on page 2) ract line 7 from line 6. This is your Income Tax Liability reter (see instructions on page 2) ract line 7 from line 6. This is your Income Tax Liability reter there (see instructions on page 2) ract line 7 from line 6. This is your Income Tax Liability reter there (see instructions on page 2) ract line 7 from line 6. This is your Income Tax Liability reter there (see instructions on page 2) ract line 7 from line 6. This is your Income Tax Liability reter there (see instructions on page 2) ract line 7 from line 10, enter AMOUNT OVERPAID (see instructions) Contributions; See instructions. ature and Wildlife Fund bio Victims' Trust Fund bio Cancer Research/Education Trust bio Fod Banks Trust Fund bio Cancer Research Trust Fund bio Cancer Trust Fund bio Cancer Research Trust Fund b	r Post Office AL Designating \$2 will not change your refund or tax due. Mark an A Box 1 for Democratic, Box 2 for Republican, or Box 3 for No Desi rederal Adjusted Gross Income from Form 1040EZ, line 4. This is your Kenne (If \$15,800 or less, you may qualify for the Family Size Tax Credit. See instand deduction	rPost Office AL Designating \$2 will not change your refund or tax due. Mark an X in Box 1 for Democratic, Box 2 for Republican, or Box 3 for No Designating Sour No Designating Sour Research Tox Port 1040EZ, line 4. This is your Kentuc ne (If \$15,800 or less, you may qualify for the Family Size Tax Credit. See instrudard deduction redetal Adjusted Gross Income from Form 1040EZ, line 4. This is your Kentuc ne (If \$15,800 or less, you may qualify for the Family Size Tax Credit. See instrudard deduction react line 2 from line 1. This is your Taxable Income ract line 5 from line 4. If line 5 is larger than line 4, enter zero. pty line 6 by the Family Size Tax Credit for Family Size 1 decimal amount(react line 7 from line 6. This is your Income Tax Liability react line 7 from line 6. This is your Income Tax Liability react line 7 from line 6. This is your Income Tax Liability Kentucky Use Tax due on Internet, mail order, or other out-of-state purchases (stines 8 and 9. This is your Total Tax Liability Kentucky Income Tax withheld as shown on attached 2016 Form W-2, Wage and a 11 slarger than line 10, enter AMOUNT OVERPAID (see instructions) * Contributions; See instructions. attre and Wildlife Fund 13(a) mis to Food Banks Trust Fund 13(a) mis to Food Banks Trust Fund 13(a) iddric Cancer Research /Education Trust 13(a) ingl didiatric Cancer Research Trust Fund	r Pael Office cAL Designating \$2 will not change your refund or tax due. Mark an X in Box 1 for Democratic, Box 2 for Republican, or Box 3 for No Designatio rederal Adjusted Gross Income from Form 1040EZ, line 4. This is your Kentucky Ine (If \$15,800 or less, you may qualify for the Family Size Tax Credit. See instruction dard deduction	Post Office AL Designating \$2 will not change your refund or tax due. Mark an X in Box 1 for Democratic, Box 2 for Republican, or Box 3 for No Designation. federal Adjusted Gross Income from Form 1040EZ, line 4. This is your Kentucky Modi ne (If \$15,800 or less, you may qualify for the Family Size Tax Credit. See instructions or dard deduction ract line 2 from line 1. This is your Taxable Income tax from Tax Table or Tax Computation for amount on line 3	Frost Office FAL Designating \$2 will not change your refund or tax due. Mark an X in Box 1 for Democratic, Box 2 for Republican, or Box 3 for No Designation. refederal Adjusted Gross Income from Form 1040EZ, line 4. This is your Kentucky Modified me (If \$15,800 or less, you may qualify for the Family Size Tax Credit. See instructions on padard deduction	FPost Office FAL Designating \$2 will not change your refund or tax due. Mark an X in Box 1 for Democratic, Box 2 for Republican, or Box 3 for No Designation. refederal Adjusted Gross Income from Form 1040EZ, line 4. This is your Kentucky Modified Grome (If \$15,800 or less, you may qualify for the Family SizeTax Credit. See instructions on page 2 dard deduction ract line 2 from line 1. This is your Taxable Income	intermediate intermediate intermediate intermediate	interview S iAL Designating \$2 will not change your refund or tax due. Mark an X in Box 1 for Democratic, Box 2 for Republican, or Box 3 for No Designation. federal Adjusted Gross Income from form 1040EZ, line 4. This is your Kentucky Modified Gross ne (If \$15,800 or less, you may qualify for the Family Size Tax Credit. See instructions on page 2.) dard deduction fact deduction ract line 2 from line 1. This is your Taxable Income ract line 5 from line 4. If line 5 is larger than line 4, enter zero nat tax credit ract line 5 from line 4. If line 5 is larger than line 4, enter zero nat tax credit ract line 5 from line 6. This your Toxome Tax Liability react line 7 from line 6. This your Total Tax Liability react line 7 from line 6. This your Total Tax Liability react line 7 from line 6. This your Total Tax Liability react line 7 from line 6. This your Total Tax Liability react line 7 from line 6. This your Total Tax Liability react may from Trast Fund 1 is larger than line 10, enter AMOUNT OVERPAID (see instructions) 1 contributions; See instructions. <t< td=""><td>Prote Office Safe AL Designating \$2 will not change your refund or tax due. Mark an X in Box 1 for Democratic, Box 2 for Republican, or Box 3 for No Designation. Federal Adjusted Gross Income from Form 1040EZ, line 4. This is your Kentucky Modified Gross ne (If \$15,800 or less, you may qualify for the Family Size Tax Credit. See instructions on page 2.) 1 dard deduction</td><td>• Post Office State AL Designating \$2 will not change your refund or tax due. Mark an X in Box 1 for Democratic, Box 2 for Republican, or Box 3 for No Designation. Fideral Adjusted Gross Income from Form 1040EZ, line 4. This is your Kentucky Modified Gross ne (If \$15,800 or less, you may qualify for the Family Size Tax Credit. See instructions on page 2.) 1 adrd deduction 2 ract line 2 from line 1. This is your Taxable Income 3 ·tax from Tax Table or Tax Computation for amount on line 3</td><td>Prior Diffee State AL Designating \$2 will not change your refund or tax due. Mark an X in Box 1 for Democratie, Box 2 for Republican, or Box 3 for No Designation. 1 AL Designating \$2 will not change your refund or tax due. Mark an X in Box 1 for Democratie, Box 2 for Republican, or Box 3 for No Designation. 1 AL Designating \$2 will not change your refund by Size Tax Credit. See instructions on page 2.1 1 Ard deduction </td><td>AP Office AP Office</td><td></td><td>Per Office Per Office P</td></t<>	Prote Office Safe AL Designating \$2 will not change your refund or tax due. Mark an X in Box 1 for Democratic, Box 2 for Republican, or Box 3 for No Designation. Federal Adjusted Gross Income from Form 1040EZ, line 4. This is your Kentucky Modified Gross ne (If \$15,800 or less, you may qualify for the Family Size Tax Credit. See instructions on page 2.) 1 dard deduction	• Post Office State AL Designating \$2 will not change your refund or tax due. Mark an X in Box 1 for Democratic, Box 2 for Republican, or Box 3 for No Designation. Fideral Adjusted Gross Income from Form 1040EZ, line 4. This is your Kentucky Modified Gross ne (If \$15,800 or less, you may qualify for the Family Size Tax Credit. See instructions on page 2.) 1 adrd deduction 2 ract line 2 from line 1. This is your Taxable Income 3 ·tax from Tax Table or Tax Computation for amount on line 3	Prior Diffee State AL Designating \$2 will not change your refund or tax due. Mark an X in Box 1 for Democratie, Box 2 for Republican, or Box 3 for No Designation. 1 AL Designating \$2 will not change your refund or tax due. Mark an X in Box 1 for Democratie, Box 2 for Republican, or Box 3 for No Designation. 1 AL Designating \$2 will not change your refund by Size Tax Credit. See instructions on page 2.1 1 Ard deduction	AP Office AP Office		Per Office Per Office P

REFUNDS Kentucky Department of Revenue, P. O. Box 856970, Louisville, KY 40285-6970.

Kentucky Department of Revenue, P. O. Box 856980, Louisville, KY 40285-6980

PAYMENTS

Who May Use Form 740-EZ—You may use Form 740-EZ if all five of the following apply:

- ✓ you were a Kentucky resident for the entire year;
- ✓ you are filing federal Form 1040EZ;
- ✓ your filing status is single;
- ✓ you do not claim additional credits for being age 65 or over, blind, or a member of the Kentucky National Guard at the end of 2016; and
- ✓ you had only wages, salaries, tips, unemployment compensation, taxable scholarship or fellowship grants, and your taxable interest was \$1,500 or less.

If you do not meet all five of the above requirements, see Form 740 instructions.

When to File—The 2016 Form 740-EZ must be postmarked no later than April 18, 2017, to avoid penalties and interest.

Social Security Number—You are required to provide your social security number per Section 405, Title 42, of the United States Code. This information will be used to establish your identity for tax purposes only.

COMPLETING FORM 740-EZ—For more information, see the General Instructions. You may also contact the Department of Revenue in Frankfort at (502) 564-4581 or a Kentucky Taxpayer Service Center.

Please print your numbers inside the boxes with black ink. Do not use dollar signs.

Political Party Fund Designation—You may designate \$2 of your taxes to either the Democratic or Republican party if you have a tax liability of at least \$2.

LINE-BY-LINE INSTRUCTIONS

Line 1—Enter federal adjusted gross income from Form 1040EZ, Line 4. (Do not confuse federal adjusted gross income with federal taxable income shown on the federal return.) If \$15,800 or less, see instructions for Line 7 and enter the decimal amount on Line 7.

If you are not required to file a federal income tax return, enter the total income from sources within and without Kentucky.

Line 2—The standard deduction of \$2,460 has been preprinted. If your itemized deductions exceed \$2,460, it will benefit you to file Form 740 and itemize your deductions on Schedule A.

Line 4—Compute your tax using the following tax rate schedule.

If taxable ind	come is: Ta	ax before credit is:
\$0-	- \$3,000	2% of taxable income
\$3,001 —	- \$4,000	3% of taxable income minus \$30
\$4,001 —	- \$5,000	4% of taxable income minus \$70
\$5,001 —	- \$8,000	5% of taxable income minus \$120
\$8,001 —	- \$75,000	5.8% of taxable income minus \$184
\$75,001 a	nd up	6% of taxable income minus \$334
Exampl	le: (Taxable income)	\$8,500 x 5.8% - \$184 = \$309

Note: An optional tax table is available online at www.revenue.ky.gov or by calling the Department of Revenue, (502) 564-4581.

Line 7—Family Size Tax Credit—For single persons eligible to file Form 740-EZ, Kentucky family size is one and Kentucky modified gross income is equal to federal adjusted gross income. A family size tax credit is allowed for single persons whose Kentucky modified gross income is not over \$15,800. If over \$15,800, you do not qualify for this tax credit. Skip Line 7. Enter in the space provided the decimal amount from the following table.

Family One		Percent of Tax as Family Size Tax Credit						
If the Kentuck gross income		Enter decimal amount on Line 7						
over \$ 0 \$11,880 \$12,355 \$12,830 \$13,306 \$13,781 \$14,256 \$14,731	\$12,355 \$12,830 \$13,306 \$13,781 \$14,256 \$14,731	1.00 (100%) 0.90 (90%) 0.80 (80%) 0.70 (70%) 0.60 (60%) 0.50 (50%) 0.40 (40%) 0.30 (30%)						
\$15,088 \$15,444		0.20 (20%) 0.10 (10%)						

Multiply amount on Line 6 by decimal amount. Enter result on Line 7. This is your Family Size Tax Credit.

Line 9, Kentucky UseTax—Enter 6 percent of out-of-state purchases for use in Kentucky on which sales tax was not charged. Include Internet and catalog purchases, subscriptions, furniture, carpet, boats, etc.

Line 11, Kentucky Tax Withheld—Enter the amount of Kentucky income tax withheld as shown on your 2016 wage and tax statements. These statements must be attached to your return. Make sure you file the copy designated to be filed with your state return. Do not include amounts withheld by your employer for other states. Amounts withheld in other states cannot be credited to your Kentucky income tax. Local government occupational, license or income taxes must not be included on Line 11.

Line 12—If the amount on Line 11 (Kentucky Tax Withheld) is more than the amount on Line 10 (Total Tax Liability), you have an overpayment and are due a refund. Subtract Line 10 from Line 11, and enter the difference on Line 12 as an overpayment. However, if your Total Tax Liability on Line 10 is larger than Line 11, you owe additional tax. Subtract Line 11 from Line 10 and enter on Line 16.

Line 13—If you show an overpayment on Line 12, you may contribute to: (a) the Nature and Wildlife Fund, (b) the Child Victims' Trust Fund, (c) the Veterans' Program Trust Fund, (d) the Breast Cancer Research and Education Trust Fund, (e) the Farms to Food Banks Trust Fund, (f) the Local History Trust Fund, (g) Special Olympics Kentucky, (h) the Pediatric Cancer Research Trust Fund, and/or (i) the Rape Crisis Center Trust Fund. Donations are voluntary and amounts donated will be deducted from your refund.

Enter the amount(s) you wish to contribute on Lines 13(a) through 13(i). The total of these amounts cannot exceed the amount of the overpayment.

Line 16—You must pay any tax due shown on Line 16. Make check payable to **Kentucky State Treasurer**, and attach it to your return. On the face of the check, please write "KY Income Tax–2016" and your Social Security number.

Underpayment of Estimated Tax—If the amount owed is more than 30 percent of the income tax liability on Line 8, you may be subject to a penalty of 10 percent of the underpayment of estimated tax. The minimum penalty is \$25. The amount of the penalty may be calculated on Form 2210-K, which may be obtained from the Department of Revenue.

Interest and Penalties—File your return and pay any additional tax due by April 18, 2017 to avoid interest and penalties. See the General Instructions or contact the Department of Revenue for additional information.

Note: Penalties but not interest may be reduced or waived if reasonable cause can be shown.



42A740-A

Department of Revenue



KENTUCKY ITEMIZED DEDUCTIONS

Your Social Security Number

See instructions.Attach to Form 740.

I

2016

Enter name(s) as shown on Form 740, page 1.

	hown on Form 7	40, page 1.	Your Social Security Number						
	Do	not include expenses reimbursed or paid by others.							
/ledical and		dental expenses	1	00					
Dental Expenses		ned totals from Form 740, line 9	00	00					
лрепвев		2 by 10% (.10). But if either you or your spouse was							
		January 2, 1952, multiply line 2 by 7.5% (.075) instead	2	00					
		I and dental. Subtract line 3 from line 1. If zero or less, enter			00				
axes		e taxes (do not include state income tax)		00					
lote : Sales		axes	· · · · · · · · · · · · · · · · · · ·	00					
nd use taxes nd new motor	•	pperty taxes		00					
ehicle taxes	3. Other taxes	(list)							
nre not		· · · · · · · · · · · · · · · · · · ·		00					
leductible.). Total taxes.	Add lines 5 through 8. Enter here	I		0				
nterest). Home mortg	age interest and points reported to you on							
xpense		1098		00					
	. Home mortg	age interest not reported to you on federal							
	Form 1098 (i	f paid to an individual, show that person's							
lote: Personal	name, identi	fying number and address)							
nterest									
s not		·	11	00					
eductible.	See instruct	ions for lines 12 and 13.							
	2. Points not re	ported to you on federal Form 1098		00					
		ortgage insurance premiums		00					
	I. Investment in	nterest (attach federal Form 4952 if required)		00					
	5. Total interes	t. Add lines 10 through 14. Enter here		►15	0				
ontributions	6. Contribution	s by cash or check		00					
lote:	7. Other than c	ash or check (attach federal Form 8283							
nstructions.	if over \$500)			00					
	3. Artistic chari	table contributions deduction							
	(attach copy	of appraisal)		00					
	. Carryover fro	om prior year		00					
		utions. Add lines 16 through 19. Enter here		►20	0				
asualty and	I. Enter amour	nt from attached federal Form 4684,							
heft Losses		те 16		00					
		ned totals from Form 740, line 922							
		2 22 by 10% (.10)		00					
		y or theft loss(es). Subtract line 23 from line 21. If zero o			0				
		- 	,						
ob Expenses		d employee expenses—job travel, union dues,							
nd Iost Other	,	n, etc. (attach Form 2106 or 2106-EZ if							
Aiscellaneous		st		00					
eductions		ion fees		00					
	7. Other (inves	tment, safe deposit box, etc.) list							
		······································		00					
		ounts on lines 25, 26 and 27. Enter here		00					
		ned totals from Form 740, line 9							
		29 by 2% (.02)		00	-				
	I. Total. Subtra	act line 30 from line 28. If zero or less, enter -0			0				
ther liscellaneous									
eductions	2. Other (see in	nstructions)		►32	0				
otal temized									
eductions	3. Add lines 4,	9, 15, 20, 24, 31 and 32. Enter here		≻33	0				
	If she d	narried filing jointly and your income for Form 740, line 9							
	IT CIDALO OF M	parried tuind jointly and your income for Form 1/10 line 9	COMMENT R does not ev	(COOM \$18/1861) Onto	r ۱				
		d deductions on Form 740, line 10, column B.		ασσα φτο 4 ,000, στια	")				



If the combined totals on Form 740, line 9, exceeds \$184,850 (\$92,425 if married filing separately on a combined return or separate returns), skip Part I and complete Part II.

PART I-DIVIDING DEDUCTIONS BETWEEN SPOUSES

Use this schedule if married filing separately on a combined return.

1.	Total itemized deductions from page 1, line 33	.00	
2.	Percent of income (Form 740, line 9, Column A) to total income (Form 740, total of line 9, Columns A and B)		%
3.	Percent of income (Form 740, line 9, Column B) to total income (Form 740, total of line 9, Columns A and B)		%
4.	Percent on line 2 times total deductions entered on line 1 (enter here and on Form 740, line 10, Column A)	.00	
5.	Percent on line 3 times total deductions entered on line 1 (enter here and on Form 740, line 10, Column B)	.00	

PART II-ITEMIZED DEDUCTIONS LIMITATION SCHEDULE

Use this schedule if the adjusted gross income on Form 740, line 9, exceeds **\$184,850** (**\$92,425** if married filing separately on a combined return or separate returns).

 If married filing separately on a combined return, enter 	Α.	Spouse		В.	Yourself (or Joint)	
in Column A the percent of income (Form 740, line 9, Column A) to total income (Form 740, total of line 9, Columns A and B); enter in Column B the percent of income (Form 740, line 9, Column B) to total income (Form 740, total of line 9, Columns A and B).						
• If single, married filing a joint return or married filing separate returns, enter 100% in Column B.		%			%	
1. Multiply the amount on Schedule A, line 33, by the percent of income shown in Columns A and/or B		1	.00		1	.00
2. Add the amounts on Schedule A, lines 4, 14 and 24, plus any gambling losses included on line 32 and multiply by the percent of income shown in Columns A and/or B		2	.00		2	.00
<i>Note:</i> Be sure your total gambling losses are clearly identified on line 32.						
3. Subtract the amount on line 2 from the amount on line 1. If the result is zero or less, enter -0		3	.00		3	.00
4. Multiply the amount on line 3 above by 80% (.80)	4	.00		4	.00	
5. Enter the amount from Form 740, line 9	5	.00		5	.00	
6. Enter \$184,850 (\$92,425 if married filing separately on a combined return or separate returns)	6	.00		6	.00	
7. Subtract the amount on line 6 from the amount on line 5. If the result is zero or less, enter -0	7	.00		7	.00	
8. Multiply the amount on line 7 above by 3% (.03)	8	.00		8	.00	
9. Compare the amounts on lines 4 and 8 above. Enter the smaller of the two amounts here		9	.00		9	.00
 Total itemized deductions. Subtract the amount on line 9 from the amount on line 1. Enter the result here and on Form 740, line 10 		10	.00		10	.00



42A740-A

Department of Revenue



KENTUCKY ITEMIZED DEDUCTIONS

Your Social Security Number

See instructions.Attach to Form 740.

I

2016

Enter name(s) as shown on Form 740, page 1.

	er name(s) as shown on Form 740, page 1.		Your Social Security Number				
		Do not include expenses reimbursed or paid by others.					
/ledical and	1	Medical and dental expenses	1	00			
Dental Expenses		Enter combined totals from Form 740, line 9	00				
хрепзез		Multiply line 2 by 10% (.10). But if either you or your spouse was	00				
	3.	born before January 2, 1952, multiply line 2 by 7.5% (.075) instead	2	00			
	1	Total medical and dental. Subtract line 3 from line 1. If zero or less, enter			00		
axes		Local income taxes (do not include state income tax)		00			
Note: Sales		Real estate taxes		00			
and use taxes and new motor		Personal property taxes		00			
ehicle taxes	8.	Other taxes (list)					
re not				00			
eductible.		Total taxes. Add lines 5 through 8. Enter here		▶ 9	0		
nterest	10.	Home mortgage interest and points reported to you on					
xpense		federal Form 1098	10	00			
	11.	Home mortgage interest not reported to you on federal					
lote:		Form 1098 (if paid to an individual, show that person's					
Personal		name, identifying number and address)					
nterest							
s not Ieductible.		- <u></u> "	11	00			
educlible.		See instructions for lines 12 and 13.					
		Points not reported to you on federal Form 1098		00			
		Qualified mortgage insurance premiums		00			
	14.	Investment interest (attach federal Form 4952 if required)	14	00			
	15.	Total interest. Add lines 10 through 14. Enter here	1	► 15	0		
ontributions	16.	Contributions by cash or check		00			
lote:	17.	Other than cash or check (attach federal Form 8283					
or any contri- oution of \$250		if over \$500)	17	00			
or more, see	18.	Artistic charitable contributions deduction					
nstructions.		(attach copy of appraisal)		00			
		Carryover from prior year		00			
	20.	Total contributions. Add lines 16 through 19. Enter here		►20	0		
asualty and	21.	Enter amount from attached federal Form 4684,					
heft Losses		Section A, line 16		00			
	22.	Enter combined totals from Form 740, line 9	00				
	23.	Multiply line 22 by 10% (.10)	23	00			
	24.	Total casualty or theft loss(es). Subtract line 23 from line 21. If zero or	less, enter -0	►24	0		
	25	Unreimbursed employee expenses—job travel, union dues,					
ob Expenses nd	20.	job education, etc. (attach Form 2106 or 2106-EZ if					
lost Other		applicable) list	25	00			
liscellaneous	26	Tax preparation fees		00			
eductions		Other (investment, safe deposit box, etc.) list					
	27.		27	00			
	28	Add the amounts on lines 25, 26 and 27. Enter here		00			
		Enter combined totals from Form 740, line 9					
		Multiply line 29 by 2% (.02)		00			
		Total. Subtract line 30 from line 28. If zero or less, enter -0			0		
ther liscellaneous	•						
eductions	32.	Other (see instructions)		≻32	0		
otal temized							
Deductions	33.	Add lines 4, 9, 15, 20, 24, 31 and 32. Enter here			0		
	*	If single or married filing jointly and your income for Form 740, line 9, total itemized deductions on Form 740, line 10, column B. All others go to page 2.	column B does not ex	cceed \$184,850, ente	er		



If the combined totals on Form 740, line 9, exceeds \$184,850 (\$92,425 if married filing separately on a combined return or separate returns), skip Part I and complete Part II.

PART I-DIVIDING DEDUCTIONS BETWEEN SPOUSES

Use this schedule if married filing separately on a combined return.

1.	Total itemized deductions from page 1, line 33	.00	
2.	Percent of income (Form 740, line 9, Column A) to total income (Form 740, total of line 9, Columns A and B)		%
3.	Percent of income (Form 740, line 9, Column B) to total income (Form 740, total of line 9, Columns A and B)		%
4.	Percent on line 2 times total deductions entered on line 1 (enter here and on Form 740, line 10, Column A)	.00	
5.	Percent on line 3 times total deductions entered on line 1 (enter here and on Form 740, line 10, Column B)	.00	

PART II-ITEMIZED DEDUCTIONS LIMITATION SCHEDULE

Use this schedule if the adjusted gross income on Form 740, line 9, exceeds **\$184,850** (**\$92,425** if married filing separately on a combined return or separate returns).

 If married filing separately on a combined return, enter 	Α.	Spouse		B.	Yourself (or Joint)	
in Column A the percent of income (Form 740, line 9, Column A) to total income (Form 740, total of line 9, Columns A and B); enter in Column B the percent of income (Form 740, line 9, Column B) to total income (Form 740, total of line 9, Columns A and B).						
• If single, married filing a joint return or married filing separate returns, enter 100% in Column B.		%			%	
1. Multiply the amount on Schedule A, line 33, by the percent of income shown in Columns A and/or B		1	.00		1	.00
2. Add the amounts on Schedule A, lines 4, 14 and 24, plus any gambling losses included on line 32 and multiply by the percent of income shown in Columns A and/or B		2	.00		2	.00
<i>Note:</i> Be sure your total gambling losses are clearly identified on line 32.						
3. Subtract the amount on line 2 from the amount on line 1. If the result is zero or less, enter -0		3	.00		3	.00
4. Multiply the amount on line 3 above by 80% (.80)	4	.00		4	.00	
5. Enter the amount from Form 740, line 9	5	.00		5	.00	
6. Enter \$184,850 (\$92,425 if married filing separately on a combined return or separate returns)	6	.00		6	.00	
 Subtract the amount on line 6 from the amount on line 5. If the result is zero or less, enter -0 	7	.00		7	.00	
8. Multiply the amount on line 7 above by 3% (.03)	8	.00		8	.00	
9. Compare the amounts on lines 4 and 8 above. Enter the smaller of the two amounts here		9	.00		9	.00
 Total itemized deductions. Subtract the amount on line 9 from the amount on line 1. Enter the result here and on Form 740, line 10 		10	.00		10	.00



Form 740

42A740-M Department of Revenue

► Attach to Form 740.

KENTUCKY

FEDERAL ADJUSTED GROSS INCOME MODIFICATIONS 2016

En	er name(s) as shown on tax return.		Your Social Security Number				
P	ART I ADDITIONS TO FEDERAL ADJUSTED GROSS INCOME		A. Spouse (Use if Filing Statuis checked.)	ıs 2		B. Yourself (or Joint)	
1	Enter interest income from bonds issued by other states and their political subdivisions	1		00	1		00
2	Enter self-employed health insurance deduction from federal Form 1040, line 29	2		00	2		00
3	Enter resident adjustment from partnerships, fiduciaries and S corporations, Schedule K-1	3		00	3		00
4	Enter federal depreciation from Form 4562	4		00	4		00
	Enter federal Net Operating Loss	5		00	5		00
	Enter federal domestic production activities deduction						
7	from federal Form 8903, line 25 Other additions (list and enter total):	6		00	6		00
	(a) (b)						
	(c)	7		00	7		00
8	Total Additions. Enter here and on Form 740, page 1, line 6	8		00	8		00
	Enter state income tax refund or credit reported as income on federal Form 1040 Enter interest income from U.S. government bonds and securities	9		00	9		00
11	Enter excludable amount of retirement income (attach Schedule P if more than \$41,110 per taxpayer)	11		00	11		00
12	Enter taxable amount of Social Security and Railroad Retirement Board benefits from federal Form 1040, line 20(b) (1040A, line 14(b))	12		00	12		00
13	Enter long-term care insurance premiums	13		00	13		00
14	Enter health insurance premiums not previously deducted from income. Do not include premiums paid with pretax dollars (cafeteria plan)	14		00	14		00
15	Enter resident adjustment from partnerships, fiduciaries and S corporations, Schedule K-1	15		00	15		00
16	Enter Kentucky depreciation from revised Form 4562	16		00	16		00
17	Enter Kentucky Net Operating Loss	17		00	17		00
18	Enter Kentucky domestic production activities deduction (see instructions)	18		00	18		00
19	Other subtractions (list and enter total): (a) (b)						
	(b) (c)	19		00	19		00
20	Total Subtractions. Enter here and on Form 740, page 1, line 8	20		00	20		00



Form 740

42A740-M Department of Revenue

► Attach to Form 740.

KENTUCKY

FEDERAL ADJUSTED GROSS INCOME MODIFICATIONS 2016

En	er name(s) as shown on tax return.		Your Social Security Number				
P	ART I ADDITIONS TO FEDERAL ADJUSTED GROSS INCOME		A. Spouse (Use if Filing Statuis checked.)	ıs 2		B. Yourself (or Joint)	
1	Enter interest income from bonds issued by other states and their political subdivisions	1		00	1		00
2	Enter self-employed health insurance deduction from federal Form 1040, line 29	2		00	2		00
3	Enter resident adjustment from partnerships, fiduciaries and S corporations, Schedule K-1	3		00	3		00
4	Enter federal depreciation from Form 4562	4		00	4		00
	Enter federal Net Operating Loss	5		00	5		00
	Enter federal domestic production activities deduction						
7	from federal Form 8903, line 25 Other additions (list and enter total):	6		00	6		00
	(a) (b)						
	(c)	7		00	7		00
8	Total Additions. Enter here and on Form 740, page 1, line 6	8		00	8		00
	Enter state income tax refund or credit reported as income on federal Form 1040 Enter interest income from U.S. government bonds and securities	9		00	9		00
11	Enter excludable amount of retirement income (attach Schedule P if more than \$41,110 per taxpayer)	11		00	11		00
12	Enter taxable amount of Social Security and Railroad Retirement Board benefits from federal Form 1040, line 20(b) (1040A, line 14(b))	12		00	12		00
13	Enter long-term care insurance premiums	13		00	13		00
14	Enter health insurance premiums not previously deducted from income. Do not include premiums paid with pretax dollars (cafeteria plan)	14		00	14		00
15	Enter resident adjustment from partnerships, fiduciaries and S corporations, Schedule K-1	15		00	15		00
16	Enter Kentucky depreciation from revised Form 4562	16		00	16		00
17	Enter Kentucky Net Operating Loss	17		00	17		00
18	Enter Kentucky domestic production activities deduction (see instructions)	18		00	18		00
19	Other subtractions (list and enter total): (a) (b)						
	(b) (c)	19		00	19		00
20	Total Subtractions. Enter here and on Form 740, page 1, line 8	20		00	20		00

SCHEDULE P

42A740-P

Department of Revenue

Use this form to calculate excludable retirement income.

KENTUCKY PENSION INCOME EXCLUSION

► Attach to Form 740, 740-NP or 741.

Enter name(s) as shown on tax return.

Your Social Security Number

2016

Complete this schedule and file with Form 740, 740-NP, or 741 if:

- 1. taxable pension and retirement income from all sources is greater than \$41,110 per taxpayer; and
 - (a) you are retired from the federal government, the Commonwealth of Kentucky or a Kentucky local government; or(b) you receive supplemental (Tier 2) U.S. Railroad Retirement Board benefits.
- 2. you file Form 4972-K, Tax on Lump-Sum Distributions.

All others, stop, you do not need to complete Schedule P. See instructions for Schedule M, line 11.

PART I-EXEMPT RETIREMENT INCOME (Do Not Include Income From Deferred Compensation Plans)

- Enter on line (a) or (b) the amount of federal, Kentucky state and Kentucky local government pension income attributable to service credit earned before January 1, 1998, and supplemental (Tier 2) U.S. Railroad Retirement Board benefits included on federal Form 1040, line 16(b) (Form 1040A, line 12(b)). Also include federal or Kentucky disability retirement income attributable to service credit earned before January 1, 1998.
 - (a) If date of retirement is before January 1, 1998, enter here.

Names of Payers	Date of Retirement	A. Spouse	B.	Yourself	
		C	0		00
		C	0		00
		C	0		00
	Total 🕨	C	0		00

(b) If date of retirement is after December 31, 1997, see the instructions.

	Names of Payers	Date of Retirement	Taxable Pension	Exempt Percentage	A. Spouse		Yourself B.	
						00		00
						00		00
						00		00
						00		00
		Total 🕨		00		00		
(c)	Add lines 1(a) and 1(b)			(c)		00		00

PART II-OTHER RETIREMENT INCOME (Amounts Not Included in Line 1(c))

2.	Enter the total of taxable retirement income not included in line 1(c) above as reported		
	on federal Form 1040, line 15(b) and 16(b) (Form 1040A, line 11(b) and 12(b)). Also report		
	other disability retirement income or deferred compensation included on federal Form		
	1040, line 7 (Form 1040A, line 7) 2	00	00

PART III-TOTAL TO BE EXCLUDED THIS YEAR

3.	Enter the lesser of line 2 or \$41,110 3	00	0	00
4.	Add lines 1(c) and 3. Enter here and on Schedule M, line 11 (Form 740-NP, page 4,			
	line 10(b) or Form 741, line 11) 4	00	D	00
	<i>Joint filers</i> —Combine lines 4(a) and 4(b) and enter on appropriate form.			

STOP Stop here unless you have a lump-sum distribution reported on Form 4972-K.

Form 4972-K Filers – If line 3 is less than \$41,110, enter the amount on Form 4972-K, Part II, line 2.



INSTRUCTIONS-SCHEDULE P

Types of Income Subject to Exclusion—All pension and retirement income paid under a written retirement plan is eligible for exclusion. This includes pensions, annuities, IRA accounts, 401(k) and similar deferred compensation plans, death benefits, and other similar accounts or plans. As a general rule, if the income is reported on the federal income tax return, Form 1040, line 15(b) or 16(b); Form 1040A, line 11(b) or 12(b); Form 4972; or is a disability retirement benefit or deferred compensation distribution reported on Form 1040, line 7 or 1040A, line 7, then it qualifies for the exclusion.

Form 740-NP filers report only pension income received while a resident of Kentucky.

LINE-BY-LINE INSTRUCTIONS

STOP

Column A, Column B—This exclusion is for each taxpayer. A taxpayer and spouse must compute and claim their own exclusion, regardless of filing status.

PART I-Exempt Retirement Income-Enter the federally taxable portion of pension income paid by the federal government, by the Commonwealth of Kentucky, or by any Kentucky local government. Also include supplemental (Tier 2) U.S. Railroad Retirement Board benefits reported on Form 1040, line 16(b) (Form 1040A, line 12(b)) and federal or Kentucky disability retirement income included on federal Form 1040, line 7 (Form 1040A, line 7). Do not include income from deferred compensation plans in Part I.

Use Line 1(a) if retired before January 1, 1998, to report fully exempt pension benefits.

Use Line 1(b) if retired after December 31, 1997, to compute the amount of pension income attributable to service credits earned before January 1, 1998. Multiply the taxable pension

by the exempt percentage, enter the result (exempt amount) in Column A or Column B. **Use the worksheet below to compute the exempt percentage in the year of retirement**.

Note: Subtract the exempt amount from the taxable pension amount and include the difference with other retirement income in Part II.

PART II-Other Retirement Income, Line 2-Enter the amount reported on federal Form 1040 or 1040A of non-lump-sum pension and retirement income not reported on line 1(c). Also include amounts from Schedule M, line 7 (Form 740-NP, page 4, line 16) that reflect pension and IRA bases differences.

PART III—Total to Be Excluded This Year, Line 3—Enter the lesser of the amount on line 2 or \$41,110.

Line 4—Enter the total of lines 1(c) and 3. This is your pension income exclusion. Enter on line 4 and as follows: Schedule M, line 11; Form 740-NP, page 4, line 10(b); or Form 741, page 1, line 11.

DEFINITIONS—For use with Schedule P and the worksheet below.

Service Credit—Number of months (years) used by your retirement system to determine retirement benefits.

Purchased Service Credit—Voluntary purchases of service credit as allowed by your retirement system (i.e., military service or prior service with the same or similar system). **Note:** Purchased time is credited based on the dates of service.

Purchased Service Credit (Air-time)—Certain retirement plans allow for the purchase of up to five years of service credit unrelated to prior work history. These purchases are commonly known as air-time. Air-time is not included in total service earned after December 31, 1997, regardless of when purchased.

Worksheet for Federal, Kentucky State and Kentucky Local Government Retirees Who Retired After 12/31/97

Complete this worksheet only if you retired in 2016 or have not computed your exempt percentage in prior years. Keep this worksheet in your records. The percentage will be used this year and in future years to determine the amount of exempt retirement income.

Complete this worksheet to determine what percentage of your pension income is exempt. This percentage must be calculated for each pension.

If your retirement system has computed the exempt amount (earned before January 1, 1998), enter the amount on page 1, line 1(b), column A or B. If your retirement system has computed the exempt percentage, enter the exempt percentage on page 1, line 1(b) in the exempt percentage column. Use a separate worksheet for each governmental pension. Retain this worksheet with your tax records. Use the percentage on line 4 to compute the exempt portion of your pension in future years.

	Enter total months of service credit including purchased service
3.	Subtract line 2 from line 1. Total months of service before January 1, 1998
4.	Divide line 3 by line 1. Enter here and on page 1, line 1(b), in the exempt percentage column Use this percentage to determine the amount of pension attributable to service earned before 1/1/98.

SCHEDULE P

42A740-P

Department of Revenue

Use this form to calculate excludable retirement income.

KENTUCKY PENSION INCOME EXCLUSION

► Attach to Form 740, 740-NP or 741.

Enter name(s) as shown on tax return.

Your Social Security Number

2016

Complete this schedule and file with Form 740, 740-NP, or 741 if:

- 1. taxable pension and retirement income from all sources is greater than \$41,110 per taxpayer; and
 - (a) you are retired from the federal government, the Commonwealth of Kentucky or a Kentucky local government; or(b) you receive supplemental (Tier 2) U.S. Railroad Retirement Board benefits.
- 2. you file Form 4972-K, Tax on Lump-Sum Distributions.

All others, stop, you do not need to complete Schedule P. See instructions for Schedule M, line 11.

PART I-EXEMPT RETIREMENT INCOME (Do Not Include Income From Deferred Compensation Plans)

- Enter on line (a) or (b) the amount of federal, Kentucky state and Kentucky local government pension income attributable to service credit earned before January 1, 1998, and supplemental (Tier 2) U.S. Railroad Retirement Board benefits included on federal Form 1040, line 16(b) (Form 1040A, line 12(b)). Also include federal or Kentucky disability retirement income attributable to service credit earned before January 1, 1998.
 - (a) If date of retirement is before January 1, 1998, enter here.

Names of Payers	Date of Retirement	A. Spouse	B.	Yourself	
		C	0		00
		C	0		00
		C	0		00
	Total 🕨	C	0		00

(b) If date of retirement is after December 31, 1997, see the instructions.

	Names of Payers	Date of Retirement	Taxable Pension	Exempt Percentage	A. Spouse		Yourself B.	
						00		00
						00		00
						00		00
						00		00
		Total 🕨		00		00		
(c)	Add lines 1(a) and 1(b)			(c)		00		00

PART II-OTHER RETIREMENT INCOME (Amounts Not Included in Line 1(c))

2.	Enter the total of taxable retirement income not included in line 1(c) above as reported		
	on federal Form 1040, line 15(b) and 16(b) (Form 1040A, line 11(b) and 12(b)). Also report		
	other disability retirement income or deferred compensation included on federal Form		
	1040, line 7 (Form 1040A, line 7) 2	00	00

PART III-TOTAL TO BE EXCLUDED THIS YEAR

3.	Enter the lesser of line 2 or \$41,110 3	00	0	00
4.	Add lines 1(c) and 3. Enter here and on Schedule M, line 11 (Form 740-NP, page 4,			
	line 10(b) or Form 741, line 11) 4	00	D	00
	<i>Joint filers</i> —Combine lines 4(a) and 4(b) and enter on appropriate form.			

STOP Stop here unless you have a lump-sum distribution reported on Form 4972-K.

Form 4972-K Filers – If line 3 is less than \$41,110, enter the amount on Form 4972-K, Part II, line 2.



INSTRUCTIONS-SCHEDULE P

Types of Income Subject to Exclusion—All pension and retirement income paid under a written retirement plan is eligible for exclusion. This includes pensions, annuities, IRA accounts, 401(k) and similar deferred compensation plans, death benefits, and other similar accounts or plans. As a general rule, if the income is reported on the federal income tax return, Form 1040, line 15(b) or 16(b); Form 1040A, line 11(b) or 12(b); Form 4972; or is a disability retirement benefit or deferred compensation distribution reported on Form 1040, line 7 or 1040A, line 7, then it qualifies for the exclusion.

Form 740-NP filers report only pension income received while a resident of Kentucky.

LINE-BY-LINE INSTRUCTIONS

STOP

Column A, Column B—This exclusion is for each taxpayer. A taxpayer and spouse must compute and claim their own exclusion, regardless of filing status.

PART I-Exempt Retirement Income-Enter the federally taxable portion of pension income paid by the federal government, by the Commonwealth of Kentucky, or by any Kentucky local government. Also include supplemental (Tier 2) U.S. Railroad Retirement Board benefits reported on Form 1040, line 16(b) (Form 1040A, line 12(b)) and federal or Kentucky disability retirement income included on federal Form 1040, line 7 (Form 1040A, line 7). Do not include income from deferred compensation plans in Part I.

Use Line 1(a) if retired before January 1, 1998, to report fully exempt pension benefits.

Use Line 1(b) if retired after December 31, 1997, to compute the amount of pension income attributable to service credits earned before January 1, 1998. Multiply the taxable pension

by the exempt percentage, enter the result (exempt amount) in Column A or Column B. **Use the worksheet below to compute the exempt percentage in the year of retirement**.

Note: Subtract the exempt amount from the taxable pension amount and include the difference with other retirement income in Part II.

PART II-Other Retirement Income, Line 2-Enter the amount reported on federal Form 1040 or 1040A of non-lump-sum pension and retirement income not reported on line 1(c). Also include amounts from Schedule M, line 7 (Form 740-NP, page 4, line 16) that reflect pension and IRA bases differences.

PART III—Total to Be Excluded This Year, Line 3—Enter the lesser of the amount on line 2 or \$41,110.

Line 4—Enter the total of lines 1(c) and 3. This is your pension income exclusion. Enter on line 4 and as follows: Schedule M, line 11; Form 740-NP, page 4, line 10(b); or Form 741, page 1, line 11.

DEFINITIONS—For use with Schedule P and the worksheet below.

Service Credit—Number of months (years) used by your retirement system to determine retirement benefits.

Purchased Service Credit—Voluntary purchases of service credit as allowed by your retirement system (i.e., military service or prior service with the same or similar system). **Note:** Purchased time is credited based on the dates of service.

Purchased Service Credit (Air-time)—Certain retirement plans allow for the purchase of up to five years of service credit unrelated to prior work history. These purchases are commonly known as air-time. Air-time is not included in total service earned after December 31, 1997, regardless of when purchased.

Worksheet for Federal, Kentucky State and Kentucky Local Government Retirees Who Retired After 12/31/97

Complete this worksheet only if you retired in 2016 or have not computed your exempt percentage in prior years. Keep this worksheet in your records. The percentage will be used this year and in future years to determine the amount of exempt retirement income.

Complete this worksheet to determine what percentage of your pension income is exempt. This percentage must be calculated for each pension.

If your retirement system has computed the exempt amount (earned before January 1, 1998), enter the amount on page 1, line 1(b), column A or B. If your retirement system has computed the exempt percentage, enter the exempt percentage on page 1, line 1(b) in the exempt percentage column. Use a separate worksheet for each governmental pension. Retain this worksheet with your tax records. Use the percentage on line 4 to compute the exempt portion of your pension in future years.

	Enter total months of service credit including purchased service
3.	Subtract line 2 from line 1. Total months of service before January 1, 1998
4.	Divide line 3 by line 1. Enter here and on page 1, line 1(b), in the exempt percentage column Use this percentage to determine the amount of pension attributable to service earned before 1/1/98.



42A740-S1

Commonwealth of Kentucky DEPARTMENT OF REVENUE 00

00

00

► Attach to Form 740 or 740-NP.

UNDERPAYMENT OF ESTIMATED TAX BY INDIVIDUALS

Enter name(s) as shown on page 1, Form 740 or 740-NP.

ge 1, Form 740 or 740-NP.	Your Social Security Number

PART I-EXCEPTIONS AND EXCLUSIONS

The penalty shall not apply if one of the following exceptions is met. If one or more of the following applies to you, check the appropriate box(es), complete any necessary blank(s) and check the "Form 2210-K attached" box on Form 740, line 38a (Form 740-NP, line 38a). **If none of the exceptions apply, go to Part II**.

Check applicable box(es).

1. The taxpayer died during the taxable year.

2.	The declaration was not required until after September 1, 2016, and the taxpayer
	files a return and pays the full amount of the tax computed on the return on or
	before February 1, 2017.

3.	Two-thirds $\binom{2}{3}$ or more of the gross income was from farming; this return is
	being filed on or before March 1, 2017; <i>and</i> the total tax due is being paid in full. Fiscal
	year taxpayers must file a return and pay the tax due on or before the first day of
	the third month following the close of the tax year.
	a. Enter total gross income

u.		
b.	Aultiply by $\frac{2}{2}$ (.67)	

c. Enter gross income from farming.....

Line (c) must *equal or exceed* line (b) to qualify for the exception.

4.	Prepaid tax equals or exceeds last year's income tax liability.		
	a. Enter the liability from the 2015 return, Form 740 or Form 740-NP,		
	page 1, line 26	L	
	b. Enter amount from the 2016 Form 740, line 31 (Form 740-NP, page 2, line 31)*	🗋	

Line (b) must *equal or exceed* line (a) to claim the exception.

PART II – FIGURING THE UNDERPAYMENT AND PENALTY (Complete Part II only if the **additional** tax due exceeds \$500; otherwise, proceed to page 2, Part III.)

1.	a. Enter 2016 income tax liability from Form 740, line 26 (Form 740-NP, page 1, line 26)	1a		00
	b. Enter credit for taxes paid to another state from Form 740, Section A, line 5	4 1-		00
	(Form 740-NP, Section A, line 5)			00
	c. Total (add lines 1a and 1b)			00
2.	Percentage of liability required to be prepaid is 70%	2	x .7	
3.	Multiply line 1c by line 2	3		00
4.	a. Enter the amount from Form 740, line 31 (Form 740-NP, page 2, line 31)*	4a		00
	b. Enter credit for taxes paid to another state from Form 740, Section A, line 5			
	(Form 740-NP, Section A, line 5)	4b		00
	c. Total (add lines 4a and 4b)	4c		00
5.	Subtract line 4c from line 3 (If line 4c exceeds line 3, no penalty applies.)	5		00
6.	Penalty percentage is 10%	6	x .1	
7.	Multiply line 5 by line 6. This is the amount of the penalty for underpayment			
	of estimated tax (minimum penalty \$25)	7		00
8.	Enter interest amount due from Form 2210-K, page 2, line 22	8		00
	Add lines 7 and 8. Enter here and on Form 740 or Form 740-NP, line 38(a).			
	Also check the "Form 2210-K attached" box	9		00

To Avoid Underpayment Penalty in the Future, Obtain and File Form 740-ES.

*Do not include amounts prepaid with extension after the due date of the fourth declaration installment.



NOTE: Use this page to calculate interest amount due on underpaid or untimely required estimated payments. See instructions for list of exclusions.

PART III—REQUIRED ANNUAL PAYMENT				
1.	Enter 2016 income tax liability: (Form 740 or Form 740-NP, page 1, line 26)	1		00
2.	Enter 2016 income tax withheld and refundable credits: (Form 740 or Form 740-NP, page 2,			
	line 30a, 30c and 30d)	2		00
3.	Enter 2016 nonresident withholding: (Form 740-NP, page 2, line 30e)	3		00
4.	Add lines 2 and 3. Enter total here	4		00
5.	Subtract line 4 from line 1. (If the result is \$500 or less, stop here. Do not compute			
	this schedule.)	5		00
6.	Enter 2015 income tax liability: (2015 Form 740 or Form 740-NP, page 1, line 26)	6		00
7.	Required annual payment. Enter the smaller of line 1 or line 6	7		00

DAVMENT DUE DATES		Α	В	C	D
PA	YMENT DUE DATES	4-15-16	6-15-16	9-15-16	1-15-17
8.	Required Installments. Enter 1/4 (.25)				
	of line 7 in each column 8	00	00	00	00
9.	Estimated tax paid and tax withheld. For				
	column A only, enter the amount from line				
	9 on line 13. If line 9 is equal to or greater				
	than line 8 for all payment periods (columns				
	A through D), stop here. You do not owe				
	interest. Complete lines 10 through 17 of each				
	column before going to the next column	00	00	00	00
10.	Enter amount, if any, from line 17 of				
	previous column 10		00	00	00
11.	Add lines 9 and 10. Enter here 11		00	00	00
12.	Enter the amount from line 16 of previous				
	column		00	00	00
13.	Subtract line 12 from line 11. If zero or				
	less, enter -0 For column A only, enter				
	the amount from line 913	00	00	00	00
14.	If the amount on line 13 is zero, subtract				
	line 11 from line 12. Otherwise, enter zero 14		00	00	00
15.	Underpayment. If line 8 is equal to or				
	greater than line 13, subtract line 13				
	from line 8. Otherwise, go to line 17 15	00	00	00	00
16.	Add lines 14 and 15. Enter here. If line 8				
	is equal to or greater than line 13, then				
	go to line 10 of the next column 16	00	00	00	00
17.	Overpayment. If line 13 is more than line				
	8, subtract line 8 from line 13, then go to				
	line 10 of the next column 17	00	00	00	00
FIG	GURING THE INTEREST				
18.	Interest calculation payment date	6-15-16	9-15-16	1-15-17	4-15-17
	Number of days from the payment				
	due date shown at the top of the				
	column above line 8 to the date the				
	amount on line 16 was paid, or the				
	date shown for that column on line				
	18, whichever is earlier 19				
20.	Annual Percentage Rate (APR)	.06	.06	.06 .05	.05
	Underpayment Number of			•	
	from line 16 X days from line 19 X APR on line 20				
	365 21	00	00	00	00
22.	INTEREST DUE: Add amounts on line 21 columns A	through D. Enter th	ne total here		
	and on Form 2210-K, page 1, line 8	-			00



42A740-S1

Commonwealth of Kentucky DEPARTMENT OF REVENUE 00

00

00

► Attach to Form 740 or 740-NP.

UNDERPAYMENT OF ESTIMATED TAX BY INDIVIDUALS

Enter name(s) as shown on page 1, Form 740 or 740-NP.

ge 1, Form 740 or 740-NP.	Your Social Security Number	

PART I-EXCEPTIONS AND EXCLUSIONS

The penalty shall not apply if one of the following exceptions is met. If one or more of the following applies to you, check the appropriate box(es), complete any necessary blank(s) and check the "Form 2210-K attached" box on Form 740, line 38a (Form 740-NP, line 38a). **If none of the exceptions apply, go to Part II**.

Check applicable box(es).

1. The taxpayer died during the taxable year.

2.	The declaration was not required until after September 1, 2016, and the taxpayer
	files a return and pays the full amount of the tax computed on the return on or
	before February 1, 2017.

3.	Two-thirds $\binom{2}{3}$ or more of the gross income was from farming; this return is
	being filed on or before March 1, 2017; <i>and</i> the total tax due is being paid in full. Fiscal
	year taxpayers must file a return and pay the tax due on or before the first day of
	the third month following the close of the tax year.
	a. Enter total gross income

u.		
b.	Aultiply by $\frac{2}{2}$ (.67)	

c. Enter gross income from farming.....

Line (c) must *equal or exceed* line (b) to qualify for the exception.

4.	Prepaid tax equals or exceeds last year's income tax liability.		
	a. Enter the liability from the 2015 return, Form 740 or Form 740-NP,		
	page 1, line 26	L	
	b. Enter amount from the 2016 Form 740, line 31 (Form 740-NP, page 2, line 31)*	🗋	

Line (b) must *equal or exceed* line (a) to claim the exception.

PART II – FIGURING THE UNDERPAYMENT AND PENALTY (Complete Part II only if the **additional** tax due exceeds \$500; otherwise, proceed to page 2, Part III.)

1.	a. Enter 2016 income tax liability from Form 740, line 26 (Form 740-NP, page 1, line 26)	1a		00
	b. Enter credit for taxes paid to another state from Form 740, Section A, line 5	4 1-		00
	(Form 740-NP, Section A, line 5)			00
	c. Total (add lines 1a and 1b)			00
2.	Percentage of liability required to be prepaid is 70%	2	x .7	
3.	Multiply line 1c by line 2	3		00
4.	a. Enter the amount from Form 740, line 31 (Form 740-NP, page 2, line 31)*	4a		00
	b. Enter credit for taxes paid to another state from Form 740, Section A, line 5			
	(Form 740-NP, Section A, line 5)	4b		00
	c. Total (add lines 4a and 4b)	4c		00
5.	Subtract line 4c from line 3 (If line 4c exceeds line 3, no penalty applies.)	5		00
6.	Penalty percentage is 10%	6	x .1	
7.	Multiply line 5 by line 6. This is the amount of the penalty for underpayment			
	of estimated tax (minimum penalty \$25)	7		00
8.	Enter interest amount due from Form 2210-K, page 2, line 22	8		00
	Add lines 7 and 8. Enter here and on Form 740 or Form 740-NP, line 38(a).			
	Also check the "Form 2210-K attached" box	9		00

To Avoid Underpayment Penalty in the Future, Obtain and File Form 740-ES.

*Do not include amounts prepaid with extension after the due date of the fourth declaration installment.



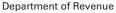
NOTE: Use this page to calculate interest amount due on underpaid or untimely required estimated payments. See instructions for list of exclusions.

PA	RT III—REQUIRED ANNUAL PAYMENT		
1.	Enter 2016 income tax liability: (Form 740 or Form 740-NP, page 1, line 26)	1	00
2.	Enter 2016 income tax withheld and refundable credits: (Form 740 or Form 740-NP, page 2,		
	line 30a, 30c and 30d)	2	00
3.	Enter 2016 nonresident withholding: (Form 740-NP, page 2, line 30e)	3	00
4.	Add lines 2 and 3. Enter total here	4	00
5.	Subtract line 4 from line 1. (If the result is \$500 or less, stop here. Do not compute		
	this schedule.)	5	00
6.	Enter 2015 income tax liability: (2015 Form 740 or Form 740-NP, page 1, line 26)	6	00
7.	Required annual payment. Enter the smaller of line 1 or line 6	7	00

		Α	В	C	D
PA	YMENT DUE DATES	4-15-16	6-15-16	9-15-16	1-15-17
8.	Required Installments. Enter 1/4 (.25)				
	of line 7 in each column 8	00	00	00	00
9.	Estimated tax paid and tax withheld. For				
	column A only, enter the amount from line				
	9 on line 13. If line 9 is equal to or greater				
	than line 8 for all payment periods (columns				
	A through D), stop here. You do not owe				
	interest. Complete lines 10 through 17 of each				
	column before going to the next column	00	00	00	00
10.	Enter amount, if any, from line 17 of				
	previous column 10		00	00	00
11.	Add lines 9 and 10. Enter here 11		00	00	00
12.	Enter the amount from line 16 of previous				
	column		00	00	00
13.	Subtract line 12 from line 11. If zero or				
	less, enter -0 For column A only, enter				
	the amount from line 913	00	00	00	00
14.	If the amount on line 13 is zero, subtract				
	line 11 from line 12. Otherwise, enter zero 14		00	00	00
15.	Underpayment. If line 8 is equal to or				
	greater than line 13, subtract line 13				
	from line 8. Otherwise, go to line 17 15	00	00	00	00
16.	Add lines 14 and 15. Enter here. If line 8				
	is equal to or greater than line 13, then				
	go to line 10 of the next column 16	00	00	00	00
17.	Overpayment. If line 13 is more than line				
	8, subtract line 8 from line 13, then go to				
	line 10 of the next column 17	00	00	00	00
FIG	GURING THE INTEREST				
18.	Interest calculation payment date	6-15-16	9-15-16	1-15-17	4-15-17
	Number of days from the payment				
	due date shown at the top of the				
	column above line 8 to the date the				
	amount on line 16 was paid, or the				
	date shown for that column on line				
	18, whichever is earlier 19				
20.	Annual Percentage Rate (APR)	.06	.06	.06 .05	.05
	Underpayment Number of			•	
	from line 16 X days from line 19 X APR on line 20				
	365 21	00	00	00	00
22.	INTEREST DUE: Add amounts on line 21 columns A	through D. Enter th	ne total here		
	and on Form 2210-K, page 1, line 8	-			00



42A740-S24



PART I-Qualifications

Attach to Form 740 or Form 740-NP.

KENTUCKY EDUCATION TUITION TAX CREDIT

Enter name(s) as shown on Form 740 or Form 740-NP, page 1.

Your Social Security Number

Caution: You **cannot** take the 2016 Kentucky Education Tuition Tax Credit if you are not eligible for the Federal Education Credits. **You must attach the federal Form 8863**.

Carryforward Information: If you have an unused credit from prior year(s), complete Page 2, Part V to determine your carryforward amount. You must have completed Form 8863-K in prior years to claim any allowable unused credit carryforward.

	Yes	No
• Are all expenses claimed on this form for an eligible educational institution located within the Commonwealth of Kentucky (Kentucky institution)?		
• Are all of the expenses claimed on this form for undergraduate studies?		
Is your Kentucky filing status single; married filing separately on a combined return; or married filing a joint return?		
f you answered "No" to any of these questions above, STOP, you do not qualify for this credit.		

If you answered "Yes" to all questions above, go to Part II.

PART II—American Opportunity Cred	it (List only expenses for	undergraduate studies f	rom Kentucky institutio	ns)
1. (a) <u>Student Name</u> SSN	(c) Qualified Expenses (see instructions). Do not enter more than \$4,000 for each student.	(d) Subtract \$2,000 from column (c); if zero or less enter -0-	(e) Multiply column (d) by 25% (.25)	(f) If column (d) is zero enter the amount from column (c); otherwise, add \$2,000 to column (e) and enter result
	.00	.00	.00	.00
(b) Institution Name and Address	-			
(a) <u>Student Name</u> SSN	(c) Qualified Expenses (see instructions). Do not enter more than \$4,000 for each student.	(d) Subtract \$2,000 from column (c); if zero or less enter -0-	(e) Multiply column (d) by 25% (.25)	(f) If column (d) is zero enter the amount from column (c); otherwise, add \$2,000 to column (e) and enter result
	.00	.00	.00	.00
(b) Institution Name and Address				
 Add the amounts on line 1, col Enter the decimal amount from 				.00
 go to line 4; you cannot take ar 4. Tentative American Opportunit result on line 4 cannot exceed the Lifetime Learning Credit fo from line 4 on line 11 	cy Credit. Multiply line 2 the amount of the feder r another student, comp	by line 3 and enter her al Form 8863, line 7). I blete Part III; otherwise,	e (Note:The f you are taking enter amount	.00





PAF	TIII—Lifetime Learning Cre	dit (List only expenses f	or undergraduate studies from Kentucky institutions)	
5.	(a) Student Name	(b) Student SSN	(c) Name and Address of Kentucky Institution	(d)Qualified Expenses (See instructions)
				.00
				.00
6.	Add the amounts on line	5, column (d) and ente	r total here	.00
				.00
8.	Multiply line 7 by 20% (.2	0) and enter here		.00
9.	Enter the decimal amount	t from line 17 of the fee	deral Form 8863. If this line is blank, enter -0-	
	and go to line 10; you can	not take any Lifetime I	_earning Credit	•
10.	Tentative Lifetime Learnin	ng Credit. Multiply line	8 by line 9 and enter here (Note: The result	
	on line 10 cannot exceed	the amount of the fede	eral Form 8863, line 18) 10	.00
11.	Total Tentative Kentucky	Education Tuition Tax C	redits. Add lines 4 and 10 11	.00
PAF	T IV—Allowable Education	Credits		•
12.	Multiply the amount on li	ne 11 by 25% (.25) and	enter total here 12	.00
			IP, page 1, line 22 13	.00
14.			4 is blank, enter -0 14	.00
15.				.00
				.00
	Add lines 14 and 16. Enter			
			Tuition Tax Credit 17	.00
18.		-	from line 12. This is the amount	
	of unused credit carryforv	ward from 2016 to 2017	Enter here and on the 2016 Carryforward	
				.00
PAF	TV-Credit Carryforward fr	om Prior Years		
19.	Enter tentative tax from F	orm 740 or Form 740-N	IP, page 1, line 22 19	.00
				.00
				.00
22.	Enter your credit carryfor	ward from 2013		.00
23.	Enter your credit carryfor	ward from 2014		.00
24.	Enter your credit carryfor	ward from 2015		.00
25.	Add lines 20 through 24 a	and enter total here		.00
26.	Subtract line 20 from line	19. If zero or less, ente	er -0	.00
27.	Enter 2012 credit carryfor	ward to 2017. Subtract	line 26 from line 21. If zero or less, enter -0 27	.00
28.	Subtract line 21 from line	26. If zero or less, ente	er -0 28 🗖	.00
			line 28 from line 22. If zero or less, enter -0 29	.00
30.	Subtract line 22 from line	28. If zero or less, ente	er -0 30	.00
31.	Enter 2014 credit carryfor	ward to 2017. Subtract	line 30 from line 23. If zero or less, enter -0 31	.00
32.	Subtract line 23 from line	30. If zero or less, ente	er -0 32	.00
33.	Enter 2015 credit carryfor	ward to 2017. Subtract	line 32 from line 24. If zero or less, enter -0 33	.00
				.00


2016 Carryforward Worksheet

Α.	From Part V, Line 27, 2012 to 2017	.00
Β.	From Part V, Line 29, 2013 to 2017	.00
С.	From Part V, Line 31, 2014 to 2017	.00
D.	From Part V, Line 33, 2015 to 2017	.00
Ε.	From Part IV, Line 18, 2016 to 2017	.00

If you have a carryforward of credit, maintain a copy of this worksheet or Form 8863-K for your records. This information will be needed to prepare future returns.



42A740-S24



PART I-Qualifications

Attach to Form 740 or Form 740-NP.

KENTUCKY EDUCATION TUITION TAX CREDIT

Enter name(s) as shown on Form 740 or Form 740-NP, page 1.

Your Social Security Number

Caution: You **cannot** take the 2016 Kentucky Education Tuition Tax Credit if you are not eligible for the Federal Education Credits. **You must attach the federal Form 8863**.

Carryforward Information: If you have an unused credit from prior year(s), complete Page 2, Part V to determine your carryforward amount. You must have completed Form 8863-K in prior years to claim any allowable unused credit carryforward.

	Yes	No
Are all expenses claimed on this form for an eligible educational institution located within the Commonwealth of Kentucky (Kentucky institution)?		
Are all of the expenses claimed on this form for undergraduate studies?		
ls your Kentucky filing status single; married filing separately on a combined return; or married filing a joint return?		
f you answered "No" to any of these questions above, STOP, you do not qualify for this credit.		

If you answered "Yes" to all questions above, go to Part II.

PART II—American Opportunity Cred	it (List only expenses for	undergraduate studies f	rom Kentucky institutio	ns)
1. (a) <u>Student Name</u> SSN	(c) Qualified Expenses (see instructions). Do not enter more than \$4,000 for each student.) Qualified Expenses e instructions). Do not ter more than \$4,000 if zero or loss ontor 0.		(f) If column (d) is zero enter the amount from column (c); otherwise, add \$2,000 to column (e) and enter result
	.00	.00	.00	.00
(b) Institution Name and Address				
(a) <u>Student Name</u> SSN	(c) Qualified Expenses (see instructions). Do not enter more than \$4,000 for each student.	(d) Subtract \$2,000 from column (c); if zero or less enter -0-	(e) Multiply column (d) by 25% (.25)	(f) If column (d) is zero enter the amount from column (c); otherwise, add \$2,000 to column (e) and enter result
	.00	.00	.00	.00
(b) Institution Name and Address	_			
 Add the amounts on line 1, col Enter the decimal amount from 				.00
 go to line 4; you cannot take ar 4. Tentative American Opportunit result on line 4 cannot exceed the Lifetime Learning Credit fo from line 4 on line 11 	cy Credit. Multiply line 2 the amount of the feder r another student, comp	by line 3 and enter her al Form 8863, line 7). I blete Part III; otherwise,	e (Note:The f you are taking enter amount	.00





PAF	T III—Lifetime Learning Cre	dit (List only expenses f	or undergraduate studies from Kentucky institutions)	
5.	(a) Student Name	(b) Student SSN	(c) Name and Address of Kentucky Institution	(d)Qualified Expenses (See instructions)
				.00
				.00
6.	Add the amounts on line	5, column (d) and ente	r total here	.00
				.00
8.				.00
9.	Enter the decimal amount	t from line 17 of the fee	deral Form 8863. If this line is blank, enter -0-	
	and go to line 10; you can	not take any Lifetime I	_earning Credit	•
10.	Tentative Lifetime Learnin	ng Credit. Multiply line	8 by line 9 and enter here (Note: The result	
	on line 10 cannot exceed	the amount of the fede	eral Form 8863, line 18) 10	.00
11.	Total Tentative Kentucky	Education Tuition Tax C	redits. Add lines 4 and 10 11	.00
PAF	T IV—Allowable Education	Credits		•
12.	Multiply the amount on li	ne 11 by 25% (.25) and	enter total here 12	.00
		•	IP, page 1, line 22 13	.00
14.			4 is blank, enter -0 14	.00
15.				.00
				.00
	Add lines 14 and 16. Enter			
			Tuition Tax Credit 17	.00
18.	=	-	from line 12. This is the amount	
	of unused credit carryforv	vard from 2016 to 2017	Enter here and on the 2016 Carryforward	
				.00
PAF	TV—Credit Carryforward fr	om Prior Years		
19.	Enter tentative tax from F	orm 740 or Form 740-N	IP, page 1, line 22 19	.00
20.	Enter your credit carryfor	ward from 2011		.00
				.00
22.	Enter your credit carryfor	ward from 2013		.00
23.	Enter your credit carryfor	ward from 2014		.00
24.	Enter your credit carryfor	ward from 2015		.00
25.	Add lines 20 through 24 a	nd enter total here		.00
26.	Subtract line 20 from line	19. If zero or less, ente	er -0	.00
27.	Enter 2012 credit carryfor	ward to 2017. Subtract	line 26 from line 21. If zero or less, enter -0 27	.00
28.	Subtract line 21 from line	26. If zero or less, ente	er -0 28 🗖	.00
29.	Enter 2013 credit carryfor	ward to 2017. Subtract	line 28 from line 22. If zero or less, enter -0 29	.00
30.	Subtract line 22 from line	28. If zero or less, ente	er -0 30 🗖	.00
31.	Enter 2014 credit carryfor	ward to 2017. Subtract	line 30 from line 23. If zero or less, enter -0 31	.00
32.	Subtract line 23 from line	30. If zero or less, ente	er -0 32	.00
33.	Enter 2015 credit carryfor	ward to 2017. Subtract	line 32 from line 24. If zero or less, enter -0 33	.00
				.00

2016 Carryforward Worksheet

Α.	From Part V, Line 27, 2012 to 2017	.00
Β.	From Part V, Line 29, 2013 to 2017	.00
С.	From Part V, Line 31, 2014 to 2017	.00
D.	From Part V, Line 33, 2015 to 2017	.00
Ε.	From Part IV, Line 18, 2016 to 2017	.00

If you have a carryforward of credit, maintain a copy of this worksheet or Form 8863-K for your records. This information will be needed to prepare future returns.

SECTION B-PERSONAL TAX CREDITS

Line 1(a), Yourself—You are always allowed to claim a tax credit for yourself (even if your parent(s) can claim a credit for you on their return). On Line 1(a), there are eleven boxes under four separate headings. Always check the box under "Check Regular" to claim a tax credit for yourself. *If 65 or older*, also check the next four boxes on the line. *If legally blind*, also check the next four boxes on the line.

If you're a member of the Kentucky National Guard on December 31, 2016, also check the last two boxes on Line 1(a). Kentucky law specifically restricts this credit to Kentucky National Guard members; military reserve members are not eligible.

Line 1(b), **Your Spouse**—Do not fill in Line 1(b) if (1) you are single; (2) you are married and you and your spouse are filing two separate returns; or (3) your spouse received more than half of his or her support from another taxpayer.

Fill in Line 1(b) if you are married and (1) you and your spouse are filing a joint or combined return, or (2) if your spouse had no income or is not required to file a return. If you meet these criteria, check the first box on Line 1(b) for your spouse. *If your spouse is 65 or older*, also check the next four boxes. *If your spouse was legally blind at the end of the taxable year*, also check the next four boxes on Line 1(b). If your spouse was a member of the Kentucky National Guard on December 31, 2016, also check the last two boxes on Line 1(b).

Dependents—You are allowed to claim a tax credit for each person defined as a dependent in the Internal Revenue Code. Generally, dependents who qualify for federal purposes also qualify for Kentucky.

Line 2, Dependents Who Live With You

Use to claim tax credits for your dependent children, including stepchildren and legally adopted children, who lived with you during the taxable year. If the dependent meets the requirements for a qualifying child under the provisions of IRC 152(c), check the box; this child qualifies to be counted to determine the family size.

Dependents Who Did Not Live With You

Also use Line 2 to claim tax credits for your dependent children who did not live with you and to claim tax credits for other persons who qualify as dependents. **These dependents do not qualify to be counted to determine the family size.**

Children of Divorced or Separated Parents—Attach a copy of federal Form 8332 filed with your federal return. Children may only be counted for family size by the custodial parent.

Tax Credits for Individuals Supported by More Than One Taxpayer—Attach a copy of federal Form 2120 filed with your federal return.

Lines 3A and 3B, Dividing the Credits—Each taxpayer must claim all of his or her own tax credits including the credits for age and blindness. *Therefore, if married, each spouse must claim at least one credit. However, spouses may divide tax* credits for dependents, or one spouse may claim all dependent credits and the other none.

Example I—A taxpayer who is 65 and a spouse who is 60 are filing separately on a combined return. The taxpayer must claim five credits (one regular and four for being 65 or older), and the spouse must claim one.

Example II—A taxpayer and spouse have two dependents. The taxpayer must claim his/her regular credit, and the spouse must claim his/hers. However, the two dependent credits may be claimed by either spouse, or each spouse may claim one.

For married taxpayers, each spouse must claim all of his or her own credits. Therefore, each spouse must claim at least one credit. Credits for dependents may be divided between the spouses, or one spouse may claim all the credits for dependents and the other none.

0

TIP—Multiply credits by \$10 and subtract from tax on page 1. The tax table and the tax rate schedule do not deduct for tax credits.

Remember to carry amounts from page 3, Line 4A and/or 4B, to page 1, Line 17.

SECTION C-FAMILY SIZE TAX CREDIT

Children may only be counted for family size by the custodial parent. Even if you have signed federal Form 8332 and may not claim the child as a dependent, you may count children who otherwise meet the requirements for the Family Size Tax Credit.

You must include in Section C the names and Social Security numbers of the qualifying children that are not claimed as dependents in Section B in order to count them in your total family size.

COPY OF FEDERAL RETURN

You must attach a complete copy of your federal return if you received farm, business, or rental income or loss.

The Kentucky Department of Revenue does not require copies if you filed Form 1040EZ or 1040A. Check the box on Form 740, page 3 if you are not required to attach a copy of your federal return.

SIGN RETURN

Be sure to sign on page 3 after completion of pages 1, 2 and 3 of your return. Each return must be signed by the taxpayer. Joint and combined returns must be signed by both taxpayer and spouse. Returns that are not signed may be returned to you for signature.

Enter Driver's License/State issued ID number.

Enter a daytime telephone number where you can be reached. You may be contacted for additional information needed to complete processing your tax return.

Instructions for Schedule M-Modifications to Federal Adjusted Gross Income

Additions to Federal Adjusted Gross Income

Line 1—Interest on securities issued by other states and their political subdivisions is taxed by Kentucky and must be reported. Also report dividends received from regulated investment companies (mutual funds) that are taxable for Kentucky income tax purposes. *Note: Interest from securities of Kentucky and its political subdivisions is exempt.*

Line 2—Enter the self-employed health insurance deduction from federal Form 1040, Line 29.

Line 3—Enter resident adjustment from Kentucky Schedule K-1. Partners, beneficiaries of estates and trusts and S corporation shareholders, see Kentucky Schedule K-1 instructions.

Line 4—Enter total depreciation from federal Form 4562 if you have elected to take the 30 percent or 50 percent special depreciation allowance or the increased Section 179 deduction for property placed in service after September 10, 2001. See Line 16 for additional instructions.

Line 5—Enter federal net operating loss reported on Line 21 of 2016 federal Form 1040.

Line 6—Enter federal domestic production activities deduction from federal Form 8903, line 25.

Line 7—Enter other additions to federal adjusted gross income not listed above (attach detailed schedule).

Include:

- Reservists and National Guard expenses reported on federal Form 1040, line 24;
- the portion of a lump-sum distribution on which you have

elected the 20 percent capital gains rate for federal income tax purposes (Schedule P and Form 4972-K required);

- the passive activity loss adjustment (see Form 8582-K and instructions);
- differences in pension (3-year recovery rule) and IRA bases;
- differences in gains (losses) from the sale of intangible assets amortized under the provisions of the Revenue Reconciliation Act of 1993; and
- differences in gains (losses) from the sale of depreciable property placed in service after September 10, 2001.

Note: Before entering the difference on Line 7 you must take into account any addition or subtraction affecting the at–risk limitations. See instructions for Line 19.

Line 8, Total Additions—Add Lines 1 through 7. Enter on Line 8 and on Form 740, page 1, Line 6.

Subtractions from Federal Adjusted Gross Income

Line 9—Enter the amount of taxable state income tax refund or credit **reported on your federal return** and included as income on Form 740, page 1, Line 5.

Line 10—Enter interest income from U.S. government bonds and securities. Do not include taxable interest from securities, such as FNMA (Fannie Mae), GNMA (Ginnie Mae) and FHLMC (Freddie Mac), which are merely guaranteed by the U.S. government.

Line 11, Pension Income Exclusion—The 2016 exclusion amount is 100 percent of taxable retirement benefits or \$41,110, whichever is less. All pension and retirement income paid under a written retirement plan (qualified or unqualified) is eligible for exclusion. This includes pensions, annuities, IRA accounts, 401(k) and similar deferred compensation plans, income received from converting a regular IRA to a Roth IRA, death benefits, disability retirement benefits and other similar accounts or plans.

This exclusion is for each taxpayer and must be computed independently of your spouse who may be filing on the same return. A taxpayer and spouse must complete and claim their own exclusion, regardless of filing status. *Joint filers—Combine the separately computed pension exclusion amounts and enter on Schedule M, Line 11, Column B.*

Pension Income Exclusion Worksheet

St	ер 1.	Column A Spouse	Column B Yourself
b. c.	Enter taxable pension income reported on your federal Form 1040, Line 15(b) or 16(b); Form 1040A, Line 11(b) or 12(b)a Enter disability retirement benefits on Form 1040, Line 7 or Form 1040A, Line 7b Enter deferred compensation reported on Form 1040, Line 7 or Form 1040A, Line 7c		
d.	Add Lines a, b and c d		
St	ep 2. Line d is \$41,110 or less. Enter the amount from Line d on Schedule M, Line 11.		
feo	ep 3. Line d is more than \$41,110. Do you have retirement income from the deral government, the Commonwealth of Kentucky or a Kentucky local vernment; or supplemental U.S. Railroad Retirement Board benefits?	□ Yes □ No	□ Yes □ No
lf y	ou answered no, enter \$41,110 on Schedule M, Line 11.		
	you answered yes, you must complete Schedule P to determine your pension clusion.		

Line 12—Enter Social Security and Social Security equivalent U.S. Railroad Retirement Board benefits included on Form 740, page 1, Line 5. These amounts are reported on federal Form 1040, Line 20(b) (Form 1040A, Line 14(b)).

Line 13, Long-term Care Insurance Premiums—Enter longterm care insurance premiums paid in 2016. Do not claim as an itemized deduction.

Line 14, Health Insurance Premiums—Enter medical and dental insurance premiums paid for yourself, your spouse and your dependents. This deduction applies to premiums paid with after-tax dollars. Note: You cannot deduct on Line 14 insurance premiums paid with pretax dollars (cafeteria plans and vouchers already excluded from wage income) because the premiums are not included in box 1 of your W-2 form(s). Do not include long-term care insurance premiums included on Schedule M, Line 13. You may not deduct premiums paid on your behalf (advance payments) and you must reduce the amount you paid by the amount of health coverage tax credit. (See federal Form 8885.)

Line 15—Enter resident adjustment from Kentucky Schedule K-1. Partners, beneficiaries of estates and trusts and S corporation shareholders, see Kentucky Schedule K-1 instructions. Subtract the distributive share of net income from an S corporation subject to the franchise tax imposed under KRS 136.505 or the capital stock tax imposed under KRS 136.300.

Line 16—Depreciation, Section 179 Deduction and Gains/ Losses From Disposition of Assets—Important: Use Schedule M, Lines 4 and 16 only if you have elected for federal income tax purposes to take the 30 percent or the 50 percent special depreciation allowance or the increased Section 179 deduction for property placed in service after September 10, 2001. A copy of the federal Form 4562 if filed for federal income tax purposes must be submitted with Form 740 to verify that no adjustments are required.

Reporting Depreciation and Section 179 Deduction Differences for Property Placed in Service After September 10, 2001

Create a Kentucky Form 4562 by entering **Kentucky** at the top center of a federal Form 4562 above Depreciation and Amortization. In Part I, Line 1 enter the Kentucky limit of \$25,000 and in Part I, Line 3 enter the Kentucky phase-out amount of \$200,000. In Part II, strike through and ignore Line 14, Special depreciation allowance for qualified property placed in service during the tax year.

Use the created Kentucky Form 4562 to compute Kentucky depreciation and Section 179 deduction in accordance with the IRC in effect on December 31, 2001. **Note:** In determining the Section 179 deduction for Kentucky the income limitation on Line 11 is Kentucky net income before the Section 179 deduction instead of federal taxable income. **Attach the** *created* Kentucky Form 4562 to Form 740 and enter the amount of Kentucky depreciation from Line 22 on Line 16.

Line 17—Enter Kentucky net operating loss calculated from prior years. Keep worksheet detailing the net operating loss claimed with your records.

Note: If your net operating loss occurred in 2016, complete Kentucky Schedule KNOL to determine the amount of your loss to be carried forward in future years. Any carry forward of a prior year loss claimed on Line 17 of Schedule M should be calculated using a worksheet. Keep a copy for your records and attach a copy to your return.

Line 18-Enter Kentucky domestic productions activities

deduction. Beginning on or after January 1, 2010 limit the federal domestic productions activity by the six percent in lieu of the rate provided by IRC§ 199(a).

Line 19—Enter other subtractions from federal adjusted gross income not listed above (attach detailed schedule). Include:

- income of active duty military pay;
- income received from tobacco quota buyout;
- income received as a result of the MasterTobacco Settlement Agreement, the secondary settlement fund referred to as "Phase II";
- income received from the Tobacco Loss Assistance Program (TLAP);
- income of precinct workers for election training or working at election booths;
- capital gains on property taken by eminent domain;
- passive activity loss adjustment (see Form 8582-K and instructions);
- income of a child reported on the parent's return;
- artistic charitable contributions (if you do not itemize deductions);
- the federal work opportunity credit used to reduce wages;
- at-risk limitations (see instructions below);
- qualified farm networking project differences per KRS 141.0101(15);
- differences in the gains (losses) from the sale of intangible assets amortized under the provisions of the Revenue Reconciliation Act of 1993;
- differences in gains (losses) from assets purchased after September 10, 2001; and
- income of military personnel killed in the line of duty.

Note: All income earned by soldiers killed in the line of duty is exempt from Kentucky tax for the year during which the death occurred and the year preceding the death. Federal and state death benefits payable to the estate or any beneficiaries may also be excluded. Additional information may be found in the General Information section of the instructions for Form 740.

Determining and Reporting Differences in Gain or Loss From Disposition of Assets—If during the year you dispose of assets placed in service after September 10, 2001, on which the 30 percent or the 50 percent special depreciation allowance or the increased Section 179 deduction was taken for federal income tax purposes, you will need to determine and report the difference in the amount of gain or loss on the assets as follows:

Create a Kentucky form by entering **Kentucky** at the top center of a federal Schedule D, federal Form 4797 and other applicable federal forms. Compute Kentucky gain or loss from the disposed assets using the Kentucky basis. Enter the difference in federal gain or loss and the Kentucky gain or loss on the appropriate line. **Attach the** *created* **Kentucky Schedule D**, **Kentucky Form 4797 and other forms or schedules to support the deduction**.

At-Risk Limitations – Federal/Kentucky income (loss) differences may create different allowable losses due to at-risk limitations. If you have amounts invested in an activity for which you are not at risk and used federal Form 6198, At-Risk Limitations, complete federal Form 6198 using Kentucky amounts to determine if the Kentucky allowable loss differs from the federal allowable loss. For a passive activity, use the Kentucky allowable loss to complete Form 8582-K. For all other activities (nonpassive), enter the difference as an "other addition" or "other subtraction" on Line 7 or Line 19.

Line 20, Total Subtractions—Add Lines 9 through 19. Enter on Line 20 and on Form 740, page 1, Line 8.

Instructions for Schedule A

Do not include on Schedule A items deducted elsewhere, such as on Schedule C, C-EZ, E, F or Kentucky Schedule M.

You may itemize your deductions for Kentucky even if you do not itemize for federal purposes. Generally, if your deductions exceed \$2,460, it will benefit you to itemize. If you do not itemize, you may elect to take the standard deduction of \$2,460.

Special Rules for Married Couples—*If one spouse itemizes deductions, the other must also itemize.* Married couples filing a joint federal return and who wish to file separate returns or a combined return for Kentucky may: (a) file separate Schedules A showing the specific deductions claimed by each, or (b) file one Schedule A and divide the total deductions between them based on the percentage of each spouse's income to total income.

Limitations on Itemized Deductions for High–Income Taxpayers—If your adjusted gross income on Form 740, Line 9, exceeds \$184,850 (\$92,425 if married filing separately on a combined return or separate returns), your itemized deductions are reduced by the lesser of:

- (a) 3 percent of the amount by which your adjusted gross income exceeds \$184,850 (\$92,425 if married filing separately on a combined return or separate returns), or
- (b) 80 percent of your total itemized deductions except medical and dental expenses, casualty and theft losses, gambling losses and investment interest.

The limitations are computed on page 2, Part II, Schedule A (Form 740).

Lines 1 through 4-Medical and Dental Expenses

You may deduct only your medical and dental expenses that exceed 10 percent of Line 9, Form 740, but if you or your spouse was born before January 2, 1952, then you may only deduct your medical and dental expenses that exceed 7.5 percent of Line 9, Form 740. Include all amounts you paid during 2016 but **do not** include amounts which have been previously deducted; paid by hospital, health or accident insurance; or paid by your employer. Federal rules apply for reimbursement.

When you compute your deduction, you may include medical and dental bills you paid for:

Yourself.

- All dependents you claim on your return.
- Your child whom you do not claim as a dependent because of the rules for Children of Divorced or Separated Parents.
- Any person that you could have claimed as a dependent on your return if that person had not received \$4,050 or more of gross income or had not filed a joint return.

Examples of Medical and Dental Payments You MAY Deduct

To the extent you were not reimbursed, you may deduct what you paid for:

Medicines and drugs that required a prescription, or insulin.

- Medical doctors, dentists, eye doctors, chiropractors, osteopaths, podiatrists, psychiatrists, psychologists, physical therapists, acupuncturists and psychoanalysts (medical care only).
- Medical examinations, X-ray and laboratory services, insulin treatment and whirlpool baths your doctor ordered.
- Nursing help. If you paid someone to do both nursing and housework, you may deduct only the cost of the nursing help.
- Hospital care (including meals and lodging), clinic costs and lab fees.
- Medical treatment at a center for drug or alcohol addiction.
- Medical aids such as hearing aids (and batteries), false teeth, eyeglasses, contact lenses, braces, crutches, wheelchairs, guide dogs and the cost of maintaining them.
- Lodging expenses (but not meals) paid while away from home to receive medical care in a hospital or a medical care facility that is related to a hospital. Do not include more than \$50 a night for each eligible person.
- Ambulance service and other travel costs to get medical care. If you used your own car, you may claim what you spent for gas and oil to go to and from the place you received the care; or you may claim mileage. The mileage rate is 19 cents per mile. Add parking and tolls to the amount you claim under either method.
- The supplemental part of Medicare insurance (Medicare B). To claim these expenses, see instructions for Schedule M, Line 14.
- Surgery to improve vision including radial keratotomy or other laser eye surgery.

Examples of Medical and Dental Payments You MAY NOT Deduct

You may not deduct payments for the following:

Elective cosmetic surgery.

- Hospital, medical and extra Medicare B insurance. To claim these expenses, see instructions for Schedule M, Line 14.
- The basic cost of Medicare insurance (Medicare A).
- (**Note**: If you are 65 or over and not entitled to Social Security benefits, you may deduct premiums you voluntarily paid for Medicare A coverage.)
- Life insurance or income protection policies.
- Long-term care insurance premiums. To claim, see instructions for Schedule M, Line 13.

- The hospital insurance benefits (Medicare) tax withheld from your pay as part of the Social Security tax or paid as part of Social Security self-employment tax.
- Nursing care for a healthy baby.
- Illegal operations or drugs.
- Medicines or drugs you bought without a prescription.
- Travel your doctor told you to take for rest or change.
- Funeral, burial or cremation costs.

See federal Publication 502 for more information on allowable medical and dental expenses including deductions for capital expenditures and special care for persons with disabilities.

Lines 5 through 9-Taxes

Taxes You MAY Deduct

Line 5, Local Income Taxes—Enter the total amount of local occupational (payroll) tax paid. Do not include state or federal income taxes paid or withheld; they are not deductible.

Line 6, Real Estate Taxes—Enter the amount of local and state property taxes you paid on real estate owned by you. Do not report real estate taxes here that were paid in connection with a business or profession and have been deducted on Schedule C, E or F.

Line 7, Personal Property Taxes—Enter property taxes paid on automobiles, intangible property (accounts receivable, bonds, etc.) or other personal property.

Line 8, Other Taxes—Enter other taxes that are deductible. Do not deduct on Schedule A taxes paid in connection with a business or profession which are deductible on Schedule C, E or F.

Taxes You MAY NOT Deduct

- Foreign income taxes paid.
- Sales and use taxes.
- New motor vehicle taxes.
- Usage taxes on motor vehicles.
- State or federal income taxes.
- State or federal inheritance or estate taxes.
- State gasoline taxes.
- Federal excise taxes on your personal expenditures, such as taxes on theater admissions, furs, jewelry, cosmetics, tires, telephone service, airplane tickets, etc.
- Federal Social Security taxes.
- Hunting, fishing or dog licenses.
- Auto inspection fees.
- Auto license fees.
- Cigarette or liquor taxes.
- Taxes paid by you for another person.
- Motorboat registration fees.

Drivers' license fees.

Sewer assessments.

- School taxes based on electric, water, sewer, gas and telephone bills.
- Local or state insurance premiums taxes or surcharges.

Lines 10 through 15-Interest Expense

You may deduct interest that you have paid during the taxable year on a home mortgage. You may not deduct interest paid on credit or charge card accounts, a life insurance loan, an automobile or other consumer loan, delinquent taxes or on a personal note held by a bank or individual.

Interest paid on business debts should be deducted as a business expense on the appropriate business income schedule.

You may not deduct interest on an indebtedness of another person when you are not legally liable for payment of the interest. Nor may you deduct interest paid on a gambling debt or any other nonenforceable obligation. Interest paid on money borrowed to buy tax-exempt securities or single premium life insurance is not deductible.

Line 10—List the interest and points (including "seller-paid points") paid on your home mortgage to financial institutions and reported to you on federal Form 1098.

Line 11—List other interest paid on your home mortgage and not reported to you on federal Form 1098. Show name and address of individual to whom interest was paid.

Line 12—List points (including "seller-paid points") not reported to you on federal Form 1098. Points (including loan origination fees) charged only for the use of money and paid with funds other than those obtained from the lender are deductible over the life of the mortgage. However, points may be deducted in the year paid if all three of the following apply: (1) the loan was used to **buy, build or improve your main home**, and was secured by that home, (2) the points did not exceed the points usually charged in the area where the loan was made, and were figured as a percentage of the loan amount, and (3) if the loan was used to **buy or build** the home, you must have provided funds (see below) at least equal to the points charged. If the loan was used to **improve** the home, you must have paid the points with funds other than those obtained from the lender.

Funds provided by you include down payments, escrow deposits, earnest money applied at closing, and other amounts actually paid at closing. They do not include amounts you borrowed as part of the overall transaction.

Seller-Paid Points—If you are the buyer, you may be able to deduct points the seller paid in 2016. You can do this if the loan was used to buy your main home and the points meet item 2 above. You must reduce your basis in the home by those points, even if you do not deduct them.


If you are the seller, you **cannot** deduct the points as interest. Instead, include them as an expense of the sale.

This generally does not apply to points paid to refinance your mortgage. Federal rules apply. See federal Publication 936 for more information.

Line 13, Qualified Mortgage Insurance Premiums-

Premiums that you pay or accrue for "qualified mortgage insurance" during 2016 in connection with home acquisition debt on your qualified home are deductible as home mortgage insurance premiums. Qualified mortgage insurance is mortgage insurance provided by the Veterans Administration, the Federal Housing Administration, or the Rural Housing Administration, and private mortgage insurance. Mortgage insurance premiums you paid or accrued on any mortgage insurance contract issued before January 1, 2007, are not deductible.

Limit on amount you can deduct. You cannot deduct your mortgage insurance premiums if the amount on Form 740, line 9, is more than \$109,000 (\$54,500 if married filing separately on a combined return or separate returns). If the amount on Form 740, line 9, is more than \$100,000 (\$50,000 if married filing separately on a combined return or separate returns), your deduction is limited and you must use the worksheet below to figure your deduction.



Qualified Mortgage Insurance Premiums Deduction Worksheet

See the instructions for Line 13 above to see if you must use this worksheet to figure your deduction.

Line 14, Interest on Investment Property – Investment interest is interest paid on money you borrowed that is allocable to property held for investment. It does not include any interest allocable to a passive activity or to securities that generate tax-exempt income.

Complete and attach federal Form 4952, Investment Interest Expense Deduction, to figure your deduction.

Exception. You do not have to file federal Form 4952 if all three of the following apply:

- (a) your investment interest is not more than your investment income from interest and ordinary dividends,
- (b) you have no other deductible investment expenses, and

(c) you have no disallowed investment interest expense from 2015.

For more details, see federal Publication 550, Investment Income and Expenses.

Lines 16 through 20-Contributions

You may deduct what you actually gave to organizations that are religious, charitable, educational, scientific or literary in purpose. You may also deduct what you gave to organizations that work to prevent cruelty to children or animals. In general, contributions deductible for federal income tax purposes are also deductible for Kentucky.

Examples of qualifying organizations are:

- Churches, temples, synagogues, Salvation Army, Red Cross, CARE, Goodwill Industries, United Way, Boy Scouts, Girl Scouts, Boys and Girls Clubs of America, etc.
- Fraternal orders if the gifts will be used for the purposes listed above.
- Veterans' and certain cultural groups.
- Nonprofit schools, hospitals and organizations whose purpose is to find a cure for, or help people who have arthritis, asthma, birth defects, cancer, cerebral palsy, cystic fibrosis, diabetes, heart disease, hemophilia, mental illness or retardation, multiple sclerosis, muscular dystrophy, tuberculosis, etc.
- Federal, state and local governments if the gifts are solely for public purposes.

If you contributed to a qualifying charitable organization and also received a benefit from it, you may deduct only the amount that is more than the value of the benefit you received.

Contributions You MAY Deduct

Contributions may be in cash, property or out-of-pocket expenses you paid to do volunteer work for the kinds of organizations described above. If you drove to and from the volunteer work, you may take 14 cents a mile or the actual cost of gas and oil. Add parking and tolls to the amount you claim under either method. (Do not deduct any amounts that were repaid to you.)

Note: You are required to maintain receipts, cancelled checks or other reliable written documentation showing the name of the organization and the date and amount given to support claimed deductions for charitable contributions.

Separate contributions of \$250 or more require written substantiation from the donee organization in addition to your proof of payment. It is your responsibility to secure substantiation. A letter or other documentation from the qualifying charitable organization that acknowledges receipt of the contribution and shows the date and amount constitutes a receipt. This substantiation should be kept in your files. Do not send it with your return.

See federal Publication 526 for special rules that apply if:

- your total contributions exceed 50 percent of Line 9, Form 740,
- your total deduction for gifts of property is over \$500,
- you gave less than your entire interest in the property,
- your cash contributions or contributions of ordinary income property are more than 30 percent of Line 9, Form 740,
- your gifts of capital gain property to certain organizations are more than 20 percent of Line 9, Form 740, or
- you gave gifts of property that increased in value, made bargain sales to charity, or gave gifts of the use of property.

You MAY NOT Deduct as Contributions

Travel expenses (including meals and lodging) while away from home unless there was no significant element of personal pleasure, recreation or vacation in the travel. Political contributions.

- Dues, fees or bills paid to country clubs, lodges, fraternal orders or similar groups.
- Value of any benefit, such as food, entertainment or merchandise that you received in connection with a contribution to a charitable organization.

Cost of raffle, bingo or lottery tickets.

Cost of tuition.

- Value of your time or service.
- Value of blood given to a blood bank.
- The transfer of a future interest in tangible personal property (generally, until the entire interest has been transferred).

Gifts to:

- Individuals.
- Foreign organizations.
- Groups that are run for personal profit.
- Groups whose purpose is to lobby for changes in the laws.
- Civic leagues, social and sports clubs, labor unions and chambers of commerce.

Line 16—Enter all of your contributions paid by cash or check (including out-of-pocket expenses).

Line 17—Enter your contributions of property. If you gave used items, such as clothing or furniture, deduct their fair market value at the time you gave them. Fair market value is what a willing buyer would pay a willing seller when neither has to buy or sell and both are aware of the conditions of the sale. If your total deduction for gifts of property is more than \$500, you must complete and attach federal Form 8283, Noncash Charitable Contributions. If your total deduction is over \$5,000, you may also have to obtain appraisals of the values of the donated property. See federal Form 8283 and its instructions for details.

Also include the value of a leasehold interest property contributed to a charitable organization to provide temporary housing for the homeless. Attach Schedule HH.

Recordkeeping—If you gave property, you should keep a receipt or written statement from the organization you gave the property to, or a reliable written record, that shows the organization's name and address, the date and location of the gift and a description of the property. You should also keep reliable written records for each gift of property that include the following information:

- (a) How you figured the property's value at the time you gave it. (If the value was determined by an appraisal, you should also keep a signed copy of the appraisal.)
- (b) The cost or other basis of the property if you must reduce it by any ordinary income or capital gain that would have resulted if the property had been sold at its fair market value.
- (c) How you figured your deduction if you chose to reduce your deduction for gifts of capital gain property.
- (d) Any conditions attached to the gift.
- (e) If the gift was a "qualified conservation contribution" under IRC Section 170(h), the fair market value of the underlying property before and after the gift, the type of legal interest donated and the conservation purpose furthered by the gift.

Line 18—Enter artistic charitable contributions. A deduction is allowed for "qualified artistic charitable contributions" of any literary, musical, artistic or scholarly composition, letter or memorandum, or similar property.

An amount equal to the fair market value of the property on the date contributed is allowable as a deduction. However, the deduction is limited to the amount of the taxpayer's artistic adjusted gross income for the taxable year.

The following requirements for a deduction must be met:

- (a) The property must have been created by the personal efforts of the taxpayer at least one year prior to the date contributed. The creation of this property cannot be related to the performance of duties while an officer or employee of the United States, any state or political subdivision thereof.
- (b) A written appraisal of the fair market value of the contributed property must be made by a qualified independent appraiser within one year of the date of the contribution. A copy of the appraisal must be attached to the tax return.
- (c) The contribution must be made to a qualified organization as described in this section.

Line 19—Enter any carryover of contributions that you were not able to deduct in an earlier year because they exceeded your adjusted gross income limit. See federal Publication 526 for details on how to figure your carryover.

Line 21 through 24—Casualty and Theft Losses

Line 21—Enter casualty or theft losses of property that is not trade, business, rent or royalty property. Attach federal Form 4684, Casualties and Thefts, or a similar statement to figure your loss.

Losses You MAY Deduct

You may be able to deduct all or part of each loss caused by theft, vandalism, fire, storm, and car, boat and other accidents or similar causes. You may also be able to deduct money you had in a financial institution but lost because of the insolvency or bankruptcy of the institution.

You may deduct nonbusiness casualty or theft losses only to the extent that:

- (a) the amount of *each* separate casualty or theft loss is more than \$100, and
- (b) the total amount of *all* losses during the year is more than 10 percent of Line 9, Form 740.

Special rules apply if you had both gains and losses from nonbusiness casualties or thefts. See federal Form 4684 for details.

Losses You MAY NOT Deduct

Money or property misplaced or lost.

- Breakage of china, glassware, furniture and similar items under normal conditions.
- Progressive damage to property (buildings, clothes, trees, etc.) caused by termites, moths, other insects or disease.

Deduct the costs of proving you had a property loss as a miscellaneous deduction on Line 27, Schedule A. (Examples of these costs are appraisal fees and photographs used to establish the amount of your loss.)

For more details, see federal Publication 547, Nonbusiness Disasters, Casualties, and Thefts. It also gives information about federal disaster area losses.

Lines 25 through 31-Miscellaneous Deductions

Most miscellaneous deductions cannot be deducted in full. You must subtract 2 percent of your adjusted gross income from the total. Compute the 2 percent limit on Line 30.

Generally, the 2 percent limit applies to job-related expenses you paid for which you were not reimbursed (Line 25). The limit also applies to certain expenses you paid to produce or collect taxable income (Line 27). See the instructions for Lines 25 and 27 for examples of expenses to claim on these lines.

The 2 percent limit does not apply to certain other miscellaneous expenses that you may deduct. These expenses can be deducted in full on Line 32. The Line 32 instructions describe these expenses. Included are deductible gambling losses (to the extent of winnings) and certain job expenses of disabled employees. See federal Publication 529, Miscellaneous Deductions, for more information.

Expenses You MAY NOT Deduct

Political contributions.

- Personal legal expenses.
- Lost or misplaced cash or property (but see casualty and theft losses).
- Expenses for meals during regular or extra work hours. The cost of entertaining friends.
- Expenses of going to or from your regular workplace.
- Education needed to meet minimum requirements for your job or that will qualify you for a new occupation.

Travel expenses for employment away from home if that period of employment exceeds one year.

Expenses of:

- (a) Travel as a form of education.
- (b) Attending a seminar, convention or similar meeting unless it is related to your employment.
- (c) Adopting a child, including a child with special needs.

Fines and penalties.

Expenses of producing tax-exempt income.

Amounts paid to organizations or establishments which have been found to practice discrimination.

Expenses Subject to the 2 Percent Limit

Important: The increase in first-year luxury automobile depreciation caps, the 30 percent and the 50 percent special depreciation allowance, the additional New York Liberty Zone Section 179 deduction for property placed in service after September 10, 2001, and the increased Section 179 deduction limits and thresholds for property placed in service after December 31, 2002, are not allowable for Kentucky tax purposes. For passenger automobiles purchased after September 10, 2001, you must compute Kentucky depreciation in accordance with the IRC in effect on December 31, 2001. Create a Kentucky Form 2106 by entering Kentucky at the top center of a federal Form 2106, Employee Business Expenses. Complete Section D-Depreciation of Vehicles in accordance with the IRC in effect on December 31, 2001. Attach a copy of the federal Form 2106 filed for federal income tax purposes if no adjustments are required.

Line 25—Use this line to report job-related expenses you paid for which you were not reimbursed. You MUST first fill out Form 2106, Employee Business Expenses, or Form 2106-EZ, Unreimbursed Employee Business Expenses, if you claim any unreimbursed travel, transportation, meal or entertainment expenses for your job; or your employer paid you for any of your job-related expenses reportable on Line 25.

Enter the amount of unreimbursed employee business expense from Form 2106 or 2106-EZ on Line 25 of Schedule A.

If you do not have to fill out Form 2106 or 2106-EZ, list the type and amount of your expenses in the space provided. If you need more space, attach a statement showing the type and amount of the expense. Enter one total on Line 25.

Examples of expenses to include on Line 25 are:

- Travel, transportation, meal or entertainment expense. (Note: If you have any of these expenses, you must use Form 2106 or 2106-EZ for all of your job-related expenses.)
- Union dues.
- Safety equipment, small tools and supplies required for your job.
- Uniforms required by your employer, which you may not usually wear away from work.
- Protective clothing, required in your work, such as hard hats and safety shoes and glasses.
- Physical examinations required by your employer.
- Dues to professional organizations and chambers of commerce.

Subscriptions to professional journals.

- Fees to employment agencies and other costs to look for a new job in your present occupation, even if you do not get a new job.
- Business use of part of your home but only if you use that part exclusively and on a regular basis in your work and for the convenience of your employer. For details, including limits that apply, see federal Publication 587, Business Use of Your Home.
- Education expenses you paid that were required by your employer, or by law or regulations, to keep your salary or job. In general, you may also include the cost of keeping or improving skills you must have in your job. For more details, see federal Publication 508, Educational Expenses. Some education expenses are not deductible. See "Expenses You MAY NOT Deduct."

Line 26—Use this line to report tax return preparation fees paid during the taxable year including fees paid for filing your return electronically.

Line 27—Use this line for amounts you paid to produce or collect taxable income and manage or protect property held for earning income. List the type and amount of each expense in the space provided. If you need more space, attach a statement showing the type and amount of each expense. Enter one total on Line 27. Examples of these expenses are:

Safe deposit box rental.

- Certain legal and accounting fees.
- Clerical help and office rent.

Custodial (e.g., trust account) fees.

- Your share of the investment expenses of a regulated investment company.
- Certain losses on nonfederally insured deposits in an insolvent or bankrupt financial institution. For more information (including limits on the amount you can deduct), see federal Publication 529.
- Deduction for repayment of amounts under a claim of right if \$3,000 or less.
- Expenses related to an activity not engaged in for profit. These expenses are limited to the income from the activity that you reported on federal Form 1040, Line 21. See Not-for-Profit Activities in federal Publication 535, Business Expenses, for details on how to figure the amount to deduct.

Line 32—Other Miscellaneous Deductions

Use this line to report miscellaneous deductions that are NOT subject to the 2 percent adjusted gross income limit. Only the expenses listed below can be deducted on Line 32.

Expenses NOT Subject to the 2 Percent Limit

- Gambling losses to the extent of gambling winnings. Gambling winnings must be included in federal adjusted gross income (Form 740, Line 5). (**Note**: Gambling losses must be verified by supplemental records. These include a diary and unredeemed tickets, payment slips and winning statements.)
- Federal estate tax on income in respect of a decedent.
- Amortizable bond premium on bonds acquired before October 23, 1986.
- Deduction for repayment of amounts under a claim of right if more than \$3,000. See federal Publication 525.
- Unrecovered investment in a pension.
- Impairment-related work expenses of a disabled person.
- Casualty and theft losses of income-producing property.

List the type and amount of each expense. Enter one total on Line 32. For more information on these expenses, see federal Publication 529.

Note: A credit for tax paid to another state on gambling income may be allowed if the income is taxed by **both** Kentucky and the other state. However, if you have paid tax on gambling income in another state **and** you claimed an itemized deduction on your Kentucky Schedule A for losses, the allowable credit may be reduced or eliminated.

Line 33—Total Itemized Deductions

If the amount on Form 740, Line 9, exceeds \$184,850 (\$92,425 if married filing separately on a combined return or separate returns), skip Part I and complete Part II on page 2.

Dividing Deductions Between Spouses—Married taxpayers who are filing separate returns or a combined return but using only one Schedule A must divide the itemized deductions. Complete page 2, Part I, Lines 1 through 5. If one spouse is not required to file a Kentucky return, total deductions may be divided between them based on the percentage of each spouse's income to total income or separate Schedules A may be filed.

Instructions for Form 2210-K

Purpose of Form—Use this form to determine if you owe an underpayment of estimated tax penalty for failing to prepay 70% of your tax liability and/or interest for failing to make four equal estimated tax installments timely. You may be subject to one or both even if you are due a refund when you file your tax return.

Underpayment of Estimated Tax Penalty—You may be charged an underpayment of estimated tax penalty if you did not prepay 70% of your tax liability and you did not meet one of the exceptions listed in Part I.

Estimated Tax Interest – You may also be charged interest if you failed to make four equal installments timely pursuant to KRS 141.305. These payments are due by April 15, June 15, September 15 of the taxable year, and on January 15 of the succeeding taxable year. Failure to make these equal installments timely may result in interest due pursuant to KRS 141.985. The interest is computed separately for each due date.

Part I-Exceptions and Exclusions—The underpayment of estimated tax penalty may not apply if one of the exceptions listed in Part I is met. If you meet one or more of the exceptions, check the appropriate box(es), complete the lines associated with the exception and check the "Form 2210-K attached" box on Form 740, line 38a (Form 740-NP, line 38a). If none of the exceptions apply, go to Part II.

Part II—Figuring the Underpayment and Penalty—Only complete this section if the additional tax due exceeds \$500 and you do not meet one of the exceptions listed in Part I. Do not include amounts that were prepaid with extension or payments made after the due date of the fourth declaration installment. To avoid this penalty in the future, obtain and file Form 740-ES.

Part III – Required Annual Payment and Interest Calculation – This section is used to calculate your required annual payment. The required annual payment is used to calculate the amount of payment that you should have made each quarter. If you do not pay the required amount in each quarter, you will be subject to interest until that payment is made. You may not be required to pay estimated tax payments if you meet one of the following exceptions:

- Taxpayer died during the taxable year
- Declaration was not required until after September 1, 2016, and the taxpayer files a return and pays the full amount of the tax computed on the return on or before February 1, 2017.
- Two-thirds (2/3) or more of the gross income was from farming; this return is being filed on or before March 1, 2017; and the total tax due is being paid in full.
- Prepaid your last years tax liability with timely payments.

Lines 1–7—Calculates your required annual payment which is the lesser of your current years income tax liability or your previous years tax liability. If you have paid withholding that exceeds the lesser of the two, you do not owe interest and you do not need to complete the rest of the form.

Line 8—Multiply line 7, page 2, by 25 percent (.25) and enter amount in columns A through D. However, if your source(s) of income changed unexpectedly throughout the year or your income was received later in the year, the required number of installments may be fewer.

A taxpayer who is not required to pay estimated tax in four equal installments at the beginning of the year may be required to make installment payments during the remainder of the year. Refer to the payment due dates at the top of columns A - D to determine how many installments you are required to make based on when your income changed or was received.

If you are required to make 3 installments, multiply line 7 by 34 percent (.34) and enter in column B then multiply line 7 by 33 percent (.33) and enter in columns C and D.

If you are required to make 2 installments, multiply line 7 by 50 percent (.50) and enter in columns C and D.

If you are required to only make 1 installment, multiply line 7 by 100 percent (1.00) and enter in column D.

Line 9—Enter the sum of estimated tax payments made and Kentucky withholding for each quarter. If you have Kentucky income tax withheld, multiply the total by 25 percent (.25) and enter in columns A through D. If you had a credit forward from a prior year return, enter the total amount in Column A only.

Note: Complete lines 10 through 17 for Column A before going to Column B, etc.

Line 10—Enter amount from line 17 of the previous column. This amount should be the overpayment if any from the previous column.

Line 12—Enter amount from line 16 of the previous column. This amount should be the underpayment amount from the previous column that will be carried over to each column until the payment is made.

Line 16—This is the underpayment amount for that column and any underpayment from the previous columns. The underpayment will continue to carryover to the next column until the payment is made or the due date, whichever is earlier.

Figuring the Interest—Interest will be calculated on each underpayment in each column from the payment due date written above line 8 to the date on line 18 or the date the payment was made, whichever is earlier. The underpayments will carryover to the next column and be added to that columns underpayment to calculate interest on that balance.

Line 18—Use this date to calculate the number of days that the current interest amount will be based upon, unless the underpayment was paid prior to this date.

Line 19—This is the number of days from the payment due date shown above line 8 to the date the amount on line 16 was paid or the date shown on line 18 for the column in which you are calculating interest.

For example, if your underpayment on line 16 for column A is \$1,000, you would calculate the interest from 4-15-16 to 6-15-16 and enter 61 days on line 19. If this \$1,000 remains unpaid, it will be added to any underpayment in column B and you would calculate interest from 6-15-16 until 9-15-16 which would be 92 days for that period, etc.

Line 20—The annual interest rate is established by the Department of Revenue for each calendar year. The interest rate for calendar years 2016 is 6 percent and 2017 is 5 percent. The interest calculation for the required third installment payment may be calculated using two different interest rates.

Instructions for Form 8863-K

Purpose of Form—Use Form 8863-K to calculate and claim your 2016 education tuition tax credits. The education credits are: the American Opportunity Credit and the Lifetime Learning Credit. These credits are based on qualified undergraduate education expenses paid to an eligible postsecondary educational institution located in Kentucky. If you elected to claim the education credit for federal purposes rather than the tuition and fees deduction, you must make that same election for Kentucky purposes.

Part I, Qualifications—All questions in Part I must be answered "Yes" to be eligible to claim the Kentucky education tuition tax credit.

Qualified Education Expenses—See the federal instructions to determine the qualified expenses for the American Opportunity Credit and the Lifetime Learning Credit. The allowable expenses may be different for each credit.

Eligible Educational Institution located in Kentucky—An eligible educational institution is generally any accredited public, nonprofit, or private college, university, vocational school, or other postsecondary institution. The institution must be eligible to participate in a student aid program administered by the Department of Education. **The institution attended must be physically located in Kentucky to qualify**.

Part II, American Opportunity Credit—You must enter the student's name and Social Security number, the name and address of the Kentucky institution, and the qualified expenses. Use the federal instructions to determine if each student meets the qualifications. For Kentucky, the credit is limited to 25% of the allowable federal credit with a maximum amount allowed of \$625 for each qualifying student.

Part III, Lifetime Learning Credit—You must enter the student's name and Social Security number, the name and address of the Kentucky institution, and the qualified expenses. Use the federal instructions to determine if each student meets the qualifications. For Kentucky, the credit is limited to 25% of the allowable federal credit with a maximum allowed of \$500 per return.

Part IV, Allowable Education Credits-

Line 12—Multiply Line 11 by 25% (.25). This is your tentative Kentucky allowable credit.

Line 13—Enter the tentative tax from Form 740 or Form 740-NP, page 1, Line 22.

Line 14-Enter the amount from page 2, Part V, Line 34. This is the allowable credit carryforward from prior year(s). If there is no carryforward, enter zero.

Line 15—Subtract Line 14 from Line 13.

Line 16—Enter the smaller of Line 15 or Line 12.

Line 17—Add Lines 14 and 16. Enter here and on Form 740 or Form 740-NP, Line 23. This is your allowable 2016 education credit.

Line 18—If Line 15 is smaller than Line 12, subtract Line 15 from Line 12. This is the amount of unused credit carryforward from 2016 to 2017. Maintain records for following years.

Part V, Credit Carryforward from Prior Years—The Kentucky education tuition tax credit can be carried forward for up to 5 years if unused during the preceding tax year(s). You must have completed Form 8863-K for any prior year(s) in which you are claiming a credit carryforward.

lf Taxable	Income		lf Taxable l			lf Taxable	Income		li Taxable I	ncome	
Is Over	But Not Over	Tax	ls Over	But Not Over	Tax	ls Over	But Not Over	Tax	ls Over	But Not Over	Tax
\$ 0	\$ 100	\$ 1	\$ 6,500	\$ 6,600	\$208	\$13,000	\$13,100	\$573	\$19,500	\$19,600	\$ 950
100	200	3	6,600	6,700	213	13,100	13,200	579	19,600	19,700	956
200	300	5	6,700	6,800	218	13,200	13,300	585	19,700	19,800	962
300	400	7	6,800	6,900	223	13,300	13,400	590	19,800	19,900	967
400	500	9	6,900	7,000	228	13,400	13,500	596	19,900	20,000	973
500	600	11	7,000	7,100	233	13,500	13,600	602	20,000	20,100	979
600	700	13	7,100	7,200	238	13,600	13,700	608	20,100	20,200	985
700	800	15	7,200	7,300	243	13,700	13,800	614	20,200	20,300	991
800	900	17	7,300	7,400	248	13,800	13,900	619	20,300	20,400	996
900	1,000	19	7,400	7,500	253	13,900	14,000	625	20,400	20,500	1,002
1,000	1,100	21	7,500	7,600	258	14,000	14,100	631	20,500	20,600	1,008
1,100	1,200	23	7,600	7,700	263	14,100	14,200	637	20,600	20,700	1,014
1,200	1,300	25	7,700	7,800	268	14,200	14,300	643	20,700	20,800	1,020
1,300	1,400	27	7,800	7,900	273	14,300	14,400	648	20,800	20,900	1,025
1,400	1,500	29	7,900	8,000	278	14,400	14,500	654	20,900	21,000	1,031
1,500	1,600	31	8,000	8,100	283	14,500	14,600	660	21,000	21,100	1,037
1,600	1,700	33	8,100	8,200	289	14,600	14,700	666	21,100	21,200	1,043
1,700	1,800	35	8,200	8,300	295	14,700	14,800	672	21,200	21,300	1,049
1,800	1,900	37	8,300	8,400	300	14,800	14,900	677	21,300	21,400	1,054
1,900	2,000	39	8,400	8,500	306	14,900	15,000	683	21,400	21,500	1,060
2,000 2,100 2,200 2,300 2,400	2,100 2,200 2,300 2,400 2,500	41 43 45 47 49	8,500 8,600 8,700 8,800 8,800 8,900	8,600 8,700 8,800 8,900 9,000	312 318 324 329 335	15,000 15,100 15,200 15,300 15,400	15,100 15,200 15,300 15,400 15,500	689 695 701 706 712	21,500 21,600 21,700 21,800 21,900	21,600 21,700 21,800 21,900 22,000	1,066 1,072 1,078 1,083 1,089
2,500	2,600	51	9,000	9,100	341	15,500	15,600	718	22,000	22,100	1,095
2,600	2,700	53	9,100	9,200	347	15,600	15,700	724	22,100	22,200	1,101
2,700	2,800	55	9,200	9,300	353	15,700	15,800	730	22,200	22,300	1,107
2,800	2,900	57	9,300	9,400	358	15,800	15,900	735	22,300	22,400	1,112
2,900	3,000	59	9,400	9,500	364	15,900	16,000	741	22,400	22,500	1,118
3,000	3,100	62	9,500	9,600	370	16,000	16,100	747	22,500	22,600	1,124
3,100	3,200	65	9,600	9,700	376	16,100	16,200	753	22,600	22,700	1,130
3,200	3,300	68	9,700	9,800	382	16,200	16,300	759	22,700	22,800	1,136
3,300	3,400	71	9,800	9,900	387	16,300	16,400	764	22,800	22,900	1,141
3,400	3,500	74	9,900	10,000	393	16,400	16,500	770	22,900	23,000	1,147
3,500	3,600	77	10,000	10,100	399	16,500	16,600	776	23,000	23,100	1,153
3,600	3,700	80	10,100	10,200	405	16,600	16,700	782	23,100	23,200	1,159
3,700	3,800	83	10,200	10,300	411	16,700	16,800	788	23,200	23,300	1,165
3,800	3,900	86	10,300	10,400	416	16,800	16,900	793	23,300	23,400	1,170
3,900	4,000	89	10,400	10,500	422	16,900	17,000	799	23,400	23,500	1,176
4,000	4,100	92	10,500	10,600	428	17,000	17,100	805	23,500	23,600	1,182
4,100	4,200	96	10,600	10,700	434	17,100	17,200	811	23,600	23,700	1,188
4,200	4,300	100	10,700	10,800	440	17,200	17,300	817	23,700	23,800	1,194
4,300	4,400	104	10,800	10,900	445	17,300	17,400	822	23,800	23,900	1,199
4,400	4,500	108	10,900	11,000	451	17,400	17,500	828	23,900	24,000	1,205
4,500	4,600	112	11,000	11,100	457	17,500	17,600	834	24,000	24,100	1,211
4,600	4,700	116	11,100	11,200	463	17,600	17,700	840	24,100	24,200	1,217
4,700	4,800	120	11,200	11,300	469	17,700	17,800	846	24,200	24,300	1,223
4,800	4,900	124	11,300	11,400	474	17,800	17,900	851	24,300	24,400	1,228
4,900	5,000	128	11,400	11,500	480	17,900	18,000	857	24,400	24,500	1,234
5,000	5,100	133	11,500	11,600	486	18,000	18,100	863	24,500	24,600	1,240
5,100	5,200	138	11,600	11,700	492	18,100	18,200	869	24,600	24,700	1,246
5,200	5,300	143	11,700	11,800	498	18,200	18,300	875	24,700	24,800	1,252
5,300	5,400	148	11,800	11,900	503	18,300	18,400	880	24,800	24,900	1,257
5,400	5,500	153	11,900	12,000	509	18,400	18,500	886	24,900	25,000	1,263
5,500	5,600	158	12,000	12,100	515	18,500	18,600	892	25,000	25,100	1,269
5,600	5,700	163	12,100	12,200	521	18,600	18,700	898	25,100	25,200	1,275
5,700	5,800	168	12,200	12,300	527	18,700	18,800	904	25,200	25,300	1,281
5,800	5,900	173	12,300	12,400	532	18,800	18,900	909	25,300	25,400	1,286
5,900	6,000	178	12,400	12,500	538	18,900	19,000	915	25,400	25,500	1,292
6,000	6,100	183	12,500	12,600	544	19,000	19,100	921	25,500	25,600	1,298
6,100	6,200	188	12,600	12,700	550	19,100	19,200	927	25,600	25,700	1,304
6,200	6,300	193	12,700	12,800	556	19,200	19,300	933	25,700	25,800	1,310
6,300	6,400	198	12,800	12,900	561	19,300	19,400	938	25,800	25,900	1,315
6,400	6,500	203	12,900	13,000	567	19,400	19,500	944	25,900	26,000	1,321

	16											
Taxab	lf le Income		lf Taxable li	ncome		lf Taxable Income			lf Taxable Income			
ls Over	But Not Over	Tax	ls Over	But Not Over	Tax	ls Over	But Not Over	Tax	ls Over	But Not Over	Tax	
\$26,000 26,100 26,200 26,300 26,400	26,200 26,300 26,400 26,500	\$1,327 1,333 1,339 1,344 1,350	\$32,500 32,600 32,700 32,800 32,900	\$32,600 32,700 32,800 32,900 33,000	\$1,704 1,710 1,716 1,721 1,727	\$39,000 39,100 39,200 39,300 39,400	\$39,100 39,200 39,300 39,400 39,500	\$2,081 2,087 2,093 2,098 2,104	\$45,500 45,600 45,700 45,800 45,900	\$45,600 45,700 45,800 45,900 46,000	\$2,458 2,464 2,470 2,475 2,481	
26,500 26,600 26,700 26,800 26,900	26,700 26,800 26,900	1,356 1,362 1,368 1,373 1,379	33,000 33,100 33,200 33,300 33,400	33,100 33,200 33,300 33,400 33,500	1,733 1,739 1,745 1,750 1,756	39,500 39,600 39,700 39,800 39,900	39,600 39,700 39,800 39,900 40,000	2,110 2,116 2,122 2,127 2,133	46,000 46,100 46,200 46,300 46,400	46,100 46,200 46,300 46,400 46,500	2,487 2,493 2,499 2,504 2,510	
27,000 27,100 27,200 27,300 27,400	27,200 27,300 27,400	1,385 1,391 1,397 1,402 1,408	33,500 33,600 33,700 33,800 33,900	33,600 33,700 33,800 33,900 34,000	1,762 1,768 1,774 1,779 1,785	40,000 40,100 40,200 40,300 40,400	40,100 40,200 40,300 40,400 40,500	2,139 2,145 2,151 2,156 2,162	46,500 46,600 46,700 46,800 46,900	46,600 46,700 46,800 46,900 47,000	2,516 2,522 2,528 2,533 2,539	
27,500 27,600 27,700 27,800 27,900	27,700 27,800 27,900	1,414 1,420 1,426 1,431 1,437	34,000 34,100 34,200 34,300 34,400	34,100 34,200 34,300 34,400 34,500	1,791 1,797 1,803 1,808 1,814	40,500 40,600 40,700 40,800 40,900	40,600 40,700 40,800 40,900 41,000	2,168 2,174 2,180 2,185 2,191	47,000 47,100 47,200 47,300 47,400	47,100 47,200 47,300 47,400 47,500	2,545 2,551 2,557 2,562 2,568	
28,000 28,100 28,200 28,300 28,400	28,200 28,300 28,400	1,443 1,449 1,455 1,460 1,466	34,500 34,600 34,700 34,800 34,900	34,600 34,700 34,800 34,900 35,000	1,820 1,826 1,832 1,837 1,843	41,000 41,100 41,200 41,300 41,400	41,100 41,200 41,300 41,400 41,500	2,197 2,203 2,209 2,214 2,220	47,500 47,600 47,700 47,800 47,900	47,600 47,700 47,800 47,900 48,000	2,574 2,580 2,586 2,591 2,597	
28,500 28,600 28,700 28,800 28,900	28,700 28,800 28,900	1,472 1,478 1,484 1,489 1,495	35,000 35,100 35,200 35,300 35,400	35,100 35,200 35,300 35,400 35,500	1,849 1,855 1,861 1,866 1,872	41,500 41,600 41,700 41,800 41,900	41,600 41,700 41,800 41,900 42,000	2,226 2,232 2,238 2,243 2,249	48,000 48,100 48,200 48,300 48,400	48,100 48,200 48,300 48,400 48,500	2,603 2,609 2,615 2,620 2,626	
29,000 29,100 29,200 29,300 29,400	29,200 29,300 29,400	1,501 1,507 1,513 1,518 1,524	35,500 35,600 35,700 35,800 35,900	35,600 35,700 35,800 35,900 36,000	1,878 1,884 1,890 1,895 1,901	42,000 42,100 42,200 42,300 42,400	42,100 42,200 42,300 42,400 42,500	2,255 2,261 2,267 2,272 2,278	48,500 48,600 48,700 48,800 48,900	48,600 48,700 48,800 48,900 49,000	2,632 2,638 2,644 2,649 2,655	
29,500 29,600 29,700 29,800 29,800	29,700 29,800 29,900	1,530 1,536 1,542 1,547 1,553	36,000 36,100 36,200 36,300 36,400	36,100 36,200 36,300 36,400 36,500	1,907 1,913 1,919 1,924 1,930	42,500 42,600 42,700 42,800 42,900	42,600 42,700 42,800 42,900 43,000	2,284 2,290 2,296 2,301 2,307	49,000 49,100 49,200 49,300 49,400	49,100 49,200 49,300 49,400 49,500	2,661 2,667 2,673 2,678 2,684	
30,000 30,100 30,200 30,300 30,400	30,200 30,300 30,400	1,559 1,565 1,571 1,576 1,582	36,500 36,600 36,700 36,800 36,900	36,600 36,700 36,800 36,900 37,000	1,936 1,942 1,948 1,953 1,959	43,000 43,100 43,200 43,300 43,400	43,100 43,200 43,300 43,400 43,500	2,313 2,319 2,325 2,330 2,336	49,500 49,600 49,700 49,800 49,900	49,600 49,700 49,800 49,900 50,000	2,690 2,696 2,702 2,707 2,713	
30,500 30,600 30,700 30,800 30,900	30,700 30,800 30,900	1,588 1,594 1,600 1,605 1,611	37,000 37,100 37,200 37,300 37,400	37,100 37,200 37,300 37,400 37,500	1,965 1,971 1,977 1,982 1,988	43,500 43,600 43,700 43,800 43,900	43,600 43,700 43,800 43,900 44,000	2,342 2,348 2,354 2,359 2,365	50,000 50,100 50,200 50,300 50,400	50,100 50,200 50,300 50,400 50,500	2,719 2,725 2,731 2,736 2,742	
31,000 31,100 31,200 31,300 31,400	31,200 31,300 31,400	1,617 1,623 1,629 1,634 1,640	37,500 37,600 37,700 37,800 37,900	37,600 37,700 37,800 37,900 38,000	1,994 2,000 2,006 2,011 2,017	44,000 44,100 44,200 44,300 44,400	44,100 44,200 44,300 44,400 44,500	2,371 2,377 2,383 2,388 2,394	50,500 50,600 50,700 50,800 50,900	50,600 50,700 50,800 50,900 51,000	2,748 2,754 2,760 2,765 2,771	
31,500 31,600 31,700 31,800 31,900	31,700 31,800 31,900	1,646 1,652 1,658 1,663 1,669	38,000 38,100 38,200 38,300 38,400	38,100 38,200 38,300 38,400 38,500	2,023 2,029 2,035 2,040 2,046	44,500 44,600 44,700 44,800 44,900	44,600 44,700 44,800 44,900 45,000	2,400 2,406 2,412 2,417 2,423	51,000 51,100 51,200 51,300 51,400	51,100 51,200 51,300 51,400 51,500	2,777 2,783 2,789 2,794 2,800	
32,000 32,100 32,200 32,300 32,400	32,200 32,300 32,400	1,675 1,681 1,687 1,692 1,698	38,500 38,600 38,700 38,800 38,900	38,600 38,700 38,800 38,900 39,000	2,052 2,058 2,064 2,069 2,075	45,000 45,100 45,200 45,300 45,400	45,100 45,200 45,300 45,400 45,500	2,429 2,435 2,441 2,446 2,452	51,500 51,600 51,700 51,800 51,900	51,600 51,700 51,800 51,900 52,000	2,806 2,812 2,818 2,823 2,829	

l Taxable			lf Taxable li			lf Taxable I			lf Taxable Ir		
Is Over	But Not Over	Тах	ls Over	But Not Over	Tax	ls Over	But Not Over	Tax	ls Over	But Not Over	Tax
\$52,000	\$52,100	\$2,835	\$58,500	\$58,600	\$3,212	\$65,000	\$65,100	\$3,589	\$71,500	\$71,600	\$3,966
52,100	52,200	2,841	58,600	58,700	3,218	65,100	65,200	3,595	71,600	71,700	3,972
52,200	52,300	2,847	58,700	58,800	3,224	65,200	65,300	3,601	71,700	71,800	3,978
52,300	52,400	2,852	58,800	58,900	3,229	65,300	65,400	3,606	71,800	71,900	3,983
52,400	52,500	2,858	58,900	59,000	3,235	65,400	65,500	3,612	71,900	72,000	3,989
52,500	52,600	2,864	59,000	59,100	3,241	65,500	65,600	3,618	72,000	72,100	3,995
52,600	52,700	2,870	59,100	59,200	3,247	65,600	65,700	3,624	72,100	72,200	4,001
52,700	52,800	2,876	59,200	59,300	3,253	65,700	65,800	3,630	72,200	72,300	4,007
52,800	52,900	2,881	59,300	59,400	3,258	65,800	65,900	3,635	72,300	72,400	4,012
52,900	53,000	2,887	59,400	59,500	3,264	65,900	66,000	3,641	72,400	72,500	4,018
53,000	53,100	2,893	59,500	59,600	3,270	66,000	66,100	3,647	72,500	72,600	4,024
53,100	53,200	2,899	59,600	59,700	3,276	66,100	66,200	3,653	72,600	72,700	4,030
53,200	53,300	2,905	59,700	59,800	3,282	66,200	66,300	3,659	72,700	72,800	4,036
53,300	53,400	2,910	59,800	59,900	3,287	66,300	66,400	3,664	72,800	72,900	4,041
53,400	53,500	2,916	59,900	60,000	3,293	66,400	66,500	3,670	72,900	73,000	4,047
53,500	53,600	2,922	60,000	60,100	3,299	66,500	66,600	3,676	73,000	73,100	4,053
53,600	53,700	2,928	60,100	60,200	3,305	66,600	66,700	3,682	73,100	73,200	4,059
53,700	53,800	2,934	60,200	60,300	3,311	66,700	66,800	3,688	73,200	73,300	4,065
53,800	53,900	2,939	60,300	60,400	3,316	66,800	66,900	3,693	73,300	73,400	4,070
53,900	54,000	2,945	60,400	60,500	3,322	66,900	67,000	3,699	73,400	73,500	4,076
54,000	54,100	2,951	60,500	60,600	3,328	67,000	67,100	3,705	73,500	73,600	4,082
54,100	54,200	2,957	60,600	60,700	3,334	67,100	67,200	3,711	73,600	73,700	4,088
54,200	54,300	2,963	60,700	60,800	3,340	67,200	67,300	3,717	73,700	73,800	4,094
54,300	54,400	2,968	60,800	60,900	3,345	67,300	67,400	3,722	73,800	73,900	4,099
54,400	54,500	2,974	60,900	61,000	3,351	67,400	67,500	3,728	73,900	74,000	4,105
54,500	54,600	2,980	61,000	61,100	3,357	67,500	67,600	3,734	74,000	74,100	4,111
54,600	54,700	2,986	61,100	61,200	3,363	67,600	67,700	3,740	74,100	74,200	4,117
54,700	54,800	2,992	61,200	61,300	3,369	67,700	67,800	3,746	74,200	74,300	4,123
54,800	54,900	2,997	61,300	61,400	3,374	67,800	67,900	3,751	74,300	74,400	4,128
54,900	55,000	3,003	61,400	61,500	3,380	67,900	68,000	3,757	74,400	74,500	4,134
55,000	55,100	3,009	61,500	61,600	3,386	68,000	68,100	3,763	74,500	74,600	4,140
55,100	55,200	3,015	61,600	61,700	3,392	68,100	68,200	3,769	74,600	74,700	4,146
55,200	55,300	3,021	61,700	61,800	3,398	68,200	68,300	3,775	74,700	74,800	4,152
55,300	55,400	3,026	61,800	61,900	3,403	68,300	68,400	3,780	74,800	74,900	4,157
55,400	55,500	3,032	61,900	62,000	3,409	68,400	68,500	3,786	74,900	75,000	4,163
55,500	55,600	3,038	62,000	62,100	3,415	68,500	68,600	3,792	75,000	75,100	4,169
55,600	55,700	3,044	62,100	62,200	3,421	68,600	68,700	3,798	75,100	75,200	4,175
55,700	55,800	3,050	62,200	62,300	3,427	68,700	68,800	3,804	75,200	75,300	4,181
55,800	55,900	3,055	62,300	62,400	3,432	68,800	68,900	3,809	75,300	75,400	4,187
55,900	56,000	3,061	62,400	62,500	3,438	68,900	69,000	3,815	75,400	75,500	4,193
56,000	56,100	3,067	62,500	62,600	3,444	69,000	69,100	3,821	75,500	75,600	4,199
56,100	56,200	3,073	62,600	62,700	3,450	69,100	69,200	3,827	75,600	75,700	4,205
56,200	56,300	3,079	62,700	62,800	3,456	69,200	69,300	3,833	75,700	75,800	4,211
56,300	56,400	3,084	62,800	62,900	3,461	69,300	69,400	3,838	75,800	75,900	4,217
56,400	56,500	3,090	62,900	63,000	3,467	69,400	69,500	3,844	75,900	76,000	4,223
56,500 56,600 56,700 56,800 56,900	56,600 56,700 56,800 56,900 57,000	3,096 3,102 3,108 3,113 3,113 3,119	63,000 63,100 63,200 63,300 63,400	63,100 63,200 63,300 63,400 63,500	3,473 3,479 3,485 3,490 3,496	69,500 69,600 69,700 69,800 69,900	69,600 69,700 69,800 69,900 70,000	3,850 3,856 3,862 3,867 3,873	76,000 76,100 76,200 76,300 76,400	76,100 76,200 76,300 76,400 76,500	4,229 4,235 4,241 4,247 4,253
57,000	57,100	3,125	63,500	63,600	3,502	70,000	70,100	3,879	76,500	76,600	4,259
57,100	57,200	3,131	63,600	63,700	3,508	70,100	70,200	3,885	76,600	76,700	4,265
57,200	57,300	3,137	63,700	63,800	3,514	70,200	70,300	3,891	76,700	76,800	4,271
57,300	57,400	3,142	63,800	63,900	3,519	70,300	70,400	3,896	76,800	76,900	4,277
57,400	57,500	3,148	63,900	64,000	3,525	70,400	70,500	3,902	76,900	77,000	4,283
57,500	57,600	3,154	64,000	64,100	3,531	70,500	70,600	3,908	77,000	77,100	4,289
57,600	57,700	3,160	64,100	64,200	3,537	70,600	70,700	3,914	77,100	77,200	4,295
57,700	57,800	3,166	64,200	64,300	3,543	70,700	70,800	3,920	77,200	77,300	4,301
57,800	57,900	3,171	64,300	64,400	3,548	70,800	70,900	3,925	77,300	77,400	4,307
57,900	58,000	3,177	64,400	64,500	3,554	70,900	71,000	3,931	77,400	77,500	4,313
58,000	58,100	3,183	64,500	64,600	3,560	71,000	71,100	3,937	77,500	77,600	4,319
58,100	58,200	3,189	64,600	64,700	3,566	71,100	71,200	3,943	77,600	77,700	4,325
58,200	58,300	3,195	64,700	64,800	3,572	71,200	71,300	3,949	77,700	77,800	4,331
58,300	58,400	3,200	64,800	64,900	3,577	71,300	71,400	3,954	77,800	77,900	4,337
58,400	58,500	3,206	64,900	65,000	3,583	71,400	71,500	3,960	77,900	78,000	4,343

	lf			lf			If			lf		
	Taxable			Taxable li			Taxable I	ncome But Not		Taxable	ncome But Not	
_	ls Over	Over	Tax	ls Over	Over	Tax	ls Over	Over	Tax	ls Over	Over	Tax
	\$78,000 78,100 78,200 78,300 78,400	\$78,100 78,200 78,300 78,400 78,500	\$4,349 4,355 4,361 4,367 4,373	\$84,500 84,600 84,700 84,800 84,900	\$84,600 84,700 84,800 84,900 85,000	\$4,739 4,745 4,751 4,757 4,763	\$91,000 91,100 91,200 91,300 91,400	\$91,100 91,200 91,300 91,400 91,500	\$5,129 5,135 5,141 5,147 5,153	\$97,500 97,600 97,700 97,800 97,900	\$ 97,600 97,700 97,800 97,900 98,000	\$5,519 5,525 5,531 5,537 5,543
	78,500 78,600 78,700 78,800 78,900	78,600 78,700 78,800 78,900 79,000	4,379 4,385 4,391 4,397 4,403	85,000 85,100 85,200 85,300 85,400	85,100 85,200 85,300 85,400 85,500	4,769 4,775 4,781 4,787 4,793	91,500 91,600 91,700 91,800 91,900	91,600 91,700 91,800 91,900 92,000	5,159 5,165 5,171 5,177 5,183	98,000 98,100 98,200 98,300 98,400	98,100 98,200 98,300 98,400 98,500	5,549 5,555 5,561 5,567 5,573
	79,000 79,100 79,200 79,300 79,400	79,100 79,200 79,300 79,400 79,500	4,409 4,415 4,421 4,427 4,433	85,500 85,600 85,700 85,800 85,900	85,600 85,700 85,800 85,900 86,000	4,799 4,805 4,811 4,817 4,823	92,000 92,100 92,200 92,300 92,400	92,100 92,200 92,300 92,400 92,500	5,189 5,195 5,201 5,207 5,213	98,500 98,600 98,700 98,800 98,900	98,600 98,700 98,800 98,900 99,000	5,579 5,585 5,591 5,597 5,603
	79,500 79,600 79,700 79,800 79,900	79,600 79,700 79,800 79,900 80,000	4,439 4,445 4,451 4,457 4,463	86,000 86,100 86,200 86,300 86,400	86,100 86,200 86,300 86,400 86,500	4,829 4,835 4,841 4,847 4,853	92,500 92,600 92,700 92,800 92,900	92,600 92,700 92,800 92,900 93,000	5,219 5,225 5,231 5,237 5,243	99,000 99,100 99,200 99,300 99,400	99,100 99,200 99,300 99,400 99,500	5,609 5,615 5,621 5,627 5,633
	80,000 80,100 80,200 80,300 80,400	80,100 80,200 80,300 80,400 80,500	4,469 4,475 4,481 4,487 4,493	86,500 86,600 86,700 86,800 86,900	86,600 86,700 86,800 86,900 87,000	4,859 4,865 4,871 4,877 4,883	93,000 93,100 93,200 93,300 93,400	93,100 93,200 93,300 93,400 93,500	5,249 5,255 5,261 5,267 5,273	99,500 99,600 99,700 99,800 99,800 99,900	99,600 99,700 99,800 99,900 100,000	5,639 5,645 5,651 5,657 5,663
	80,500 80,600 80,700 80,800 80,900	80,600 80,700 80,800 80,900 81,000	4,499 4,505 4,511 4,517 4,523	87,000 87,100 87,200 87,300 87,400	87,100 87,200 87,300 87,400 87,500	4,889 4,895 4,901 4,907 4,913	93,500 93,600 93,700 93,800 93,900	93,600 93,700 93,800 93,900 94,000	5,279 5,285 5,291 5,297 5,303	Over Plus 6%	100,000 of all over ?	5,666 100,000
	81,000 81,100 81,200 81,300 81,400	81,100 81,200 81,300 81,400 81,500	4,529 4,535 4,541 4,547 4,553	87,500 87,600 87,700 87,800 87,900	87,600 87,700 87,800 87,900 88,000	4,919 4,925 4,931 4,937 4,943	94,000 94,100 94,200 94,300 94,400	94,100 94,200 94,300 94,400 94,500	5,309 5,315 5,321 5,327 5,333			
	81,500 81,600 81,700 81,800 81,900	81,600 81,700 81,800 81,900 82,000	4,559 4,565 4,571 4,577 4,583	88,000 88,100 88,200 88,300 88,400	88,100 88,200 88,300 88,400 88,500	4,949 4,955 4,961 4,967 4,973	94,500 94,600 94,700 94,800 94,900	94,600 94,700 94,800 94,900 95,000	5,339 5,345 5,351 5,357 5,363			
	82,000 82,100 82,200 82,300 82,400	82,100 82,200 82,300 82,400 82,500	4,589 4,595 4,601 4,607 4,613	88,500 88,600 88,700 88,800 88,900	88,600 88,700 88,800 88,900 89,000	4,979 4,985 4,991 4,997 5,003	95,000 95,100 95,200 95,300 95,400	95,100 95,200 95,300 95,400 95,500	5,369 5,375 5,381 5,387 5,393			
	82,500 82,600 82,700 82,800 82,900	82,600 82,700 82,800 82,900 83,000	4,619 4,625 4,631 4,637 4,643	89,000 89,100 89,200 89,300 89,400	89,100 89,200 89,300 89,400 89,500	5,009 5,015 5,021 5,027 5,033	95,500 95,600 95,700 95,800 95,900	95,600 95,700 95,800 95,900 96,000	5,399 5,405 5,411 5,417 5,423			
	83,000 83,100 83,200 83,300 83,400	83,100 83,200 83,300 83,400 83,500	4,649 4,655 4,661 4,667 4,673	89,500 89,600 89,700 89,800 89,900	89,600 89,700 89,800 89,900 90,000	5,039 5,045 5,051 5,057 5,063	96,000 96,100 96,200 96,300 96,400	96,100 96,200 96,300 96,400 96,500	5,429 5,435 5,441 5,447 5,453			
	83,500 83,600 83,700 83,800 83,800 83,900	83,600 83,700 83,800 83,900 84,000	4,679 4,685 4,691 4,697 4,703	90,000 90,100 90,200 90,300 90,400	90,100 90,200 90,300 90,400 90,500	5,069 5,075 5,081 5,087 5,093	96,500 96,600 96,700 96,800 96,900	96,600 96,700 96,800 96,900 97,000	5,459 5,465 5,471 5,477 5,483			
8	84,000 84,100 84,200 84,300 84,400	84,100 84,200 84,300 84,400 84,500	4,709 4,715 4,721 4,727 4,733	90,500 90,600 90,700 90,800 90,900	90,600 90,700 90,800 90,900 91,000	5,099 5,105 5,111 5,117 5,123	97,000 97,100 97,200 97,300 97,400	97,100 97,200 97,300 97,400 97,500	5,489 5,495 5,501 5,507 5,513			

YOUR RIGHTS AS A KENTUCKY TAXPAYER

As a Kentucky taxpayer, you have the right to expect the DOR to honor its mission and uphold your rights every time you contact or are contacted by the DOR.

RIGHTS OF TAXPAYER

Privacy—You have the right to privacy of information provided to the DOR.

Assistance—You have the right to advice and assistance from the DOR in complying with state tax laws.

Explanation—You have the right to a clear and concise explanation of:

- basis of assessment of additional taxes, interest and penalties, or the denial or reduction of any refund or credit claim;
- procedure for protest and appeal of a determination of the DOR; and
- tax laws and changes in tax laws so that you can comply with the law.

Protest and Appeal—You have the right to protest and appeal a determination of the DOR if you disagree with an assessment of tax or penalty, reduction or a denial of a refund, a revocation of a license or permit, or other determination made by the DOR. If you file a timely protest, you have a right to a conference to discuss the matter.

Representation—You have the right to representation by your authorized agent (attorney, accountant or other person) in any hearing or conference with the DOR. You have the right to be informed of this right prior to the conference or hearing. If you intend for your representative to attend the conference or hearing in your place, you may be required to give your representative a power of attorney before the DOR can discuss tax matters with your authorized agent.

Recordings—You have the right to make an audio recording of any meeting, conference, or hearing with the DOR. The DOR has the right to make an audio recording, if you are notified in writing in advance or if you make a recording. You have the right to receive a copy of the recording.

Consideration—You have the right to consideration of:

- waiver of penalties or collection fees if "reasonable cause" for reduction or waiver is given ("reasonable cause" is defined in KRS 131.010(9) as: "an event, happening, or circumstance entirely beyond the knowledge or control of a taxpayer who has exercised due care and prudence in the filing of a return or report or the payment of monies due the department pursuant to law or administrative regulation");
- installment payments of delinquent taxes, interest and penalties;
- waiver of interest and penalties, but not taxes, resulting from incorrect written advice from the DOR if all facts were given and the law did not change or the courts did not issue a ruling to the contrary;
- · extension of time for filing reports or returns; and
- payment of charges incurred resulting from an erroneous filing of a lien or levy by the DOR.

Guarantee—You have the right to a guarantee that DOR employees are not paid, evaluated or promoted based on taxes assessed or collected, or a tax assessment or collection quota or goal imposed or suggested.

Damages — You have the right to file a claim for actual and direct monetary damages with the Kentucky Board of Claims if a DOR employee willfully, recklessly and intentionally disregards your rights as a Kentucky taxpayer.

Interest—You may have the right to receive interest on an overpayment of tax.

DEPARTMENT OF REVENUE RESPONSIBILITIES

The DOR has the responsibility to:

- perform audits, conduct conferences and hearings with you at reasonable times and places;
- authorize, require or conduct an investigation or surveillance of you only if it relates to a tax matter;
- make a written request for payment of delinquent taxes which are due and payable at least 30 days prior to seizure and sale of your assets;
- conduct educational and informational programs to help you understand and comply with the laws;
- publish clear and simple statements to explain tax procedures, remedies, your rights and obligations, and the rights and obligations of the DOR;
- notify you in writing when an erroneous lien or levy is released and, if requested, notify major credit reporting companies in counties where lien was filed;
- advise you of procedures, remedies and your rights and obligations with an original notice of audit or when an original notice of tax due is issued, a refund or credit is denied or reduced, or whenever a license or permit is denied, revoked or canceled;
- notify you in writing prior to termination or modification of a payment agreement;
- furnish copies of the agent's audit workpapers and a written narrative explaining the reason(s) for the assessment;
- resolve tax controversies on a fair and equitable basis at the administrative level whenever possible;
- notify you in writing at your last known address at least 60 days prior to publishing your name on a list of delinquent taxpayers for which a tax or judgment lien has been filed; and
- notify you by certified mail 20 days prior to submitting name to the relevant agency for the revocation or denial of professional license, driver's license or motor vehicle registration.

* * * * * * * * * * * * * *

This information merely summarizes your rights as a Kentucky taxpayer and the responsibilities of the Department of Revenue. The Kentucky Taxpayers' Bill of Rights may be found in the Kentucky Revised Statutes (KRS) at Chapter 131.041–131.083. Additional rights and responsibilities are provided for in KRS 131.020, 131.110, 131.170, 131.1817, 131.183, 131.190, 131.500, 131.654, 133.120, 133.130, 134.580 and 134.590.





Electronic Filing

It's fast, it's easy, it's simply the best way to file.....

Free File options

- Many taxpayers are eligible to *e-file* using **free** commercial online tax preparation software.
- Visit www.revenue.ky.gov and click on "Free File for Taxpayers."

It's fast, easy and convenient.

- Faster refund.
- *Direct deposit* and receive your refund even faster. *Direct deposit is available only through e-file.*
- Sign your return electronically and file a completely paperless return.
- Get an electronic acknowledgment that the Department of Revenue has received your return.
- Schedule debit dates for estimate tax payments and pay any additional income tax owed by using direct debit. **Direct debit is not available on paper filed returns.**
- Prepare and file your federal and state returns at the same time.
- File from the comfort of your home 24 hours a day, 7 days a week.

It's accurate and secure.

- Approved software ensures more accurate returns due to edits within the program.
- Department of Revenue computers quickly and automatically process return information.
- IRS/Kentucky *e-file* meets or exceeds all government security standards.
- Over 85% of Kentucky taxpayers chose *e-file* in 2016.