





Registration conditions

- 1. The course fee is for one person plus the currently valid VAT.
- 2. Course registrations are processed in the order of their receipt. After written registration and authorization of a direct debit collection or payment of the course fee on the account mentioned on the back side, you will receive a registration confirmation.
- 3. If the course cannot take place due to failure to achieve the minimum number of participants or other unforeseeable reasons, we reserve the right to cancel the course or, if necessary to postpone to an alternative date. Fees already paid will be refunded, claims for compensation do not exist.
- 4. If a course participant logs off later than 21 days before the course starts, the full course fee will be charged. The course fee will not be refunded. Of course a substitute can be announced for the already paid course fee. Cancellations or announcements of substitutes have to be made in writing.
- 5. We reserve the right to change the course dates, contents and fees.
- 6. Responsible for the organization: TUEGS di Casone Mario Antonio, Via Dante, 22, 58015 Orbetello (GR), Italy.

Curriculum vitae Prof. Giovanni Zucchelli DDS, PhD

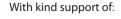
- Doctor in Dentistry
- Professor of Periodontology Bologna University
- PhD in Medical Biotechnology applied to Dentistry
- · Active member of European Academy of Esthetic Dentistry, Italian Society of Periodontology, Italian Society of Osseointegration and European Federation of Periodontology
- Active member of European Federation of Periodontology and the American Academy of Periodontology
- Associate Editor and Member of the Editorial Board of the International Journal of Esthetic Dentistry and member of the Editorial Board of the International Journal of Periodontics and Restorative Dentistry
- Winner of scientific prizes for the research in Periodontology in Italy, USA and Europe
- Author of more than 100 scientific publications in the fields of Periodontology
- Co-author of an atlas textbook on soft tissue plastic surgery (Ed. Martina) and of the chapter "Mucogingival Therapy – Periodontal Plastic Surgery" in the Jan Lindhe textbook "Clinical Periodontology and Implant Dentistry", 5th edition - (Ed. Wiley-Blackwell)
- Author of a book on Mucogingival Esthetic Surgery (Ed. Quintessence)



Mucogingival esthetic surgery

21 - 22 January 2016







stoma hands-on Professional knowledge transfer.

Experience practical knowledge transfer under professional instruction, in colloboration with respected speakers at stoma® or in close cooperation with our dental partners. ,Close-up' testing of the latest, indication-referenced instrumentation and techniques. Our workshops are recognized and well-known, and are evaluated according to the guidelines of the German Organizations - ,BZAeK' (Chamber of Medical Practitioners) – ,DGZMK' (Association for Dental Medicine) and ,KZBV' (Federation of Sickness Fund Associated Medical Practitioners). stoma® enables you to fulfil your advanced training obligations, and you can also collect valuable CPD points at the same time.





Giovanni Zucchelli DDS, PhD

www.stoma.de



Course registration

~					
LO	urs	e c	on	ter	nts

Day 1

Diagnosis and prognosis of root coverage Predetermination of root coverage Combined restorative-periodontal treatment for the esthetic goal

Surgical treatment of single type recession defect

- Coronally advanced flap
- Connective tissue graft harvesting techniques
- Bilaminar techniques

Treatment of cervical abrasion defects associated with gingival recession: selection of the most appropriate treatment approach The use of amelogenins in mucogingival surgery The use of substitutes of the connective tissue graft (mucograft – mucoderm) in mucogingival surgery

Videos of all surgical procedures





Course contents

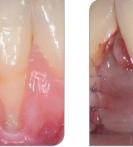
Day 2

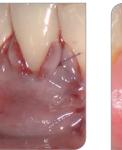
Hands-on (animal model) Trapezoidal and triangular split thickness surgical papilla elevation Coronally advanced flap Disepithelization of the free gingival graft Bilaminar technique

Surgical treatment of multiple recession defect

- Coronally advanced flap
- Bilaminar techniques
- Combined techniques

Videos of all surgical procedures





Speaker:	Prof. Giovanni Zucchelli DDS, PhD	Registration:
Course language:	English	
Course location:	Stoma Education Center Emminger Str. 39 78576 Emmingen-Liptingen, Germany	
Date / Time:	Thursday, 21 January 2016, 9 am till 7 pm Friday, 22 January 2016, 8.30 am till 4 pm (incl. breaks)	
Course fee:	1500 € (plus 19% legal VAT)	Overenizer
Catering:	inclusive	Organizer:
Number of participants:	limited	
CPD points:	17 (according to the guidelines and the	

17 (according to the guidelines and th scoring of BZAeK / DGZMK / KZBV)

Please register at the latest on 18 December 2015 with the course registration form Storz am Mark GmbH Eventmanagement Emminger Str. 39 78576 Emmingen-Liptingen, Germany Phone: +49 (0) 74 65 / 9260-17 Fax: +49 (0) 74 65 / 9260-77 70 e-mail: events@stoma.de TUEGS di Casone Mario Antonio Via Dante, 22 58015 Orbetello (GR), Italy e-mail: info@tuegs.com

Course: Course language: Location:	Mucogingival esthetic surgery English Stoma Education Center			
Location.	Emminger Str. 39 78576 Emmingen-Liptingen, Germany			
Date / Time:	Thursday, 21 January 2016, 9 am till 7 pm Friday, 22 January 2016, 8.30 am till 4 pm (incl. breaks)			
Course fee:	1500 € (plus 19% legal VAT)			
Catering:	inclusive			
Title, Last name:				
Given name:				
ZIP, City:				
Phone:	Fax:			
E-mail:				
I herewith accept the registration conditions (see back side) and registrate bindingly for the course. Please book the course fee by SEPA Direct Debit (SDD) from my account: (Creditor identifier: DE15ZZZ00000040148, Unique Mandate Reference = Your client number)				
IBAN:				
BIC:				
Account holder:				
Date / Signature:				
I herewith accept the registration conditions (see back side) and registrate bindingly for the course. I will remit the course fee within a week. IBAN: DE20 6439 0130 0000 6500 05 / BIC: GENODES1TUT (Please mention your name and course date)				
Data / Cimatura				

Date / Signature: _

Please mention a different billing address if applicable.