FILING OF ATTORNEY RENEWAL FORM AND PAYING FEES ONLINE

INTRODUCTION:

- You must go to the Court's website at <u>www.dcd.uscourts.gov</u>.
- Log into your ECF Account at https://ecf.dcd.uscourts.gov,
- Click on UTILITIES,
- Click MAINTAIN YOUR ADDRESS.
- After updating your information or confirming that it is accurate, complete the attorney renewal form at http://www.dcd.uscourts.gov/dcd/sites/dcd/files/atty-renew-pay.gov_.pdf
- Save as a PDF document on your desktop to be uploaded later.

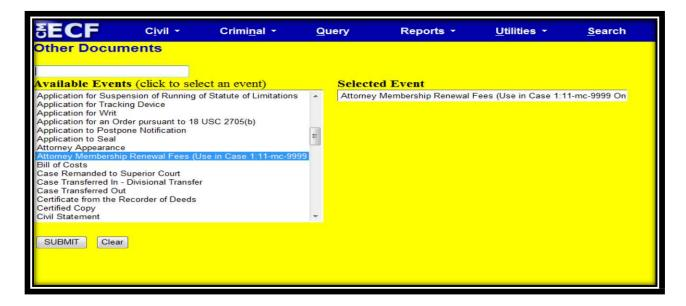
NOTE: If you cannot update your information, email Sherryl_T._Horn@dcd.uscourts.gov. [You must use the ECF Login and Password that was obtained from the Court to pay fees online. ONLY registered ECF Users can renew their fees online with a credit card.]

Please read these instructions thoroughly.

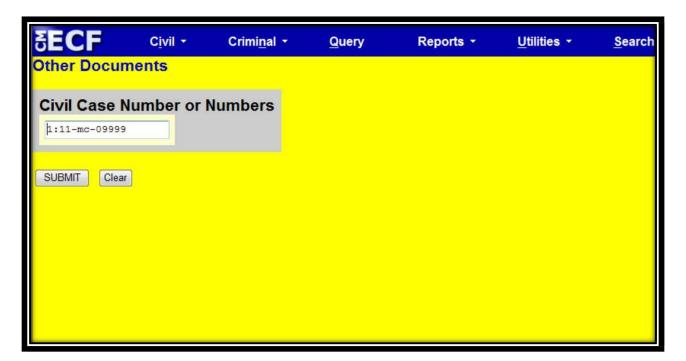
1. Go to Civil on the Blue Menu Bar and click on Other Documents



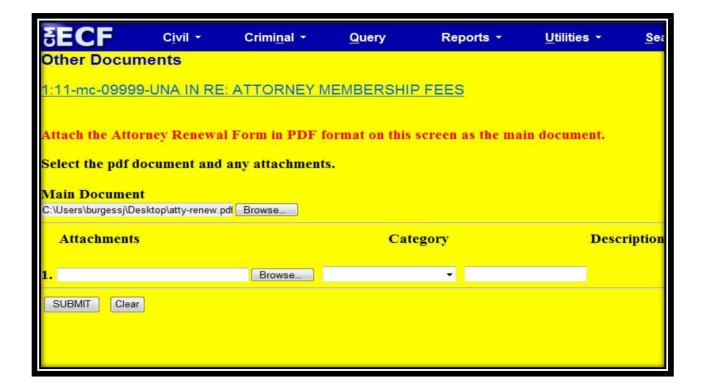
2. Choose the Event Attorney Membership Renewal Fees (Use in Case 11-mc-9999 ONLY)



3. Enter case number 1:11-mc-9999 in the block and click submit.



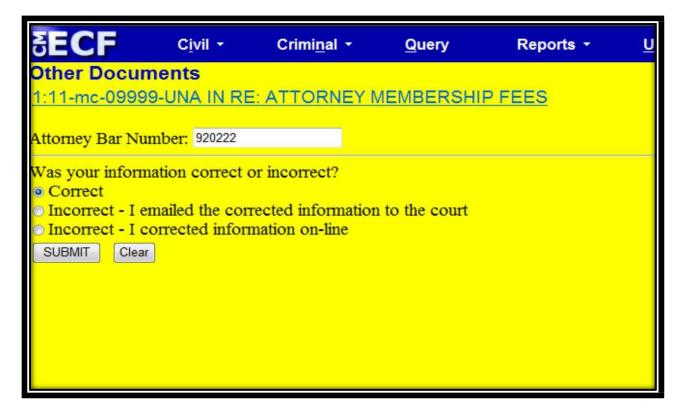
4. After submitting, attach the attorney renewal form in PDF Format as the main document.



5. This screen is a reminder regarding your information and you will be prompted on the next screen to certify that you have done so. Click submit if you have confirmed your information.



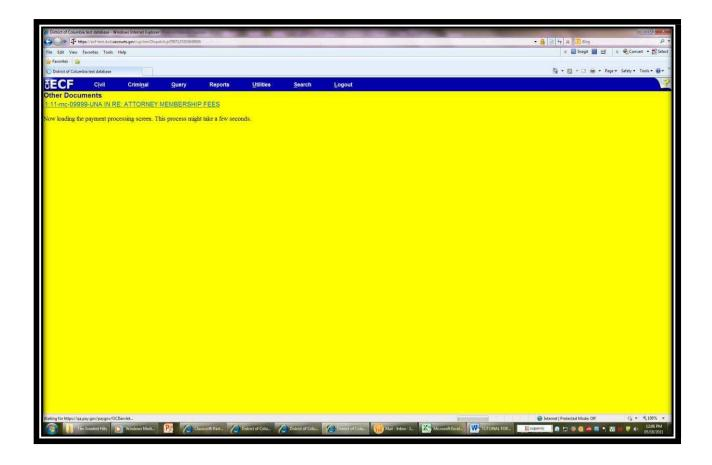
6. Enter your bar number and indicate whether the information was correct or incorrect by choosing the applicable radio button. After you complete the information, click submit.



7. This screen displays the fee amount that you will pay. Click submit.



8. After clicking submit, a short message will appear-"Now loading the payment processing screen." This process may take a few seconds. Please wait until the next screen appears.



9. When the online payment screen is displayed, complete all boxes that have a red asterisk with information related to the filer's name and address. Choose either Option 1or Option 2 for payment.

Click continue with the either ACH Payment or Continue with Plastic Payment after all information has been entered.

This item is payable by Bank Account Debit (ACH) or Plastic Card (ex: VISA, Mastercard, American Express,
<u>Discover)</u> Option 1: Pay Via Bank Account (ACH) <u>About ACH Debit</u>
Required fields are indicated with a red asterisk *
Account Holder Name: atty20
Payment Amount: \$25.00
Account Type: *
Routing Number:
Account Number: *
Confirm Account Number: *
Check Number:
Routing Number Account Number Check Number
•:b ;gL,I;?S:iI•: lg L,:i?I;?:igoInlo :itI
Payment Date: 05/19/2011
Select the "Continue with ACH Payment" button to continue to the next step in the ACH Debit Payment
Process _ Continue with ACH Payment Cancel
Continue with ACH Payment 11 Cancel 1
Note: Please avoid navigating the site using your browser's Back Button - this may lead to incomplete data being transmitted and pages being loaded incorrectly. Please use the links provided whenever possible.
Option 2: Pay Via Plastic Card (PC) (ex: VISA, Mastercard, American Express,
Discover) Required fields are indicated with a red asterisk *
Account Holder Name: atty20
Payment Amount: \$25.00
Billing Address: 333 Constitution Avenue *
Billing Address 2:
City:
State / Province: []
Zip / Postal Code:
Country: [iJnited States "=: E:J
Card Type:
Card Number: * (Card number value should not contam spaces or dashes)
Security Code: Help r.d:ng your *ecu.:tv cocle
Expiration Date: [:: E* / E *
Select the "Continue with Plastic Card Payment" button to continue to the next step in the Plastic Card
Payment Process. Continue with Plastic Card Payment Cancel

10. Review the information on this screen and if there are any mistakes, click "Edit the Information." If you wish to have a confirmation of the transaction, type in the email address in both blocks below. Finally, make sure to check the box authorizing the charges. Once completed, click [Submit Payment] to continue.

Step 2: Authorize Paymen	t	1 2
Payment Summary Edit this inform	nation	
Address Information	Account Information	Payment Information
Account atty20	Card Type: Visa	Payment Amount: \$25.00
Billing 333 Constitution	Card Number: *********1111	Transaction Date 05/17/2011 and Time: 15:07 EDT
Address: Avenue, NW		and Time. 15.07 ED1
Billing		
Address 2:		
City: State /		
Province:		
Zip / Postal		
Code: Country: USA		
Email Confirmation Receipt		
•	upon completion of this transaction, pro	ovide an email address and
Email Address:		
Confirm Email Address:		
CC:		Separate multiple email addresses with a comma
Authorization and Disclosure		
Required fields are indicated wit	th a red asterisk *	
I authorize a charge to my card acc	ount for the above amount in accordan	nce with my card issuer agreement.
Press the "Submit Payment" But	tton only once. Pressing the button mo	re than once could result in multiple
	Submit Payment Cancel	
	e using your browser's Back Button - the ncorrectly. Please use the links provide	

11. If you requested email confirmation, it will be sent from the paygovadmin@mail.qa.twai.gov email address.

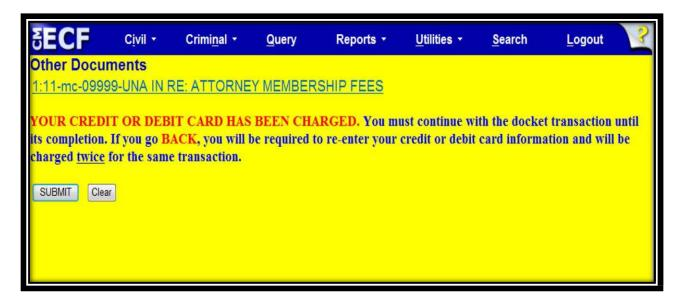
12. The payment may take a few seconds to process and you will be advised of it.



13. Once the request has been processed, the credit card has been charged. The process cannot be aborted at this step. The transaction must be continued until its completion.

NOTE: If the back button is pressed, the user will be required to re-enter the credit card information and be charged twice for the transaction. You will get a warning regarding this transaction on the next screen.

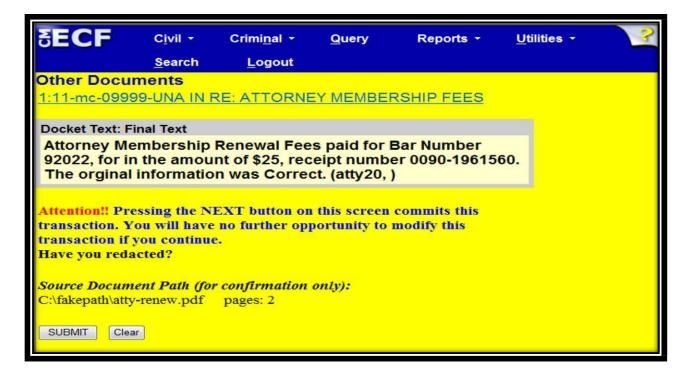
14. After noting the warning and that your card has been charged, click submit.



15. The screen below is a confirmation that you are submitting your fees in the correct case number. If the information is correct, click submit. At this point, your credit card has been charged.



16. This screen commits the transaction and submits your renewal form. Click submit.



17. If you get the screen below, you have successfully renewed your membership and paid your fees. NOTE: If you do not get a receipt number, your fees have not been paid and you MUST contact the court.

