Who Moved My Classroom?

...Education in a Digital World



Sallie Reissman, Director of Distance Learning

The Digital Divide



Adobe ad

Communication prior to 1994

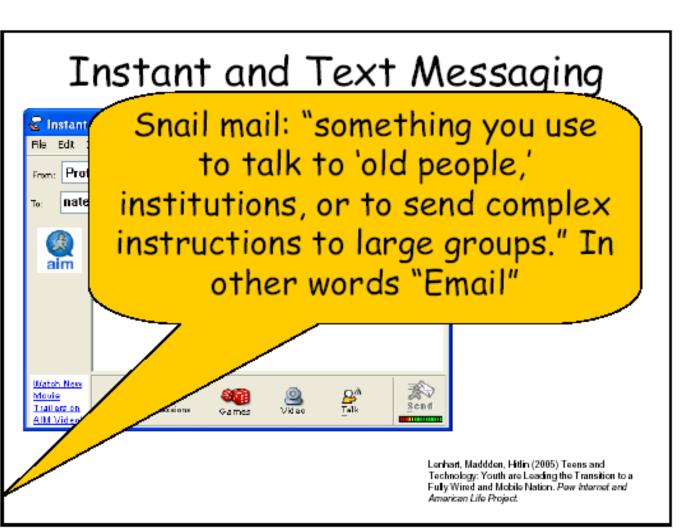
- Phone call
- Memo
- Postal Mail
- F2F Meeting
- Fax




Communication via Internet


- E-mail
- Webinar
- Live Chat
- Texting/ IM
- Blogs, Wikis,
- Google Docs
- Discussion Board











Source: USA Weekend, Jan. 24-26, 2003, p. 14

You Tube Video

A Vision of Students Today

http://www.youtube.com/watch?v=dGCJ46vy R9o

Introducing Wilmington University Online

- Hybrid Format
- Accelerated Hybrid (Fusion Program)
- 100% online courses/programs
 - Business Management
 - Criminal Justice
 - Human Resources
 - Marketing





Benefits and Rationale

- DL fits our Mission
 - Convenience, Flexibility& Relevant



- Adult Learner Focus
 - Working adults
 - Students are looking for DL options

First Semester – Fall 07

- 35 online courses developed /40 offered
- 779 seats, many sections closed quickly
- Courses developed in 4-6 months

Moving Forward...

Graduate Programs for Fall08

0 to 60 Online Courses in a year





A well developed training plan and support system.

Selection, Stipend, Support

M

Е

N

0

Ν

 Provost and Deans select courses/programs for development

 Division Coordinators select faculty

 Certified Instructors receive stipend

COURSE DEVELOPMENT PROCESS

Deans determine courses and Admin AVP schedules for HYB/FUS/DIS course development Coordinators select Faculty to develop or teach an online course Above information is given to DL Department via DL request form Developer is required to attend the following training: Blackboard Getting Started - 3 hours F2F or online DL Orientation for Faculty - 60 min online HOT-Hybrid and Online Teaching - 4 weeks online Agreement (contract) to develop a course is initiated for signatures Instructional Designer contacts course developer Initial meeting is scheduled During initial meeting -Instructional Designer and Developer review: Planning templates Guidebook Ouick Start Shell **Expectations for Course Developers** Establish future benchmark dates-check in, resources CRDV shell is created in Blackboard for Developer Developer and Instructional Designer meet during established benchmarks When course is completed it receives an "under review" status Rubric Revise Approve (developer payment processed)

Recycle

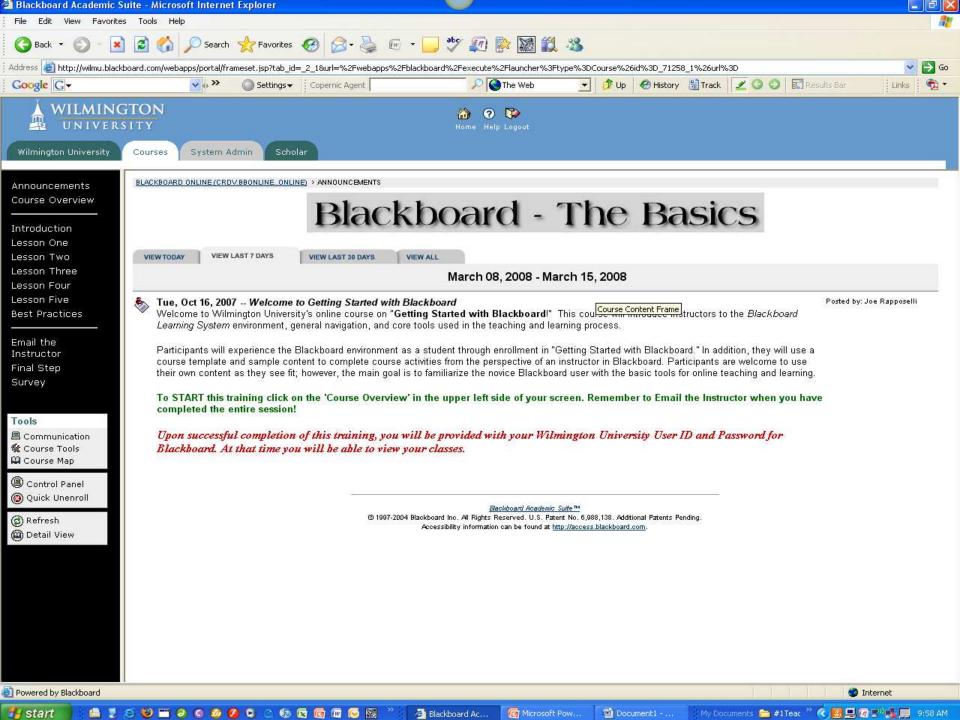
4 Major Pieces of the Plan

Sequential Training Program

Blackboard Development Shell

- Instructional Design Support
- Course Recycling

Plus.... Extensive Support Services





Wilmington University

Courses

System Admin

Scholar

ORIENTATION Support

Announcements

Syllabus <u>Cour</u>se Overview

Introduction Assignments


Discussion Board

Email My Grades

Faculty Contact

Web Resources Library

More Options



🖟 Course Tools

🕮 Course Map

Control Panel

Quick Unenroll

(a) Refresh

🚇 Detail View

DUDRIENTATION FOR FACULTY (DL ORIENTATION FOR FACULTY) > ANNOUNCEMENTS

DL Orientation for Faculty

VIEW TODAY

VIEW LAST 7 DAYS

VIEW LAST 30 DAYS

VIEW ALL

March 08, 2008 - March 15, 2008



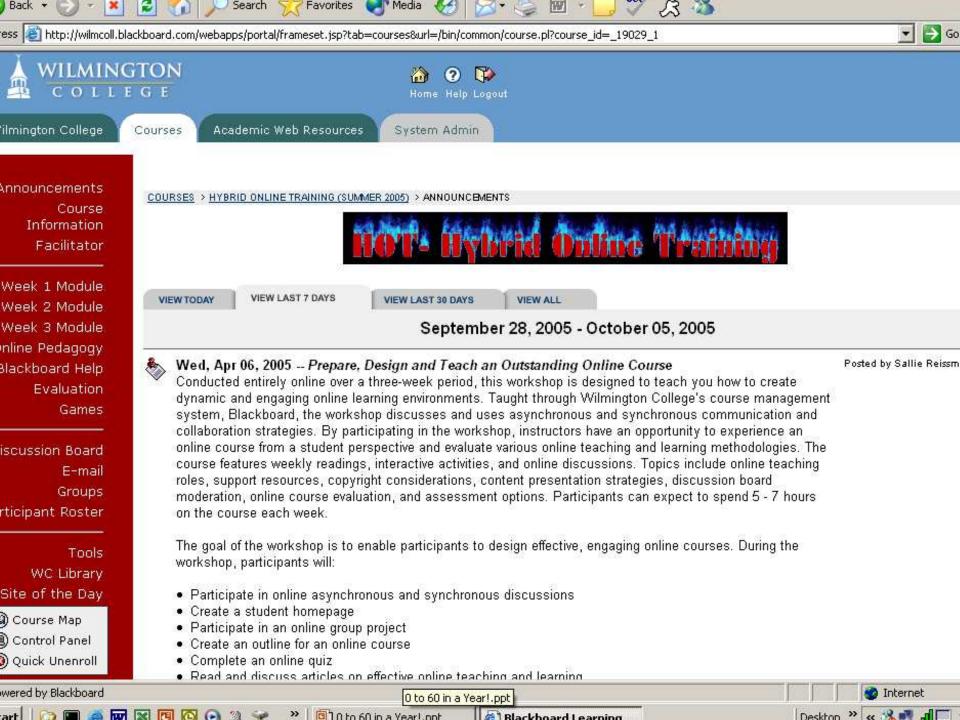
Tue, Jan 01, 2008 -- Distance Learning Orientation for Faculty

Welcomel

This self-paced tutorial is designed for Wilmington University faculty members interested in learning more about teach online environment. It offers a review of current literature in the field through readings on key topics, practical tips and for online teaching, and links to Internet resources for further study. The tutorial is divided into four modules, each of who contain points to pender, an instructional activity, and a short quiz.

In this tutorial, you'll have a chance to explore some of the advantages and disadvantages of teaching in an online envinoted by faculty experienced in online instruction. A variety of resources is presented that should allow you to learn mowhat it's like to teach online, the instructional and technical issues that must be accounted for, and key factors that contistudent success in this new learning environment. Hopefully, you'll be able to form your own opinion about the efficacy instruction and will be familiar with resources and tools that can help you get started in the development of an online cowhether it's a web-enhanced, hybrid, or completely online course.

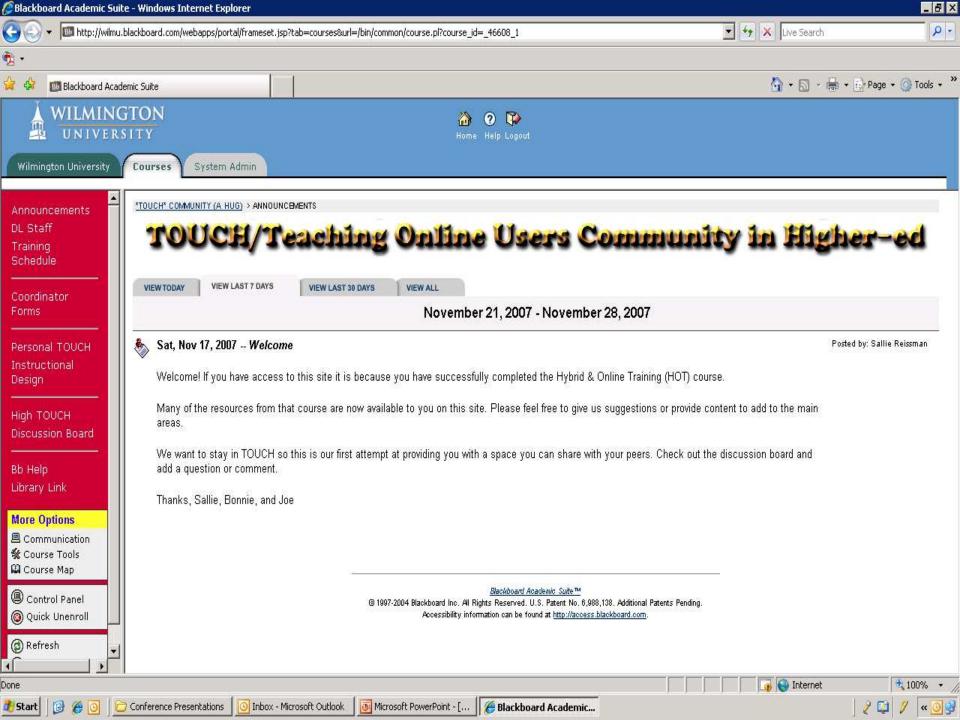
- This orientation should take anywhere between 1 3 hours to complete depending on your conthe Internet and Blackboard.
- This orientation will provide you with relevant information about online teaching requirements, as answer many important questions.



Faculty Support

- DL Support Staff
- Technology Tools
- Online Training
- Course Creation Stipend
- Support Group
- Electronic Resources
- Much more...







Faculty Showcase



Exemplary Online Instruction

Planning Stages....

- Recognition for Exemplary Online Instruction
 - Showcase Courses
 - Banquet with Peers
 - Rewards



"Technology does not run an enterprise, relationships do."

- Patricia Fripp

Tech Tip of the Day

3 for FREE Elluminate V-room



Participant Tip!

Thank You!

Sallie Reissman, Distance Learning Director sallie.a.reissman@wilmu.edu

