#7-3/4 BRM Envelope Template (3-7/8" x 7-1/2")


This template was created to help you accurately construct a #7-3/4 Business Reply Mail Envelope. It consists of 3 layers:

- 1. Instruction Layer (which you are now on).
- 2. Working Layer (where you wil construct your BRM).
- 3. Dimensions Layer (shows you the boundaries for the placement of information).

As shown below, there are **three** areas that must be completed on the Working Layer of your BRM:


- **1** Business Reply Legend: Insert permit number, city, and state where permit is issued.
- **2** The address where BRM is returned.
- **3** Unique 9-digit ZIP+4 barcode assigned by Postal Service.
- 4 FIM C. (Do Not Move.)

For further technical information, please reference QSG 922 and DMM S922.5.



USPS BRM Template #7-3/4 Envelope 3-7/8" x 7-1/2" Instructions Layer

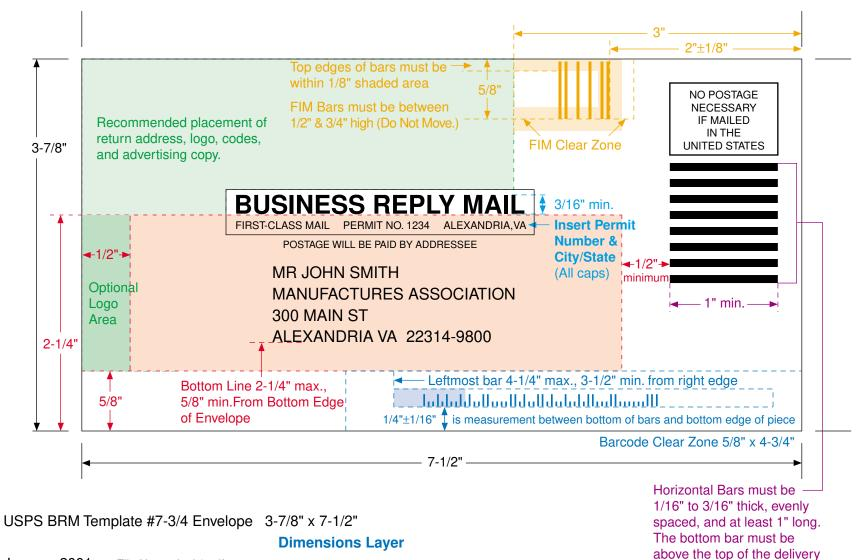
January 2001 File Name: b734.pdf



USPS BRM Template #7-3/4 Envelope 3-7/8" x 7-1/2"

Working Layer

January 2001 File Name: b734.pdf



address line, see S922.5.7.

January 2001 File Name: b734.pdf