

Abraham Maslow (1954) attempted to synthesize a large body of research related to human motivation. Prior to Maslow, researchers generally focused separately on such factors as biology, achievement, or power to explain what energizes, directs, and sustains human behavior. Maslow posited a hierarchy of human needs based on two groupings: deficiency needs and growth needs. Within the deficiency needs, each lower need must be met before moving to the next higher level. Once each of these needs has been satisfied, if at some future time a deficiency is detected, the individual will act to remove the deficiency. The first four levels are:

- 1) Physiological: hunger, thirst, bodily comforts, etc.;
- 2) Safety/security: out of danger;
- 3) Belonginess and Love: affiliate with others, be accepted; and
- 4) Esteem: to achieve, be competent, gain approval and recognition.

According to Maslow, an individual is ready to act upon the growth needs if and only if the deficiency needs are met. Maslow's initial conceptualization included only one growth need--self-actualization. Self-actualized people are characterized by: 1) being problem-focused; 2) incorporating an ongoing freshness of appreciation of life; 3) a concern about personal growth; and 4) the ability to have peak experiences. Maslow later differentiated the growth need of self-actualization, specifically naming two lower-level

growth needs prior to general level of self-actualization (Maslow & Lowery, 1998) and one beyond that level (Maslow, 1971). They are:

- 5) Cognitive: to know, to understand, and explore;
- 6) Aesthetic: symmetry, order, and beauty;
- 7) <u>Self-actualization</u>: to find self-fulfillment and realize one's potential; and
- 8) <u>Self-transcendence</u>: to connect to something beyond the ego or to help others find self-fulfillment and realize their potential.

Maslow's basic position is that as one becomes more <u>self-actualized and self-transcendent</u>, one becomes more wise (develops wisdom) and automatically knows what to do in a wide variety of situations. <u>Daniels</u> (2001) suggests that Maslow's ultimate conclusion that the highest levels of self-actualization are transcendent in their nature may be one of his most important contributions to the study of human behavior and motivation.

Dishes set design

You have been hired to create a set of dishes with a theme. This can be a theme of your choosing (i.e. nature, candy, animals, swirls etc.) but you must consistently use the same theme for your entire set.

The set of dishes must include the following: dinner plate, salad plate, bowel, glass tumbler, knife, fork, and spoon. You will draw each piece out to the correct size and include colors you would actually use in the dish set.

You will also be mounting these dishes and labeling them according to our professional mounting techniques. Have fun! You are not being graded on you ability to draw but neatness does count as part of the grade.

Dishes set design	Dishes set design
Neatness 5 followed directions 4 straight/even edges 4 all pieces included 7 total	Neatness 5 followed directions 4 straight/even edges 4 all pieces included 7 total
Dishes set design	Dishes set design
Neatness 5 followed directions 4 straight/even edges 4 all pieces included 7 total	Neatness 5 followed directions 4 straight/even edges 4 all pieces included 7 total
Dishes set design	Dishes set design
Neatness 5 followed directions 4 straight/even edges 4 all pieces included 7 total	Neatness 5 followed directions 4 straight/even edges 4 all pieces included 7 total
Dishes set design	Dishes set design
Neatness 5 followed directions 4 straight/even edges 4 all pieces included 7 total	Neatness 5 followed directions 4 straight/even edges 4 all pieces included 7 total
Dishes set design	Dishes set design
Neatness 5 followed directions 4 straight/even edges 4 all pieces included 7 total 7	Neatness 5 followed directions 4 straight/even edges 4 all pieces included 7 total

Interior Design Unit One

Housing Needs Notes

FACTORS AFFECTING HOUSING CHOICES

The most influential factors upon housing choices:

- location
- climate
- cost--recommended range for housing is 25-35 % of monthly budget

Other important factors to consider:

- financial
 - o pros and cons buying vs. renting
 - o monthly payment/rent in relationship to percent of income
- environmental
 - o local climate
 - o topography
 - o population density
 - o culture
 - o public service availability
 - o indigenous building materials
 - o social trends

city/county zoning laws often influence:

- multiple- or single-family units
- public transportation
- location of shopping areas
- physical disabilities

mobility

• ability to relocate, frequency and ease of moving

housing choices

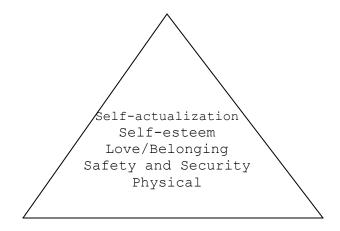
- multi-family dwellings:
 - o duplex
 - o apartments
 - o condos
- single-family home dwellings:

- o prefabricated home
- o track
- o custom
- o mobile home

Interior Design Unit One

Housing Needs Notes

NEEDS THAT SHOULD BE MET BY HOUSING ACCORDING TO MASLOW'S HIERARCHY



LIFE CYCLE STAGES

- Beginning Stage
 - single
 - married couple without children
- Expanding family
 - EARLY: couple with child(ren) up to 30 months old
 - LATE: couple with child(ren) 2 $\frac{1}{2}$ to 6 years old
- Developing family
 - EARLY: couple with child(ren) 6-13 years old
 - LATE: couple with child(ren) 13-20 years old
- Launching Stage
 - EARLY: couple with child(ren) leaving home
 - LATE: couple with child(ren) away from home until couple retires
- Aging Stage
 - Couple from time of retirement until death of both spouses

Logo and Identif	fication Assignment	Name	
- 8		Date	
		Class	
		Class	
	NAME LACT FIDOT I/ DICI	r	
	NAME LAST, FIRST 1/4 INCH		
YOUR LOGO			
HERE			
	T		
			
	<u> </u>		
	T		

Mounting Practice		Mounting Practice	
Neatness ¹ / ₄ edge followed directions straight/even edges total	4 4 4	Neatness ¹ / ₄ edge followed directions straight/even edges total	4 4 4
Mounting Practice		Mounting Practice	
Neatness ¹ / ₄ edge followed directions straight/even edges total	4 4 4	Neatness 1/4 edge followed directions straight/even edges total	4 4 4
Mounting Practice		Mounting Practice	
Neatness ¹ / ₄ edge followed directions straight/even edges total	4 4 4	Neatness 1/4 edge followed directions straight/even edges total	4 4 4
Mounting Practice		Mounting Practice	
Neatness ¹ / ₄ edge followed directions straight/even edges total	4 4 4	Neatness ¹ / ₄ edge followed directions straight/even edges total	4 4 4
Mounting Practice		Mounting Practice	
Neatness ¹ / ₄ edge followed directions straight/even edges total	4 4 4	Neatness 1/4 edge followed directions straight/even edges total	4 4 4

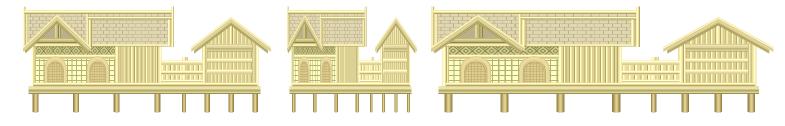
Personal Programming

Your ideas and opinions concerning interior design

1. List five words or phrases that describe

your interior design tastes.

	0										
	0										
	0										
	0										
2.		List	five	needs	that	your	hous	sing	must	mee	t.
	0										
	0								Ni I		
	0										
	0										
	0										
_											
				items		_	have	alwa	ays c	dream	ied
0	f :	havin	gin	your h	ouse.	,					
	0							4			
	0							\geq			
	0										
	0										
	0										
											1



Points of Housing

- 1. Score one point for each person living in your home.
- 2. Score one point for each pet living at your residence.
- 3. Score a point if you walk to school.
- 4. Score one point if your grandparents live in the same house that you do.
- 5. Score one point for each type of housing that you can list.
- 6. Score five points if you have ever attended a city council meeting where zoning was discussed.
- 7. Score five points if you have read an article dealing with improving the safety of your home.
- 8. Score ten points if you have a fire extinguisher in your home.
- 9. Score five points for each person in your house that must commute more than five miles to work.
- 10. Score ten points if you know your address.

Total Points



Presentation material

Use book also

When working with clients, it is important that we portray ourselves and our work in a professional manner. The things listed below are key points to becoming excellent presenters and being able to show our ideas neatly so that they are appealing to the eye. Remember: this is how you are able to get a job; if it is not presented well, someone else will get hired.

- 1. straight edges
- 2. no glue or other attachment materials showing
- 3. keep it straight
- 4. mount on black, white or another neutral color
- 5. when mounting, our background paper should be ½ inch around all edges
- 6. always use the materials intended for the project
- 7. keep it simple
- 8. use printing or typed lettering
- 9. NO SCRAPBOOKING

Presentation methods:

- 1. Presentation drawings
- 2. exterior perspectives
- 3. interior perspectives
- 4. presentation floor plans
- 5. presentation elevations
- 6. presentation plot plans
- 7. presentation landscape plans
- 8. presentation sections
- 9. renderings
- 10. presentation boards
- 11. models
- 12. slide presentations

Professionalism and Presentations

When working with clients, it is important that we portray ourselves and our work in a professional manner. The things listed below are key points to becoming excellent presenters and being able to show our ideas neatly so that they are appealing to the eye. Remember: this is how you are able to get a job; if it is not presented well, someone else will get hired.

1	
2	
3	
4	
5	
6	
7	
8.	
9.	
Dracantat	tion methods and explanations:
riesemai	non methods and explanations.
1	
1	
2	
3	
3	
3	
3 4	
3 4	

5
6
 7
8
9
10.
11.
12.

Structural vs. decorative	Structural vs. decorative
Neatness 4 1/4 edge 4 followed directions 4 straight/even edges 4 pictures correct 4 total	Neatness4 1/4 edge 4 followed directions 4 straight/even edges 4 pictures correct 4 total
Structural vs. decorative	Structural vs. decorative
Neatness4 1/4 edge 4 followed directions 4 straight/even edges 4 pictures correct 4 total	Neatness4 1/4 edge 4 followed directions 4 straight/even edges 4 pictures correct 4 total
Structural vs. decorative	Structural vs. decorative
Neatness4 1/4 edge4 followed directions4 straight/even edges4 pictures correct4 total	Neatness4 1/4 edge4 followed directions4 straight/even edges4 pictures correct4 total
Structural vs. decorative	Structural vs. decorative
Neatness4 1/4 edge 4 followed directions 4 straight/even edges 4 pictures correct 4 total	Neatness4 1/4 edge 4 followed directions 4 straight/even edges 4 pictures correct 4 total

1. We discussed professional presentation techniques in class. What are four things you should do to make presentations look professional? (4 pts)

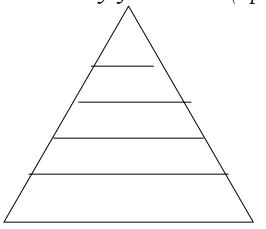
a. _____

c. ____

d. _____

2. Write the ABC's using block lettering below. (3 pts)

3. Fill in Maslow's Hierarchy of needs below. (5 pts)



4. Briefly explain how our housing needs change throughout the lifecycle. (1 pt)

5. Circle the things below that we should consider when determining a place to live. (3 pts)

Size of community

Climate

Job opportunities

Shopping

Cultural Climate

animal rights

- 6. True or False Most design today is actually a redesign or an improvement on an existing design. (1 point)
- 7. Explain the term "form follows function." (1 point)

	Match the following ten	1. a tall cupboard with doors (wardrobe)
	0	2. an integral part of the structure itself.
		3. round or oval top held up by a pillar or pedestal
		4. Involves the application of color, line, texture
		5. a bed with a fabric roof
9.	What are the four facto	ers that influence design? (4 points)
	a. Function, style, des	ign, and idea
	b. Style, materials, str	uctural and safety
	c. Function, ideas, tec	hnology and decorative
	d. Style, technology, fi	unction and materials
10	0.List two of the four typ	ves of decorative design and explain each one briefly. (4 pts)
	а б	
12	<i>6.</i>	re from homeowners below. (2 points)
12	b 2.List two pieces of advic	
12	b 2.List two pieces of advic	re from homeowners below. (2 points)
12	b 2.List two pieces of advic	re from homeowners below. (2 points)
	b 2.List two pieces of advic a b	re from homeowners below. (2 points)
	b 2.List two pieces of advic a b	re from homeowners below. (2 points)
	b 2.List two pieces of advic a b	re from homeowners below. (2 points)
	b 2.List two pieces of advic a b	re from homeowners below. (2 points)

Extra credit

1. Define Design

Interior Design

Unit 1 Vocabulary

- 1. professionalism
- 2. presentation
- 3. presentation drawings
- 4. exterior perspectives
- 5. interior perspectives
- 6. floor plans
- 7. elevations
- 8. plot plans
- 9. landscape plans
- 10. renderings
- 11. presentation boards
- 12. models
- 13. slide presentations
- 14. block lettering
- 15. Maslow's hierarchy of needs
- 16. grand piano
- 17. upright piano
- 18. chest
- 19. ottoman
- 20. arm chair
- 21. chaise lounge
- 22. side chair
- 23. wing chair
- 24. camel back sofa
- 25. Lawson sofa
- 26. tuxedo sofa
- 27. canopy bed
- 28. four-poster bed
- 29. desk
- 30. secretary
- 31. armoire
- 32. buffet
- 33. chest of drawers (lowboy)
- 34. highboy
- 35. hutch
- 36. coffee table
- 37. end table
- 38. gateleg table
- 39. nesting tables
- 40. pedestal tables
- 41. sofa table
- 42. design

- 43. function
- 44. materials
- 45. technology
- 46. style
- 47. structural design
- 48. decorative design
- 49. naturalistic
- 50. stylized
- 51. abstract
- 52. geometric

What is Interior Design?

Who are we designing for?