BIDDING INSTRUCTIONS FOR SEALED BIDS



Sealed bids will be accepted at the Grand River Dam Authority Administrative Headquarters located at 226 West Dwain Willis Avenue, Vinita, Oklahoma. Bids received after the bid opening time and date will not be opened or considered.

RFQ or RFP Number: 18722

Bid Opening Time & Date: 06/03/2015 10:00 AM CT

Description: Switches

Contracting & Acquisitions Agent: Sammie Prince

Bids must be enclosed in a sealed envelope or package and addressed as follows:

PURCHASING UNIT SEALED BID # 18722 GRAND RIVER DAM AUTHORITY 226 WEST DWAIN WILLIS AVE VINITA, OK 74301

Express Mail/Overnight packages must also be addressed as above.

Bids not addressed as instructed above negate the confidentiality of the sealed bid and, therefore, will be rejected and returned to the bidder without being considered.

All bids responses shall be typewritten or handwritten in ink, and any corrections to bids shall be initialed in ink. Bids and proposals submitted in pencil will not be accepted.

All bids and proposals shall include an original signature of the bidder and shall be accompanied by a properly executed non-collusion affidavit with original signatures and notary seal.

Bid responses are to include payment terms and delivery information. Bids and proposals shall be quoted FOB: Destination/Freight Allowed unless stated otherwise within the Request for Quote. All packaging, handling, shipping and delivery charges shall be included in the unit price quoted for each line item. No exceptions will be granted unless approved by the guidelines of the Chief Financial Officer or designee.

Fax or e-mail responses will not be accepted for this requirement.

Bidders opting to decline the bid offering are requested to submit a response with a brief explanation.

Grand River Dam Authority is an agency of the State of Oklahoma, fully supported by customer revenues instead of taxes.

Administrative Headquarters • 226 West Dwain Willis Avenue • Vinita, Oklahoma 74301 • Phone: 918-256-5545 • Fax: 918-256-1051



REQUEST FOR QUOTE # 18722

RFQ #	18722 ENG	Quotation Due By: Bid Due Time:	06/03/20		REPLY TO):	
VENDO			10:00:00	99999.00		a E. Prince	
		VI	ENDOR #:	99999.00		SING DEPARTMENT	
						ver Dam Authority	
					PO BOX 4	WAIN WILLIS AVE	
ADDRE	SS 1:				VINITA O		
ADDRE	SS 2:				VIIVIIAO	K 7 + 301	
		STATE:			PHONE:	918-256-0638	
E	MAIL:				FAX:	918-256-1051	
	HONE:	FAX:			EMAIL:	sprince@grda.com	
NOTE:	June 3, 2015 the bid open	ing time.	ed by 10:00) a.m. Centr	al Time so	it can be recorded as received prior to	
	sheet. List	e envelope for each bid must be mar the sealed bid #, closing date and tin ur 9x12 manila envelope, including or	ne, and Att	ention: S Pi	rince Centr	al Purchasing all in the lower left	
	3.A complete	3.A completed non-collusion affidavit is required and must be submitted with your bid.					
	4. This RFQ form must be signed by an authorized representative of your company in the space provided in the lower right hand corner of this form. Please stamp or list the name of your company in the upper left portion of the form under Quotation Dept.						
	5. The award to the successful bidder will be based on the lowest and best bid received that meets the specifications listed below and the requirements herein. Preference may be given to E-pay vendors if analysis estimates that such appears to result in a lower cost to GRDA.						
	6. The brand names, model(s), part number(s) provided herein are for comparable quality and identification purposes only and equivalent bids may be submitted.						
	Bidders should list the cost to provide these units by						
	1) INSERT D	OATE, and					
	2) by the bid	dders optimum delivery date.					
	Bidders should specify their optimum delivery date in their bid response.						
	***** Rea	d the General Bidding Instructions att	ached to t	his RFQ for f	urther insti	ructions.****	
	GRDA Visa P	Payment					
	supplier afte	des a Visa payment program which in r award of contract. Notification of p ceivable contact by e-mail remittance	ayments a	•		account number assigned to the armation are issued to your designated	
	learn more a	nay be shown during the evaluation pabout the benefits of the Visa paymen L into your browser: www.bankofame	it program,	, and to obta	in answers	ccept the Visa payment of invoices. To to FAQ, click or copy and paste the	
	Will accept p	payment by Visa: Yes No	(check on	e)			
	Visa accenta	ince signature:					



REQUEST FOR QUOTE # 18722

	Designated Accounts Receivable Contact for Visa remi	ittance advices	::			
	Name:					
	Phone:					
	Email:					
LINE ITEM	DESCRIPTION	NUMBER OF UNITS	UNIT OF MEASURE	UNIT PRICE	LINE COST	LEAD TIME
1	Switch: 69 Kv, 1200A, Center Break, Swing Handle Vertical Mount, See Per Attached Specifications	11.0	EACH			
	1.Unit Price for delivery by September 1, 2015					
	Line Cost for delivery by September 1, 2015					
	2.Unit Price for delivery by the bidders optimum date					
	Line Cost for delivery by the bidders optimum date.					
	Bidders optimum delivery date GRDA Item # 042-1414-002-001					
2	Switch: Vertical Break, 69 kV 1200A, Swing Handle, High Bus, Horizontal Mount , See Per Attached Specifications	5.0	EACH			
	1.Unit Price for delivery by September 1, 2015					
	Line Cost for delivery by September 1, 2015					
	2.Unit Price for delivery by the bidders optimum date					
	Line Cost for delivery by the bidders optimum date.					
	Bidders optimum delivery date GRDA Item # 042-1390-001-001					
charges	All prices must be quoted FOB: Destination. All freight to delivery point must be included in the unit price for each line item. All packaging, handling, delivery and	PAYMENT 1	ERMS:			
any other surcharges must also be included in the price quoted for each line item.			PIRATION DA	TE:		
		QUOTATIO	N NUMBER:			
		QUOTED B	Y (please prin	nt):		



REQUEST FOR QUOTE # 18722

		COMPANY NAME:	
SHIP TO:	Grand River Dam Authority TRANSMISSION & ENGINEERING HDQTRS 635 HWY 69A	SIGNATURE:	
		DATE OF QUOTE:	
	PO Box 1128 PRYOR OK 74362		

THIS IS NOT AN ORDER. We would be pleased to receive your quotation for furnishing the above. This form must be completed **in full** (including signature) and returned by the due date above. You may attach additional pages if necessary. If attached, the Non-Collusion form must be completed and returned with your quotation. NO PARTIAL SHIPMENTS OR PARTIAL PAYMENTS WILL BE ALLOWED WITHOUT PRIOR APPROVAL.

All articles purchased hereunder shall be in accordance with the Bidding Procedures and General Terms & Conditions contained on the attached sheets.



NON-COLLUSION AFFIDAVIT

RFQ / RFP #	

A Non-Collusion Affidavit shall be included with any competitive bid or contract submitted for goods or services exceeding \$50,000.00, or for any competitive bid or contract submitted for the purpose of repairs and improvements to GRDA facilities exceeding \$5,000.00.

m	JOV	ements to GRDA facilities exceeding \$5,000	0.00.				
A.	For	For purposes of competitive bid or contract, being of lawful age and first duly sworn on oath, I certify:					
	1.	I am the duly authorized agent of	,				
		the bidder submitting the competitive bid which is attached to this statement, for the purpose of certif facts pertaining to the existence of collusion among bidders and between bidders and state offi employees, as well as facts pertaining to the giving or offering of things of value to government persecutor for special consideration in the letting of any contract pursuant to said bid;					
	2.		nces surrounding the making of the bid to which this statement is ectly involved in the proceedings leading to the submission of such				
	3.	3. Neither the bidder, nor contractor, nor anyone subject to the bidder's or contractor's direction or obeen a party:					
		 a. to any collusion among bidders in restraint of freedom of competition by agreement to bid at a fixed price of to refrain from bidding, b. to any collusion with any state official or employee as to quantity, quality or price in the prospective contract or as to any other terms of such prospective contract, nor c. in any discussions between bidders and any state official concerning exchange of money or other thing of value for special consideration in the letting of a contract, nor, whether competitively bid or not, has paid given or donated or agreed to pay, give or donate to any officer or employee of the State of Oklahoma any money or other thing of value, either directly or indirectly, in procuring this contract herein. 					
B.	 The contractor further certifies that no person who has been involved in any manner in the development of contract while employed by the State of Oklahoma shall be employed to fulfill any of the services provided for said contract. 						
C. If any contract pursuant to this bid is for profes is a written proposal, report or study, the cont agency or any other state agency with a fina proposed contract.		written proposal, report or study, the contracted or any other state agency with a final part of the contracted or any other state agency with a final part of the contracted or any other state agency with a final part of the contracted or any other state agency with a final part of the contracted or any other state agency with a final part of the contracted or any other states are also becomes a contracted or any other states agency with a final part of the contracted or a state of the contracted or any other states agency with a final part of the contracted or any other states agency with a final part of the contracted or any other states agency with a final part of the contracted or any other states agency with a final part of the contracted or any other states agency with a final part of the contracted or any other states agency with a final part of the contracted or any other states agency with a final part of the contracted or any other states agency with a final part of the contracted or any other states agency with a final part of the contracted or any other states agency with a final part of the contracted or any other states agency with a final part of the contracted or any other states agency or any other s	ctor further	certifies that (s)	ne has not previously provided the state		
		Authorized Signature			Certified this Date		
		Printed Name			Title		
Sta	te of		-	County of			
Subscribed and sworn to me this		day of		, 20			
Note	ary Pu	blic Signature		Notary Seal:			
	-	nission expires:					
-		nission number:	•				
,			_				

GENERAL BIDDING INSTRUCTIONS FOR SEALED BIDS



- 1. Bids shall be opened by the Purchasing Unit at the Grand River Dam Authority (hereinafter referred to as "GRDA" or "the Authority") Administrative Headquarters, 226 West Dwain Willis Avenue, Vinita, Oklahoma 74301 on the date (and time, if applicable) shown on the attached RFQ or RFP form. Bids shall be in conformity with these and any additional instructions to bidders and shall be submitted on GRDA's form. The RFQ (Request for Quote) or RFP (Request for Proposal) form must be completed in full and signed by the bidder. If your bid response necessitates additional space, you may attach additional pages; however, the RFQ or RFP form shall be completed, signed and reference the additional pages. All bid responses shall be typewritten or handwritten in ink, and any corrections to bids shall be initialed in ink. Quotations or proposals submitted in pencil shall not be accepted.
- 2. Sealed bids shall be submitted to the GRDA Purchasing Unit in a properly marked envelope or package, and shall be sealed. The name and address of the bidder shall be printed on the exterior of the envelope or package. The RFQ or RFP number and bid opening date shall be referenced on the face of the sealed envelope or package. Unmarked bids shall be rejected and returned to the bidder. Neither fax nor e-mail submissions shall be accepted for sealed bid requirements, as they negate the confidentiality of the bid. Any bid received via fax or e-mail for a sealed bid requirement shall be rejected and returned to the bidder. Bid opening time extensions shall not be granted. Bids received after the opening time and date shall not be considered. This is a formal bidding procedure with all bid packets recorded upon receipt and held unopened under lock until the bid opening at the time, date and location listed on the RFQ or RFP. At public bid openings, a short description of the item and the bid price will be read. The information shall be recorded on a bid tabulation to be used during the subsequent bid evaluation. Interested bidders may make an appointment to review quotations after an evaluation, recommendation and bid award has been made.
- 3. Non-Collusion Certificate: RFQs or RFPs anticipated to exceed a total amount of \$5,000 shall be accompanied by a Non-Collusion Certificate. This certificate shall be completed by the bidder and include an original signature in ink of an authorized company representative (preferably the bidder) with full knowledge and acceptance of the bid proposal. The Non-Collusion Certificate with original signature shall be mailed with the bid response to the attention of the Contracting & Acquisitions Agent listed on the RFQ or RFP. Purchase orders in excess of \$5,000 will not be released to the successful bidder without receipt of a properly signed certificate for the bid.
- 4. In the event the unit price and line total extension do not agree, the unit price shall be considered the quoted price accepted for evaluation.
- 5. **Freight Terms:** All prices shall be quoted FOB: Destination/Freight Allowed. All packaging, handling, shipping and delivery charges shall be included in the unit price quoted for each line item. No exceptions shall be granted unless approved by the guidelines of the GRDA Chief Financial Officer or designee.
- 6. **Other Surcharges:** Any additional surcharges (such as HazMat charges, fuel surcharges, set-up fees, etc.) shall be included in the unit price quoted for each line item. All additional charges are considered a part of the cost of the goods, and bids shall be evaluated to include these additional charges.
- Tax-Exempt Status: GRDA is an agency of the state of Oklahoma and is specifically exempt from the payment of sales tax by Oklahoma state statute, Title 68 O.S.A. § 1356 (10). An excerpt from the statute shall be furnished upon request.
- 8. Questions arising during the bidding process should be submitted in writing to the Contracting & Acquisitions Agent named on the RFQ or RFP. The GRDA Contracting & Acquisitions Agent shall coordinate a reply from the end user to ensure that all potential bidders are provided the same information. Under no circumstances shall a bidder discuss pricing with any GRDA employee prior to the bid opening.
- 9. All bids submitted shall be subject to GRDA's Purchasing Policy and Procedures, General Terms and Conditions, the bidding instructions and specifications, the Oklahoma Open Records Act, other statutory regulations as applicable, and any other terms and conditions listed or attached herein all of which are made part of this Request for Quote or Request for Proposal.
- 10. GRDA reserves the right to reject any and all bids, and to contract as the best interests of the Authority may require. GRDA reserves the right to reject any bids that do not comply with the requirements and specifications of the Request for Quote or Request for Proposal. All bid responses become the property of GRDA and are subject to the Oklahoma Open Records Act. GRDA shall endeavor to protect technical information designated by the bidder as proprietary information; however, only technical information (i.e., "trade secrets") may be considered proprietary pricing and other non-technical aspects of the quote shall be considered non-proprietary.
- 11. "Sole Brand" or "No Sub" Items: Items with a "Sole Brand" or "No Sub" designation in the description shall be furnished as the specified manufacturer and model/part number. No exception may be taken to the specification, and no alternate shall be accepted. In those cases where a manufacturer has discontinued the specified model/part number, the bidder shall indicate so on the RFQ. If a replacement item is available, the new model/part number shall be indicated on the RFQ form and the price quoted. It shall also be noted whether the replacement item is a direct replacement for the obsolete part number originally requested. If not, or if the specifications differ in any way, the bidder shall explain in detail, and corresponding drawings or descriptive literature shall be included with the quote.

GENERAL BIDDING INSTRUCTIONS FOR SEALED BIDS



- 12. Approved Equivalents: Unless an item is designated as a "Sole Brand" or "No Sub" item, any manufacturer's name, brand name, information and/or catalog number listed in a specification is for informational or cross-reference purposes and is not intended to limit competition. Bidders may offer any brand/manufacturer for which they are an authorized representative, provided it meets or exceeds the specification of the listed item. However, if quoting an equivalent product, bidders shall indicate on the RFQ form the manufacturer's name and part number. Bidder shall also submit any drawings, descriptive literature and specifications for evaluation purposes. Reference to literature submitted with a previous bid shall not satisfy this provision. The bidder shall also provide written confirmation that the proposed equivalent will meet the requested specifications and is not considered an exception. Bids which do not comply with these requirements may be rejected. GRDA warehouses are not permitted to accept any item with a part number differing from that quoted by the bidder. Bids lacking any written indication of intent to furnish an alternate brand, model or part number shall be considered to be in complete compliance with the specifications as listed on the RFQ.
- 13. Insurance Certificates: Any service to be performed that requires the vendor's employee, vehicle or equipment to be on any GRDA property must be covered by minimum insurance requirements. The workscope to be performed for the Authority shall be evaluated and the minimum insurance requirements shall be provided to prospective bidders with the RFQ or RFP. Evidence of insurance coverage shall be furnished in the form of a Certificate of Insurance, and shall be submitted with the bid response. Bidders shall disclose any subcontractors to be used, and the Authority shall consider the supplier as the single point of contact. The supplier shall assume responsibility for the performance of the subcontractor. Policies shall remain current for the duration of the requested service period, and GRDA shall be notified of any cancellation or revision to policies. Purchase Orders shall not be released to the successful bidder without a current Certificate of Insurance naming GRDA as certificate holder on file. A Memorandum of Insurance shall not be acceptable for this requirement.
- 14. **MSDS:** Material Safety Data Sheets shall be furnished to GRDA's Safety Department at the address noted on the PO prior to delivery of items.
- 15. **Purchase Orders** shall be awarded to the "lowest and best" or "best value" bidder. Line items may be split into multiple orders, taking low items from each respective bidder, or orders may be awarded on an "all or none" basis, whichever is in the best interests of the Authority. Award decisions are further subject to consideration of any additional terms and conditions contained in the bid proposal. Vendor protests must be submitted in writing to the Central Purchasing Unit of GRDA within thirty-six (36) hours of award of Contract or Purchase Order.
- 16. Successful vendor shall deliver the merchandise or perform the service as quoted. Substitutions or changes without prior approval of the GRDA Contracting & Acquisitions Agent shall be rejected and returned at the vendor's expense.
- 17. **Bidder Responsibilities:** Bidders are to transact all phases of the purchasing function directly with the GRDA Contracting & Acquisitions Agent. Bidders are to conduct all written and verbal communication with the Authority through the GRDA Contracting & Acquisitions Agent. Bidders are to conduct negotiations ethically, without attempts to influence through offers of valuable personal gifts or entertainment. Bidders are to make available as requested any technical information which might be of benefit in the bid evaluation.
- 18. **Supplier List:** The Finance Department maintains a current listing of suppliers with a cross-reference as to products and services offered. Suppliers may have their names added to the list by submitting a completed Vendor Registration/Payee Application, and shall notify the Authority of any update information. If a supplier fails to respond to bid requests after four appropriate solicitations, that supplier may be removed from the active list. Suppliers who do not meet quoted shipping dates or lead times, supply products or services of poor quality, substitute items of unequal quality, continually over-ship or under-ship items, or do not invoice properly may be placed under suspension or disqualified from the active supplier list. Suppliers may voluntarily request to be removed from the supplier database.
- 19. **Service Contracts:** By submitting a bid for services, the bidder certifies that they, and any proposed subcontractors, are in compliance with 25 O.S. §1313 and participate in the Status Verification System. The Status Verification System is defined in 25 O.S. §1312 and includes, but is not limited to, the free Employment Verification Program (E-Verify) available at www.dhs.gov/E-Verify. This shall remain in effect through the entire term, including all renewal periods, of the contract. The State may request verification of compliance for any contractor or subcontractor. Should the State suspect or find the contractor or any of its subcontractors are not in compliance, the State may pursue any and all remedies allowed by law, including, but not limited to: suspension of work, termination of the contract for default, and suspension or debarment of the contractor. All costs necessary to verify compliance are the responsibility of the contractor.

GENERAL TERMS AND CONDITIONS



Any contract or order issued by the Grand River Dam Authority (hereinafter referred to as GRDA) is expressly conditioned upon Seller's assent to these terms and conditions, unless otherwise agreed in writing. Any order issued or filled by Seller shall be deemed to constitute Seller's assent to these terms and conditions. Any additional or different terms submitted by the Seller are hereby expressly objected to by GRDA unless expressly agreed to in writing by GRDA.

- 1. Mail or deliver all invoices or correspondence pertaining to the payment of this Purchase Order to: Accounts Payable Department, Grand River Dam Authority, P.O. Box 409, 226 West Dwain Willis Avenue, Vinita, Oklahoma 74301. Seller shall submit invoices, with one copy detailing each item with unit prices, with the top copy being distinguishable as an original, accompanied by one copy of complete shipping papers. If shipment is not made by routing instructions as specified on the face of this Purchase Order, GRDA reserves the right to deduct any excess transportation charges resulting therefrom. Copy of original freight bill must be supplied for payment. Time, in connection with any discount offered, will be computed from date of delivery of items, or from date the correct invoice is received in Vinita, Oklahoma, whichever period of time is the later date. No Oklahoma State Sales or Use Tax shall be included in payment of this Purchase Order.
- 2. All articles, materials, equipment and supplies (hereinafter referred to as "items") covered by this Purchase Order, unless otherwise specified, are purchased subject to inspection before and during manufacture and upon arrival at destination. GRDA reserves the right to return for full credit and/or refund, at Seller's sole risks and expense, including all transportation and storage charges, all items found defective or furnished contrary to instructions and/or specifications contained herein.
- 3. In case of default by Seller, GRDA may procure the items or services from other sources and hold Seller responsible for any excess cost occasioned thereby; provided, that if necessity requires the use of items not conforming to specifications, they may be accepted, and payment made at a proper reduction in price. Notwithstanding anything herein to the contrary, GRDA reserves the right to terminate this Purchase Order for its convenience. In the event of such termination, GRDA shall pay and Seller shall accept the reasonable value of all work performed and items delivered by Seller up through the effective date of such termination.
- 4. Seller warrants that all items covered by this Purchase Order will conform to the specifications, drawings, samples or other description furnished by GRDA, or any revisions thereof, and any items purchased pursuant to this Purchase Order shall be subject to all warranties expressed or implied by law, and will be merchantable of good material and fit and sufficient for the purpose intended, and shall satisfy any performance guarantee requirements as specified herein by GRDA. In the event the items and/or services purchased hereunder do not meet the warranty specified hereinabove, Seller shall promptly repair or replace any defective item at its expense, or re-perform any necessary services, and shall hold GRDA harmless from any and all costs and expenses incurred due to said defective item or performance of services, including the cost for removing any part or product to be repaired or replaced, as well as transportation and installation charges in connection with the repair, replacement or servicing of any parts or equipment. Seller further agrees that the manufacturer's warranties and guaranties of the items purchased hereunder extended to Seller shall extend to GRDA.
- 5. Seller shall indemnify and hold GRDA harmless from and against any and all loss, costs or expenses arising out of any liens or claims in any way related to the items or services furnished hereunder. Seller shall likewise indemnify and hold GRDA harmless from any patent, trademark or copyright infringement, except items supplied in accordance with design originating with GRDA. Seller shall be an independent contractor. Seller shall protect, defend, indemnify and hold GRDA harmless from any damage or injury to any persons, including Seller's employees or property, and from any claim, demand, action, cost or expense arising out of the activities hereunder as a result of Seller's negligent or intentional wrongful acts. In no event shall Seller's liability be limited under this Purchase Order for the negligent or intentional wrongful acts of the Seller.
- 6. Seller shall, before any items are shipped and/or any services are commenced, provide GRDA with certificates evidencing that the following minimum insurance will remain in force until Seller's obligations are completed: (a) Workmen's Compensation Insurance, including Employer's Liability Insurance, in accordance with the laws of the state in which Seller may be required to pay compensation; and (b) Public Liability Insurance with an individual limit of not less than \$100,000 and a total for any one accident of not less than \$300,000, unless otherwise specified herein.
- 7. This Purchase Order (including Seller's right to receive payments hereunder) shall not be assigned or subcontracted in whole or in part without GRDA's prior written consent. No assignment hereof shall relieve this assignor of its obligations hereunder.
- 8. Service Contracts: By submitting a bid for services, the Bidder certifies that they, and any proposed Subcontractors, are in compliance with 25 O.S. §1313 and participate in the Status Verification System. The Supplier/Contractor/Consultant/Construction Manager/etc. certifies that it and all proposed Subcontractors, whether known or unknown at the time a contract is executed or awarded, are in compliance with 25 O.S. §1313 and participate in the Status Verification System. The Status Verification System is defined in 25 O.S. §1312 and includes, but is not limited to, the free Employment Verification Program (E-Verify) available at www.dhs.gov/E-Verify. This shall remain in effect through the entire term, including all renewal periods, of the Contract. The State may request verification of compliance for any Contractor or Subcontractor. Should the State suspect or find the Contractor or any of its Subcontractors are not in compliance, the State may pursue any and all remedies allowed by law, including, but not limited to: suspension of work, termination of the Contract for default, and suspension or debarment of the Contractor. All costs necessary to verify compliance are the responsibility of the Contractor.
- 9. All Items shipped pursuant to this Purchase Order will conform with all municipal, state and federal laws, ordinances and regulations, and Seller will defend and save harmless GRDA from loss, costs or damage by reason of any actual or alleged violation thereof.
- 10. GRDA hereby notifies Seller that Seller must comply, and by acceptance of this Purchase Order, Seller represents that it has complied with, and will continue to comply with, all applicable federal, state and local laws, regulations or orders.
- 11. This Purchase Order shall be construed as being performed by both parties in Craig County, Oklahoma, and shall be governed in accordance with the laws of the State of Oklahoma.

Grand River Dam Authority is an agency of the State of Oklahoma.

Administrative Headquarters • 226 West Dwain Willis Avenue • Vinita, Oklahoma 74301 • Phone: 918-256-5545 • Fax: 918-256-1051

HIGH VOLTAGE SWITCHES

DATA SHEET

This sheet is to be filled out for each type of switch.

QUANTITY of SWITCHES for this DATA SHEET: 11

Substation Name: <u>Cushing Substation</u>

VOLTAGE (L-L): 69 kV

BIL: Standard

AMPACITY (Continuous): 1200 A

AMPACITY (Momentary): STD

TYPE OF MECHNISM: Center Break

(Vertical Break, Center Break, Side Break, Double End Break, etc.)

MOUNTING: Vertical

(Horizontal, Vertical, other)

PHASE SPACING: 7 Feet

SWITCH STAND: **To be mounted on 6" channel** (Existing, (see steel dwgs), To be provided)

OPERATOR: Swing Handle

(Swing handle, Gear box, Motor operated)

Direction of Rotation: CCW

(CW, CCW)

SPECIAL FEATURES: None

(Wips, Vacuum Bottles, etc.)

Switch Tag(s): 1940B, 1940L, 2040B, 2040L, 3840B, 3840L

4040B,4040L,5140B,5140L,81

HIGH VOLTAGE SWITCHES

GENERAL REQUIREMENTS

I. PROPOSAL

- A. The Vendor/Manufacturer shall provide a bid proposal for the listed switches (on the Data Sheet) and shall comply with the following specifications. The vendor/Manufacturer shall call out specifically and label as such, any exceptions to these specifications in his proposal.
- B. The Vendor/Manufacturer's bid shall be on a lump sum price basis for which he agrees to furnish the disconnect switches covered in the specification. Without limitations, it is to be understood that the prices bid are to be firm and not subject to adjustment due to changes in the costs of material, labor, or any other factors except for those specifically authorized in these specifications.
- C. The proposal shall state the time in weeks after receipt of the purchase order, when the approval drawings specified will be submitted to the Company. At no time shall this exceed a period of six (6) weeks.
- D. The proposal shall state a firm shipping date.
- E. Proposal shall state the emergency overload ratings for four (4), eight (8), and twenty-four (24) hours without loss of switch life.
- F. With the bid document, Bidder shall state the width and thickness of the silver plating on the switch contacts (female) and on the switch arm contact (male).
- G. With the bid documents, the Bidders shall furnish any drawings, pictures, or other descriptive data needed to explain fully the type of equipment proposed. These drawings shall be in sufficient detail to indicate the kind, size, arrangement, weights, breakdown for shipment, and operation of component materials and devices; the external connections, anchorages, and supports required; the dimensions needed for installation, and correlation with other materials and equipment.

HIGH VOLTAGE SWITCHES

I. <u>GENERAL</u>

- A. This specification covers the furnishing of the switches listed on the Data Sheet. The switches shall be complete with insulators, operating arms and mechanism, mounting brackets, hardware, and documentation.
- B. As used herein "switch" means a disconnect switch including operating mechanism whether manual or motor operated with all operating piping and interphase rods, shop and field erection nuts, bolts, and fasteners as well as station post insulators.
- C. The disconnect switches and their appurtenances shall conform to this specification and shall conform to the requirements for the latest published IEEE Standard for air switches and bus supports and the NEMA Standard for power switching equipment.

II. <u>SPECIFICATIONS</u>

A. Disconnect Switches

- 1. Disconnect switches shall be of the 3-pole group-operated type, for either vertical or horizontal mounting with ANSI 70 light gray station post insulators.
- 2. Mechanical strength of switch and insulators shall be coordinated with all forces to which they may be subjected during normal use and shall meet the latest applicable NEMA and USA Standards. The switches shall be designed such that no appreciable interphase forces will be transmitted to the switch support structure during switch operation. Switches shall either open or close satisfactorily under a deposit of hard ice 3/4 inch in thickness. Switch-blades shall be counter balanced to prevent them from falling closed from any open position.
- 3. All electrical contacts shall be silver to silver. The Vendor/manufacturer shall state the width and thickness of the silver plating on the switch contacts (female) and on the switch arm contact (male) with the bid document.
- 4. Stub-type arcing horns shall be provided to minimize arcing of main switch contacts.
- 5. Terminal pads of switches shall be suitable for use with aluminum connections, and the drill pattern shall comply with NEMA pad dimensions. The typical drill pattern should allow the use of four ½-inch diameter bolts

HIGH VOLTAGE SWITCHES

on 1 ¾ inch centers, and if different, shall be stated in the proposal. Terminals will be furnished by others.

- 6. If the switch is to operate at a voltage of or greater than 199 kV line to ground, 345 kV phase to phase, then adequate corona suppression shall be engineered into the switch such that detectable corona is not present at operating voltage.
- 7. If disconnect switches are specified for manual operation, they shall be designed with the provision for future replacement of the manual operating mechanism with a motor operated mechanism.
- 8. All bearings shall be sealed-type, non-rusting ball or roller.
- 9. Current path(s) through the switch shall not go through the bearings, springs, or hardware.

B. Operating Mechanism

- 1. Switches shall be furnished with an operating mechanism complete with vertical operating pipes, interphase rods, couplings, guide bearings, flexible braid grounding strap, and offsets as required for operation from the switch stand to provide group operations of all three blades from one operating mechanism. An indicator showing the status of the open and closed positions of the switch shall be provided at each operating mechanism. Each mechanism shall have provisions for padlocking in either position.
- 2. Manually operated switches.
 - a. The switch handle or gear box is to be designed for mounting approximately 2'-6" above the switch structure foundation and shall be readily operated by one man.
- 3. Motor operated switches.
 - a. Motor shall be for DC operation. The supply motor current information shall be provided with the bid. The motor and control voltage shall be 125VDC, unless listed otherwise on the Data Sheet. Operating time of motor operator is to be approximately 10 seconds or less. Motor operated mechanism cabinet shall be weatherproof. A cabinet heater shall be furnished with thermostat to operate on 120 or 240 VAC.

HIGH VOLTAGE SWITCHES

- b. An auxiliary switch shall be furnished with at least 8 individually and fully adjustable contacts, which are to include four "a" and four "b" contacts.
- c. Mechanism shall have capability of manual operation with handle to be furnished. Motor operation shall be electrically disconnected during manual hand cranking of switch.
- d. Motor operator mechanism shall have capability of being manually tested at the mechanism cabinet. Remote control of motor operator shall be inhibited during manual testing of motor operator.
- e. The requirements of the latest revision of ANSI C37.32-1972 for power operated mechanisms shall apply.
- f. If switches are to be motor operated, the centerline of the motor mechanism cabinet shall be approximately 2'-6" above the switch structure foundation.

C. GROUNDING

The switch shall be supplied with an 18" long ground strap and the necessary hardware to attach the strap to the operating pipe and the switch stand steel. The strap shall have the same ampacity (or greater) than a 4/0 copper cable.

D. <u>EQUIPMENT NAMEPLATE</u>

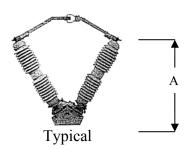
Each switch and motor operator will have nameplate identifying the following information:

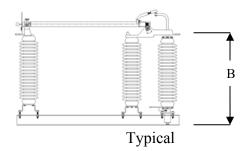
- A. Manufacturer.
- B. Rating in amperes.
- C. Voltage in kV for switches; operating voltage for motor operator.
- D. Instruction book number.
- E. Catalog number.
- F. Year manufactured.

E. DIMENSIONS

The switch shall meet the dimensions as shown on the following table for the applicable voltage. That dimension shall be the distance measured from the top of the terminal pads ("paddle") to the bottom of the switch base as shown for the following basic configurations.

HIGH VOLTAGE SWITCHES





KV	Dimension "A" (inches)	Dimension "B" (inches)
69	44	44
115	64	64
138	72	72
161	80	80
230	102	102
345	130	130

HIGH VOLTAGE SWITCHES

III. PREPARATION FOR SHIPMENT AND SHIPMENT

- A. All disconnect switches shall be carefully prepared for shipment including packaging, tagging, and boxing of small parts in substantial containers. Particular care shall be used in placing suitable separators between heavy pieces and extra long pieces, and also general use of non-abrading dunnage materials in such a manner as to prevent damage to porcelain insulators and zinc coatings in transit.
- B. Any particular shipment shall include complete switches with no extra pieces or missing pieces.
- C. Proposal shall be based on F.O.B. job site not F.O.B. shipping point transportation allowed.
- D. Notify GRDA Warehouseman two business days before delivery as to exact time of arrival to arrange for receiver and unloader to be present. Notify:

GRAND RIVER DAM AUTHORITY Engineering and Transmission Headquarters East on Highway 69A Pryor, Oklahoma 74361 Telephone (918) 825-0280 Ext 7750

IV <u>CORRESPONDENCE</u>

All technical correspondence, transmittal letters, technical information, approval drawings, final reproducible drawings, prints, and instruction books should be mailed to:

Edwin Averill, Project Engineer Grand River Dam Authority Engineering Technology Center 9933 E. 16th Street Tulsa, Oklahoma 74128 E-mail: baverill@grda.com

V <u>DOCUMENTS/DRAWINGS</u>

A. The Vendor/manufacturer shall furnish three (3) copies of outline drawings and detail and assembly drawings for approval. Each drawing submitted shall be clearly marked with the name of the project, GRDA's name, and GRDA's purchase order number. When catalog pages are submitted, the applicable items

HIGH VOLTAGE SWITCHES

shall be indicated. These approval drawings shall be submitted as soon as possible but no later than six weeks after award of purchase.

- B. A drawing index listing all drawings, instruction manuals, complete parts list with appropriate identifying part numbers, and switch and motor operator adjustment instructions to be submitted for the equipment furnished under these specifications, shall be included with the initial submittal of approval drawings.
- C. In addition to the above drawings, the Vendor/manufacturer shall furnish reproducible copies of all drawings after any corrections made for approval as follows:

One (1) copy of drawing index

One (1) copy of each final drawing

One (1) copy of parts list

- AutoCAD Release 2004 drawings on CD are preferred by Grand River Dam Authority. The Vendor/manufacturer may provide these drawings in AutoCAD Release 2004 in lieu of hardcopy reproducible drawings as described below.
- 2. If AutoCAD drawings are not provided, the manufacturer shall provide reproducible drawings. These reproducible drawings shall be of a right reading translucent for a minimum 0.003 thickness Mylar base, wash-off type, photographic or equal, with sufficient tooth to take pencil or ink line. The reproducible shall not exceed a maximum of 24" X 36".
- 3. The drawings are to be mailed to GRDA as soon as possible, and in any event, no later than six (6) weeks prior to date of shipment of equipment covered by these specifications.
- 4. The final drawing will show information described under approval drawings.
- D. If complete bills of material are not included on above drawings, then six (6) separate copies, fully describing equipment shall be supplied as soon as possible after drawing approval.
- E. Bill of material shall include a detailed list of all parts, containing part number, description of part, and identification number. The identification number will be shown on drawings such that location of each part is evident. Exploded type drawing would be desirable to show this information.
- F. Six (6) copies of all other drawings and data describing the equipment furnished shall be sent to the Company prior to shipment of the equipment.

HIGH VOLTAGE SWITCHES

VI <u>INSTRUCTION MANUALS</u>

- A. The seller shall furnish six (6) complete and final copies of instruction manuals for each purchase order, and/or substation, and/or type of switch no later than thirty (30) days prior to shipment of the equipment.
- B. The instruction manuals shall cover complete installation including any special factory or field adjustment instructions, operating and maintenance instructions, drawings and parts lists for each item of equipment furnished.
- C. The instruction manuals shall be bound in the manufacturer's standard heavy duty binders, suitable for rough usage. The front cover shall be assembled so that GRDA's name, location of equipment, name of equipment, and basic capacity rating of equipment can be read.
- D. Where applicable, a list of recommended spare parts with the price of each item and a schedule of required lubricants, as recommended for each item, shall be included in the instruction manual.
- E. The instruction manuals shall show all nameplate information and shop order numbers of each item of equipment.

VII <u>WARRANTY</u>

Any equipment specified herein or part thereof that shall develop defects not disclosed prior to acceptance by GRDA within one year after energization or eighteen months after delivery, whichever occurs first, shall be promptly replaced by the Vendor/manufacturer free of charge to GRDA.

HIGH VOLTAGE SWITCHES

DATA SHEET

This sheet is to be filled out for each type of switch.

QUANTITY of SWITCHES for this DATA SHEET: <u>5</u>

Substation Name: **Cushing Substation**

VOLTAGE (L-L): 69 kV

BIL: Standard

AMPACITY (Continuous): 1200 A

AMPACITY (Momentary): STD

TYPE OF MECHNISM: Vertical Break

(Vertical Break, Center Break, Side Break, Double End Break, etc.)

MOUNTING: Horizontal

(Horizontal, Vertical, other)

PHASE SPACING: 7 Feet

SWITCH STAND: To be mounted on 6" channel

(Existing, (see steel dwgs), To be provided)

OPERATOR: Swing Handle

(Swing handle, Gear box, Motor operated)

Direction of Rotation: CCW

(CW, CCW)

SPECIAL FEATURES: None

(Wips, Vacuum Bottles, etc.)

Switch Tag(s): 1942, 2042, 3842, 4042, 5142

HIGH VOLTAGE SWITCHES

GENERAL REQUIREMENTS

I. PROPOSAL

- A. The Vendor/Manufacturer shall provide a bid proposal for the listed switches (on the Data Sheet) and shall comply with the following specifications. The vendor/Manufacturer shall call out specifically and label as such, any exceptions to these specifications in his proposal.
- B. The Vendor/Manufacturer's bid shall be on a lump sum price basis for which he agrees to furnish the disconnect switches covered in the specification. Without limitations, it is to be understood that the prices bid are to be firm and not subject to adjustment due to changes in the costs of material, labor, or any other factors except for those specifically authorized in these specifications.
- C. The proposal shall state the time in weeks after receipt of the purchase order, when the approval drawings specified will be submitted to the Company. At no time shall this exceed a period of six (6) weeks.
- D. The proposal shall state a firm shipping date.
- E. Proposal shall state the emergency overload ratings for four (4), eight (8), and twenty-four (24) hours without loss of switch life.
- F. With the bid document, Bidder shall state the width and thickness of the silver plating on the switch contacts (female) and on the switch arm contact (male).
- G. With the bid documents, the Bidders shall furnish any drawings, pictures, or other descriptive data needed to explain fully the type of equipment proposed. These drawings shall be in sufficient detail to indicate the kind, size, arrangement, weights, breakdown for shipment, and operation of component materials and devices; the external connections, anchorages, and supports required; the dimensions needed for installation, and correlation with other materials and equipment.

HIGH VOLTAGE SWITCHES

I. <u>GENERAL</u>

- A. This specification covers the furnishing of the switches listed on the Data Sheet. The switches shall be complete with insulators, operating arms and mechanism, mounting brackets, hardware, and documentation.
- B. As used herein "switch" means a disconnect switch including operating mechanism whether manual or motor operated with all operating piping and interphase rods, shop and field erection nuts, bolts, and fasteners as well as station post insulators.
- C. The disconnect switches and their appurtenances shall conform to this specification and shall conform to the requirements for the latest published IEEE Standard for air switches and bus supports and the NEMA Standard for power switching equipment.

II. SPECIFICATIONS

A. Disconnect Switches

- 1. Disconnect switches shall be of the 3-pole group-operated type, for either vertical or horizontal mounting with ANSI 70 light gray station post insulators.
- 2. Mechanical strength of switch and insulators shall be coordinated with all forces to which they may be subjected during normal use and shall meet the latest applicable NEMA and USA Standards. The switches shall be designed such that no appreciable interphase forces will be transmitted to the switch support structure during switch operation. Switches shall either open or close satisfactorily under a deposit of hard ice 3/4 inch in thickness. Switch-blades shall be counter balanced to prevent them from falling closed from any open position.
- 3. All electrical contacts shall be silver to silver. The Vendor/manufacturer shall state the width and thickness of the silver plating on the switch contacts (female) and on the switch arm contact (male) with the bid document.
- 4. Stub-type arcing horns shall be provided to minimize arcing of main switch contacts.
- 5. Terminal pads of switches shall be suitable for use with aluminum connections, and the drill pattern shall comply with NEMA pad dimensions. The typical drill pattern should allow the use of four ½-inch diameter bolts

HIGH VOLTAGE SWITCHES

on 1 ¾ inch centers, and if different, shall be stated in the proposal. Terminals will be furnished by others.

- 6. If the switch is to operate at a voltage of or greater than 199 kV line to ground, 345 kV phase to phase, then adequate corona suppression shall be engineered into the switch such that detectable corona is not present at operating voltage.
- 7. If disconnect switches are specified for manual operation, they shall be designed with the provision for future replacement of the manual operating mechanism with a motor operated mechanism.
- 8. All bearings shall be sealed-type, non-rusting ball or roller.
- 9. Current path(s) through the switch shall not go through the bearings, springs, or hardware.

B. Operating Mechanism

- 1. Switches shall be furnished with an operating mechanism complete with vertical operating pipes, interphase rods, couplings, guide bearings, flexible braid grounding strap, and offsets as required for operation from the switch stand to provide group operations of all three blades from one operating mechanism. An indicator showing the status of the open and closed positions of the switch shall be provided at each operating mechanism. Each mechanism shall have provisions for padlocking in either position.
- 2. Manually operated switches.
 - a. The switch handle or gear box is to be designed for mounting approximately 2'-6" above the switch structure foundation and shall be readily operated by one man.
- 3. Motor operated switches.
 - a. Motor shall be for DC operation. The supply motor current information shall be provided with the bid. The motor and control voltage shall be 125VDC, unless listed otherwise on the Data Sheet. Operating time of motor operator is to be approximately 10 seconds or less. Motor operated mechanism cabinet shall be weatherproof. A cabinet heater shall be furnished with thermostat to operate on 120 or 240 VAC.

HIGH VOLTAGE SWITCHES

- b. An auxiliary switch shall be furnished with at least 8 individually and fully adjustable contacts, which are to include four "a" and four "b" contacts.
- c. Mechanism shall have capability of manual operation with handle to be furnished. Motor operation shall be electrically disconnected during manual hand cranking of switch.
- d. Motor operator mechanism shall have capability of being manually tested at the mechanism cabinet. Remote control of motor operator shall be inhibited during manual testing of motor operator.
- e. The requirements of the latest revision of ANSI C37.32-1972 for power operated mechanisms shall apply.
- f. If switches are to be motor operated, the centerline of the motor mechanism cabinet shall be approximately 2'-6" above the switch structure foundation.

C. GROUNDING

The switch shall be supplied with an 18" long ground strap and the necessary hardware to attach the strap to the operating pipe and the switch stand steel. The strap shall have the same ampacity (or greater) than a 4/0 copper cable.

D. <u>EQUIPMENT NAMEPLATE</u>

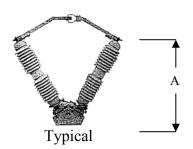
Each switch and motor operator will have nameplate identifying the following information:

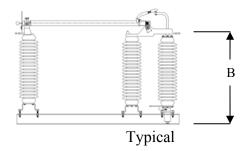
- A. Manufacturer.
- B. Rating in amperes.
- C. Voltage in kV for switches; operating voltage for motor operator.
- D. Instruction book number.
- E. Catalog number.
- F. Year manufactured.

E. DIMENSIONS

The switch shall meet the dimensions as shown on the following table for the applicable voltage. That dimension shall be the distance measured from the top of the terminal pads ("paddle") to the bottom of the switch base as shown for the following basic configurations.

HIGH VOLTAGE SWITCHES





	KV	Dimension "A" (inches)	Dimension "B" (inches)
•	60	44	44
	69		44
	115	64	64
	138	72	72
	161	80	80
	230	102	102
	345	130	130

HIGH VOLTAGE SWITCHES

III. PREPARATION FOR SHIPMENT AND SHIPMENT

- A. All disconnect switches shall be carefully prepared for shipment including packaging, tagging, and boxing of small parts in substantial containers. Particular care shall be used in placing suitable separators between heavy pieces and extra long pieces, and also general use of non-abrading dunnage materials in such a manner as to prevent damage to porcelain insulators and zinc coatings in transit.
- B. Any particular shipment shall include complete switches with no extra pieces or missing pieces.
- C. Proposal shall be based on F.O.B. job site not F.O.B. shipping point transportation allowed.
- D. Notify GRDA Warehouseman two business days before delivery as to exact time of arrival to arrange for receiver and unloader to be present. Notify:

GRAND RIVER DAM AUTHORITY Engineering and Transmission Headquarters East on Highway 69A Pryor, Oklahoma 74361 Telephone (918) 825-0280 Ext 7750

IV <u>CORRESPONDENCE</u>

All technical correspondence, transmittal letters, technical information, approval drawings, final reproducible drawings, prints, and instruction books should be mailed to:

Edwin Averill, Project Engineer Grand River Dam Authority Engineering Technology Center 9933 E. 16th Street Tulsa, Oklahoma 74128 E-mail: baverill@grda.com

V DOCUMENTS/DRAWINGS

A. The Vendor/manufacturer shall furnish three (3) copies of outline drawings and detail and assembly drawings for approval. Each drawing submitted shall be clearly marked with the name of the project, GRDA's name, and GRDA's purchase order number. When catalog pages are submitted, the applicable items shall be indicated. These approval drawings shall be submitted as soon as possible but no later than six weeks after award of purchase.

HIGH VOLTAGE SWITCHES

- B. A drawing index listing all drawings, instruction manuals, complete parts list with appropriate identifying part numbers, and switch and motor operator adjustment instructions to be submitted for the equipment furnished under these specifications, shall be included with the initial submittal of approval drawings.
- C. In addition to the above drawings, the Vendor/manufacturer shall furnish reproducible copies of all drawings after any corrections made for approval as follows:
 - One (1) copy of drawing index
 - One (1) copy of each final drawing
 - One (1) copy of parts list
 - 1. AutoCAD Release 2004 drawings on CD are preferred by Grand River Dam Authority. The Vendor/manufacturer may provide these drawings in AutoCAD Release 2004 in lieu of hardcopy reproducible drawings as described below.
 - 2. If AutoCAD drawings are not provided, the manufacturer shall provide reproducible drawings. These reproducible drawings shall be of a right reading translucent for a minimum 0.003 thickness Mylar base, wash-off type, photographic or equal, with sufficient tooth to take pencil or ink line. The reproducible shall not exceed a maximum of 24" X 36".
 - 3. The drawings are to be mailed to GRDA as soon as possible, and in any event, no later than six (6) weeks prior to date of shipment of equipment covered by these specifications.
 - 4. The final drawing will show information described under approval drawings.
- D. If complete bills of material are not included on above drawings, then six (6) separate copies, fully describing equipment shall be supplied as soon as possible after drawing approval.
- E. Bill of material shall include a detailed list of all parts, containing part number, description of part, and identification number. The identification number will be shown on drawings such that location of each part is evident. Exploded type drawing would be desirable to show this information.
- F. Six (6) copies of all other drawings and data describing the equipment furnished shall be sent to the Company prior to shipment of the equipment.

HIGH VOLTAGE SWITCHES

VI <u>INSTRUCTION MANUALS</u>

- A. The seller shall furnish six (6) complete and final copies of instruction manuals for each purchase order, and/or substation, and/or type of switch no later than thirty (30) days prior to shipment of the equipment.
- B. The instruction manuals shall cover complete installation including any special factory or field adjustment instructions, operating and maintenance instructions, drawings and parts lists for each item of equipment furnished.
- C. The instruction manuals shall be bound in the manufacturer's standard heavy duty binders, suitable for rough usage. The front cover shall be assembled so that GRDA's name, location of equipment, name of equipment, and basic capacity rating of equipment can be read.
- D. Where applicable, a list of recommended spare parts with the price of each item and a schedule of required lubricants, as recommended for each item, shall be included in the instruction manual.
- E. The instruction manuals shall show all nameplate information and shop order numbers of each item of equipment.

VII WARRANTY

Any equipment specified herein or part thereof that shall develop defects not disclosed prior to acceptance by GRDA within one year after energization or eighteen months after delivery, whichever occurs first, shall be promptly replaced by the Vendor/manufacturer free of charge to GRDA.