


WIA II Winter Consortium 2013

Patricia Terry
Administrator, Adult Education Office
California Department of Education


CALIFORNIA DEPARTMENT OF EDUCATION

Tom Torlakson, State Superintendent of Public Instruction



Welcome to WIA, Title II Winter Consortium 2013!

- WIA, Title II: 2011-12 Data
- California's Federal Performance
- Resources
- Transition Panel




California WIA, Title II Programs

Instructional _ Program	Enrollment							
	2008-09	2009-10	2010-11	2011-12				
ABE	139,816	110,309	95,793	88,704				
ASE	207,016	186,009	165,052	149,122				
ESL	519,739	400,513	337,641	287,082				
Total	866,571	696,831	598,486	524,908				

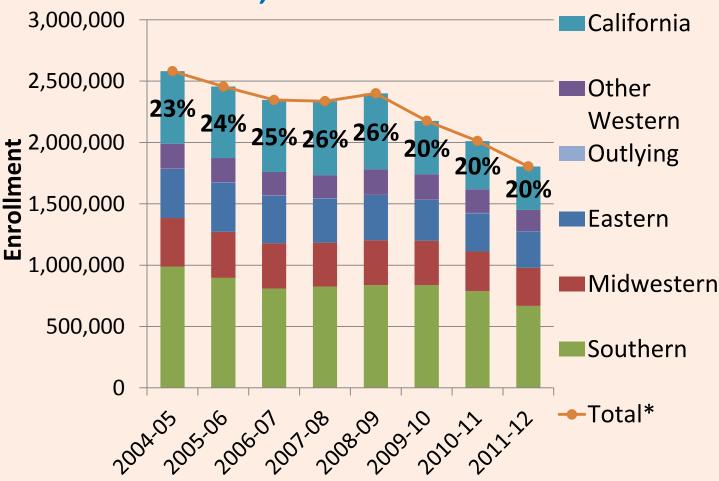
California's WIA, Title II programs saw a significant decline in enrollment in the past three program years – 19.6 percent in the 2009–10; 14.1 percent in the 2010–11; 12.3 percent in the 2011-12

Enrollment in the WIA, Title II program includes LEAs, Community Colleges, CBOs, COE, Library Literacy programs, COE, and Jail programs




Leading the Nation

WIA, Title II Enrollment

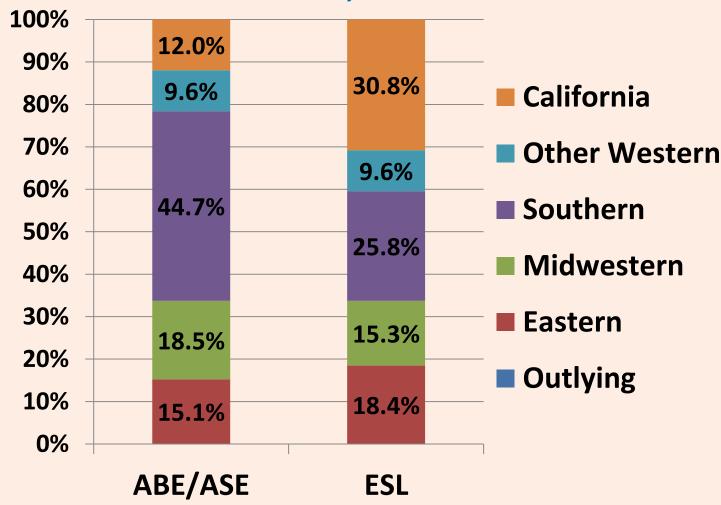



California served one-fifth of the nation's adults



WIA, Title II Programs

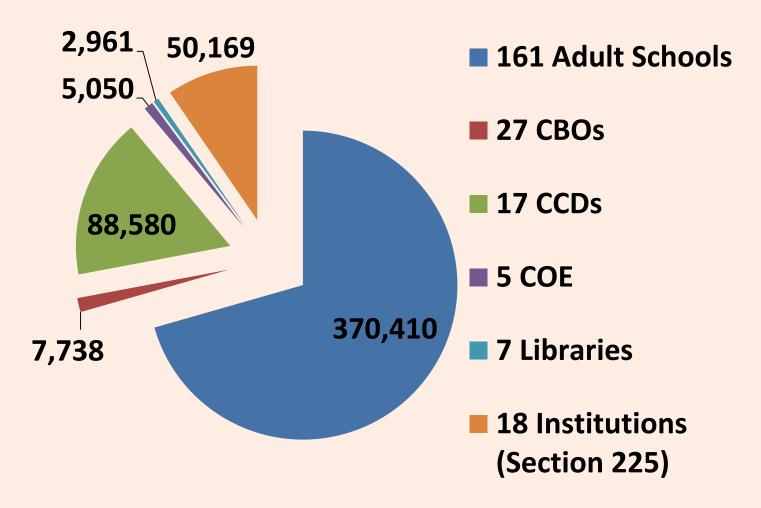
2011-12 NRS WIA, Title II Enrollment






Provider Types


California WIA, Title II Enrollment





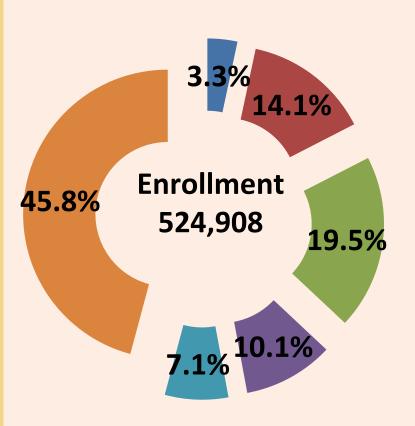
Agency Profiles

Agency Size	2010-11	2011-12
Agencies with 500 or fewer learners	93	83 ↓
Agencies with 501 - 1,500 learners	71	76 ↑
Agencies with 1,501 - 3,000 learners	48	48
Agencies with 3,001 - 5,000 learners	24	14 ↓
Agencies with 5,001 - 8,000 learners	5	6 ↑
Agencies with over 8,000 learners	9	8 ↓
Total WIA, Title II Funded Agencies	250	235 ↓




Agency Profiles

Enrollment by Agency Size

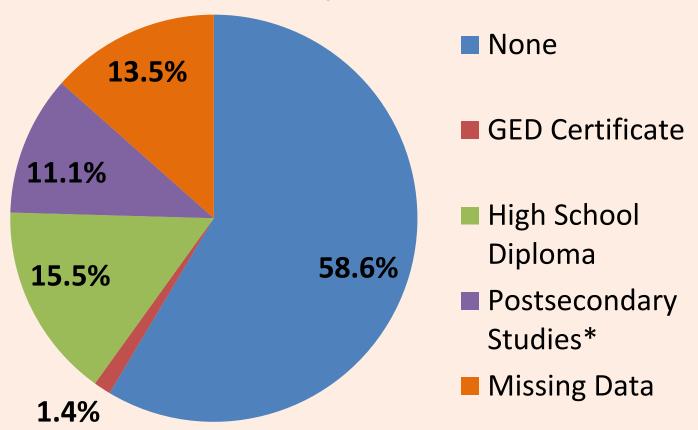


- 83 Agencies with 500 or fewer learners
- 76 Agencies with 501 1,500 learners
- 48 Agencies with 1,501
 - 3,000 learners
- 14 Agencies with 3,001
 - 5,000 learners
- 6 Agencies with 5,001 -8,000 learners
- 8 agencies with over8,000 learners




Educational Level

California WIA, Title II Enrollment

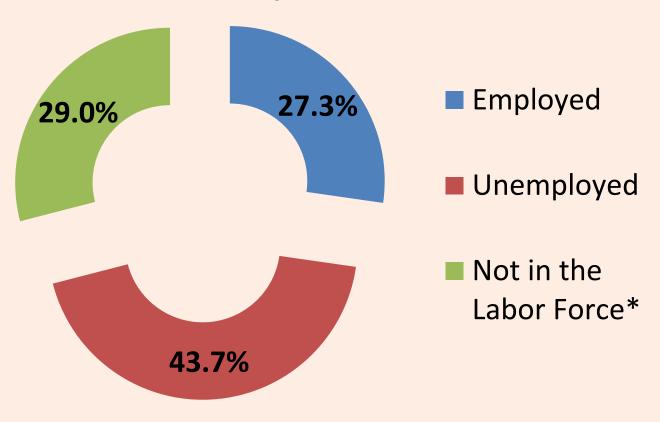


Postsecondary Studies* include learners with Technical/Certificate, A. A./A.S. Degree, 4 yr. College Graduate, Graduate Studies, and Other Diploma/Degree




Labor Force Status

California WIA, Title II Enrollment



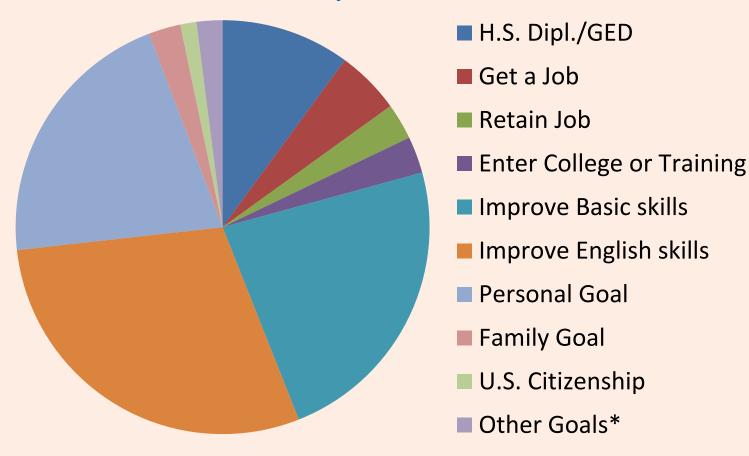
Not in the Labor Force* include learners not seeking work and retired




of Public Instruction

Primary and Secondary Goals

California WIA, Title II Enrollment

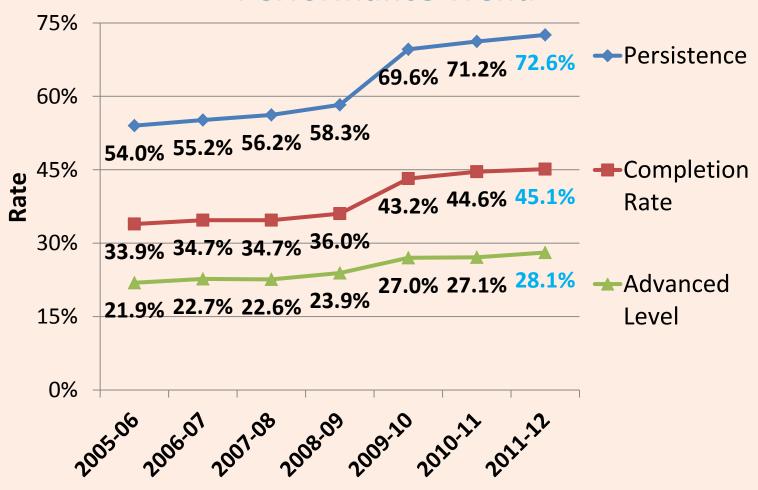


*Other Goals include Family Goal, U.S. Citizenship, Military, Work-based project, and Other Attainable Goals




2011-12 WIA, Title II NRS Performance

Performance Trend

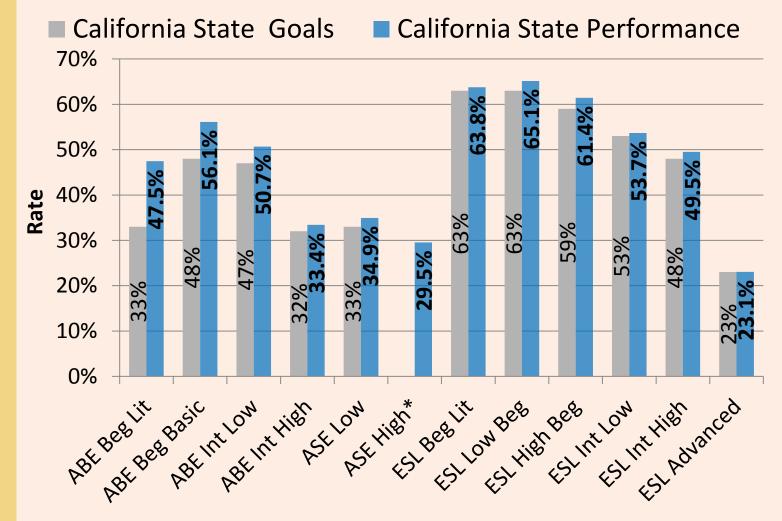


California WIA, Title II, PY 2011-12




of Public Instruction

2011-12 Federal NRS California Goals and Performance



In 2011–12 California exceeded all NRS state goals for each EFL


California WIA, Title II, PY 2011-12



Core Performance Outcomes

California WIA, Title II





2011-12 Core Performance NRS Federal Table 5

1,407 students entered employment.


1,305 students retained employment.

758 students entered postsecondary education or training.




2012-13 NRS Federal Changes

On April 19, 2012, the CDE presented a Webinar that outlined new changes mandated by the National Reporting System (NRS) effective the start of the 2012-13 program year. Many of these changes pertain to core performance follow-up reporting. Go to the California **Accountability** page on the CASAS Web site for more information.




2012-13 NRS Federal Changes – Employment Cohorts

- Entered Employment Cohort
 - Learners who are not employed at time of entry and in the labor force who exit during the program year.
- Retained Employment Cohort
 - Learners employed at entry who exit during the program year; and learners who were not employed at time of entry and in the labor force, who are employed by the first quarter after exit quarter.



2012-13 NRS Federal Changes – Secondary Credential Cohort

- Obtain Secondary Credential Cohort
 - Learners who take all GED tests, or are enrolled in adult high school at the high ASE level, or in the assessment phase of the NEDP, who exit during the program.
 - GED tests may be taken any time (before or after exit), but all 5 tests must be taken by the end of reporting period.



2012-13 NRS Federal Changes – Postsecondary Cohort

Postsecondary Cohort

- All learners who have earned a secondary credential while enrolled, hold a secondary credential at entry, or are enrolled in a class specifically designed for transitioning to community college, who exit during the program year.
- Report for two years, in two rows on Table 5 (unduplicated)



TOM TORLAKSON

State Superintendent of Public Instruction

Data Portal

http://www2.casas.org/dataPortal



Introduction » California » Federal Table 4


California Adult Education Data

California WIA Title II Learners Federal Table 4 National Reporting System

Start here:			2
Refine your search:			2
Program year:			2
	submit	reset	


Educational Functioning Level Completion Rates

			ABE			ASE		ESL					Remove all			
Туре	Name	Program Year	Beg. Lit.	Beg. Basic	Int. Low	Int. High	Low	High	Beg. Lit.		ig. High	Int.	Int. High	Low Adv	High Adv	
CA Sta Goal	ate	2011- 2012	33.0%	48.0%	47.0%	32.0%	33.0%	N/A	63.0%	63.0%	59.0%	53.0%	48.0%	23.0%	N/A	
CA Sta Goal	ate	2010- 2011	32.0%	41.0%	40.0%	28.0%	20.0%	N/A	44.0%	35.0%	50.0%	47.0%	44.0%	21.0%	N/A	
CA Sta		2010- 2011	44.7%	52.7%	48.8%	32.7%	32.6%	28.3%	61.6%	63.0%	61.0%	53.4%	48.2%	22.6%	N/A	

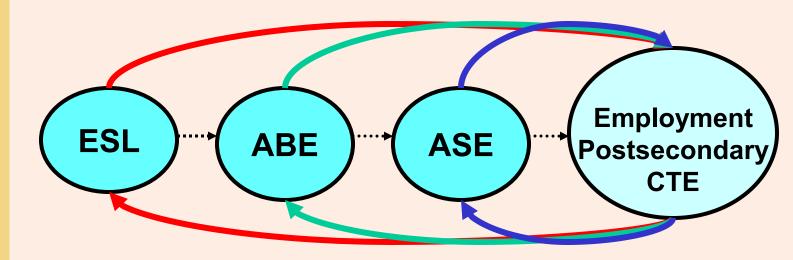



Leadership Projects

- CALPRO <u>www.calpro-online.org</u>
- CASAS- <u>www.casas.org</u>
- OTAN <u>www.otan.us</u>



Student Transitions






Transition Programs:ABE/ASE/ESL to

Postsecondary Education

Programs to help students transition from ABE/ASE/ESL to Postsecondary Education	ABE	ASE	ESL
Classes to help students transition	27%	34%	31%
Orientation procedures designed to form a plan for each student	44%	49%	34%
Counseling for students to explore transition options	52%	64%	49%
Guest Speakers	36%	39%	50%
College tours or other field trips	22%	30%	27%
Partnership with local colleges	27%	37%	29%
Co-location of Adult Education classes and Community College classes	9%	10%	8%
No Transitions Programs	17%	14%	20%

California WIA, Title II, PY 2011–12 Program Evaluation Survey



Transition Programs:ABE/ASE/ESL to

Workforce and/or Job Training

Programs to help students transition from ABE/ASE/ESL to the workforce	ABE	ASE	ESL
Classes to help students transition	31%	35%	36%
Orientation procedures designed to form a plan for each student	39%	42%	28%
Counseling for students to explore transitions options	44%	57%	44%
Guest Speakers	31%	30%	40%
Field Trips	15%	17%	24%
Partnerships with local business, Chamber of Commerce, one-stop, WIB or other organizations	38%	43%	39%
Offer Vocational ABE or ESL Courses	12%	10%	22%
Provide curriculum that integrates vocational education with adult education	27%	28%	38%
No Transitions Programs	18%	15%	18%

California WIA, Title II, PY 2011–12 Program Evaluation Survey



Panelists

Sally Fowler

Fresno Adult School

Jarek Janio

Rancho Santiago Community College

Renee Collins

Elk Grove Jail