

TSX Venture Securities Daily Trading Report

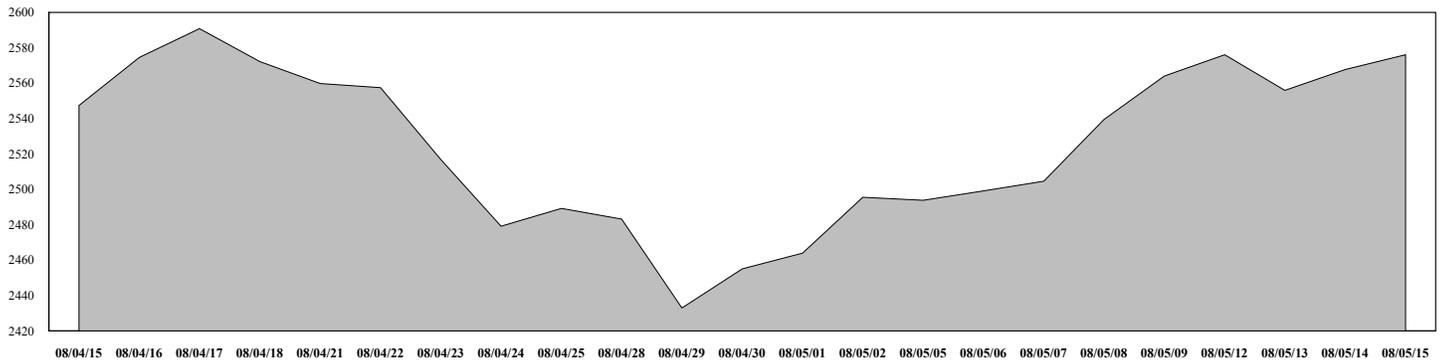
S&P / TSX VENTURE COMPOSITE INDEX

Index	Close	Change
JX	2576.08	Up 8.40

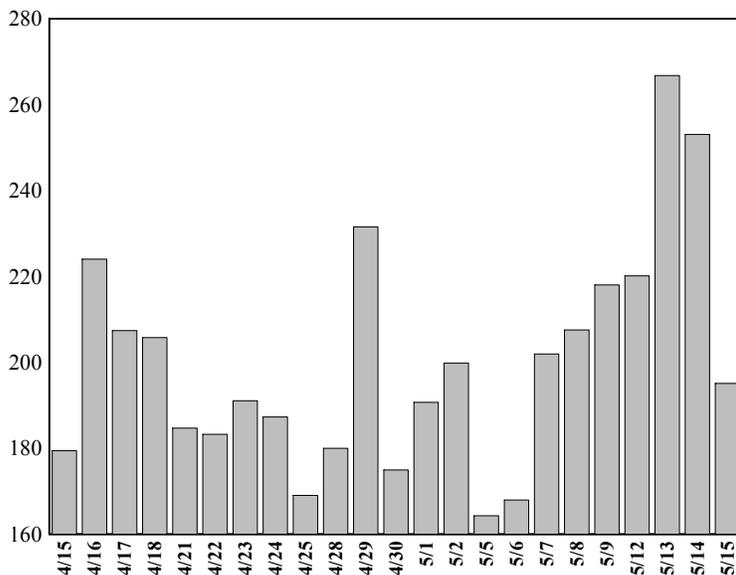
TRADING SUMMARY

	Traded	New High	New Low	Adv	Dec	Unch	Trans	Value	Volume
Total	1369	14	27	409	411	549	28,107	\$123,148,896.61	195,100,490

S&P / TSX VENTURE COMPOSITE INDEX (DAILY CLOSES)



TSX VENTURE DAILY VOLUME (MILLIONS)



MOST ACTIVE ISSUES BY VOLUME

Security Name	Symbol	Bid	Ask	High	Low	Close	Chg	Volume
Petrolympic	PCQ	.580	.600	.620	.380	.600	+250	13,370,670
Nth Amern Ge	NAG	.230	.235	.305	.225	.235	-035	12,795,010
Hawkeye Gld	HKO	.040	.050	.055	.035	.045	+015	6,650,600
Falcon O&G	FO	1.080	1.090	1.140	1.030	1.080	+040	4,300,710
Cdn Imperial	CQV	.165	.170	.180	.155	.170	+010	3,567,742
Wstn Potash	WPX	1.400	1.410	1.440	1.220	1.410	+160	2,913,729
Rolland Egy	ROE	.075	.080	.080	.065	.075	.000	2,844,912
Glass	GEL	.120	.125	.150	.110	.120	+015	2,755,500
Peak Gld Ltd	PIK	.800	.810	.820	.790	.800	.000	2,464,464
Cash Mnrls	CHX	.210	.215	.220	.205	.215	-020	2,412,811

MOST ACTIVE ISSUES BY VALUE

Security Name	Symbol	Bid	Ask	High	Low	Close	Chg	Value
Anglo Potash	AGP	8.060	8.070	8.070	8.050	8.060	+010	\$9,402,801.00
Petrolympic	PCQ	.580	.600	.620	.380	.600	+250	\$6,738,367.00
Falcon O&G	FO	1.080	1.090	1.140	1.030	1.080	+040	\$4,707,388.50
Gastem Inc.	GMR	2.660	2.670	3.000	2.450	2.670	+260	\$4,185,798.50
Wstn Potash	WPX	1.400	1.410	1.440	1.220	1.410	+160	\$3,924,697.50
Nth Amern Ge	NAG	.230	.235	.305	.225	.235	-035	\$3,407,289.25
SthGobi Egy	SGQ	13.700	13.900	14.000	13.600	13.700	.000	\$2,957,475.00
Hathor Expl	HAT	2.570	2.590	2.600	2.280	2.600	+260	\$2,885,227.75
Pearl Expl&P	PXX	2.280	2.300	2.350	2.260	2.300	+070	\$2,493,433.75
Roca Mns Inc	ROK	2.440	2.480	2.500	2.430	2.460	-060	\$2,264,851.25

The information on these pages is collected and compiled with care, but neither the accuracy nor the completeness is guaranteed by the TSX Venture Exchange ("TSX"). The TSX Venture Securities Daily Trading Report is issued by TSX with the express condition, to which everyone purchasing or making use thereof assents, that no obligation, responsibility or liability shall be incurred by TSX for any loss or damage whatsoever, whether incidental, special, indirect or consequential, in connection with, caused by or arising from any use of or reliance on this information.

Thursday, May 15, 2008

LARGEST INCREASES / DECREASES

Largest Increases by Per Cent

Name	Symbol	Volume	High	Low	Close	Change
Sandstorm Res Ltd	SSL	12,000	0.250	0.250	0.250	92.3%
New Sage Egy Corp	NSG	62,500	0.250	0.150	0.250	66.7%
OMT Inc	OMT	902,000	0.045	0.020	0.025	66.7%
VR Interactive Cp	VRI	11,000	0.025	0.020	0.025	66.7%
Electric-Spin Ltd.	ESC	8,000	0.090	0.090	0.090	63.6%

Largest Decreases by Per Cent

Name	Symbol	Volume	High	Low	Close	Change
TransGlobe Interne	TTI	47,000	0.020	0.020	0.020	-50.0%
Bus Systems Inc	BUS	50,000	0.040	0.035	0.035	-41.7%
IBEX Techs Inc	IBT	1,840	0.060	0.060	0.060	-36.8%
Synodon Inc	SYD	130,000	0.610	0.410	0.410	-34.9%
Panorama Res Ltd	PRA	5,000	0.265	0.265	0.265	-33.8%

Largest Increases by Price

Name	Symbol	Volume	High	Low	Close	Change
BTB Real Estate db	BTB.DB.B	7,000	99.500	99.500	99.500	4.000
Lakeview Hotl db C	LHR.DB.C	10,000	92.000	92.000	92.000	4.000
Sherwood Copper db	SWC.DB	110,000	104.010	103.000	104.000	0.990
49 Nth Res Fund In	FNR	13,526	10.900	10.010	10.900	0.900
Culane Egy Corp	CLN	43,269	7.850	7.200	7.850	0.600

Largest Decreases by Price

Name	Symbol	Volume	High	Low	Close	Change
Ivory Energy db	IV.DB	13,000	80.000	80.000	80.000	-10.000
Temple REIT db b	TR.DB.B	50,000	106.510	106.510	106.510	-3.490
McChip Res Inc	MCS	1,500	3.300	2.910	2.910	-0.390
Eyeologic Sys Inc A	EYE.A	2,100	2.250	2.090	2.250	-0.350
Clifton Star Res	CFO	9,400	2.380	2.070	2.070	-0.310

LARGE TRANSACTIONS

Includes transactions of 100,000 shares or more

Security	Seller	Buyer	Volume	Price	Time
Active Ctrl	BMO Nesbitt Bu	RBC Capital Ma	300,000	\$.415	11:31:23
Admiral Bay	TD Securities	CIBC World Mar	125,000	\$0.380	10:35:02
Aldershot	Northern Secur	Haywood Securi	100,000	\$0.075	15:01:50
Aldershot	Northern Secur	Haywood Securi	190,000	\$0.075	15:01:10
Aldershot	W.D. Latimer C	Haywood Securi	100,000	\$0.075	15:02:46
Amadeus	BMO Nesbitt Bu	TD Securities	125,000	\$0.030	10:22:23
Amadeus	National Bank	TD Securities	100,000	\$0.030	10:22:23
Anglo Potash	National Bank	Merrill Lynch	133,400	\$8.060	15:30:04
Anglo Potash	National Bank	National Bank	133,800	\$8.060	15:14:33
Bayou Bend	Macquarie Capi	Macquarie Capi	397,000	\$0.680	09:34:29
Benton Res	Cormark Securi	Cormark Securi	661,000	\$0.490	10:41:29
Bioxel	TD Securities	CIBC World Mar	100,000	\$0.150	12:58:35
Canasia Inds	NBC Clearing S	NBC Clearing S	100,000	\$0.200	14:56:41
Canasia Inds	NBC Clearing S	NBC Clearing S	194,000	\$0.200	14:56:41
Capella Res	Penson Financi	E*Trade Canada	129,000	\$0.140	14:52:01
Carat Expl	Canaccord Capi	Canaccord Capi	200,000	\$0.440	10:14:56
Cash Mnrls	Tristone Capit	W.D. Latimer C	100,000	\$0.210	10:58:49
Cash Mnrls	Tristone Capit	W.D. Latimer C	100,000	\$0.210	11:36:28
Cash Mnrls	Tristone Capit	W.D. Latimer C	100,000	\$0.210	11:36:45
Cathay Fores	Commission Dir	Jennings Capit	488,000	\$0.890	12:18:20
Cathay Fores	Dundee Securit	Jennings Capit	350,000	\$0.920	13:10:13
Cathay Fores	Jennings Capit	Jennings Capit	550,000	\$0.890	11:54:45
Cathay Fores	TD Securities	TD Securities	250,000	\$0.890	12:24:21
Cdn Imperial	CIBC World Mar	Global Securit	100,000	\$0.170	11:22:10
Cdn Imperial	Global Securit	BMO Nesbitt Bu	100,000	\$0.165	11:06:12
Cdn Imperial	National Bank	TD Securities	100,000	\$0.165	15:16:33
Cdn Imperial	Scotia Capital	BMO Nesbitt Bu	100,000	\$0.165	11:10:17
Cdn Imperial	Scotia Capital	TD Securities	172,500	\$0.170	12:18:31
Cdn Imperial	TD Securities	BMO Nesbitt Bu	250,000	\$0.165	11:06:12
Cdn Phoenix	BMO Nesbitt Bu	Dundee Securit	213,000	\$0.150	11:37:37
Champlain	RBC Capital Ma	Union Securit	100,000	\$0.035	10:40:37
Cloudbreak	BMO Nesbitt Bu	RBC Capital Ma	200,000	\$0.080	10:08:12
Cloudbreak	Leede Financia	Scotia Capital	100,000	\$0.080	09:30:55
Cloudbreak	TD Securities	Scotia Capital	100,000	\$0.080	09:30:04
Coastal	Canaccord Capi	Canaccord Capi	100,000	\$4.500	14:26:43
Diagem Inc	Canaccord Capi	Canaccord Capi	100,000	\$0.450	12:07:06
ESO Uranium	Woodstone Capi	Union Securit	100,000	\$0.220	14:37:34
Enableness	Paradigm Capit	Paradigm Capit	100,000	\$1.510	09:30:58
Fairmount Eg	Peters & Co. L	Peters & Co. L	105,000	\$0.750	13:56:45
Family Memor	TD Securities	National Bank	100,000	\$0.250	12:24:06
Forest Gate	Northern Secur	CIBC World Mar	100,000	\$0.090	12:36:14
Forterra Env	National Bank	RBC Capital Ma	100,000	\$0.040	11:55:33
Forterra Env	National Bank	TD Securities	139,000	\$0.040	11:28:45
Fortune Vall	Research Capit	Woodstone Capi	100,000	\$0.140	10:47:09
Gastem Inc.	Fraser Mackenz	Fraser Mackenz	100,000	\$2.640	09:50:33
Glass	Research Capit	RBC Capital Ma	858,000	\$0.110	09:30:09
Glass	Scotia Capital	CIBC World Mar	100,000	\$0.120	09:42:20
Glass	Scotia Capital	CIBC World Mar	100,000	\$0.120	09:43:44
Glass	Scotia Capital	CIBC World Mar	100,000	\$0.120	09:45:31
Gldn Cariboo	BMO Nesbitt Bu	BMO Nesbitt Bu	100,000	\$0.030	13:19:58
Gldn Cariboo	BMO Nesbitt Bu	BMO Nesbitt Bu	200,000	\$0.030	13:39:42
Gldn Cariboo	BMO Nesbitt Bu	E*Trade Canada	250,000	\$0.030	13:50:20
Gldn Cariboo	TD Securities	E*Trade Canada	133,000	\$0.025	12:53:55
Gldn Cariboo	TD Securities	TD Securities	155,000	\$0.030	12:33:25
Grayd Res Cp	Pictet Canada	BMO Nesbitt Bu	100,000	\$0.400	12:10:30
Hawkeye Gld	BMO Nesbitt Bu	National Bank	100,000	\$0.045	11:08:06
Hawkeye Gld	BMO Nesbitt Bu	TD Securities	100,000	\$0.045	11:08:06
Hawkeye Gld	E*Trade Canada	CIBC World Mar	120,000	\$0.045	15:30:37
Hawkeye Gld	National Bank	BMO Nesbitt Bu	100,000	\$0.045	13:16:41
Hawkeye Gld	Penson Financi	NBC Clearing S	225,000	\$0.035	09:39:53
Hawkeye Gld	RBC Capital Ma	E*Trade Canada	125,000	\$0.040	09:41:22
Hawkeye Gld	RBC Capital Ma	NBC Clearing S	141,000	\$0.035	09:39:53
Hawkeye Gld	TD Securities	Canaccord Capi	231,000	\$0.050	09:58:36
Hawkeye Gld	TD Securities	NBC Clearing S	109,000	\$0.045	09:43:31
Hawkeye Gld	TD Securities	RBC Capital Ma	100,000	\$0.050	10:03:44
Iciena Vens	BMO Nesbitt Bu	Canaccord Capi	100,000	\$0.080	11:09:06
Iciena Vens	BMO Nesbitt Bu	W.D. Latimer C	100,000	\$0.085	10:20:53
InterNatl GI	Canaccord Capi	RBC Capital Ma	120,000	\$0.090	11:35:07
InterNatl GI	Leede Financia	Leede Financia	150,000	\$0.095	12:24:48
KWG Res Inc	W.D. Latimer C	Octagon Capita	100,000	\$0.060	14:28:23
Kalahari Res	Haywood Securi	RBC Capital Ma	192,000	\$0.050	12:54:52
Keeper Res	Canaccord Capi	CIBC World Mar	125,000	\$1.490	09:30:08
Kinbauri Gld	CIBC World Mar	RBC Capital Ma	150,000	\$0.830	11:54:55

LYRtech	TD Securities	Dundee Securit	150,000	\$0.15	09:41:06
Luzon Mnrls	Pope & Company	Blackmont Capi	100,000	\$0.35	10:02:47
Lyra Res Ltd	Leede Financia	Wolverton Secu	100,000	\$0.35	10:51:17
Macusani Yel	RBC Capital Ma	RBC Capital Ma	300,000	\$3.85	15:21:33
Metalex Vens	MGI Securities	Canaccord Capi	100,000	\$2.20	15:53:25
Minterra Res	Research Capit	Blackmont Capi	150,000	\$0.70	11:13:50
Mistral	BMO Nesbitt Bu	Global Securit	322,000	\$0.10	11:24:35
Mistral	BMO Nesbitt Bu	RBC Capital Ma	100,000	\$0.10	11:00:13
Mistral	BMO Nesbitt Bu	TD Securities	100,000	\$0.10	11:00:13
Mistral	Interactive Br	Global Securit	128,000	\$0.10	11:03:34
Monroe Mnrls	Blackmont Capi	BMO Nesbitt Bu	150,000	\$0.40	15:28:45
Montello	CIBC World Mar	CIBC World Mar	100,000	\$1.05	15:56:06
Montello	CIBC World Mar	National Bank	130,000	\$1.05	11:39:33
Motapa Diamo	Dundee Securit	Dundee Securit	124,000	\$4.00	13:44:24
Nthn Superio	MGI Securities	National Bank	100,000	\$2.00	15:52:45
Palo Duro	Canaccord Capi	Woodstone Capi	100,000	\$1.15	15:44:25
Palo Duro	Canaccord Capi	Woodstone Capi	104,000	\$1.15	15:39:35
Peak Gld Ltd	BMO Nesbitt Bu	Griffiths McBu	128,500	\$8.00	10:01:39
Peak Gld Ltd	BMO Nesbitt Bu	Griffiths McBu	500,000	\$8.00	10:00:49
Peak Gld Ltd	Credit Suisse	Paradigm Capit	100,000	\$8.00	12:41:59
Peak Gld Ltd	Penson Financi	Griffiths McBu	133,000	\$8.00	14:05:33
Peak Gld wt	Blackmont Capi	Toll Cross Sec	100,000	\$1.50	09:52:15
Peak Gld wt	TD Securities	Toll Cross Sec	111,500	\$1.50	11:23:18
Peak Gld wt	Tristone Capit	Toll Cross Sec	100,000	\$1.50	10:02:09
Pearl Expl&P	Blackmont Capi	BMO Nesbitt Bu	142,900	\$2.300	10:38:52
Pearl Expl&P	Griffiths McBu	Griffiths McBu	200,000	\$2.300	10:45:00
Pele Mtn Res	RBC Capital Ma	MGI Securities	100,000	\$2.50	09:30:03
Phoscan Chem	Wellington Wes	Wellington Wes	100,000	\$2.060	13:35:14
Picasso Inc	Canaccord Capi	BMO Nesbitt Bu	100,000	\$1.20	09:30:11
Pioneering T	TD Securities	TD Securities	121,000	\$0.25	11:13:38
Pioneering T	TD Securities	Woodstone Capi	150,000	\$0.25	09:30:04
Plato Gold	Bolder Investm	Bolder Investm	100,000	\$0.85	13:21:33
Providence	Bolder Investm	Haywood Securi	130,000	\$2.80	12:37:46
Regent Vens	W.D. Latimer C	RBC Capital Ma	173,000	\$0.70	14:26:50
Roca Mns Inc	Griffiths McBu	Griffiths McBu	867,000	\$2.450	15:02:31
Rolland Egy	BMO Nesbitt Bu	Pope & Company	200,000	\$0.80	15:30:15
Rolland Egy	E*Trade Canada	Wolverton Secu	113,000	\$0.80	15:51:45
Rolland Egy	Union Securiti	Leede Financia	150,000	\$0.80	15:28:43
Rolland Egy	Union Securiti	TD Securities	210,000	\$0.80	15:28:42
Route1 Inc.	Brant Securiti	TD Securities	131,000	\$0.50	13:56:22
RoyalStd	National Bank	Haywood Securi	130,000	\$2.00	15:54:46
RoyalStd	National Bank	Haywood Securi	300,000	\$2.00	16:00:22
RoyalStd	National Bank	Haywood Securi	340,000	\$2.00	15:52:51
Sage Gld Inc	Griffiths McBu	Griffiths McBu	125,000	\$2.35	13:30:59
Sage Gld Inc	Griffiths McBu	Griffiths McBu	358,000	\$2.35	15:11:16
Saturn Mnrls	TD Securities	CIBC World Mar	100,000	\$3.15	14:00:33
Sonic Tech	CIBC World Mar	W.D. Latimer C	152,500	\$3.40	11:39:42
Sonomax Hear	BMO Nesbitt Bu	Man Financial	150,000	\$1.40	10:56:39
Sonomax Hear	ITG Canada Cor	Wolverton Secu	100,000	\$1.35	15:25:27
Sonomax Hear	TD Securities	TD Securities	102,000	\$1.40	12:23:09
Spider Res	National Bank	RBC Capital Ma	110,000	\$0.95	11:41:03
Staccato Gld	Scotia Capital	Canaccord Capi	104,500	\$1.80	12:33:43
SthGobi Egy	Woodstone Capi	Leede Financia	200,000	\$13.600	12:45:16
TG World Egy	Wellington Wes	Wellington Wes	125,000	\$5.00	12:26:52
TG World Egy	Wellington Wes	Wellington Wes	125,000	\$5.00	15:14:22
Triple 8 Egy	Scotia Capital	Scotia Capital	100,000	\$3.50	13:29:56
Triton Egy C	National Bank	National Bank	400,000	\$6.00	10:08:28
VMS Vens Inc	Cormark Securi	Canaccord Capi	182,500	\$5.00	13:44:10
Waratah Coal	Jennings Capit	Jennings Capit	100,000	\$2.830	10:18:56
WstnZagros	UBS Securities	UBS Securities	155,100	\$2.450	15:27:11
Yukon Zinc C	BMO Nesbitt Bu	CIBC World Mar	155,000	\$2.15	15:40:23
Yukon Zinc C	CIBC World Mar	CIBC World Mar	1,200,000	\$2.15	15:58:40
Yukon Zinc C	UBS Securities	Pacific Intern	110,000	\$2.10	09:55:18

Time shown is Pacific Time

TSX VENTURE SECURITIES TRADING

Stock Name	Symbol	Bid	Ask	High	Low	Close	Chg	Value	Volume	Trns	Stock Name	Symbol	Bid	Ask	High	Low	Close	Chg	Value	Volume	Trns
2 1st Gld Expl	EFG	0.280	0.310	0.325	0.310	0.310	0.010	23,325.00	75,000	6	1 Alegro Healt	AGO	0.335	0.450	0.335	0.335	0.335		1,675.00	5,000	1
2 1st Pursuit	FPV	0.210	0.285	0.215	0.215	0.215	0.010	2,806.75	13,050	6	2 Alert B&C Co	ACB	0.260	0.270	0.270	0.250	0.260	-0.010	13,812.40	54,680	10
2 1st Source	FSR	0.200	0.450								2 Alexandria	AZX	0.115	0.120	0.120	0.120	0.120		14,040.00	117,000	3
2 1st Star Res	FS	0.165	0.195								2 Algonquin	AQX	0.090	0.110							
2 1st Wstn Fin	FWF.P	0.250	0.300								2 Alhambra Res	ALH	0.850	0.900	0.940	0.850	0.850	-0.080	11,235.00	12,000	4
1 1stGrowth Ex	FGC	0.500	0.520	0.520	0.500	0.500		6,550.00	13,000	4	2 Alix Res Cor	AIX	0.220	0.230	0.255	0.220	0.220	-0.035	112,742.49	476,000	47
2 2nd Wave A	SCS.A	0.270	0.290	0.290	0.270	0.270	-0.010	53,728.62	192,084	20z	2 All in W! Ca	ALW	0.450	0.750	0.750	0.750	0.750	0.230	375.00	500	1
2 2nd Wave b	SCS.B	2.000	2.400								2 All In W! db	ALW.DB.	00.000	0.000							
1 49 Nth Res F	FNR	10.250	11.000	11.000	10.250	11.000	0.100	87,586.60	8,077	16	2 Allana Res	AAA	0.190	0.235							
2 99 Cap Corp	WDG.P	0.200	0.000								2 Allegiance	ANQ	0.250	0.300							
2 AAER Inc	AAE	0.410	0.425	0.450	0.405	0.410	-0.015	396,857.44	943,549	170	2 Alliance	AFG	0.065	0.195							
1 Abacus M&E	AME	0.460	0.470	0.470	0.450	0.460	0.005	16,100.00	35,000	4	2 Alliance Gra	AGT.UN	12.250	12.290	12.290	12.240	12.250	0.050	58,156.00	4,750	10
2 Abbastar Ura	ABA	0.210	0.240								1 Allied Hotel	AHP	0.115	0.220							
2 Abcut Mns	ABI	0.365	0.385	0.385	0.380	0.385	0.035	19,610.00	51,000	6	2 Almo Cap	APT	0.770	0.990							
2 Abenteuer	ABU	0.155	0.175								2 Alpetro Res	ALF	0.150	0.350							
2 Abington Ven	ABV	0.145	0.160								2 Alpha Gld Cp	ALQ	0.285	0.310	0.310	0.290	0.310	-0.020	3,210.00	11,000	2
2 Abitex Res	ABE	0.400	0.450	0.430	0.390	0.430	0.035	92,479.34	231,177	21	2 Alphinat Inc	NPA	0.055	0.090							
2 Abitibi Mng	ABB	0.075	0.080	0.080	0.070	0.075		3,395.00	45,000	8	2 Alt Fuel	AFX	0.190	0.240					3.40	20	1z
2 Abode Mortga	ABD	0.085	0.090	0.100	0.085	0.090	-0.010	3,020.00	32,000	4	2 Alta Natural	AHS	0.110	0.155							
2 Academy Vens	ACV	1.700	1.740								2 Alta Oilsand	AOS	0.830	0.850	0.860	0.830	0.850	-0.010	75,537.51	88,550	39
2 Acceleware	AXE	0.930	0.960	0.960	0.870	0.960	0.040	32,509.88	35,364	16	2 AltaCanada	ANG	0.290	0.310	0.290	0.290	0.290		725.00	2,500	1
2 AccelRate	APS	0.100	0.115								2 Altai Res I	ATI	1.660	1.690	1.720	1.530	1.660	0.090	920,959.00	555,480	309
2 Access Intl	AOE	0.200	0.245								2 Altair Vens	AVX	0.180	0.250							
2 Accretive FT	LP.UN	1.200	0.000								2 Alteq Power	APK	0.050	0.055	0.055	0.050	0.050	-0.010	7,908.75	146,250	8
2 Acero-Martin	ASD	0.205	0.215	0.230	0.205	0.205	-0.005	11,477.50	52,500	11	1 Alter Nrg Co	NRG	5.250	5.390	5.380	5.150	5.250	0.150	1,036,560.00	198,900	72
2 Acrex Vens	AKV	0.105	0.115								2 Altima Res L	ARH	0.155	0.160	0.160	0.160	0.160	0.005	9,040.00	56,500	2
2 ACT360	AKM	0.045	0.100								2 Alto Vens	ATV	0.080	0.095	0.090	0.080	0.080	-0.015	17,345.00	203,500	15
1 Action Egy	AEC	1.050	1.100	1.100	1.000	1.010	-0.060	44,022.62	40,491	30z	1 Alturas Mnrl	ALT	0.215	0.220	0.220	0.220	0.220	-0.010	1,100.00	5,000	1
2 Action Mnrls	ATM	0.025	0.030	0.030	0.030	0.030	0.005	475.00	15,500	4	2 Amadeus	All	0.035	0.040	0.070	0.025	0.040	0.020	33,132.13	755,975	46
2 Active Ctrl	ACT	0.425	0.430	0.440	0.415	0.430	-0.010	369,485.31	877,355	68	2 Amador Gold	AGX	0.240	0.250	0.275	0.240	0.250	-0.030	232,855.02	890,000	74
2 Adcore Cap	ACR.P	0.120	0.150								2 Amalfi Cap	ALI.P	0.115	0.135							
1 Added Cap Co	LS	0.150	0.175	0.170	0.170	0.170	0.020	1,190.00	7,000	1	2 Amanta Res	AMH	0.110	0.135							
1 Adex Mng Inc	ADE	0.260	0.270	0.280	0.255	0.270	-0.010	20,445.00	77,700	10	2 Amarc Res	AHR	0.620	0.630	0.640	0.590	0.630	0.040	26,240.00	41,500	9
2 Admiral Bay	ADB	0.380	0.405	0.405	0.380	0.405	-0.015	80,900.49	211,400	12	2 Amarillo Gld	AGC	1.350	1.360	1.580	1.350	1.360	-0.210	42,803.00	30,300	16
2 Adriana Res	ADI	0.740	0.770	0.770	0.770	0.770	0.010	87,966.02	114,262	7z	1 Amazon Mng	AMZ	0.550	0.640	0.550	0.550	0.550	-0.100	550.00	1,000	1
1 Adroit Res	ADT	0.170	0.190	0.175	0.175	0.175		1,662.50	9,500	1	2 Amera Res Cp	AMS	0.120	0.130							
2 Advanced Exp	AXI	1.500	1.550	1.500	1.490	1.500	0.070	12,266.00	8,200	5	2 American	AJ	0.210	0.250	0.260	0.190	0.210	0.020	51,480.00	241,000	13
2 Advanced Pro	APC	0.780	0.790	0.790	0.780	0.790	-0.010	22,173.00	28,300	6	2 Ameriplas	AHL	0.015	0.015							
2 Advent Wless	AWI	0.760	0.850	0.760	0.760	0.760		1,261.18	1,666	2z	2 Amerix	APM	0.265	0.290	0.290	0.250	0.270	0.005	47,977.50	189,000	16
2 Adventre Gld	AGE	0.185	0.200								2 Amern Creek	AMK	0.200	0.210	0.220	0.200	0.200		5,020.00	25,000	5
2 Advitech Inc	AVI	0.070	0.080	0.070	0.070	0.070	-0.010	3,500.00	50,000	3	2 Amerpro A	APB.A	0.330	0.450							
2 AeroMechanic	AMA	0.770	0.780	0.800	0.760	0.760	-0.030	78,805.51	101,350	27z	2 Amex Expl In	AMX	0.235	0.250					129.00	600	2z
1 Aeroquest	AQL	2.610	2.700	2.750	2.700	2.700	0.050	33,190.00	12,200	14	2 AMI Res Inc	AMU	0.130	0.150							
2 Afrasia Mnrl	AFS	0.250	0.600								2 Amseco Expl	AEL	0.095	0.120							
2 Africa Oil	AOI	5.750	5.850	5.880	5.750	5.850	-0.050	129,470.00	22,300	6	1 Andean Amern	AAG	0.560	0.600	0.560	0.560	0.560		64,651.75	115,475	13
2 Africa W Mnr	AFW	0.160	0.170	0.175	0.150	0.160	-0.015	18,450.00	115,000	10	1 Andina Mnrls	ADM	3.470	3.520	3.550	3.410	3.480	-0.030	632,231.06	182,495	52
1 Afri-Can	AFA	0.125	0.130	0.130	0.125	0.130		24,695.00	194,500	8	2 Andover Vens	AOX	0.400	0.440	0.440	0.400	0.440	0.020	42,250.00	102,500	10
1 African Aura	AAZ	0.325	0.390								2 Anfield Vens	ANF	1.050	1.500							
2 African Gold	AGG	0.670	0.750	0.750	0.690	0.720	-0.010	6,060.00	8,500	8	2 AngelW Cap	AWC.P	0.200	0.300							
2 African Mtls	AFR	0.285	0.380								2 Anglo Potash	AGP	8.060	8.070	8.070	8.050	8.060	0.010	9,402,801.00	1,166,655	391
2 Agau Res Inc	AGS	0.190	0.230								2 Anglo Swiss	ASW	0.230	0.240	0.240	0.240	0.240	0.015	3,761.86	15,661	4
2 Agritec Sys	AGR	0.020	0.150								2 Anglo-Bomarc	ANB	0.120	0.180	0.150	0.150	0.150	0.040	10,500.00	70,000	1
2 Aguila Amer	AGL	0.090	0.200								2 Anglo-Cdn Ur	URA	0.140	0.150	0.140	0.140	0.140		7,109.60	50,830	7
2 AIS Res Ltd	AIS	0.200	0.495								2 Angoss Sftwr	ANC	0.700	0.790	0.700	0.700	0.700		1,400.00	2,000	1
2 Alb Star	ASX	0.405	0.410	0.420	0.385	0.400	0.010	31,446.28	76,961	28	2 Animas Res	ANI	1.070	1.100	1.170	1.070	1.100	-0.080	95,956.00	85,400	57
2 ALDA Pharmac	APH	0.660	0.700	0.730	0.620	0.700	0.080	154,064.98	232,200	62	1 Anoraq Res	ARQ	3.070	3.140	3.190	3.080	3.080	0.040	167,185.11	53,474	77
2 Alder Res	ALR	0.320	0.380	0.400	0.350	0.350	0.030	21,370.00	58,000	10	2 Ansell Cap	ACP.P	0.150	0.220							
2 Aldershot	ALZ	0.075	0.080	0.080	0.075	0.075	0.005	51,180.50	678,100	18	2 Antares Mnrl	ANM	3.880	3.900	4.050	3.760	3.900	-0.050	338,807.00	8	

TSX VENTURE SECURITIES TRADING

Stock Name	Symbol	Bid	Ask	High	Low	Close	Chg	Value	Volume	Trns	Stock Name	Symbol	Bid	Ask	High	Low	Close	Chg	Value	Volume	Trns
2 Anthem Vens	AVE.P	0.420	0.000								2 Aurifer Cap	AUF.P	0.125	0.215							
2 Anthony Clrk	ACL	0.380	0.550								2 Ausam Energy	AZE	1.770	2.000	1.770	1.760	1.770	0.070	13,609.00	7,700	2
1 Antigua Entp	ANE	0.225	0.320								2 Autex Cap	AXS.P	0.450	0.660							
1 Apella Res	APA	0.095	0.100	0.095	0.095	0.095		8,492.50	89,500	7	2 Austin Devs	AUL	0.095	0.100	0.100	0.095	0.100	0.005	26,017.50	267,000	21
2 Apex Cap	AAX	0.100	0.150								2 Austral Pac	APX	0.640	0.720							
2 Apogee Mnrls	APE	0.335	0.350	0.350	0.335	0.350	0.005	49,287.50	142,000	8	2 Automated	AUT	0.160	0.170	0.160	0.160	0.160		960.00	6,000	1
2 Apoquindo Mn	AQM	1.130	1.150	1.200	1.130	1.200	0.020	28,162.25	23,875	9	2 Avalanche Mn	AVH	0.120	0.130	0.125	0.125	0.125	0.005	11,875.00	95,000	1
1 Appal	APP	0.100	0.105								1 Avalon Works	AWB	0.030	0.040							
2 Appleton Exp	AEX	0.230	0.240								2 Avante Sec	ASY	0.390	0.445	0.390	0.390	0.390		6,825.00	17,500	3
1 Appulse Corp	APL	0.230	0.285	0.240	0.235	0.235	-0.015	3,550.00	15,000	2	2 Avantec Tech	AVV	0.055	0.070							
1 Aptilon Corp	APZ	0.200	0.260	0.270	0.195	0.270		69,609.76	313,832	20	2 Avian Cap	AVA.P	0.180	0.400							
2 Aqua-Pure	AQE	0.700	0.730	0.710	0.650	0.700	0.060	15,605.00	22,500	7	1 Avino S & G	ASM	1.420	1.500							
2 Aquarius Ctg	AQC	0.020	0.025	0.025	0.025	0.025	0.005	1,000.00	40,000	1	2 Avion Res	AVR	0.420	0.445	0.500	0.420	0.420	-0.060	16,265.00	36,000	24
2 Aqueous Cap	AQS.P	0.250	0.440								2 Award Cap	AWD.P	0.180	0.230							
2 Aranka Gold	ARK	1.400	1.750	1.550	1.400	1.400		8,900.00	6,000	5	2 AXMIN Inc	AXM	0.470	0.500	0.510	0.500	0.500		2,265.00	4,500	2
1 Arapaho Cap	AHO	0.850	1.800								2 AXQP Inc	PIV	0.065	0.220							
1 Arcan Res	ARN	2.800	2.850	2.900	2.800	2.800	-0.060	67,484.49	23,660	22z	2 Azimut	AZM	3.010	3.090	3.090	3.000	3.000	-0.070	20,231.40	6,680	12
2 Archangel	AAD	1.530	1.550	1.560	1.550	1.550	-0.050	29,460.00	19,000	4	2 Azteca Gld	AZG	0.180	0.190	0.180	0.180	0.180	-0.010	4,525.60	25,160	4z
2 Archon Mnrls	ACS	2.750	2.990	2.850	2.750	2.750		5,550.00	2,000	2	2 Aztek Egy Lt	AZK	0.015	0.020							
2 Arctic Star	ADD	0.090	0.100	0.100	0.085	0.100		31,972.50	344,000	26	1 Azure Res Co	AZU	0.080	0.085							
2 Arcturus Ven	AZN	0.040	0.070	0.050	0.045	0.045	-0.005	3,525.00	75,000	2	1 B2Gold Corp	BTO	1.260	1.350	1.350	1.280	1.350	0.070	71,245.00	54,000	9
2 Arcus Dev Gr	ADG	0.240	0.295								2 BacTech Mng	BM	0.090	0.095	0.095	0.085	0.090	-0.005	2,980.00	33,000	4
2 Argenta O&G	AZA	0.235	0.250	0.240	0.220	0.240	0.005	70,592.49	305,500	30	2 Baden Techs	BDZ	0.240	0.260	0.240	0.240	0.240		2,640.00	11,000	3
2 Argenta wt	AZA.WT	0.000	0.050								2 Ballard G&S	BGS	0.055	0.060	0.055	0.055	0.055		347.50	6,500	2z
2 Arian Svr	AGQ	0.250	0.260	0.265	0.250	0.260	-0.005	26,790.00	103,500	87	2 Ballyliffin	BLL.P	0.195	0.345							
2 Aries Res Cp	AES	0.040	0.060	0.045	0.040	0.040		510.00	12,000	2	2 Bandera Gold	BGL	0.250	0.270	0.225	0.220	0.225	-0.005	7,350.00	33,000	4
2 Armada Data	ARD	0.105	0.120								2 Bandon Cap R	BAR	0.050	0.060	0.050	0.050	0.050		2,900.00	58,000	2
2 Armadillo	ARO.P	0.140	0.180	0.140	0.140	0.140	-0.030	700.00	5,000	1	2 Bard Vens	CBS	0.150	0.155	0.155	0.150	0.155	0.005	11,060.00	73,000	15
2 Arrow Egy	AOF	0.215	0.230	0.235	0.220	0.235	0.005	6,515.00	29,000	8	2 Barker Mnrls	BML	0.100	0.105	0.105	0.105	0.105	0.005	210.00	2,000	1
2 Arrowhead A	AWP.A	0.200	0.245	0.200	0.200	0.200		5,000.00	25,000	2	2 Bayfield Ven	BYV	0.290	0.320							
2 Artha Res	AHC	0.280	0.350								2 Baymount Inc	BYM	0.100	0.105	0.105	0.105	0.105	0.005	6,930.00	66,000	2
2 Arura Pharma	ARP	0.020	0.025	0.020	0.020	0.020	-0.005	200.00	10,000	1	2 Bayou Bend	BBP	0.630	0.640	0.680	0.600	0.640		732,097.38	1,107,930	122
2 Ascot Res	AOT	0.860	0.880	0.900	0.860	0.880	-0.020	17,580.00	20,000	4	2 Bayshore Pet	BSH	0.070	0.090	0.085	0.070	0.070	0.010	1,340.00	17,000	2
2 Ashburton	ABR.P	0.140	0.180								1 Bayswater Ur	BAY	0.400	0.410	0.430	0.390	0.400	-0.025	133,787.80	328,059	76
2 Asia Now Res	NOW	0.355	0.420	0.420	0.420	0.420	0.050	210.00	500	1	2 Bayview Publ	BVP.P	0.200	0.285							
2 Asian Mnrl R	ASN	1.610	1.700	1.730	1.670	1.700	0.030	59,710.00	35,000	4	2 BCGold Corp	BCG	0.250	0.285	0.250	0.245	0.245	0.005	7,337.50	29,500	4
2 Asian TV	SAT	1.100	1.150	1.200	1.150	1.150	0.050	37,300.00	32,000	7	2 BCM Res Corp	B	0.260	0.290	0.285	0.285	0.285	0.025	855.00	3,000	1
2 Aston Hill	AHF	0.430	0.440								2 BCY Res Inc	BCY	0.110	0.120							
2 Astorius Res	ASQ.P	0.125	0.000								2 Beacon Acqui	BAP.P	0.200	0.000							
2 Astral Mng	AST	0.275	0.300	0.300	0.300	0.300		9,900.00	33,000	3	1 Bear Creek W	BCM.WT	1.500	1.600							
2 ATAC Res Ltd	ATC	0.210	0.250								1 Bear Crk Mng	BCM	6.900	7.020	7.020	6.820	7.020	0.110	156,586.16	22,708	34
1 Atacama Mnrl	AAM	1.010	1.060	1.090	1.010	1.060	0.010	29,897.00	27,800	12	2 Bearclaw Cap	BRL	0.185	0.215							
2 Athabasca Mn	ABM	0.410	0.450								2 Beartooth PI	BTP	0.075	0.080	0.080	0.075	0.080	0.005	8,655.00	114,500	7z
1 Athlone Egy	ATH	0.690	0.720	0.700	0.670	0.690		53,165.00	78,000	9	2 Beaufield Re	BFD	0.165	0.170	0.170	0.165	0.165	0.005	7,007.50	41,500	4
2 ATI Airtest	AAT	0.040	0.050								1 Beaumont A	BMN.A	1.060	1.200							
2 Atikwa Mnrls	ATK	0.065	0.085								2 Bell Copper	BCU	0.640	0.700	0.700	0.650	0.700	0.040	9,452.48	14,004	9
2 Atlantic Ind	ANL	0.110	0.155								2 Bellamont A	BMX.A	1.570	1.700	1.600	1.550	1.570	0.020	151,023.39	94,670	14z
2 Atlas Mnr Wt	AMR.WT	0.020	0.095								2 Bellamont B	BMX.B	4.430	5.000	4.600	4.310	4.600	0.100	12,240.00	2,720	3
2 Atlas Mnrls	AMR	0.105	0.115								2 Bellhaven C	BHV	0.740	0.790	0.790	0.790	0.790	-0.020	1,975.00	2,500	3
2 Atomic Mnrls	ATL	0.135	0.150	0.155	0.155	0.155	-0.005	155.00	1,000	1	2 Belmont Res	BEA	0.100	0.110							
2 ATW Ven Corp	ATW	0.740	0.750	0.780	0.750	0.750	-0.030	197,519.02	259,000	41	1 Belvedere	BEL	1.200	1.350	1.200	1.200	1.200		360.00	300	1
1 Audiotech He	AUD	0.140	0.155								2 Benchmark Eg	BEE	0.410	0.450							
1 AuEx Vens	XAU	2.210	2.250	2.290	2.220	2.220	-0.010	10,939.75	4,875	7z	2 Benton Res	BTC	0.520	0.530	0.540	0.490	0.520	0.035	432,515.00	875,500	47
2 Augen Cap Co	AUG	0.220	0.230	0.220	0.210	0.210		2,305.00	10,500	2	2 Berkeley II	BIZ.P	0.100	0.160							
2 Augyva	AUV	0.400	0.420	0.400	0.400	0.400	0.020	4,200.00	10,500	4	2 Berkley Res	BKS	0.155	0.195							
2 Aura Svr Res	AUU	0.190	0.215								1 Beta Mnrls	BMI	0.100	0.105							
2 Auramex Res	AUX	0.085	0.105								1 Bevo Agro	BVO	0.170	0.240							
2 Aurcana Corp	AUN	0.560	0.590	0.600	0.560	0.570	-0.010	230,935.02	398,000	53	1 BFS Entmt &	BFS	0.285	0.335							
2 Aurea Mng	MXA	0.125	0.140					4.20	40	1z	2 Big Bar Res	BBK	0.100	0.105	0.105	0.105	0.105		1,050.00	10,000	1
2 Auricle Biom	AUB.P	0.210	0.260	0.215	0.210	0.215	0.005	4,720.00	22,000	2	2 Big Red Diam	DIA	0.040	0.050							

TSX VENTURE SECURITIES TRADING

Stock Name	Symbol	Bid	Ask	High	Low	Close	Chg	Value	Volume	Trns	Stock Name	Symbol	Bid	Ask	High	Low	Close	Chg	Value	Volume	Trns	
2 Big Stick	BSM	0.185	0.210	0.200	0.180	0.180	-0.040	11,310.00	57,500	9	1 Buffalo Res	BFR	1.290	1.300	1.290	1.260	1.290	0.030	66,591.88	52,488	13	
2 Bioasis Tech	BTI	0.570	0.600	0.680	0.600	0.600		30,729.00	48,800	9	2 Burcon Nutra	BU	9.400	9.550	9.550	9.350	9.500	-0.100	37,085.00	3,900	6	
2 Bio-Extracti	BXI	0.380	0.390	0.400	0.390	0.390		135,372.00	338,600	25	2 Bus Sys Inc	BUS	0.030	0.050	0.050	0.030	0.030	-0.005	2,300.00	50,000	4	
1 Biorem Inc	BRM	0.900	0.950	0.900	0.820	0.900		2,620.00	3,000	2	2 Butler Devs	BTD	0.035	0.065								
2 BioSyent Inc	RX	0.100	0.170								2 Buzz TeleCom	BZZ	0.035	0.060								
2 Bioxel	BIP	0.150	0.160	0.160	0.130	0.150		74,616.67	498,681	48	2 C Level II	CIL.P	0.200	0.000								
2 Birch Lake	BLA.P	0.315	0.390								2 C2C Gld Corp	CCN	0.130	0.135	0.130	0.130	0.130	0.005	10,272.20	79,020	7z	
2 Bitterroot	BTT	0.280	0.310	0.310	0.275	0.310		7,596.92	26,533	6z	2 Cabo Drillin	CBE	0.580	0.600	0.600	0.600	0.600		9,000.00	15,000	2	
2 Bitumen Cap	BTM.P	0.080	0.130								2 Cache Expl	CAY.P	0.130	0.200								
2 Black Bull	BBS	0.090	0.105	0.100	0.090	0.090		5,625.00	61,500	6z	2 Cadan Res Co	CNF	0.125	0.150	0.140	0.130	0.140	-0.010	1,370.00	10,500	2	
2 Black Pearl	BLK	0.155	0.175	0.160	0.160	0.160	0.005	3,520.00	22,000	4	2 Cadillac Mng	CQX	0.090	0.095	0.090	0.090	0.090		360.00	4,000	2	
2 Blackdog Res	DOG	0.260	0.290	0.290	0.290	0.290	0.030	7,685.00	26,500	3	1 Cadiscor Res	CAO	0.430	0.440	0.440	0.400	0.440	0.015	18,721.89	44,659	9	
2 Blackstone V	BLV	0.540	0.550	0.550	0.540	0.550	0.010	15,050.00	27,500	3	2 Cagim Real E	CIM	0.500	0.630								
2 Blandings	BDC.P	0.130	0.200								2 Calibre Mng	CXB	0.200	0.225	0.210	0.210	0.210	0.010	5,250.00	25,000	2	
2 Blue Cove	BCV.P	0.200	0.350								2 California N	CNO	0.115	0.170								
1 Blue Parrot	BPA	0.025	0.030								1 Callinan Mns	CAA	2.780	2.810	2.850	2.740	2.750	-0.100	387,955.00	139,400	60	
2 Blue Sky Ura	BSK	0.320	0.355								2 Calotto Cap	TTO.P	0.080	0.100	0.095	0.080	0.080	-0.010	4,585.00	50,000	7	
2 Blue Sky Wt	BSK.WT	0.000	0.100								2 Calypso Uran	CLP	0.300	0.335								
2 Blue Vista	BV	0.090	0.130								2 Canaco Res	CAN	0.180	0.190	0.190	0.180	0.190	0.020	1,300.00	7,000	2	
1 Bluepoint	BLP	0.355	0.365					111.56	333	1z	1 Canadrea db	CDN.DB.	00.000	0.000								
2 Bluerock Acq	BC.P	0.210	0.350	0.250	0.110	0.210	0.110	85,500.00	439,000	18	1 CanaDream Co	CDN	0.450	0.550								
2 Bluerock Res	BRD	0.550	0.560	0.550	0.520	0.550	0.020	4,005.00	7,500	4	2 Canaf Grp In	CAF	0.100	0.145								
2 BlueRush Med	BTV	0.120	0.130	0.135	0.130	0.130		6,550.00	50,000	5	1 CanAlaska Ur	CVV	0.275	0.285	0.290	0.270	0.285		29,922.50	106,500	18	
2 BNP Res A	BNX.A	1.060	1.200	1.250	1.050	1.050	-0.250	7,620.00	7,000	5	2 Canasia Inds	CAJ	0.205	0.210	0.210	0.195	0.210	0.005	329,865.00	1,637,500	103	
2 BNP Res B	BNX.B	3.000	3.250	3.500	3.500	3.500		3,500.00	1,000	1	2 Canasil Res	CLZ	0.240	0.275	0.255	0.240	0.240	-0.020	9,677.00	39,100	6z	
2 Boe Cap Corp	BOC.P	0.170	0.200								2 Candorado Op	CDO	0.115	0.130	0.130	0.115	0.130	0.010	4,640.00	37,000	4	
2 Bold Vens	BOL	0.380	0.400	0.380	0.380	0.380	0.030	1,520.00	4,000	2	1 Canext Egy	CXZ	0.710	0.730	0.730	0.730	0.730		7,318.36	10,027	3	
1 Bolero Res	BRU	0.170	0.175	0.175	0.170	0.175	-0.010	34,362.50	196,500	13	2 Cangold Ltd	CLD	0.130	0.150								
2 Bonanza Res	BRS	0.160	0.165	0.165	0.165	0.165	0.005	8,745.00	53,000	4	2 Canosat The	CTH	0.170	0.200	0.200	0.185	0.200	0.015	46,770.00	238,500	20	
2 Bonaparte	BON.P	0.500	0.550	0.500	0.500	0.500		2,500.00	5,000	1	2 Canoel Intl	CIL.P	0.200	0.300	0.300	0.300	0.300		3,000.00	10,000	2	
2 Bonaventure	BVT	0.275	0.280	0.290	0.280	0.280		13,490.00	48,000	7	1 Canoro Res	CNS	1.410	1.420	1.460	1.300	1.410	-0.050	54,465.00	38,600	15	
2 Bordeaux Egy	BDO	0.030	0.035	0.035	0.030	0.035		10,587.50	334,500	20	2 Canplats Res	CPQ	3.220	3.310	3.300	3.150	3.300	0.140	204,060.00	63,000	63	
2 Bordeaux Wt	BDO.WT	0.000	0.005								2 Canstar Res	ROX	0.110	0.120	0.115	0.115	0.115	0.010	1,150.00	10,000	4	
2 Boss Power C	BPU	0.120	0.190	0.150	0.150	0.150	-0.020	327.70	2,277	2z	2 Cantex Mn De	CD	0.115	0.120	0.115	0.115	0.115	-0.010	17,940.00	156,000	5	
2 Bowram Egy	BRO.P	0.170	0.200	0.170	0.170	0.170		1,700.00	10,000	2	1 Cantronic Sy	CTS	0.225	0.235	0.240	0.240	0.240	0.010	240.00	1,000	1	
2 Boxxer Gold	BXX	0.055	0.060	0.060	0.060	0.060	0.010	600.00	10,000	1	2 Canyon Crk	CYF	0.080	0.090	0.090	0.080	0.090	0.010	690.00	8,500	4	
1 Bralorne Gld	BPM	1.120	1.130	1.130	1.100	1.120	-0.010	4,404.85	3,945	9	2 Cap BLF Inc	BLF	0.185	0.190								
2 Branchez-Vou	BZV	0.250	0.350					15.18	66	1z	2 Cap Valmoris	VMO.P	0.300	0.350	0.300	0.300	0.300		150.00	500	1	
2 Bravo Ventur	BVG	0.360	0.380	0.370	0.320	0.370	0.050	194,976.95	556,557	82	1 Cap Wapiti I	WTI	0.050	0.170								
1 Brazalta Res	BRX	0.600	0.610	0.600	0.600	0.600		16,800.00	28,000	5	2 Capella Res	CPS	0.140	0.150	0.160	0.140	0.150	-0.015	48,859.80	331,780	14	
2 Brazauro Res	BZO	0.630	0.680	0.720	0.630	0.690	0.120	33,395.00	49,000	17	2 Cap-Ex Vens	CEV.P	0.085	0.000								
2 BrCon.Oil	BCO	0.370	0.740								2 Cap-Link Ven	CAV	0.175	0.250								
1 Brett Res	BBR	0.950	1.000	0.960	0.920	0.960		15,680.00	16,500	6	2 Capstock Fin	CPK.P	0.310	0.500								
1 Bri-Chem Cor	BRY	1.800	2.000	1.860	1.860	1.860		991.25	535	2z	2 Capvest db	CVS.DB	98.500	99.000	98.500	98.490	98.490	0.220	10,834.60	11,000	3	
2 Bridge Res	BUK	1.150	1.160	1.180	1.120	1.160	0.010	491,021.00	427,600	61	2 CAPVEST Inco	CSV	1.280	1.350	1.340	1.280	1.340	0.060	6,078.59	4,633	5	
2 Brigadier Gl	BRG	0.045	0.050	0.045	0.045	0.045	-0.015	867.50	19,500	4z	2 Carat Expl	CRZ	0.400	0.470	0.440	0.440	0.440	-0.030	98,560.00	224,000	3	
1 Brilliant Mn	BMC	1.050	1.060	1.100	1.060	1.060		156,781.50	143,050	19	2 CardioComm S	EKG	0.160	0.200					56.00	400	1z	
2 Britannica	BRR	0.135	0.160								2 Cariboo Rose	CRB	0.140	0.155	0.140	0.140	0.140		1,214.00	8,700	2z	
2 Broadband	BLC	0.020	0.035								2 Carlaw Cap I	CAW.P	0.000	0.235								
2 Broadview	BDP	0.070	0.080	0.080	0.080	0.080	0.010	1,200.00	15,000	1	2 Carlin Gold	CGD	0.055	0.070	0.070	0.055	0.055	-0.010	9,820.00	166,000	11	
2 Brookemont	BKT.P	0.250	0.000								2 Carlton LPU	CTP.UN.A	0.150	0.000								
2 Brownstone V	BWN	1.250	1.260	1.350	1.250	1.250	-0.040	187,895.02	144,500	22	2 Carlyle Mng	CLY.P	0.540	0.600	0.600	0.570	0.600	0.080	7,155.00	12,000	4	
2 BRS Vens Ltd	BRV.P	0.175	0.195								2 Carmax Expls	CMX	0.075	0.080	0.080	0.075	0.075		21,845.00	289,000	15	
1 BRter Minds	BRI	0.120	0.140								2 Carrington	CAQ.P	0.120	0.185								
2 BSM Techs	GPS	0.065	0.070	0.065	0.065	0.065		975.00	15,000	1	1 Cartier Res	ECR	0.420	0.450	0.420	0.420	0.420	0.005	4,200.00	10,000	1	
1 BTB Real db	BTB.DB.B	93.300	00.500								2 Cascade Res	CC.P	0.265	0.400								
1 BTB Real E d	BTB.DB	90.050	097.000								2 Cascadero Co	CCD	0.100	0.110	0.100	0.100	0.100		14,000.00	140,000	5	
1 BTB Real T U	BTB.UN	1.210	1.280	1.280	1.190	1.200	-0.050	30,														

TSX VENTURE SECURITIES TRADING

Stock Name	Symbol	Bid	Ask	High	Low	Close	Chg	Value	Volume	Trns	Stock Name	Symbol	Bid	Ask	High	Low	Close	Chg	Value	Volume	Trns
2 Cassidy Gld	CDY	0.210	0.240	0.210	0.210	0.210	0.010	105.00	500	1	2 Chrysalis VI	CPC.P	0.200	0.270							
2 Cassius Vens	CZ.P	0.415	0.500	0.410	0.410	0.410	-0.040	820.00	2,000	1	2 Churchill Eg	CEI	0.405	0.460					115.50	300	1z
2 Castillian	CT	0.500	0.510	0.500	0.495	0.500	0.020	41,640.00	84,000	8	2 CIBT Educati	MBA	1.980	2.000	2.000	1.980	2.000	-0.030	38,572.00	19,300	12
1 Castle Gold	CSG	0.390	0.420	0.420	0.390	0.390	-0.020	23,570.00	58,500	13	2 Cincoro Cap	FIV.P	0.170	0.300							
2 Castle Res I	CRI	0.195	0.300								2 Cinema Inter	CWK	0.030	0.035							
2 Catalina	CEA	0.080	0.100								2 Cinemage Cor	CIG	0.015	0.020	0.015	0.015	0.015		1,065.00	71,000	1
2 Cathay Fores	CFZ	0.950	0.960	1.000	0.880	0.960	0.080	1,694,869.50	1,878,850	63	2 Circumpac Eg	CER	0.110	0.150							
2 Cats Eye Cap	CYE.P	0.450	0.460	0.460	0.460	0.460	0.060	230.00	500	1	1 Cirrus Egi	CYR	4.150	4.250	4.150	4.000	4.150		127,015.00	31,500	9
2 Cavan Vens	CVN	0.320	0.340								2 Cleanfield	AIR	0.920	1.000	1.050	0.900	0.900	-0.250	6,600.00	6,500	2
1 C-Com Satell	CMI	0.365	0.420								2 Clearford	CLI	0.000	0.150							
2 CCT Cap Ltd	CCW	0.210	0.315								1 Clemex A	CXG.A	0.200	0.210							
2 Cda Egi Part	CE	1.310	1.330	1.340	1.310	1.310	-0.040	4,536.00	3,400	5	2 Clifton Star	CFO	2.150	2.230	2.400	2.180	2.230	0.160	18,927.00	8,375	8
2 Cdn Arrow Mn	CRO	0.380	0.385	0.385	0.375	0.385	0.005	21,202.50	55,500	10	2 Cloudbreak	CDB	0.085	0.095	0.095	0.080	0.085	-0.015	132,455.00	1,594,100	66
1 Cdn Equip LP	CFL.UN	5.780	6.100	6.050	5.770	6.050	0.280	39,297.00	6,700	5	2 CMC Mtls Ltd	CMB	0.550	0.600							
2 Cdn Imperial	CVV	0.165	0.170	0.180	0.155	0.170	0.010	600,982.13	3,567,742	171	2 CMQ Res Inc.	CMQ	0.060	0.070							
2 Cdn Mng Co.	CNG	0.095	0.100	0.100	0.095	0.095		8,560.00	88,000	7	2 CMYK Cap Inc	MYK.P	0.125	0.200							
2 Cdn Orebody	CO	0.240	0.250	0.270	0.240	0.250	0.015	2,155.00	8,500	6	2 CNR Cap Corp	PY.P	0.110	0.000							
2 Cdn Phoenix	CPH	0.155	0.160	0.160	0.150	0.160		66,101.50	432,200	16	2 CO2 Solution	CST	0.160	0.180	0.160	0.160	0.160		350.00	2,150	2
2 Cdn Shield	CSP	0.100	0.110	0.110	0.100	0.100	-0.010	9,600.00	90,000	6	1 Coastal	CEN	4.500	4.600	4.510	4.350	4.500	0.050	751,006.50	168,050	30
2 Cdn Spirit	SPI	1.070	1.100	1.100	1.030	1.100	0.100	54,932.00	50,600	14	2 Coastport	CPP	0.100	0.120	0.100	0.100	0.100		34,500.00	345,000	8
2 Ceapro Inc	CZO	0.165	0.200					32.19	222	1z	2 Cobalt A	CB.A	0.450	0.485	0.490	0.490	0.490	0.040	2,450.00	5,000	1
2 Cedar Mounta	CED	0.285	0.350								2 Cobalt Egi B	CB.B	2.800	5.990							
2 Cell-Loc Loc	LTI	0.110	0.120	0.120	0.110	0.115		7,361.07	66,123	15z	2 Cobra Ven Cp	CBV	0.480	0.500	0.490	0.480	0.490		7,060.00	14,500	2
2 Cellstop Sys	KNO	0.065	0.095								2 Cogitore Res	WOO	0.265	0.285	0.290	0.270	0.280	-0.010	13,850.00	50,000	4
2 Celtic Mnrls	CME	0.510	0.530	0.530	0.500	0.530	0.030	48,987.00	97,200	12z	2 Colibri Res	CBI	0.120	0.140	0.145	0.145	0.145		145.00	1,000	1
2 Cematrix Cor	CVX	0.210	0.235	0.235	0.210	0.235	0.025	432.50	2,000	2	2 Colombian Mn	CMJ	1.000	1.020							
1 Cencotech	CTZ	0.025	0.055								2 Colonia Egi	CLA	0.115	0.125							
2 Cenit Corp	CNT	0.070	0.090								2 Colstar Ven	CTR.P	0.380	0.000							
2 Cent Alta A	CWC.A	1.750	1.990	1.750	1.750	1.750	-0.020	1,967.50	1,125	3	2 Columbia Mtl	COL	0.145	0.150	0.150	0.145	0.150		26,300.00	177,000	13
2 Cent Inds Co	CND.A	0.150	0.170								2 Columbia Yuk	CYU	0.530	0.540	0.570	0.530	0.530	-0.040	4,095.00	7,500	2
2 Centiva Cap	CVC	0.100	0.120	0.100	0.100	0.100		150.00	1,500	2	2 Columbus Gld	CGT	0.420	0.425	0.420	0.415	0.420	0.010	20,261.00	48,350	14
2 Centric Egi	CTE	0.175	0.185	0.185	0.180	0.185	0.030	11,740.00	65,000	5	2 Comet Inds	CMU	1.400	1.620							
2 Centurion Mn	CTN	0.330	0.440								1 Commander Re	CMD	0.175	0.180	0.175	0.170	0.175	0.015	8,660.00	49,500	7
2 Century Egi	CEY	0.065	0.080								1 Commerce Res	CCE	0.850	0.880	0.880	0.850	0.850	-0.020	32,243.91	37,077	11
2 Century Mng	CMM	0.165	0.175	0.180	0.175	0.180		63,090.00	353,000	29	1 Committe Bay	CBR	0.270	0.295	0.275	0.270	0.270	-0.025	7,145.00	26,000	4
2 Ceres Cap	SRS.P	0.235	0.270								2 Compliance E	CEC	0.500	0.510	0.510	0.460	0.510	0.030	91,401.00	188,800	37
1 Cervus LP	CVL.UN	23.000	23.740	24.500	23.250	23.250	0.250	46,952.00	2,000	11	2 ComW Entpr	CWP.A	0.110	0.140							
2 CGX Egi	OYL	2.680	2.800	2.880	2.680	2.800	-0.050	105,458.75	37,575	35	2 ComW Entpr B	CWP	0.085	0.175							
2 Chalice Diam	COD	0.100	0.115	0.120	0.105	0.120	0.020	7,256.61	65,166	9	2 Condor Res	CN	0.760	0.790	0.760	0.700	0.760	0.040	23,100.00	31,500	5
2 Chalk Media	CKM	0.135	0.140	0.150	0.135	0.135	-0.005	53,255.00	379,000	13	2 Coniagas Res	CNY	0.225	0.300							
2 Challenger E	CHQ	4.320	4.380	4.380	4.320	4.320	-0.030	433,849.00	99,200	38	2 Conporec Inc	CNX	0.900	1.050							
2 Challngwr	CHQ.WT	0.930	1.100	1.100	1.100	1.100		9,350.00	8,500	2	2 Conquest Res	CQR	0.060	0.065	0.060	0.060	0.060		2,280.00	38,000	2
2 Champion Bea	CBA	0.460	0.510	0.490	0.460	0.490	0.030	7,200.00	15,000	3	2 Cons Abaddon	ABN	0.155	0.160	0.165	0.150	0.150	-0.005	29,946.12	192,625	19
2 Champion Mnr	CHM	0.650	0.750	0.740	0.600	0.740	0.120	32,760.00	49,000	12	1 Cons EnviroW	CWD	0.350	0.400							
1 Changfeng Egi	CFY	0.500	0.570								2 Cons Firstfd	FFP	0.200	0.350							
2 Channel	CHU	0.050	0.055	0.060	0.050	0.050		2,060.00	41,000	4	2 Cons Gbl Di	CK	0.255	0.270	0.250	0.250	0.250		750.00	3,000	1
1 Chapeau Res	CHI	0.355	0.375	0.380	0.320	0.360	-0.025	48,872.50	137,000	31	2 Cons Gld Win	GWV	0.180	0.200	0.205	0.175	0.200		11,560.00	62,000	13
1 Charter Real	CRH.UN	2.000	2.090	2.090	1.960	2.090	0.120	17,786.76	8,984	8z	2 Cons Pac Bay	CBP	0.100	0.110	0.110	0.100	0.100	-0.005	13,215.00	130,500	12
2 Chemaphor	CFR	0.180	0.220								2 Cons Puma Mn	CPW	1.150	1.250	1.240	1.240	1.240	0.090	27,280.00	22,000	1
2 CHEQ-IT Ltd	CQT	0.085	0.100								2 Cons Spire	CZS	0.160	0.165	0.160	0.145	0.160	0.005	25,590.00	170,500	20
1 Chesapeake	CKG	6.160	6.240	6.280	6.080	6.240	0.140	223,640.80	35,980	16	1 CON-SPACE Co	CCB	0.280	0.335							
1 Chesapeake w	CKG.WT	2.650	3.490	2.990	2.990	2.990		5,980.00	2,000	1	2 Constantine	CEM	0.460	0.550	0.550	0.520	0.550	0.030	10,790.00	20,000	4
2 Chesstow	CHC.P	0.120	0.180								2 Contact Expl	CEX	0.315	0.355	0.340	0.335	0.340	0.035	13,603.10	40,180	4
2 China Drill	CPB.P	0.550	0.000								2 Contec Innov	BUZ	0.100	0.110							
1 China Educat	CHN	0.490	0.660	0.790	0.670	0.670	-0.030	8,038.75	11,625	4z	2 Continuum	CNU	0.090	0.095	0.090	0.090	0.090	0.005	4,050.00	45,000	7
2 China One	CHO.P	0.310	0.490								2 Continuum H	CCF	0.115	0.180							
2 Chinook Cap	CNK.P	0.250	0.290								1 Contl Mnrls	KMK	1.280	1.300	1.270	1.250	1.270	-0.010	41,150.00	32,650	8
2 Christopher	CJG	0.095	0.100	0.100	0.090	0.100	0.005	25,720.00	260,500	16z	1 Contl Nickel	CNI	2.660	2.750							
2 Chrome Cap	KRM.P	0.200	0.320								2 Conway Res	CWY	0.090	0.095	0.095	0.090					

TSX VENTURE SECURITIES TRADING

Stock Name	Symbol	Bid	Ask	High	Low	Close	Chg	Value	Volume	Trns	Stock Name	Symbol	Bid	Ask	High	Low	Close	Chg	Value	Volume	Trns
2 Coopers Park	XCP	0.235	0.400					0.43	2	1z	1 Decision Dyn	DDY	0.070	0.100							
2 Copper Canyo	CPY	0.380	0.385	0.380	0.360	0.380	0.020	12,020.00	32,000	9	2 Decourcy Cap	DCR.P	0.100	0.300							
2 Copper Creek	CPV	0.065	0.070								2 Dejour Entrp	DEJ	1.500	1.590	1.590	1.450	1.580	0.050	39,602.47	25,760	20
2 Copper Fox M	CUU	0.470	0.490	0.490	0.470	0.490		9,980.00	21,000	9	2 Deloro Res	DLL	0.265	0.280	0.275	0.270	0.270	-0.005	8,395.00	31,000	4
2 Copper Mount	CUM	2.210	2.250	2.290	2.230	2.250		747,830.00	329,550	147	2 Delta Expl	DEV	0.270	0.290	0.290	0.270	0.270		2,885.40	10,324	6
2 Copper Ridge	KRX	0.090	0.100	0.100	0.095	0.100	0.005	14,947.03	150,027	11	2 Delta Uraniu	DUR	0.500	0.600	0.530	0.500	0.500	-0.050	7,920.25	15,775	11
1 Coral Gld	CLH	0.940	0.950								2 Dentonia Res	DTA	0.035	0.040	0.040	0.030	0.035		1,302.00	33,200	6
2 Coral Sea	CPO	0.065	0.095								1 DEQ Sys Corp	DEQ	1.390	1.400	1.450	1.310	1.400	0.150	758,318.50	538,650	240
2 Corbal Cap	RBL.P	0.290	0.310	0.310	0.300	0.300	-0.010	5,750.00	19,000	2	2 Derek O&G	DRK	0.130	0.145	0.130	0.130	0.130	-0.015	2,600.00	20,000	4
1 Cordy Ofield	CKK	0.970	1.100	1.000	0.930	1.000	0.050	51,474.40	53,266	12	2 Desert Gld V	DAU	0.760	0.870	0.870	0.750	0.750	-0.120	3,831.36	4,703	5z
2 Corex Gold	CGE	0.255	0.290								2 Desmarais	DES	0.180	0.215							
2 Cornerstone	CGP	0.230	0.235	0.230	0.210	0.230	-0.005	65,500.00	292,000	31	2 Detector Exp	DEX	0.240	0.280							
2 Coronado Res	CRD	0.430	0.490	0.490	0.490	0.490		4,655.00	9,500	5	2 Devonshire R	DSH	0.310	0.520	0.400	0.400	0.400	0.020	1,600.00	4,000	1
2 Coronation	CMV	0.240	0.250	0.250	0.250	0.250	-0.005	7,000.00	28,000	1	2 DevStudios	DVE	0.020	0.030							
2 Corsa Cap	CSO	0.340	0.500	0.340	0.340	0.340		340.00	1,000	1	2 Dia Bras	DIB	0.410	0.420	0.430	0.405	0.410	-0.020	29,625.00	70,000	20
2 Cortex Busin	CBX	0.185	0.195	0.185	0.185	0.185		5,735.00	31,000	2	2 Diadem Res	DRL	0.100	0.110	0.100	0.100	0.100	-0.015	1,500.00	15,000	1
2 Cortez Res	CUT.P	0.325	0.450								2 Diagem Inc	DGE	0.430	0.470	0.450	0.450	0.450		45,000.00	100,000	1
2 Costa Egy	COE	0.060	0.075	0.070	0.060	0.070	-0.005	3,800.00	55,000	3	2 Diagnos Inc	ADK	0.830	0.860	0.860	0.830	0.840	0.020	34,880.00	41,000	8
2 Courtland	CTK.P	0.150	0.200								2 Diamcor Mng	DMI	0.405	0.450	0.450	0.445	0.445	-0.030	2,895.00	6,500	3
2 Covalon Tech	COV	2.170	2.190	2.210	2.130	2.180	-0.110	67,028.00	30,900	18	1 DiaMedica In	DMA	1.300	1.350							
1 CPL Techs	CCY	0.020	0.260								2 Diamond Fran	DOD	0.125	0.145	0.140	0.140	0.140	0.020	3,536.04	25,467	10
2 CPVC Bromont	BBB.P	0.380	0.400								2 Diamond Hawk	DMD	0.045	0.055	0.045	0.045	0.045		45.00	1,000	1
2 CPVC Finl Co	LHB	0.055	0.060								1 Diamondex	DSP	0.185	0.190	0.190	0.190	0.190	-0.005	1,885.72	10,065	7z
2 Cream Mnrs	CMA	0.280	0.295	0.295	0.280	0.295	0.010	5,420.50	19,285	4	1 Diamonds	DDN	0.840	0.850	0.890	0.840	0.850	0.020	18,926.60	21,824	16
2 Crescent Res	CRC	0.110	0.135	0.110	0.090	0.110	0.010	8,930.00	87,500	5	1 Dianor	DOR	0.285	0.300	0.330	0.300	0.300	-0.030	29,035.00	93,500	20
1 Creston Moly	CMS	0.300	0.310	0.310	0.300	0.300	-0.005	34,755.00	113,000	13	2 Digger Res	DIG	2.400	2.850							
1 Creston wt	CMS.WT	0.070	0.110	0.070	0.070	0.070	-0.010	865.00	12,500	2z	2 Digifonica	DIL	0.520	0.630	0.530	0.530	0.530	-0.030	2,120.00	4,000	1
2 Cresval Cap	CRV	0.140	0.160								2 Dios Expl	DOS	0.255	0.280	0.275	0.275	0.275	0.015	275.00	1,000	1
2 CRH Medical	CRM	2.610	2.700	2.700	2.540	2.700		46,017.50	17,250	6	2 Discovery PG	PTD	0.270	0.310	0.290	0.290	0.290		2,900.00	10,000	2
2 Crescent Cap	CKC.P	0.190	0.250	0.250	0.205	0.250		2,900.00	12,500	3	2 Discovery-Cp	DCY	0.075	0.100							
2 Critical Out	COT	0.800	0.900	0.850	0.800	0.850	0.070	3,175.00	3,800	3	2 Disenco Egy	DIS	0.250	0.275							
1 CriticalCtrl	CCZ	0.155	0.160	0.155	0.150	0.150		28,360.00	187,000	6	2 Ditem	DIT	0.530	0.550	0.540	0.500	0.530	0.010	12,026.00	22,750	19
2 Croesus Gld	CGN	0.200	0.260	0.260	0.260	0.260		130.00	500	1	2 Diversified	DVS	0.290	0.330	0.280	0.280	0.280	-0.030	2,800.00	10,000	1
2 Cronus Res	CZR	0.365	0.380	0.380	0.360	0.380	0.040	9,994.50	26,425	6	2 Dohhai Vens	DOB.P	0.175	0.205	0.205	0.205	0.205	0.025	1,025.00	5,000	1
2 Crowflight	CML	0.740	0.750	0.750	0.710	0.750		102,794.32	139,657	26	2 Dolly Varden	DLV	0.300	0.450							
2 Crown Point	CWV	0.500	0.550	0.580	0.550	0.550		3,465.00	6,000	3	2 Dome Vens US	DV.U	0.340	0.400							
2 Cruiser O&G	COG	0.090	0.095	0.090	0.090	0.090		1,170.00	13,000	1	2 Donner Mtls	DON	0.325	0.330	0.330	0.325	0.325	0.005	12,177.92	36,944	9z
2 CSM Sys Corp	CKX	0.135	0.145	0.145	0.145	0.145	0.025	3,915.00	27,000	4	2 Dorato Res I	DRI	1.420	1.730	1.750	1.730	1.730	-0.010	4,711.00	2,700	4
2 Cuda Cap	CDP	0.050	0.080	0.050	0.050	0.050		2,000.00	40,000	2	2 Dorex Mnrs	DOX	0.140	0.150	0.150	0.140	0.145	-0.005	9,122.50	64,000	4
2 Cue Res Ltd	CUE	0.500	0.530	0.500	0.500	0.500	-0.100	6,250.00	12,500	5	2 DOT Res Ltd.	DOT	0.140	0.160	0.140	0.140	0.140		293.80	2,115	2z
2 Culane Egy	CLN	7.500	7.600	7.790	7.500	7.500	-0.350	108,512.60	14,334	12	2 Drake Pac	DPE	0.290	0.300	0.300	0.295	0.295		17,212.50	57,500	4
2 Curlew Lake	CWQ	0.065	0.080	0.080	0.065	0.080	0.015	1,295.00	19,000	2	2 Dreamweaver	DMV.P	0.350	0.500							
2 Currie Rose	CUI	0.140	0.155								2 Dualex Egy	DXE	0.265	0.275	0.280	0.265	0.275	0.020	51,029.80	186,040	14
1 CY Oriental	CYO	0.210	0.245	0.235	0.205	0.230	-0.020	32,125.00	148,500	15	1 Dumont Nickl	DNI	0.060	0.065	0.065	0.060	0.060		2,045.00	33,000	2
2 Cybersurf Cp	CY	0.060	0.070	0.070	0.060	0.060	-0.010	2,355.00	35,000	5	2 Duncan Park	DPH	0.135	0.145	0.135	0.135	0.135	-0.025	270.00	2,000	1
2 CYGAM Egy In	CYG	0.700	0.740	0.700	0.650	0.700		8,950.00	13,000	3	2 Dundarave	DDX	0.650	0.850							
2 Cypress Dev	CYP	0.240	0.245	0.250	0.220	0.245		23,412.50	105,000	17	2 Dundee Mines	DUN	0.180	0.210	0.185	0.180	0.180	-0.040	1,720.00	9,500	2
2 Cypress Hill	CHS	0.090	0.120								2 Duran Vens	DRV	0.650	0.660	0.660	0.630	0.660	-0.090	8,420.00	13,000	5
2 Cytiva Sftwr	CRX	0.340	0.370								2 Durango Cap	DGO	0.245	0.270	0.250	0.250	0.250	0.005	6,250.00	25,000	3
2 CZM Cap Corp	CZM	0.110	0.150								2 DXStorm.com	DXX	0.105	0.120							
1 Dacha Cap	DAC	0.540	0.980	0.540	0.540	0.540	0.010	329.16	616	2z	2 Dynamic Fuel	DYA	0.170	0.175	0.175	0.175	0.175	0.015	875.00	5,000	1
2 Dagilev Cap	DCC.P	0.355	0.750								2 Dynamite Res	DNR	0.245	0.255	0.270	0.255	0.255	-0.010	10,297.58	40,273	5z
2 Dajin Res Cp	DJI	0.145	0.150	0.145	0.145	0.145	-0.005	195.00	1,400	2z	2 Dynamite wt	DNR.WT	0.010	0.050							
2 Dalmac Egy	DAL	0.355	0.400	0.400	0.355	0.355	-0.045	1,555.00	4,000	2	2 Dynastar Inc	DDC	0.070	0.130	0.085	0.085	0.085		2,380.00	28,000	1
2 d'Arianne	DAR	0.065	0.070	0.070	0.065	0.070		29,520.00	444,000	24	2 Dynasty Gami	DNY	0.240	0.250							
1 Darnley Bay	DBL	0.390	0.410	0.440	0.375	0.380	-0.020	17,693.50	46,100	13z	2 Dynasty Gld	DYG	0.055	0.060	0.055	0.055	0.055		1,653.50	30,100	2z
1 Datacom Wire	DAT	0.270	0.290	0.290	0.260	0.260	-0.030	8,415.00	31,000	11	2 Dynex Power										

TSX VENTURE SECURITIES TRADING

Stock Name	Symbol	Bid	Ask	High	Low	Close	Chg	Value	Volume	Trns	Stock Name	Symbol	Bid	Ask	High	Low	Close	Chg	Value	Volume	Trns	
1 Fortuna Svr	FVI	2.170	2.200	2.200	2.140	2.200	0.040	107,699.00	49,140	32	2 Gld Bullion	GBB	0.075	0.090	0.090	0.090	0.090	-0.020	2,709.00	30,150	2	
2 Fortune Rive	FRX	0.430	0.470	0.490	0.450	0.470	-0.030	27,070.00	59,000	7	2 Gld Canyon	GCU	0.300	0.310	0.310	0.300	0.310		36,205.00	119,000	13	
2 Fortune Vall	FVX	0.150	0.200	0.185	0.140	0.170	-0.015	33,610.00	223,000	8	2 Gld Key Cap	GKY.P	0.150	0.200								
2 Forum Uraniu	FDC	0.380	0.420	0.430	0.430	0.430	0.030	2,410.00	5,600	5	2 Gld Point Wt	GPE.WT	0.000	0.030								
2 Foundation	FDN.P	0.225	0.355								2 Gld Port Res	GPO	0.275	0.300								
2 Franchise	FBI	0.180	0.300								2 Gld Summit	GSM	0.085	0.095	0.085	0.085	0.085	-0.005	340.00	4,000	2	
2 Free Egy Int	FFX	0.770	0.800	0.800	0.800	0.800		800.00	1,000	1	2 Gldbard Cap	GDB.P	0.100	0.000								
2 Freeport Res	FRI	0.180	0.290								1 Gldbrook Ven	GBK	0.130	0.140	0.140	0.130	0.140		4,361.20	31,620	7	
1 FreeWest	FWR	0.300	0.305	0.315	0.300	0.300		165,738.63	542,729	60	2 Gldcliff Res	GCN	0.280	0.300	0.300	0.280	0.300	-0.010	7,040.00	24,000	4	
2 FreshXtend	FXT	0.050	0.100								2 Glden Chalic	GCR	1.060	1.110	1.400	0.960	1.110	-0.210	1,280,372.00	1,101,339	365	
2 Fronsac Cap	GAZ.P	0.210	0.250	0.210	0.210	0.210	-0.005	1,050.00	5,000	1	2 Glden Dawn	GOM	0.185	0.200	0.190	0.190	0.190	-0.020	1,900.00	10,000	1	
2 Frontier Pac	FRP	0.940	0.980	0.940	0.940	0.940	-0.030	16,920.00	18,000	1	2 Glden Goliat	GNG	0.235	0.240	0.240	0.235	0.240		633.00	2,700	4	
1 FRV Media	FRV	0.040	0.160	0.040	0.040	0.040	0.005	105.00	3,000	3z	1 Glden Goose	GGR	0.720	0.740	0.780	0.710	0.740	0.030	130,203.22	176,462	48	
2 FTI Foodtech	FTI	0.105	0.145								2 Glden Harp	GHR	0.310	0.340	0.340	0.305	0.340	0.010	13,575.00	43,000	5	
2 Full Metal	FMM	1.620	1.640	1.800	1.640	1.640	-0.060	53,603.80	31,790	18	2 Glden Hope	GNH	0.160	0.170	0.170	0.160	0.160	0.010	835.00	5,000	2	
2 Fury Expls	FUR	0.520	0.550	0.550	0.550	0.550	-0.020	2,750.00	5,000	1	2 Glden Oasis	GOT	0.200	0.220								
2 Fyotkem Prod	FYT	0.045	0.080								2 Glden Pac Ca	GPC.P	0.120	0.225								
2 G.I.E. Envir	GIE	0.100	0.105	0.115	0.080	0.100	0.015	42,630.50	426,200	55	2 Glden Reign	GRR	0.070	0.100								
2 G2 Res A	GRT	0.095	0.100					0.23	3	1z	2 Glden Share	GSH	0.190	0.200	0.210	0.190	0.190	-0.030	6,125.97	31,094	12z	
2 G4G Res Ltd	GXG	0.510	0.540	0.510	0.510	0.510	0.060	1,020.00	2,000	1	2 Gldex Res Cp	GDX	0.085	0.090	0.085	0.085	0.085		935.00	11,000	1	
2 GA Cap Corp	GAC.P	0.205	0.250								2 Gldeye Expls	GGY	0.080	0.090								
2 Galantas Gld	GAL	0.080	0.090								2 GldHawk	CGK	0.185	0.195	0.200	0.175	0.195	0.005	42,380.00	232,000	19	
2 Galena Cap	FYI	1.010	1.050								2 Gldminco Cp	GCP	0.055	0.060	0.060	0.060	0.060	-0.010	3,600.00	60,000	3	
2 Galena Intl	GTO.P	0.420	0.495								2 Gldmrk Mnrls	GMK	0.080	0.100								
2 Gallic Egy	GLE.A	0.045	0.050	0.045	0.045	0.045	-0.005	630.00	14,000	1	2 Gldn Arch	GAI	0.055	0.060								
2 Galore Res	GRI	0.220	0.250	0.225	0.225	0.225	-0.015	10,012.50	44,500	1	2 Gldn Arrow	GRG	0.590	0.640	0.620	0.590	0.590	-0.040	25,314.60	42,520	14	
1 Galvanic App	GAV	0.330	0.380	0.330	0.330	0.330	0.020	1,320.00	4,000	1	1 Gldn Band	GBN	0.315	0.320	0.320	0.315	0.320		8,110.50	25,400	7	
2 Galway Res	GWY	0.500	0.520	0.510	0.485	0.510	0.010	13,607.50	27,500	15	2 Gldn Cariboo	GCC	0.030	0.035	0.035	0.025	0.035	0.015	68,630.00	2,345,000	66	
1 Gamehost Inc	GH.UN	15.000	15.200	15.250	15.050	15.200	0.150	165,113.70	10,882	15	2 Gldn Dynasty	GLY	0.030	0.035	0.030	0.030	0.030		4,560.00	152,000	4	
1 Garbell pref	GBH.PR.	5.560	7.000								2 Gldn Odyssey	GOE	0.075	0.080	0.075	0.075	0.075		1,215.50	16,200	4	
2 Garibaldi Re	GGI	0.290	0.300	0.290	0.290	0.290	-0.010	1,450.00	5,000	1	2 Gldn Sunset	GST	0.285	0.300	0.305	0.300	0.305		2,270.00	7,500	3	
2 Garrison	GAU	0.045	0.060	0.050	0.045	0.045	-0.005	4,032.50	89,500	4z	2 Gldn Tag Res	GOG	0.220	0.225	0.225	0.220	0.225	0.005	9,462.50	42,500	5	
2 Garson Gold	GG	0.180	0.220	0.200	0.200	0.200		6,000.00	30,000	4	2 Gldn Valley	GZZ	0.255	0.275	0.260	0.250	0.250		29,908.00	116,600	14	
2 Gastem Inc.	GMR	2.660	2.670	3.000	2.450	2.670	0.260	4,185,798.50	1,506,715	396	2 Gldnev Res	GNZ	0.230	0.235	0.245	0.230	0.230	-0.005	240,272.00	1,019,950	97	
2 Gatorz Inc	GTZ	0.075	0.090	0.085	0.075	0.075	-0.010	1,000.00	12,000	2	2 Gld-Ore Ress	GOZ	0.730	0.740	0.770	0.740	0.740	-0.020	210,055.02	275,000	19	
1 GBO Inc	GBO	0.210	0.335								2 GldQuest Mng	GQC	0.460	0.510	0.480	0.450	0.470	-0.020	8,492.50	17,950	7	
2 GC-Global	GDE.A	0.890	0.920	0.920	0.920	0.920	-0.020	920.00	1,000	1	2 Gldrea Res	GOR	0.215	0.255	0.220	0.215	0.220	-0.010	9,905.00	45,200	6	
2 GCH Cap Part	GCW.P	0.390	0.000								2 Gldrush Res	GOD	0.205	0.215								
2 Gee-Ten Vens	GTV	0.095	0.105								2 Gleichen Res	GRL	0.370	0.395	0.420	0.350	0.370	0.020	33,895.00	87,500	15	
1 Gemini Corp	GKX	0.530	0.540	0.540	0.500	0.530	0.060	46,978.00	90,700	16	2 Glen Hawk	GHM	0.055	0.070								
2 Gen Properti	GPL	0.250	0.320	0.390	0.230	0.230	0.030	3,285.00	13,500	4	2 Global Alter	GLI.P	0.135	0.210	0.130	0.130	0.130	-0.070	1,300.00	10,000	3	
2 Genius World	GNW.P	0.145	0.500								2 Global Dev	GDV.U	0.140	0.225					12.05	100	1z	
1 Genoil Inc	GNO	0.315	0.335	0.335	0.300	0.330	0.010	20,687.40	65,220	23	1 Global Egy	GLK	0.205	0.275								
2 Genterra clA	GIC.A	0.360	0.450								2 Global Key	GKL.P	0.175	0.200								
2 GEO Minerals	GM	0.215	0.225	0.230	0.205	0.225	0.005	41,397.50	186,075	27	2 Global Mnrls	CTG	0.135	0.145	0.150	0.140	0.150		3,645.00	24,500	9	
2 Geodex Mnrls	GXM	0.610	0.630	0.630	0.590	0.630	0.030	166,173.50	270,850	67	2 Global Urani	GU	0.095	0.105	0.100	0.095	0.100	0.005	2,675.00	28,000	4	
2 Geoinformati	GXL	0.150	0.160	0.160	0.150	0.150	-0.005	10,605.00	70,000	10	2 GMV Minerals	GMV	0.105	0.120								
1 Geologix Exp	GIX	1.800	1.840	1.840	1.800	1.840	0.040	112,768.25	62,427	30	2 GobiMin Inc.	GMN	2.620	2.700	2.700	2.700	2.700	-0.010	5,130.00	1,900	2	
2 Getty C	GTC	0.075	0.085	0.075	0.075	0.075		450.00	6,000	2	2 Golconda Res	GA	0.170	0.170								
2 GFE Cap Corp	GFE.P	0.180	0.000								2 Gold Point	GPE	0.100	0.110	0.105	0.100	0.100	-0.005	4,125.00	40,000	5	
2 Gfield Finl	GRF	0.410	0.580					78.00	200	1z	2 Gold Reach	GRH	0.060	0.065	0.060	0.060	0.060		1,500.00	25,000	3	
2 GFK Res Inc.	GFK	0.175	0.190					3.41	22	1z	2 Gold World	GDW	0.070	0.085	0.090	0.090	0.090	0.005	2,700.00	30,000	2	
2 GGL Diamond	GGL	0.200	0.205	0.200	0.195	0.200	0.005	1,522.12	7,646	5	2 Goldsource	GXS	6.630	6.650	7.120	6.450	6.630	-0.220	913,606.63	135,640	154	
2 Giga Cap Cor	GIG.P	0.150	0.200								2 Gossan Res	GSS	0.255	0.320	0.285	0.255	0.285	0.030	1,650.00	6,000	2	
1 Ginger Beef	GB	0.155	0.160	0.160	0.160	0.160		1,440.00	9,000	1	2 Gowest Amalg	GWA	0.120	0.130	0.120	0.120	0.120		600.00	5,000	1	
2 Ginguro Expl	GEG	0.250	0.320	0.320	0.320	0.320	0.050	320.00	1,000	1	1 Grand Bks	GBE	2.880	2.890	2.890	2.870	2.880		321,257.97	111,550	14	
2 Glamis Res	GLM.A	1.180	1.250	1.250	1.230	1.250	0.090	12,450.00	10,000	3	2 Grand Pk US\$	GPK.U	0.430	0.740								
2																						

TSX VENTURE SECURITIES TRADING

Stock Name	Symbol	Bid	Ask	High	Low	Close	Chg	Value	Volume	Trns	Stock Name	Symbol	Bid	Ask	High	Low	Close	Chg	Value	Volume	Trns	
2 Grasslands	GEE	0.055	0.075								2 Horizon Inds	HRZ	0.130	0.145	0.140	0.120	0.135	0.005	29,600.00	220,000	10	
2 Gravity West	GRW	0.060	0.065	0.070	0.060	0.065		13,680.00	218,000	12	2 Horseshoe Gl	HSX	0.055	0.070					17.50	500	1z	
2 Gray Rock Re	GRK	0.105	0.120								2 Houston Lake	HLM	0.590	0.620	0.640	0.600	0.640		28,790.00	46,000	9	
1 Grayd Res Cp	GYD	0.370	0.420	0.415	0.400	0.400	-0.010	92,325.00	227,500	7	2 HSF Cap Corp	HSF.P	0.080	0.155								
2 Green Park	GRP.P	0.160	0.210								2 HTC PurEgy	HTC	4.000	4.090	4.050	4.050	4.050	-0.020	2,104.00	520	3z	
2 Green Valley	GVY	0.065	0.090								2 HTN Inc	HET	0.015	0.025	0.025	0.025	0.025	0.010	325.00	13,000	2	
2 Greencastle	VGN	0.130	0.145	0.140	0.140	0.140	-0.015	8,260.00	59,000	4	2 Hudson Res	HUD	0.420	0.460	0.440	0.410	0.410	-0.050	4,762.50	11,000	5	
2 Greentree Ga	GGO	0.100	0.125	0.125	0.105	0.125		240.00	2,000	3	2 Huldra Svr	HDA	0.450	0.640								
2 Grenville	GVG	0.175	0.185	0.180	0.175	0.175		3,900.00	22,000	3	2 Humber Cap	RUM.P	0.265	0.300								
2 Grey Island	GIS	0.320	0.350	0.350	0.320	0.320		1,970.00	5,700	3	1 Humboldt Cap	HMB	2.500	2.690								
2 Grid Cap Cp	GID	0.155	0.175	0.155	0.155	0.155	-0.005	15,500.00	100,000	6	1 Humpty's Res	HMP	0.230	0.290								
2 GridSense	GSN	0.045	0.065								2 Huntington E	HEI	0.070	0.100								
2 Grizzly Diam	GZD	0.890	0.940	1.000	0.900	0.900	-0.100	2,800.00	3,000	3	2 Hydralogic	HLS	0.090	0.100								
2 Groundstar	GSA	1.020	1.040	1.050	1.010	1.020	0.020	88,272.20	85,170	20	1 Hy-Drive Tec	HGS	0.540	0.560	0.600	0.540	0.540	-0.050	5,940.00	10,500	7	
2 Grpworks Fin	GWC	0.390	0.420								2 Iberian Mnrl	IZN	1.030	1.040	1.050	1.010	1.030	-0.020	170,664.00	166,000	35	
1 Grt East pr	GTN.PR.A	5.250	0.000								1 IBEX Techs	IBT	0.060	0.090								
1 Grt East prB	GTN.PR.B	6.400	7.500								2 IBI Corp	IBI	0.025	0.030	0.030	0.030	0.030	0.005	660.00	22,000	2	
2 Grt Pac Intl	GPI	1.510	1.570	1.520	1.510	1.510		52,900.00	35,000	3	2 Iclena Vens	IIE	0.085	0.090	0.105	0.080	0.085	-0.010	104,035.00	1,183,000	53	
2 Grt Quest	GQ	0.145	0.180	0.150	0.150	0.150	-0.005	750.00	5,000	1	2 iCo Therapeu	ICO	0.350	0.390	0.390	0.390	0.390	0.015	975.00	2,500	2	
2 Grt Sthn Ent	GSR	0.025	0.030								2 Icon Inds	ICN	0.350	0.450								
2 Grt Wstn Mnr	GWG	0.205	0.220	0.225	0.210	0.210	-0.010	13,778.00	63,400	12	2 Icon Techs	IT	0.510	0.530	0.530	0.510	0.530	-0.010	547.36	1,057	3	
2 GTA CorpFin	GTA.P	0.050	0.200								2 ICS Copp wt	ICX.WT	0.030	0.150								
1 Guardian Exp	GX	0.330	0.350	0.340	0.330	0.340		13,441.00	40,100	11	2 ICS Copper	ICX	0.380	0.400	0.400	0.400	0.400		4,000.00	10,000	1	
1 Guestlogix	GXI	1.100	1.200	1.250	1.200	1.200	-0.050	22,965.00	19,100	8	2 IFL Cda	IF	90.000	94.750								
2 Gulf & Pac	GUF	0.365	0.445								2 IGC Res Inc	IGC	0.315	0.330								
2 Gulf Shores	GUL	0.095	0.105	0.105	0.095	0.095	-0.010	34,512.50	344,500	18	1 Ignition Pt	IPN	0.085	0.120								
2 GWR Res Inc.	GWQ	1.240	1.260	1.280	1.240	1.260	-0.030	92,687.00	73,800	19	2 Ihorse O&G	IOG	1.580	1.620								
2 H2O Innovati	HEO	0.980	1.030	1.030	0.950	1.030	0.030	19,599.00	20,300	7	2 ILI Techs	ILI	0.305	0.360	0.365	0.365	0.365	0.045	182.50	500	1	
2 Habanero Res	HAO	0.145	0.160	0.160	0.145	0.160		9,458.79	64,087	17	2 iLOOKABOUT	ILA	0.500	0.610	0.600	0.500	0.600	-0.010	25,538.00	45,450	8	
1 Halmont Prop	HHC	0.190	0.490								1 IMA Exp wt A	IMR.WT.A	0.005	0.050								
1 Halo Res Ltd	HLO	0.165	0.175	0.170	0.155	0.170		27,745.00	166,000	23	1 IMA Expl Inc	IMR	0.365	0.395	0.380	0.355	0.380	0.020	56,062.50	157,000	14	
2 Hana Mng Ltd	HMG	0.600	0.610	0.600	0.550	0.590	0.040	121,030.00	209,000	23	1 IMA Expl wt	IMR.WT	0.020	0.050								
2 Hansa Res	HRL	0.240	0.270	0.270	0.270	0.270	0.020	1,215.00	4,500	1	1 Imaflex A	IFX.A	0.210	0.345								
2 Happy Creek	HPY	0.310	0.325								2 i-minerals	IMA	0.590	0.600	0.600	0.550	0.600	0.010	28,855.00	51,500	11	
2 Hard Creek	HNC	0.720	0.790	0.760	0.720	0.760	0.020	28,025.00	37,500	8	2 Immersive Me	IMC	1.110	1.150	1.150	1.110	1.110	-0.040	64,294.00	56,000	9	
2 Harte Gold	HRT	0.085	0.100	0.085	0.085	0.085	-0.015	425.00	5,000	1	1 Immunotec	IMM	0.500	0.590					36.00	75	1z	
2 Harvest Gld	HVG	0.200	0.205	0.245	0.200	0.205		109,340.00	483,500	35	1 Imp Gin pref	IGP.PR.A	0.010	0.020								
2 Hastings Res	HAS	0.155	0.170								1 Imp Ginseng	IGP	0.030	0.050								
2 Hathor Expl	HAT	2.570	2.590	2.600	2.280	2.600	0.260	2,885,227.75	1,153,834	356	1 IMPACT Svr	IPT	1.000	1.010	1.040	0.990	1.010	-0.060	252,251.02	248,000	66	
2 Hawk Uranium	HUI	0.150	0.160	0.165	0.155	0.160	-0.010	15,050.00	95,000	7	2 Imperial Eq	IEI	1.750	3.000								
2 Hawkeye Gld	HKO	0.040	0.050	0.055	0.035	0.045	0.015	304,262.03	6,650,600	260	1 Inca Pac Res	IPR	1.900	1.950	2.000	1.900	1.900		297,712.00	153,718	53	
1 Hawthorne Gl	HGC	1.300	1.400	1.380	1.250	1.380	0.170	36,874.56	27,781	22z	2 Indicator	IME	0.200	0.220								
2 Healthpricer	HPC	0.065	0.075	0.075	0.065	0.065	-0.015	1,060.00	16,250	4z	2 Indico Res	IDI	0.770	0.800	0.800	0.800	0.800	0.040	4,000.00	5,000	1	
2 Healthscreen	MDU	0.240	0.255					44.00	200	1z	2 Index US	IXC.U	0.115	0.160								
1 Helijet Intl	HJI	0.165	0.185								2 Industrial G	IGI.P	0.115	0.175								
2 Helio Res Cp	HRC	0.820	0.850	0.850	0.850	0.850	0.010	1,700.00	2,000	2	2 Infinity All	IAV.P	0.010	0.000								
2 Hellix Vens	HEL	0.435	0.440	0.440	0.405	0.435		21,155.00	50,000	11	2 Inlet Res	INL	0.260	0.270								
2 Hermes Finl	HFI.P	0.070	0.100								2 InNexus BioT	IXS	0.300	0.310	0.315	0.300	0.300	0.005	13,105.00	42,000	9	
2 HFG Hldgs	HFG.P	0.260	0.700								2 Innovative P	INR	0.050	0.130	0.050	0.050	0.050	-0.010	850.00	17,000	2	
2 High Rider	HRD.P	0.000	0.950								1 Innovium Med	IN	0.125	0.140	0.130	0.120	0.130		9,590.00	77,000	3	
2 High Ridge	HRR	0.330	0.370	0.340	0.330	0.330		13,450.00	40,000	3	2 Innovotech	IOT	0.950	1.000								
2 Highbk Res	HBK	0.165	0.170	0.165	0.165	0.165	-0.015	495.00	3,000	1	1 Insta-Rent	IRR	0.165	0.230								
2 Highbury Pro	HPI	1.400	2.000								2 Intercable I	ICH	0.820	0.890								
1 Highground	HCC	7.010	7.060	7.050	6.860	7.010	0.010	130,006.30	18,640	60	2 Intergold A	IGO.A	0.050	0.070	0.060	0.050	0.060	-0.010	790.00	14,500	4	
2 Highland Res	HL.P	0.510	0.000								2 InterNatl Be	IB	0.495	0.510	0.550	0.510	0.510		28,410.00	54,000	5	
2 Hill Top Res	HIL.P	0.150	0.195								2 InterNatl Gl	IGL	0.080	0.095	0.095	0.090	0.095	0.005	44,070.00	478,000	8	
2 Hinterland	HMI	0.085	0.095								2 InterNatl He	DOC	0.035	0.065	0.035	0.035	0.035	-0.005	70.00	2,000	1	
2 HLT Energes	HES	0.070	0.100								2 InterNatl Mi	IMI	0.185	0.215	0.200	0.185	0.200	-0.010	4,095.23	21,365	6z	
2 Hodgins Auct	HA	0.340	0.385	0.370	0.325	0.340	-0.030	4,420.00	13,000	4	2 InterNatl Mo	IMT	0.160	0.180	0.175	0.160	0.175	0.005	1,195.00	7,000	2	
2 Hollingport	HVI.P	0.105	0																			

TSX VENTURE SECURITIES TRADING

Stock Name	Symbol	Bid	Ask	High	Low	Close	Chg	Value	Volume	Trns	Stock Name	Symbol	Bid	Ask	High	Low	Close	Chg	Value	Volume	Trns		
1 Landrill In	LDI	0.325	0.350	0.350	0.350	0.350		16,205.83	46,347	5	2 Macusani Yel	YEL	0.380	0.445	0.400	0.385	0.400		119,475.00	310,000	3		
2 Landen Cap	LAN.P	0.225	0.280								2 Madalena Ven	MVN	0.650	0.680	0.680	0.640	0.680	0.020	136,900.00	209,000	28		
2 Lander Egy	LAE.P	0.250	0.480	0.250	0.250	0.250		1,000.00	4,000	2	2 Madeira Mnrl	MDE.P	0.160	0.000									
2 Landis Egy C	LIS	0.970	1.020	1.020	1.010	1.020	0.010	14,842.00	14,600	3	2 Madison Egy	MDC	0.180	0.190	0.180	0.180	0.180	-0.010	3,600.00	20,000	1		
2 Landstar	LPI	0.035	0.055								1 Madison Mnrl	MMR	0.260	0.280	0.265	0.260	0.260	-0.030	5,105.00	19,500	2		
2 Lara Expl	LRA	0.720	0.750	0.800	0.710	0.710	-0.060	26,946.00	36,200	15z	2 Maestro Vens	MAP	0.420	0.445	0.430	0.420	0.420	-0.020	8,105.39	19,038	5		
2 Largo Res	LGO	0.560	0.580	0.620	0.560	0.580		198,215.02	332,500	33	2 Magellan Mnr	MNM	0.970	1.040									
2 Lariat Egy	LE	0.380	0.480								2 MagInds	MAA	2.740	2.760	2.780	2.720	2.760	0.020	1,225,463.13	445,431	432		
2 Las Vegas	LVH	0.090	0.095	0.100	0.090	0.095	-0.015	10,447.50	110,000	10	2 Magnum Egy	MEN	0.365	0.370	0.380	0.370	0.370	-0.015	23,885.00	64,500	7		
2 Lategra Gld	LRG	0.305	0.330	0.330	0.310	0.310	-0.010	58,912.50	183,000	26	2 Magnum Urani	MM	0.510	0.520	0.550	0.500	0.500	-0.020	14,280.00	28,000	9		
2 Lategra Wt	LRG.WT	0.020	0.060								2 Mainstream	MJO	0.190	0.220									
2 Latigo Cap C	LTG.P	0.100	0.190								1 Majescor	MAJ	0.110	0.115	0.115	0.110	0.110	-0.010	22,055.00	197,000	17		
2 Latin Amern	LAT	0.450	0.470	0.455	0.455	0.455		953.50	2,100	2	2 Majestic Gld	MJS	0.065	0.075	0.070	0.070	0.070		14,372.50	205,500	6z		
2 Laurent Ven	LAU.P	0.300	0.350								2 Mammoth Cap	XXL.P	0.300	0.450									
2 Laurion Mnrl	LME	0.075	0.085	0.080	0.075	0.075	-0.005	4,035.00	51,000	3	2 Mandalay Res	MLR	0.040	0.050									
2 Leader Cap	LDR	0.200	0.295								2 Manicouagan	MAM	0.180	0.190	0.190	0.185	0.190	-0.005	4,915.00	26,000	4		
2 Leader Egy	LEE	0.080	0.100	0.080	0.080	0.080		910.00	11,500	4z	2 Manitex Cap	MXN	0.260	0.355									
2 Leeward	LWC	0.135	0.145	0.140	0.130	0.130		13,210.00	97,000	9	2 Manitou Cap	MOU	0.160	0.275									
1 Lehman Trike	LHT	0.370	0.380								1 Mano River	MNO	0.170	0.195									
2 Leis Inds	LES	0.370	0.540								1 Mansfield	MDR	2.470	2.630	2.500	2.500	2.500	-0.020	57,421.50	22,970	10		
1 Leisure Cda	LCN	0.330	0.350	0.350	0.350	0.350	0.040	700.00	2,000	1	2 Manson Creek	MCK	0.105	0.110	0.110	0.105	0.110		6,119.41	55,846	4		
2 Lero Gold	LER	0.900	0.950	0.950	0.870	0.880	-0.020	88,221.51	99,150	43	1 Mantle Res	MTS	1.000	1.010	1.000	0.990	1.000		2,198.00	2,200	2		
2 Levon Res	LVN	0.100	0.115	0.100	0.100	0.100		766.00	7,700	3	2 Mantra Mng	MAN	1.110	1.200	1.200	1.050	1.150	0.120	90,597.00	80,000	40		
2 Lexam	LEX	0.590	0.650	0.630	0.580	0.630	0.050	32,795.00	55,600	7	2 Maple Leaf R	MPE	0.275	0.290	0.295	0.275	0.290	0.005	14,657.50	52,000	12		
2 LifeBk Corp.	LBK	0.210	0.240								2 Marauder Res	MES	0.230	0.260	0.250	0.225	0.225	-0.030	6,891.50	29,800	5z		
2 Lignol Egy	LEC	0.750	0.800	0.800	0.790	0.790	-0.010	4,957.50	6,250	3	2 March Res Co	MCF	0.510	0.550	0.590	0.470	0.550	-0.020	112,339.00	208,000	37		
2 Lingo Media	LM	1.810	1.940	1.930	1.930	1.930	-0.010	3,860.00	2,000	4	2 Marco Polo	MCP.P	0.500	0.550									
2 Lions Gate E	LG	0.045	0.060	0.050	0.050	0.050	0.005	508.33	10,333	2z	2 Marifil Mns	MFM	0.385	0.400	0.420	0.400	0.405	0.020	18,359.06	45,244	7		
2 Lithic Res	LTH	0.290	0.310	0.300	0.295	0.295		15,845.00	53,000	4	2 Marimba Cap	MRA.P	0.310	0.680									
2 LNG Egy Ltd	LNG	0.490	0.495	0.510	0.470	0.490	-0.010	224,259.73	448,457	43	2 Marketvision	MKT	0.200	0.230									
2 Lochaird Cap	LEI.P	0.300	0.305								2 Marksmen A	MA	0.085	0.100									
2 Logan Res	LGR	0.105	0.130								2 Mart Res Inc	MMT	0.720	0.740	0.780	0.690	0.740	0.050	1,091,383.00	1,481,100	135		
2 Loma O&G	LOG	0.095	0.165								2 Marum Res	MMU	0.140	0.145	0.155	0.140	0.140	-0.010	22,352.50	151,500	11		
2 Lonestar Cap	LON.P	0.900	0.980	0.990	0.880	0.980	0.040	6,204.65	6,515	10z	2 Maskal Enrgy	MMK	0.210	0.330	0.250	0.200	0.200	-0.045	8,280.00	37,500	5		
2 Longbow Res	LBR	0.690	0.700	0.690	0.690	0.690		89,106.06	129,191	13	2 Masuparia Gl	MAS	0.180	0.200	0.200	0.200	0.200		1,600.00	8,000	1		
2 Longford Egy	LFD	0.420	0.440	0.420	0.420	0.420		2,810.00	6,700	3z	2 Matachewan	MCM.A	0.310	0.340									
1 Look Comms m	LOK	0.305	0.310	0.315	0.300	0.305	0.015	10,427.50	34,000	5	2 Matamec	MAT	0.135	0.140	0.135	0.135	0.135		2,767.50	20,500	3		
1 Look Comms s	LOK.A	0.260	0.290	0.295	0.280	0.295	0.045	6,030.00	21,000	6	1 Maudore Mnrl	MAO	1.860	2.000	1.990	1.850	1.850	-0.110	46,828.80	25,101	13		
2 Loon Egy Inc	LEY	0.650	0.660	0.650	0.650	0.650	-0.010	3,250.00	5,000	1	2 MAX Res Corp	MXR	0.390	0.395	0.405	0.360	0.390	0.030	26,357.50	69,500	19		
2 Lorraine Cop	LLC	0.130	0.180								2 Maxim Res	MXM	0.170	0.180	0.180	0.180	0.180	0.010	3,600.00	20,000	1		
2 Los Andes Co	LA	0.570	0.600	0.600	0.570	0.570		76,563.85	129,087	18	2 Maximus Vens	MXV	0.250	0.260	0.260	0.250	0.260	0.005	10,185.40	39,555	6		
2 Lounor Expl	LO	0.165	0.170	0.170	0.170	0.170	0.005	255.00	1,500	1	2 MaxTech Vens	MVT	1.300	1.600									
2 Louvem Mns	LOV	0.500	0.570								2 Maxy Gold	MXD	0.240	0.250	0.250	0.250	0.250	0.010	5,000.00	20,000	2		
2 Lovitt Nutri	LNC	0.155	0.240								2 Mayen Mnrls	MYM.P	0.235	0.250	0.250	0.250	0.250	-0.010	1,125.00	4,500	1		
2 LPT Cap Ltd	LPC.P	0.140	0.170	0.145	0.145	0.145	0.035	1,450.00	10,000	1	2 Mazorro Res	MZO	0.305	0.480									
2 Lucky Strike	LKY	0.065	0.100	0.100	0.090	0.100	0.035	4,700.00	50,000	3	2 MBMI Res Inc	MBR	0.580	0.640	0.680	0.580	0.580	-0.070	56,160.00	90,500	38		
2 Luiii Gld	LGL	0.370	0.400	0.370	0.370	0.370		740.00	2,000	1	2 McChip Res I	MCS	2.740	3.240									
2 Lumex Cap	LMX.P	0.235	0.360								1 McVicar Res	MCV	1.280	1.500	1.400	1.400	1.400	0.100	9,660.00	6,900	2		
2 Luna Gold	LGC	1.080	1.090	1.090	1.000	1.080	0.010	41,178.00	38,800	12	2 Med BioGene	MBI	0.140	0.180	0.140	0.140	0.140	-0.010	70.00	500	1		
2 Lund Gld Ltd	LGD	0.200	0.225	0.200	0.195	0.200	0.010	9,875.00	50,000	5	2 Med Intel	MIZ	0.200	0.230									
2 Luxor Indl	LRL	0.040	0.060								2 Medallion	MDL	0.170	0.210									
2 Luzon Mnrls	LZN	0.030	0.035	0.035	0.030	0.030	-0.005	6,790.00	194,500	4z	2 MediaNet B	MNE	0.015	0.040									
2 Lynden Egy	LVL	1.570	1.700	1.500	1.500	1.500	-0.050	92,850.00	61,900	8	2 Medicago Inc	MDG	0.640	0.650	0.700	0.640	0.640	-0.010	73,066.00	110,100	23		
2 Lyra Res Ltd	LYR	0.035	0.040	0.040	0.030	0.040	0.010	12,405.00	360,000	11	2 Medical Vens	MEV	0.125	0.150	0.125	0.125	0.125	0.005	286.44	2,347	3z		
1 LYRtech	LYT	0.015	0.020	0.020	0.015	0.015		3,400.00	211,000	4	2 Medical wtA	MIZ.WT.A	0.000	0.010									
2 Lysander Mnr	LYM	0.110	0.140								2 Medipattern	MKI	1.000	1.080	1.080	0.950	1.080	0.130	7,410.00	7,500	4		
2 Macarthur Mn	MMS	1.850	1.950								2 MedMira Inc	MIR	0.200	0.215	0.210	0.200	0.200	-0.005	7,536.00	37,200	7		
2 MacDonald Mn	BMK																						

TSX VENTURE SECURITIES TRADING

Stock Name	Symbol	Bid	Ask	High	Low	Close	Chg	Value	Volume	Trns	Stock Name	Symbol	Bid	Ask	High	Low	Close	Chg	Value	Volume	Trns	
2 Mega Moly	MGY	0.115	0.145								2 Mountainview	MVW	0.330	0.455								
2 Mega Svr Inc	MSR	0.990	1.000	1.060	0.980	0.990	-0.060	52,550.50	52,450	36	2 MPAC Inds Cp	MPN	0.070	0.090								
2 Megastar Dev	MDV	0.065	0.075	0.070	0.070	0.070	0.010	1,400.00	20,000	2	2 MPH Vens	MPS	0.150	0.165	0.150	0.150	0.150	-0.010	1,350.00	9,000	3	
2 Melkior Res	MKR	0.190	0.195	0.190	0.185	0.190	-0.010	7,820.00	42,000	8	2 MPL Comms	MPZ	0.070	0.100								
2 Mengold Res	MNI	0.230	0.250	0.230	0.230	0.230	-0.010	1,593.50	6,950	4	2 MPVC Inc	OCI	0.110	0.150								
2 Menika Mng	MML	0.130	0.150	0.150	0.120	0.130	-0.020	4,985.00	38,000	5	1 MRRM	MRR	5.000	6.500								
2 Merc InterNa	MRK	1.000	1.150								2 mtICORP Ltd	MTC	0.500	0.520	0.520	0.510	0.510		36,316.00	71,200	19	
2 Mercator	GMT	0.420	0.450	0.420	0.400	0.420		2,060.00	5,000	2	2 MtlQuest Mnr	MQ	0.125	0.140	0.135	0.120	0.135	0.010	2,622.43	21,666	5	
2 Meridex Stfw	MSC	0.080	0.110					2.60	20	1z	2 Mtls Creek	MEK	0.195	0.250								
2 Merit Mng Cp	MEM	0.290	0.300	0.335	0.290	0.300	-0.015	37,401.75	122,050	32	2 Mtn Lake Res	MOA	0.560	0.650								
2 Meritus Mnrl	MER	0.230	0.345								2 Mtn-West Res	MWR	0.200	0.245								
2 Merrex Gold	MXI	0.550	0.560	0.560	0.530	0.560		16,940.00	31,000	7	1 MTY Food Grp	MTY	9.500	9.590	9.600	9.500	9.500	-0.350	53,342.06	5,593	15	
2 Mesa Uranium	MZU	0.110	0.130	0.115	0.115	0.115		115.00	1,000	1	2 Multimedia A	MNC.A	0.250	0.390								
1 Messina Mnrl	MMI	0.400	0.420	0.410	0.380	0.410	0.010	47,477.50	119,000	15	2 Multiplied	MMC	0.045	0.050	0.050	0.040	0.050		17,415.00	361,000	14	
2 Metalex Vens	MTX	0.210	0.230	0.230	0.220	0.220	-0.010	43,230.00	193,000	11	2 Multivision	MTV	0.015	0.060								
2 Metamedia	MME	0.065	0.080								2 Municipal So	MSZ	0.060	0.100								
1 Metanor Res	MTO	0.980	1.020	1.020	0.980	1.000		152,151.02	151,800	43	2 Murgor Res	MGR	0.450	0.470	0.520	0.450	0.450	-0.020	133,536.55	274,333	68	
2 Metrobridge	MEB	0.140	0.150								2 Mustang Mnrl	MUM	0.490	0.500	0.510	0.490	0.500	0.020	48,346.69	96,227	12	
2 Mexican Svr	MSM	0.490	0.500	0.490	0.490	0.490		19,845.00	40,500	6	2 Mystique Egy	MYS	0.005	0.005								
2 Mexivada Mng	MNV	0.510	0.530	0.550	0.530	0.530	0.010	7,181.00	13,160	7	2 NaiKun Wind	NKW	2.370	2.400	2.420	2.370	2.400	-0.090	22,324.00	9,300	12	
2 Micrex Dev	MIX	0.135	0.270								2 Namex	NME	0.280	0.320								
1 MicroPlanet	MP	0.600	0.610								2 Nano Capital	NON.P	0.090	0.195								
2 Midasco Cap	MGC	0.070	0.095	0.095	0.095	0.095	-0.005	1,425.00	15,000	1	2 Nanotech Scs	NAN.P	0.205	0.395	0.290	0.290	0.290	0.045	2,755.00	9,500	1	
2 Middle Kingd	MKC.P	0.310	0.440								2 Navasota Res	NAV	0.350	0.360	0.360	0.340	0.350	0.010	34,635.00	98,000	11	
2 Midland Expl	MD	0.650	0.660	0.670	0.660	0.660		17,408.64	26,076	6	2 Nayarit Gold	NYG	0.620	0.630	0.650	0.600	0.620	0.040	94,272.00	150,200	43	
2 Midlands Mnr	MEX	0.220	0.240	0.240	0.240	0.240		1,200.00	5,000	1	2 Nebu Res Inc	NBU	0.115	0.145								
2 Midnight Sun	MMA.P	0.450	0.600								2 Neodym Techs	NEO	0.070	0.200	0.120	0.070	0.120		1,442.50	18,250	4	
1 Midway Gold	MDW	1.900	2.030	2.000	2.000	2.000		10,200.00	5,100	5	2 Neotel Intl	NIT	0.050	0.055								
2 Milk Cap Cor	MLK.P	0.275	0.360								2 Neptune Tech	NTB	3.460	3.500	3.500	3.400	3.500	0.060	125,610.00	36,500	90	
2 Mill Bay Ven	MBV	0.060	0.080								1 Netco Energy	NEI	0.125	0.135								
2 Mill City	MC	0.190	0.195	0.190	0.190	0.190	0.005	3,502.55	18,465	5z	2 Network Ex A	NET	0.090	0.100	0.100	0.090	0.100	0.010	2,300.00	25,000	2	
2 Millrock Res	MRO	0.295	0.320	0.320	0.295	0.295	-0.015	7,594.50	25,300	5	2 Nevada Expl	NGE	0.780	0.800	0.790	0.780	0.780		5,470.00	7,000	4	
2 Millstream M	MLM	0.150	0.155	0.165	0.160	0.160		8,025.00	50,000	4	2 Nevada Geo	NGP	1.100	1.140	1.140	1.090	1.140	0.060	80,839.00	72,600	32	
2 Milner Cons	MCA	0.330	0.600								2 Nevada US	NBI.U	0.170	0.245								
2 Minaean Intl	MIB	0.200	0.205	0.205	0.205	0.205	0.005	1,332.50	6,500	1	2 Nevado Ven	NVD.P	0.060	0.100								
1 Mindoro Res	MIO	0.350	0.360	0.400	0.350	0.360	-0.040	62,569.00	172,430	21	2 NevGld Res	NDG	0.375	0.415								
2 Mint Tech Co	MIT	0.110	0.135	0.120	0.110	0.110	-0.010	5,110.00	45,000	14	2 New Cantech	NCV	0.200	0.220	0.225	0.200	0.220		84,155.10	395,563	41z	
2 Minterra Res	MTR	0.065	0.070	0.070	0.065	0.065	-0.005	13,157.83	188,285	4z	2 New Dimensio	NDR	0.135	0.140	0.150	0.140	0.140	-0.010	9,517.00	67,700	10	
2 Mira Res	MRP	0.250	0.280	0.250	0.250	0.250	0.030	17,848.44	71,428	5z	2 New Global V	NNG	0.215	0.280					12.87	66	1z	
2 Miraculins	MOM	0.155	0.220								2 New Guinea	NGG	0.380	0.390	0.390	0.385	0.390		40,703.00	104,900	21	
2 Miranda Gld	MAD	0.560	0.580	0.580	0.550	0.580	0.010	8,319.00	14,800	8z	2 New Horizon	NHU	0.200	0.250								
2 Mirasol Res	MRZ	0.410	0.440	0.440	0.415	0.415	-0.030	8,455.00	20,000	5	1 New Isl Ress	NIS	0.200	0.225	0.200	0.200	0.200		5,098.00	25,400	3z	
2 Mistral	MIP	0.010	0.015	0.015	0.010	0.015		14,135.00	1,380,000	31	2 New Millenni	NML	1.900	1.970	2.000	1.900	2.000		254,231.33	129,484	55	
1 Mnrl Hill	MHI	0.330	0.380								2 New Nadina	NNA	0.250	0.265	0.270	0.260	0.260	-0.020	21,250.00	80,000	6	
2 Molycor Gld	MOR	0.130	0.140	0.130	0.130	0.130		11,700.00	90,000	6	1 New Oroperu	ORO	1.120	1.240	1.240	1.240	1.240	0.140	3,720.00	3,000	3	
2 Monarch Egy	MNL	0.065	0.070	0.070	0.065	0.070		8,615.00	131,000	6	2 New Pac Mtls	NUX	2.900	3.000	3.010	2.920	3.000		113,528.00	38,400	22	
2 Moneda Res	PXK.P	0.100	0.200								1 New Range	RGE	0.130	0.180								
2 Monroe Mnrls	MMX	0.035	0.045	0.045	0.040	0.040	-0.010	8,250.00	200,000	2	2 New Sage Egy	NSG	0.145	0.230	0.240	0.240	0.240	-0.010	240.00	1,000	1	
2 Monster Uran	MU	0.370	0.390	0.390	0.370	0.390	0.015	12,760.00	34,000	6	2 New Shoshoni	NSV	0.310	0.350	0.330	0.305	0.315	-0.020	37,300.00	115,000	8	
2 Mont Blanc	MTN	0.100	0.140	0.120	0.120	0.120	0.020	6,000.00	50,000	1	2 New W Egy Sv	NWE	0.125	0.140								
2 Montec Hldgs	MTE	0.060	0.075								2 New World Re	NW	0.430	0.490	0.450	0.380	0.450		4,490.00	11,000	3	
1 Montello	MEO	0.100	0.105	0.105	0.100	0.105	-0.005	45,465.00	435,000	22	2 Newbridge	NBC.P	0.225	0.450								
2 Monument Mng	MMY	0.450	0.470	0.450	0.450	0.450		9,675.00	21,500	2	2 Newcastle Mn	NCM	0.060	0.065	0.060	0.060	0.060		600.00	10,000	1	
2 Mooncor O&G	MOO	0.155	0.165	0.170	0.150	0.155	-0.020	103,962.00	636,400	47	2 Newlook Inds	NLI	0.590	0.700								
2 Mosam Cap Co	MOS.P	0.560	0.700	0.570	0.570	0.570	0.010	2,850.00	5,000	1	2 Newmac Res	NER	0.480	0.500	0.500	0.495	0.500		17,685.35	35,405	11	
2 Mosquito	MSQ	1.680	1.720	1.740	1.680	1.680	-0.050	74,442.00	43,200	16	1 NewNth db	NNP.DB	85.000	0.000								
2 Moss Lake Gl	MOK	0.260	0.290	0.255	0.255	0.255	0.005	1,020.00	4,000	1	1 NewNth Proje	NNP	0.530	0.790	0.530	0.530	0.530	-0.230	580.00	1,100	2	
2 Motapa Diamo	MTP	0.375	0.440	0.400	0.390	0.400	0.050	53,950.00	135,000	4	2 Newport Expl	NWX	0.120	0.130	0.120	0.120	0.120		4,800			

TSX VENTURE SECURITIES TRADING

Stock Name	Symbol	Bid	Ask	High	Low	Close	Chg	Value	Volume	Trns	Stock Name	Symbol	Bid	Ask	High	Low	Close	Chg	Value	Volume	Trns
2 Nexstar A	NXE.A	0.095	0.120								2 NX Phase Cap	NXP	0.000	0.550							
2 Nexstar B	NXE.B	0.310	0.600								2 NXA Inc.	NXI	0.040	0.050					3.00	150	1z
2 Next Millenn	NM	0.540	0.570	0.540	0.520	0.540	-0.010	38,941.70	74,330	13	1 Nyah Res	NRU	0.055	0.075							
1 NFX Gld Inc	NFX	0.350	0.370								2 OceanLake	OLI	0.110	0.145	0.110	0.105	0.110	0.005	10,200.00	95,000	3
1 Niblack Mng	NIB	0.340	0.350	0.350	0.335	0.350	-0.010	13,852.05	40,692	6z	2 Oculus Vens	OVX.P	0.120	0.170							
2 Nicer Cda Cp	NC	0.120	0.190								1 Odesia Grp	ODS	0.400	0.445	0.445	0.445	0.445	0.045	3,115.00	7,000	1
2 Nico Mng Ltd	NCL	0.510	0.630	0.530	0.500	0.500	-0.140	715.00	1,400	3	2 Odin M and E	ODN	0.090	0.175							
2 Nightingale	NGH	0.220	0.250								2 Odyssey Pete	ODE	0.105	0.110	0.110	0.100	0.110		30,052.50	287,000	20
2 Nikos Expls	NIK	0.105	0.150								2 Odyssey Res	ODX	0.290	0.300	0.290	0.230	0.290	0.040	6,317.00	25,000	10z
2 NiMin Cap Co	NNI.P	0.465	0.520								2 Oil Optimiza	OOI.P	0.265	0.375							
2 NioGld Mng	NOX	0.175	0.190	0.205	0.190	0.190	-0.020	7,934.00	40,400	5z	2 Okalla Corp	AOK	0.015	0.035	0.020	0.020	0.020	-0.010	40.00	2,000	1
2 NIR Diagnost	NID	0.105	0.140	0.105	0.105	0.105	-0.005	105.00	1,000	1	2 Olivut Res	OLV	0.850	0.900	0.900	0.860	0.860	0.010	55,720.00	62,000	12
2 Noble Metal	NMG	0.210	0.240								1 Olympia Finl	OLY	38.500	39.000							
2 Nordex	NXX	0.750	0.850								1 OmniLite Cda	OML	1.950	2.000	2.010	1.950	1.950	0.030	93,155.00	47,500	4
2 Nordic Dia	NDL	0.050	0.060	0.060	0.055	0.055	-0.010	4,560.56	82,873	5	2 OMT Inc	OMT	0.020	0.025	0.035	0.020	0.020	-0.005	18,175.00	707,000	31
2 Nordic Oil	NOG	0.460	0.480	0.480	0.460	0.480		17,665.00	37,250	21	2 One Expl A	OE.A	1.150	1.230	1.230	1.200	1.230	0.030	20,610.00	17,000	2
2 Normabec	NMB	0.380	0.395	0.410	0.380	0.380		28,452.50	73,500	19	2 One Expl B	OE.B	3.660	4.000	3.660	3.660	3.660		6,588.00	1,800	1
2 Noront Res	NOT	4.620	4.650	4.910	4.620	4.650	-0.150	971,971.56	205,920	165	2 OneMove Tech	OM	0.050	0.060	0.060	0.060	0.060	0.010	300.00	5,000	1
2 Nortec Vens	NVT	0.215	0.225	0.225	0.220	0.220	0.010	23,012.50	104,500	6	2 Opal Energy	OPA	0.250	0.255	0.270	0.230	0.255	0.025	163,937.50	629,500	56
2 Norwood Res	NRS	0.580	0.600	0.620	0.560	0.580		29,206.00	50,600	9	1 OPE Hldgs	OPE	0.600	0.690	0.700	0.700	0.700	0.100	700.00	1,000	1
2 Norzan Entpr	NRZ	0.080	0.150								2 OPEL Int'l	OPL	1.310	1.340	1.420	1.300	1.310	-0.130	136,980.98	102,970	41
2 Nova Uranium	NUC	0.135	0.145	0.140	0.135	0.135		557.50	4,000	2	2 Open EC Tech	OCE	0.150	0.170	0.160	0.150	0.150	0.020	1,694.00	10,800	5
2 NovaDX Vens	NDX	0.245	0.350								2 OphiraVencap	OPV.P	0.280	0.340							
1 Noveko Inter	EKO	6.370	6.450	6.450	6.310	6.440	0.040	139,190.36	21,695	44	2 Opsens Inc	OPS	0.900	0.910	0.910	0.910	0.910		16,380.00	18,000	4
1 Novik Inc	NVK	0.430	0.460	0.450	0.430	0.430	-0.030	13,430.00	31,000	4	2 Optimal Geom	OPG	0.050	0.060							
2 Novra Techs	NVI	0.035	0.070								2 Oracle Egy	OCL	0.170	0.200	0.205	0.170	0.200		66,842.50	356,500	34
2 NQ Expl Inc.	NQE	0.180	0.200	0.200	0.185	0.185	-0.015	16,200.50	87,300	8z	2 Orbite	ORT.A	0.120	0.130	0.125	0.125	0.125	-0.005	12,500.00	100,000	2
2 NSI Strategi	NLL	0.040	0.150								2 Orca Expl A	ORC.A	14.000	0.000							
1 Nstein Techs	EIN	0.980	0.990	0.980	0.940	0.980	0.050	100,950.00	103,500	10	2 Orca Expl B	ORC.B	8.000	8.100	8.000	7.510	8.000	-0.190	99,107.00	12,498	17
1 NTG Clarity	NCI	0.050	0.060								1 Oremx Res	ORM	0.250	0.270	0.270	0.250	0.250		14,462.50	54,250	6
2 Nth Amern Ge	NAG	0.230	0.235	0.305	0.225	0.235	-0.035	3,407,289.25	2,795,010	1,182	2 Orestone Mng	ORS	0.300	0.320							
2 Nth Amern M	NMI	0.090	0.195								2 Orex Expl	OX	0.125	0.140	0.140	0.130	0.140	0.010	8,930.00	67,500	9
1 Nth Amern T	NTC	1.240	1.330	1.240	1.240	1.240		12,400.00	10,000	5	2 Orex Mnrls I	REX	0.245	0.270	0.270	0.250	0.270	0.020	46,735.00	178,000	13
2 Nth Arrow	NAR	0.145	0.180	0.145	0.145	0.145		580.00	4,000	1	2 Orient Ven	OVC.P	0.305	0.450							
2 Nth Grp Fin	NOR	0.295	0.370								2 Orient Venll	OVV.P	0.285	0.490	0.310	0.310	0.310	-0.300	1,550.00	5,000	1
2 Nth Peace Eg	NPE	1.640	1.650	1.650	1.640	1.640	-0.010	61,855.00	37,500	7	2 Oriental Mnr	OTL	0.380	0.395	0.400	0.375	0.380	-0.020	6,862.00	17,600	6
1 Nthamptn db	NHG.DB	00.0000	07.000								2 Orior Techs	AHG	0.060	0.230							
1 Nthampton Gr	NHG	1.010	1.240								1 Orko Svr Cor	OK	1.630	1.710	1.710	1.570	1.630	0.030	1,008,805.94	619,114	161
2 Nthfld Cap A	NFD.A	17.750	22.000								1 Orleans Egy	OEX	4.900	4.950	5.000	4.750	4.900	0.150	1,881,112.88	382,180	111
2 Nthn Abitibi	NAI	0.205	0.210	0.215	0.195	0.210	0.010	14,080.70	69,720	11	2 Oro Gld Res	OGR	0.520	0.570	0.570	0.570	0.570		1,140.00	2,000	1
2 Nthn Contl	NCR	0.185	0.200	0.190	0.185	0.185	-0.005	14,991.00	80,400	9	2 ORO Svr Res	OSR	0.550	0.590	0.570	0.570	0.570	-0.030	1,710.00	3,000	1
2 Nthn FreeGld	NFR	0.405	0.410	0.410	0.405	0.405	-0.010	72,090.00	177,000	13	2 Orocan Res	OR.P	0.280	0.330							
2 Nthn Gld Mng	NGM	0.110	0.135	0.135	0.135	0.135		540.00	4,000	1	2 Oroco Res	OCO	0.500	0.550							
2 Nthn Hemisph	NHD	0.075	0.095	0.075	0.075	0.075		102.50	1,500	2z	2 Oroco Res wt	OCO.WT	0.065	0.200							
2 Nthn Lion Gl	NL	0.315	0.345	0.350	0.345	0.350	0.030	8,725.00	25,000	2	2 Oromin Expls	OLE	2.610	2.650	2.650	2.610	2.610	0.010	102,393.71	38,704	32
2 Nthn Platnum	NTH	0.560	0.680								2 Oromonte Res	ORR	0.090	0.100	0.090	0.090	0.090	-0.010	135.00	1,500	1
2 Nthn Shield	NRN	0.550	0.580	0.580	0.550	0.580	0.030	4,030.00	7,000	2	1 Orsa Vens Co	ORN	0.125	0.150	0.140	0.140	0.140	-0.010	1,680.00	12,000	1
2 Nthn Spirit	NS.P	0.280	0.310								2 OSE Corp	OSE	2.000	2.040	2.010	2.010	2.010		4,020.00	2,000	1
1 Nthn Star Mn	NSM	0.920	0.950	0.950	0.900	0.950	0.020	73,478.00	78,800	22z	2 Osta BioTech	OBI	0.160	0.190							
2 Nthn Sun Exp	NSE	0.135	0.140	0.140	0.135	0.140	0.005	12,425.00	90,000	7	2 Otis Capital	OOO.P	0.460	0.550							
2 Nthn Superio	SUP	0.190	0.215	0.270	0.200	0.200	-0.020	46,368.50	221,600	14	1 Otish Energy	OEI	0.150	0.155	0.155	0.150	0.150	-0.005	7,633.58	50,066	6
2 Nthn Vertex	NEE.P	0.240	0.335								2 Outdoorpartn	OPX	0.170	0.200	0.200	0.200	0.200	0.040	5,000.00	25,000	2
1 NTI Newmeric	CFD	0.060	0.090								2 Outlook Res	OLR	0.035	0.040	0.040	0.030	0.035		9,950.00	295,000	16
2 NuLoch Res	NLR.B	5.700	6.450	5.760	5.700	5.700	-0.100	12,874.00	2,250	3z	2 Overland Rea	OVL	0.500	0.540							
2 NuLoch Res A	NLR.A	1.890	1.900	1.900	1.800	1.900		60,900.00	32,500	10	2 P2P Health	PTP	0.085	0.120							
2 NuMedia Game	GME	0.030	0.060	0.035	0.030	0.030	-0.020	3,640.00	113,000	3	2 Pac Asia Chi	PCE	0.300	0.320	0.320	0.300	0.300	-0.025	19,675.00	64,000	7
2 Nuvolt Corp	NCO	0.055	0.075								2 Pac Booker	BKM	8.100	8.240	8.250	8.240	8.240	-0.160	18,816.20	2,280	5z
2 NW Egy Inc	NWN	0.350	0.380	0.360	0.360	0.360	0.010	360.00	1,000	1	2 Pac Cascade	PCV	0.320	0.340	0.320	0.285	0.320		25,500.0		

TSX VENTURE SECURITIES TRADING

Stock Name	Symbol	Bid	Ask	High	Low	Close	Chg	Value	Volume	Trns	Stock Name	Symbol	Bid	Ask	High	Low	Close	Chg	Value	Volume	Trns
1 Pac Harbour	PCF	0.310	0.450								2 Peterborough	PEC	0.020	0.000							
2 Pac Imperial	PPM	0.115	0.170								2 Petro Uno	PUP	0.320	0.370							
2 Pac Link Mng	PKC	0.300	0.400	0.290	0.290	0.290		580.00	2,000	1	2 Petro Vista	PTV	0.720	0.750	0.750	0.720	0.720	-0.010	23,230.00	31,500	7
2 Pac Lottery	LUK	0.315	0.345	0.315	0.310	0.315	0.005	3,140.00	10,000	2	1 Petroflow Eg	PEF	5.550	5.750	5.700	5.500	5.700	0.300	136,504.00	24,448	13
2 Pac Paradym	PPE	0.060	0.080								2 PetroGlobe	PGB	0.325	0.370	0.375	0.340	0.375	0.045	3,065.00	8,500	3
2 Pac Ridge	PEX	0.115	0.120	0.130	0.110	0.120	-0.020	54,392.50	456,900	50	2 Petrolia Inc	PEA	1.570	1.580	1.660	1.430	1.580	0.160	1,273,734.75	816,607	367
2 Pac Rodera	PRD	0.520	0.540	0.540	0.520	0.520	-0.010	10,089.00	19,100	8z	2 Petrolympic	PCQ	0.580	0.600	0.620	0.380	0.600	0.250	6,738,367.00	3,370,670	1,883
1 Pac Safety	PSP	0.440	0.460	0.460	0.460	0.460	0.010	4,263.00	9,300	3z	1 Petromin Res	PTR	0.230	0.245	0.250	0.230	0.230	0.010	615.00	2,500	2
2 Pac Topaz	PPZ	0.135	0.250								1 Petro-ri	PER	1.450	1.500	1.500	1.480	1.480	-0.020	27,050.00	18,100	3
1 Pacgen Bioph	PGA	0.100	0.115	0.130	0.100	0.125		4,595.00	43,500	6	2 Petrostar	PEP	0.180	0.190	0.190	0.170	0.170	-0.020	23,465.00	127,050	20
2 Painted A	PPY.A	8.000	8.250	8.500	7.250	8.110	-0.340	451,688.59	55,430	114	2 PharmaGap	GAP	0.390	0.395	0.410	0.330	0.395	0.040	729,802.00	1,907,000	284
2 Painted B	PPY.B	7.110	7.390	7.490	7.490	7.490	-0.010	4,494.00	600	1	1 Pharmeng	PII	0.450	0.480							
2 Palladon Ven	PLL	0.700	0.730	0.730	0.670	0.700	-0.030	200,804.00	284,800	42	2 Philex Gold	PGI	0.455	0.600							
2 Palo Duro	PDE	0.110	0.125	0.125	0.115	0.115	-0.010	37,937.50	321,500	7	2 Phoenix Cda	PCO	6.840	7.440							
2 Palo Duro wt	PDE.WT	0.010	0.030								2 Phoenix M	PMM	0.055	0.060	0.060	0.055	0.060	0.010	11,275.25	192,150	16z
2 Pan African	PAF	3.860	3.880	3.860	3.860	3.860		507,936.50	131,590	27	1 Phoenix Oilf	PHN	0.240	0.250	0.250	0.250	0.250		3,251.98	13,009	4
2 Pan Orient	POE	12.250	12.300	12.300	12.100	12.300	0.150	417,747.41	34,116	51	2 Phoscan Chem	FOS	2.030	2.050	2.100	2.020	2.050	-0.040	1,564,690.75	758,089	256
2 PanContl Ura	PUC	0.380	0.420	0.395	0.395	0.395	-0.010	197.50	500	1	2 Photochannel	PN	3.630	3.680	3.650	3.650	3.650	-0.010	36,755.30	10,069	5
2 Panda Cap	PDA.P	0.130	0.250								2 Photon Ctrl	PHO	0.070	0.075							
2 Panorama Res	PRA	0.250	0.350								2 Picasso Inc	PSO.P	0.115	0.130	0.120	0.115	0.115	-0.025	38,257.50	324,500	12
2 Panoro Mnrls	PML	0.560	0.590	0.580	0.560	0.580	-0.010	16,433.54	28,667	7z	2 Pine Cliff	PNE	0.810	1.000	1.000	1.000	1.000	0.250	5,500.00	5,500	1
2 PanTerra Res	PAN	0.400	0.410	0.445	0.400	0.400	-0.010	308,661.00	729,200	95	2 Pinnacle Mns	PNL	0.170	0.185							
2 PanWstn Egy	PW	0.800	0.840	0.840	0.760	0.840	0.090	22,142.09	27,633	11	2 Pioneering T	PIO	0.020	0.030	0.025	0.020	0.025		12,475.00	501,000	12
2 Paragon Mnrl	PGR	0.320	0.340	0.340	0.320	0.340	0.015	3,009.80	9,166	7z	1 Pitchstone E	PXP	1.400	1.490	1.450	1.380	1.380	-0.060	25,653.00	18,300	6
1 Paragon Phar	PGN	0.410	0.450	0.415	0.410	0.410	-0.060	8,907.50	21,500	6	2 Pixman Nomad	PMN	0.150	0.180							
2 Parallel Cap	PAL.P	0.280	0.355								2 Planet Expl	PXI	0.465	0.530	0.500	0.490	0.500		10,225.00	20,500	4
2 Paramax Res	PXM	0.340	0.370	0.360	0.260	0.350	0.065	85,969.98	280,039	32	1 Planet Organ	POH	2.250	2.320	2.320	2.250	2.320	-0.050	1,727.00	750	4
2 Paris Energy	PI	0.160	0.175	0.160	0.160	0.160		160.00	1,000	1	2 Platinox Inc	PTX	0.195	0.295							
1 Park Lawn	PLC.UN	5.800	5.850								2 Platinum Com	PCS	0.170	0.215							
2 Parkland Egy	PKE	0.350	0.450								2 Plato Gold	PGC	0.065	0.085	0.085	0.085	0.085	0.025	9,350.00	110,000	3
2 Parlane Res	PPP.P	0.245	0.390								2 Playfair Mng	PLY	0.320	0.355	0.330	0.325	0.325	-0.010	9,645.00	29,300	7z
2 Parlay Entmt	PEI	0.670	0.700	0.700	0.640	0.700	0.030	6,224.91	9,431	8	1 Plazacorp	PLZ	3.660	3.800							
2 Partner Jet	PJT	0.280	0.335								2 Plexmar	PLE	0.140	0.145	0.150	0.140	0.140	-0.005	23,500.00	166,000	20
2 Passport Mtl	PPI	0.150	0.200								2 PMI Gld Corp	PMV	0.205	0.220	0.220	0.210	0.210		7,810.00	36,250	6
1 Patricia Mng	PAT	0.385	0.420	0.420	0.420	0.420		3,360.00	8,000	1	2 Podium Cap	POD.P	0.315	0.400							
2 Patrician Di	PXC	0.090	0.100					21.00	300	1z	2 Polar Res Cp	PLR	0.110	0.135	0.115	0.115	0.115	0.005	5,750.00	50,000	2
2 Patriot Pete	PPC	0.420	0.475	0.430	0.430	0.430	-0.020	2,150.00	5,000	1	2 Polar Star	POS	0.680	0.710	0.670	0.660	0.660	-0.040	10,980.00	16,500	4
2 Patriotstar	PTG.P	0.260	0.370								1 Poly-Pac Int	PMB	0.110	0.120	0.125	0.110	0.110	-0.015	24,377.50	214,250	11
2 Pay Linx Fin	PIN	0.290	0.300								2 Poplar Creek	PCK.P	0.220	0.265							
1 Peak Gld A	PIK.WT.A	0.360	0.400	0.400	0.400	0.400	0.030	4,000.00	10,000	1	2 Portal Res	PDO	0.175	0.215	0.190	0.190	0.190	-0.005	5,890.00	31,000	2
1 Peak Gld Ltd	PIK	0.800	0.810	0.820	0.790	0.800		1,973,111.13	2,464,464	111	2 Portrush	PSH	0.090	0.095	0.090	0.090	0.090		450.00	5,000	1
1 Peak Gld wt	PIK.WT	0.145	0.150	0.150	0.145	0.150	0.005	90,810.00	605,500	17	2 Potash One	KCL	3.500	3.510	3.600	3.450	3.500	-0.100	608,616.13	173,379	250
2 Pearl Expl&P	PXX	2.280	2.300	2.350	2.260	2.300	0.070	2,493,433.75	1,084,139	116	2 Precision En	PSC.P	0.080	0.165	0.100	0.100	0.100	0.010	500.00	5,000	1
2 Pearl River	PRH	0.070	0.120								2 Prelim Cap	PLM.P	0.240	0.450							
2 Peat Res Ltd	PET	0.230	0.235	0.230	0.225	0.230	0.005	3,655.00	16,000	3	2 Premium Expl	PEM	0.355	0.370	0.360	0.325	0.360	0.010	29,980.50	85,900	15
2 Pebble Creek	PEB	0.240	0.250	0.270	0.250	0.270	0.005	5,815.00	22,000	4	2 Prescient	PNO	0.270	0.300	0.270	0.270	0.270	0.005	371.92	1,416	2
2 Pediment	PEZ	1.760	1.780	1.820	1.740	1.780	0.010	233,531.55	131,917	80	1 Prestige Tel	PR	0.580	0.590	0.590	0.580	0.590		8,937.50	15,250	5
2 Peer 1 Netwo	PIX	1.450	1.500	1.510	1.440	1.480	0.040	189,862.00	128,200	24	2 Pretium Cap	PTA.P	0.050	0.000							
1 Pegasus A	POG.A	1.860	1.970	2.000	1.870	1.950	0.080	97,341.82	50,161	14	2 Prima Devs	PID	0.110	0.145							
1 Pegasus B	POG.B	4.500	5.800	5.000	4.500	5.000	0.150	11,224.00	2,300	7	2 Primary Pete	PIE	0.395	0.430	0.400	0.395	0.395	-0.005	15,955.00	40,000	6
2 Pele Mtn Res	GEM	0.250	0.260	0.260	0.235	0.260	0.010	74,476.49	297,800	14	2 Prime City	PMO	0.025	0.035	0.030	0.025	0.025		1,225.00	45,000	4
2 Pemberton	PBT	0.260	0.265	0.280	0.245	0.260		52,730.00	204,500	35	2 Prime Meridi	PMR	0.090	0.140							
2 Pencari Mng	PMC	0.145	0.160	0.160	0.145	0.145	-0.010	9,835.00	65,000	5	2 Primeine Egy	PEH	0.850	0.920							
2 Pender Finl	PDF	0.160	0.185					56.00	400	1z	2 Primera Egy	PTT	0.310	0.350							
2 Penfold Cap	PNA.P	0.215	0.000								2 Primry Pet W	PIE.WT	0.075	0.150							
2 Pennant Egy	PEN	0.640	0.650	0.650	0.570	0.650	0.030	105,328.00	169,300	56	1 Prism Medica	PM	4.000	4.700	4.700	4.650	4.700	0.200	3,735.00	800	2
2 Pennine Pete	PNN	0.130	0.150								1 Prize Mng	PRZ	0.130	0.135	0.140	0.120	0.130		3,395.00	26,000	5
1 Perfect Fry	PNM	0.240	0.270																		

TSX VENTURE SECURITIES TRADING

Stock Name	Symbol	Bid	Ask	High	Low	Close	Chg	Value	Volume	Trns	Stock Name	Symbol	Bid	Ask	High	Low	Close	Chg	Value	Volume	Trns
2 Probe Res	PBR	0.500	0.550	0.550	0.470	0.470	-0.030	46,756.50	90,950	12z	1 Realex nv A	RLX.A	0.780	1.000							
2 Process Cap	POR	0.040	0.050	0.050	0.045	0.050	-0.005	2,300.00	51,000	4	1 Realex Prope	RLX	0.750	1.000							
1 Prolab	PLT	0.040	0.060								2 Rebecca Cap	REB.P	0.200	0.000							
2 ProMnx Res	PXR	0.165	0.170								2 Reco Intl	RGI	0.025	0.065							
2 Pro-Or Inc.	POI	0.550	0.580								2 Red Dragon	DRA	0.245	0.260	0.260	0.260	0.260	0.020	6,240.00	24,000	2
2 Prophecy Res	PCY	0.125	0.135	0.135	0.135	0.135	0.005	675.00	5,000	1	2 Red Hill Egy	RH	0.660	0.690	0.680	0.660	0.660		16,165.00	24,000	6
2 Prospector	PRR	0.135	0.140								2 Red Mile Cap	RDM.P	0.190	0.000							
2 Prosys Tech	POZ	0.040	0.050	0.075	0.050	0.050	-0.020	14,045.00	265,000	14	2 Red Rock Egy	RRK	0.325	0.380	0.335	0.335	0.335	-0.005	167.50	500	1
1 ProVen Incom	PVT.UN	1.850	2.350								1 Redcliffe A	RXP.A	0.660	0.680	0.650	0.650	0.650		28,992.46	44,633	4z
2 Providence	PV.P	0.220	0.300	0.280	0.220	0.220	0.020	74,540.00	278,000	8	1 Redcliffe B	RXP.B	3.130	3.490							
2 PsiNaptic	PST	0.010	0.070								2 Redhawk Res	RDK	0.465	0.500	0.500	0.460	0.500	0.035	11,760.00	25,000	5
2 Puget Vens I	PVS.P	0.510	0.510								2 Redishred	KUT	0.530	0.600							
2 Pulse Cap	PUL.P	0.150	0.200								2 Redstar Gld	RGC	0.250	0.255	0.250	0.235	0.250		11,445.00	47,500	7
2 Puma Expl	PUM	0.335	0.340	0.350	0.335	0.340	0.010	16,467.50	48,500	10	1 Reece Egy Ex	RXR	2.470	2.510	2.680	2.450	2.510	-0.070	243,548.58	94,872	63
2 Pure Egy Vis	PEV	0.475	0.490	0.490	0.475	0.490	0.010	30,200.00	62,000	8	2 Reef Res Ltd	REE	0.125	0.145							
1 Pure Ind RE	AAR.UN	3.170	3.230	3.230	3.030	3.170	0.150	41,601.00	13,200	13	2 Reg Techs	RRE	0.495	0.550	0.495	0.485	0.495	-0.005	4,880.00	10,000	4
2 Pure Techs	PUR	3.200	3.400	3.280	3.150	3.280	0.190	28,635.40	8,810	10	2 Regal Egy	REG	0.150	0.170	0.170	0.170	0.170		340.00	2,000	1
1 Purepoint Ur	PTU	0.225	0.230	0.240	0.220	0.225	-0.030	42,149.50	180,634	39z	2 Regent Vens	REV	0.070	0.075	0.070	0.065	0.070		17,350.00	248,800	7
2 Pwr Tech Cp	PWB	0.440	0.450	0.480	0.440	0.450	-0.040	15,290.00	34,000	5	1 ReMac Zinc	RMZ	0.085	0.100	0.090	0.085	0.085	-0.005	2,178.80	24,520	4z
1 Pyng Medical	PYT	0.550	0.600								2 Remington	RGM	0.080	0.130							
2 Pyramid Pete	PYR	0.510	0.550	0.560	0.510	0.510	-0.030	2,725.00	5,000	2	2 Remstar Res	REM	0.385	0.400	0.420	0.400	0.400	0.005	2,420.00	6,000	2
1 Q Invts Ltd	QI	0.530	1.000					2.00	4	1z	2 RenoWorks Sf	RW	0.100	0.120							
2 Q-Gld Res	QAU	0.065	0.070								2 Reocito Cap	RCO.P	0.000	0.750							
2 QHR Techs	QHR	0.300	0.335								2 RepeatSeat	RPS	0.120	0.150	0.140	0.125	0.140	0.005	13,822.50	100,000	5
2 Quaterra Res	QTA	3.250	3.520	3.520	3.450	3.480	-0.040	68,008.00	19,500	14	2 Res Hunter	RHC.P	0.100	0.150	0.100	0.100	0.100	-0.030	700.00	7,000	1
2 Queensland	QML	0.250	0.280	0.280	0.255	0.255	-0.005	9,300.00	35,000	3	2 Reservoir	REO	0.780	0.800							
2 Quest Pharma	QPT	0.140	0.160	0.140	0.140	0.140	-0.010	2,100.00	15,000	2	2 Resolve Vens	RSV	0.125	0.170	0.145	0.125	0.145	0.055	2,700.00	20,000	2
2 Quest Uraniu	QUC	0.155	0.175	0.185	0.155	0.175	0.005	2,777.30	15,980	6	1 Result Egy	RTE	0.590	0.600	0.610	0.600	0.600		30,300.00	50,000	11
2 Questor Tech	QST	0.550	0.600	0.600	0.540	0.600	0.070	17,855.00	32,000	7	1 Reunion Gld	RGD	0.600	0.650	0.610	0.600	0.600	-0.010	30,650.00	51,000	8
2 Quinto Mng	QU	1.810	1.830	1.840	1.800	1.830		266,125.00	146,400	27	2 Reva Res	RVA	0.190	0.250							
2 Quizam Media	QQ	0.900	0.940	0.910	0.900	0.900	-0.150	23,425.00	26,000	10	2 Revelation V	RCA.P	0.200	0.500							
2 Quorum Info	QIS	0.610	0.630					60.90	105	2z	2 Rhino Res In	RHI.P	0.250	0.640							
1 QuStream Cp	QVC	0.800	0.880								2 Rhyolite Res	RYE	0.350	0.600							
1 R.P.M. Tech	RP	0.650	1.250								1 Rich Mnrls	RMC	0.200	0.230	0.235	0.200	0.200	0.010	42,625.00	204,500	10
2 Radar Acquis	RAC	0.205	0.240								2 Richards O&G	RIX	0.180	0.185	0.180	0.175	0.180	0.015	7,821.00	44,000	10z
2 Radiant Comm	RCN	1.160	1.300	1.300	1.300	1.300		47,450.00	36,500	7	2 Richco A	RIL.A	0.110	0.280							
2 Radiant Egy	RDT	0.145	0.150	0.145	0.145	0.145	-0.005	756.25	5,250	2z	2 Richco B	RIL.B	0.080	0.275							
2 Radiant Res	RRS	0.115	0.125	0.120	0.115	0.115	0.015	1,750.00	15,000	2	2 Richfield	RVC	0.150	0.200							
2 Radisson	RDS	0.175	0.190					15.50	100	1z	2 Richmond Mnr	RMD	0.060	0.080							
2 Radius Gold	RDU	0.245	0.285	0.295	0.245	0.250		16,482.50	61,000	12	2 Ridgeline	RLE	0.160	0.180	0.180	0.180	0.180	0.025	810.00	4,500	1
2 Rage Egy Ltd	RAG	0.030	0.040								1 RIFCO Inc	RFC	0.370	0.415							
2 Raimount Egy	RMT	1.010	1.160								2 Rimfire Mnrl	RFM	1.150	1.170	1.150	1.150	1.150	0.050	15,350.00	13,350	8z
2 Rain Res Inc	RAN.P	0.205	0.265	0.250	0.250	0.250		16,000.00	64,000	1	2 Ringbolt Ven	RBV	1.010	1.040	1.050	1.000	1.010	0.010	30,660.00	30,500	15
2 Rainy Mounth	RMN.P	0.335	0.000								2 Rio Cristal	RCZ	0.350	0.400							
2 Rainy River	RR	4.150	4.170	4.260	3.850	4.170	0.270	1,201,011.88	298,470	99	1 Ripper Oil	RIP	0.430	0.550	0.495	0.490	0.495	0.005	7,157.50	14,500	2
1 Rambler MtIs	RAB	1.040	1.100	1.100	1.030	1.100	0.070	91,507.51	87,850	23	2 Rivera Cap	RIV.P	0.310	0.320	0.300	0.300	0.300		6,000.00	20,000	2
2 RAMTelecom I	RTC	0.140	0.180								2 Riverside	RRI	0.950	1.000	1.000	0.950	1.000		8,388.72	8,466	8
2 Ranaz Corp.	RNZ	0.870	1.090	0.900	0.850	0.850	-0.050	4,829.24	5,511	5z	2 Riverstone	RVS	0.380	0.385	0.410	0.380	0.380	-0.005	19,765.00	51,500	13
2 Ranaz Wt A	RNZ.WT.	0.070	0.000								2 RJK Expls	RJX.A	0.055	0.070							
2 Ranaz Wt B	RNZ.WT.	0.050	0.000								2 Road New Med	RNM	0.010	0.015							
2 Randsburg	RGZ	0.190	0.220								2 RoaDor Inds	RDR	0.025	0.030	0.030	0.030	0.030		2,100.00	70,000	2
2 Range Cap	RNC.P	0.270	0.400								2 Robex	RBX	0.080	0.090							
2 Rapid Brands	RAP	0.570	1.490								2 Roca Mns Inc	ROK	2.440	2.480	2.500	2.430	2.460	-0.060	2,264,851.25	924,144	49
2 Rapid Solut	RPD	0.050	0.150	0.110	0.110	0.110	0.010	1,100.00	10,000	1	2 Rocher Debou	RD	0.380	0.400	0.400	0.375	0.400	0.020	14,975.00	39,000	4
2 Rare Element	RES	0.790	0.800	0.800	0.790	0.800	0.050	1,590.00	2,000	3	2 Rochester Eg	ROH	0.270	0.300	0.300	0.295	0.300		74,250.00	248,000	13
1 Rare Method	RAM	0.240	0.250	0.255	0.225	0.255	0.005	44,497.50	175,500	11	2 Rochester Re	RCT	1.130	1.170	1.180	1.110	1.130		36,347.20	31,840	21
2 Raydan Mfg	RDN	0.270	0.320	0.320	0.320	0.320	-0.050	160.00	500	1	1 Rockcliff	RCR	0.510	0.590	0.510	0.475	0.510	-0.020	18,760.00	38,000	6
2 Raymor Inds	RAR	0.400	0.420	0.420	0.395	0.420	0.030	2,695.50	6,700	6	2 Rockgate Cap	RGT	0.630	0.710	0.710	0.650	0.710	0.070	18,612.00	27,200	16
2 Raytec MtIs	RAY	0.900	0.920	0.920	0.890	0.900	0.010	248,368.97	273,842	81	2 Rockhaven	RK	0.510	0.590							
2 Real Time	RTY	0.125	0.130	0.130	0.130	0.130		1,170.00	9,000	1	2 Rockridge										

TSX VENTURE SECURITIES TRADING

Stock Name	Symbol	Bid	Ask	High	Low	Close	Chg	Value	Volume	Trns	Stock Name	Symbol	Bid	Ask	High	Low	Close	Chg	Value	Volume	Trns
1 Rocky Mounta	RKY	1.500	1.700								2 Schgold	RSG	0.100	0.105	0.110	0.100	0.105	-0.005	8,525.00	81,000	12
2 Rocky Old	RO	0.200	0.300								2 Schwabo Cap	SBO.P	0.100	0.170							
2 Rocmec Mng	RMI	0.090	0.100	0.100	0.095	0.100	0.010	4,505.00	47,000	5	2 Sea Breeze	SBX	0.250	0.330	0.330	0.330	0.330	0.040	660.00	2,000	1
1 Rodinia Mnrl	RM	0.320	0.345								2 Sea Green Ca	SGS	0.035	0.040							
2 Rolland Egy	ROE	0.075	0.080	0.080	0.065	0.075		216,976.19	2,844,912	103	2 Seabridge	SEA	22.010	22.500	22.550	21.880	22.080	-0.540	160,713.25	7,271	51
1 Rolling Rock	RLL	0.150	0.170								2 Seafield Res	SFF	0.145	0.155	0.155	0.155	0.155		1,007.50	6,500	2
2 Romarco Mnrl	R	0.170	0.175	0.170	0.165	0.165	-0.005	5,067.50	30,000	7	2 Seair Inc.	SDS	2.340	2.400	2.400	2.400	2.400		18,000.00	7,500	4
2 Rome Res Ltd	RMR	0.425	0.750								2 Seamiles Ltd	SEE	2.110	2.190	2.150	2.150	2.150		4,300.00	2,000	2
2 Romios Gold	RG	0.235	0.250	0.250	0.230	0.230	-0.015	1,321.95	5,430	5z	2 Search Cap	SCH.P	0.500	0.000							
2 Romulus Res	ROM	0.410	0.550								1 Seaview A	CVU.A	2.010	2.100	2.100	2.100	2.100	0.060	21,101.40	10,052	2
2 Roscan Mnrls	ROS	0.580	0.700								1 Seaview B	CVU.B	4.250	4.950							
2 Ross River	RRM	0.070	0.080								1 Seaway Egy	SEW	0.075	0.110							
2 Route1 Inc.	ROI	0.050	0.055	0.060	0.050	0.055		25,410.00	480,000	15	2 Section Roug	SRO	0.000	0.240							
2 Roxgold Inc.	ROG	0.170	0.240	0.200	0.200	0.200	0.040	2,036.25	10,250	2	2 Sedex Mng Cp	SDN	0.080	0.090	0.095	0.075	0.080	-0.020	48,095.00	580,500	40
2 Roxmark Mns	RMK	0.140	0.150	0.150	0.140	0.140	-0.005	25,560.00	173,500	15	2 Segeo Res Inc	SGZ	0.195	0.210	0.210	0.210	0.210		1,890.00	9,000	2
2 RoyalStd	RSM	0.200	0.210	0.210	0.195	0.200		246,575.33	1,233,046	32	2 SelectCore L	SCG	0.160	0.180	0.180	0.160	0.160		10,390.00	60,000	6
2 RPT Uranium	RPT	0.160	0.175	0.170	0.160	0.170	0.010	10,137.50	62,000	9	1 Selkirk Mtls	SLK	0.385	0.400	0.405	0.380	0.385	0.005	87,605.20	226,325	38
2 RSI InterNat	RSY	0.150	0.170								1 Selwyn Res	SWN	0.195	0.210	0.200	0.190	0.200		68,228.98	344,281	28
2 Ruby Red Res	RRX	0.180	0.200	0.200	0.200	0.200		5,000.00	25,000	2	2 Semcan Inc	STT	0.920	1.100							
1 Run of River	ROR	0.270	0.290	0.300	0.265	0.300	0.025	9,665.00	34,000	9	2 Senator Mnrl	SNR	0.210	0.240							
2 Running Fox	RUN	0.360	0.365	0.365	0.355	0.360	0.010	3,088.75	8,650	6	2 Sennen Res	SN	0.395	0.400	0.395	0.395	0.395	-0.010	8,295.00	21,000	2
2 Rupert Res	RUP	0.350	0.400								2 Sensio Techs	SIO	0.260	0.290	0.290	0.290	0.290	0.030	145.00	500	1
1 Rusoro Mng	RML	1.250	1.300	1.330	1.190	1.300	0.120	516,390.19	409,108	121	1 Sentex Sys L	SXS	0.100	0.150							
2 Rusoro Wt	RML.WT	0.300	0.350	0.350	0.350	0.350		175.00	500	1	2 SEP Cap Corp	SEP.P	0.110	0.130							
2 Russell Brew	RB	0.405	0.425	0.425	0.400	0.400	-0.025	24,417.50	59,500	9	2 Seprotech Sy	SET	0.195	0.210	0.200	0.190	0.200	0.020	14,790.00	76,500	7
2 Rye Patch Gl	RPM	0.235	0.290	0.250	0.230	0.250	0.040	39,870.00	162,500	13	2 Serebra	SLC	0.300	0.350	0.310	0.300	0.310	0.010	6,105.00	20,000	4
2 Rye Patch wt	RPM.WT	0.050	0.120								2 Serengeti Re	SIR	0.930	0.960	0.980	0.910	0.960	0.030	61,023.50	65,350	26
2 Ryl Roads Cp	RRO	0.120	0.130	0.130	0.115	0.115	-0.010	1,890.00	15,000	6	2 Serenic Corp	SER	0.420	0.435	0.430	0.420	0.430	0.030	5,140.00	12,000	2
2 Ryland Oil	RYD	1.530	1.550	1.680	1.520	1.550	-0.080	1,315,140.50	819,887	173	2 Sereno Cap	SZZ.P	0.185	0.240							
1 Sabina Svr C	SBB	1.580	1.630	1.650	1.570	1.570	-0.040	13,290.00	8,200	8	2 Seriatim Ven	STV.P	0.055	0.280							
2 Sable Res	SAE	1.000	1.060	1.050	0.950	1.000	-0.050	19,945.00	19,700	8	2 Serica Egy P	SQZ	1.900	1.990	1.950	1.950	1.950		11,700.00	6,000	2
2 Sabrich Cap	SBH.P	0.100	0.130								2 Sernova Corp	SWA	0.200	0.215	0.200	0.200	0.200	0.010	3,000.00	15,000	1
2 Saccharum	SHM.P	0.250	0.280								2 Shane Res	SEI	0.150	0.190							
1 Sacre-Coeur	SCM	1.400	1.440	1.440	1.440	1.440	0.010	14,400.00	10,000	3	2 Sharon Egy	SHY	0.255	0.260	0.260	0.255	0.255		7,675.00	30,000	3
2 Sage Gld Inc	SGX	0.225	0.230	0.235	0.225	0.230	0.005	199,628.75	855,250	39	1 Shaw Comms A	SJR.A	22.680	22.990							
2 Sagittarius	SCX.P	0.220	0.000								2 Shear Mn Ltd	SRM	0.320	0.345	0.350	0.320	0.320		40,085.50	122,900	22
2 Saha Pete	SPZ	0.145	0.185	0.185	0.140	0.185	0.005	14,840.00	104,000	3	2 Shear Wind I	SWX	0.570	0.600	0.570	0.560	0.560	-0.010	1,405.00	2,500	2
2 Sahara Egy	SAH	0.075	0.080	0.100	0.080	0.080	-0.010	2,705.00	33,000	5	2 Sheffield	SLD	0.240	0.245	0.250	0.245	0.245	-0.005	24,556.62	100,185	9
2 Salazar Res	SRL	0.570	0.680					125.82	233	2z	2 Shelby Vens	SLY.P	0.360	0.650							
2 Salazar wt	SRL.WT	0.010	0.500								2 Shelton Cda	STO	0.430	0.470	0.480	0.450	0.460	-0.010	30,446.82	65,406	13
2 Salazar WT A	SRL.WT.A	0.005	0.000								2 Shenul Cap I	SHE.P	0.215	0.300							
2 Salmon River	SAL	0.110	0.150								1 Sherwood Cop	SWC	5.640	5.650	5.690	5.460	5.640	-0.050	307,533.50	54,850	42
2 Samba Gold	SAO	0.060	0.065	0.060	0.060	0.060	0.005	480.00	8,000	1	1 Sherwood db	SWC.DB	04.000	09.990	04.500	04.000	104.500	0.500	99,434.00	95,600	3
1 SAMEX Mng Cp	SXG	0.475	0.500	0.500	0.480	0.480	-0.020	21,790.00	45,000	6	2 Shoreham Res	SMH	0.200	0.210	0.205	0.205	0.205	0.005	4,100.00	20,000	2
2 Samoth Oilfi	SCD.P	0.190	0.350								2 Sidon Intl	SD	0.040	0.050	0.050	0.040	0.040	-0.010	5,920.00	143,000	10
2 San Anton	TON.P	0.170	0.190								2 Sienna Gold	SGP	0.610	0.690	0.740	0.610	0.610	-0.080	39,131.32	58,258	31
1 San Gld Corp	SGR	1.290	1.300	1.320	1.250	1.290	-0.020	646,851.19	502,840	114	2 Sierra Geoth	SRA	0.500	0.530	0.530	0.490	0.530	0.010	39,723.50	77,100	20
2 San Marco	SMN	0.305	0.350								1 Sierra Vis A	SVR.A	0.045	0.060							
2 Sanatana Dia	STA	0.960	1.000	1.000	0.960	0.960	-0.040	4,756.00	4,900	4	1 Sierra Vis B	SVR.B	0.310	0.400							
2 Sandpoint	SPC.P	0.250	0.400								1 Sigma Inds	SIC	0.210	0.250							
2 Sandstorm	SSL	0.235	0.365								2 Silex Vens	SXX.P	0.120	0.180							
2 Sangoma Tech	STC	1.260	1.300	1.260	1.250	1.250	0.020	11,280.00	9,000	3	2 Silk Road Re	SIL	0.550	0.750							
2 Santa Fe Mtl	SFM	0.330	0.430	0.430	0.430	0.430	-0.005	2,150.00	5,000	1	2 Simberi Mng	SAU	0.040	0.045	0.040	0.040	0.040	-0.005	2,000.00	50,000	1
2 Santoy Res	SAN	0.255	0.260	0.310	0.255	0.260	-0.040	35,668.50	126,550	37	2 Sinchao Mtls	SMZ	0.310	0.335							
2 Sanu Res Ltd	SNU	0.700	0.750					156.00	200	1z	1 Sirios	SOI	0.150	0.170	0.170	0.155	0.170	0.010	24,456.88	153,625	19
2 Saratoga Ele	SAR	0.350	0.400								2 Skana Cap	SKN	0.630	0.670	0.650	0.580	0.620	-0.060	12,590.00	20,000	8
2 Saturn Mnrls	SMI	0.305	0.310	0.330	0.300	0.305	-0.015	402,672.50	1,276,000	106	2 Skeena Res	SKE	0.245	0.260	0.245	0.245	0.245		980.00	4,000	2
2 Savant Expls	SVT	0.200	0.220					58.50	325	1z	1 Skor Food	SKF	0.385	0.440							
2 Saville Res	SRE	0.310	0.390	0.370	0.340	0.370	0.070	4,750.00	13,000	3	2 Skybridge	SBD.P	0.700	0.000							

TSX VENTURE SECURITIES TRADING

Stock Name	Symbol	Bid	Ask	High	Low	Close	Chg	Value	Volume	Trns	Stock Name	Symbol	Bid	Ask	High	Low	Close	Chg	Value	Volume	Trns	
2 Skyharbour R	SYH	0.135	0.140	0.140	0.130	0.135	-0.005	39,854.50	296,300	24	2 Stonefire B	SFE.B	5.900	5.990	5.900	5.500	5.900	0.900	11,400.00	2,000	2	
2 Skyline Gld	SK	0.130	0.145	0.140	0.130	0.130	-0.010	9,860.00	75,000	7	2 StonePoint	SPG	0.200	0.270								
2 Slam Expl	SXL	0.125	0.130	0.125	0.125	0.125		187.50	1,500	1	2 Storagevault	SVI	0.250	0.400								
2 SmartCool	SSC	0.890	0.940	0.880	0.880	0.880	-0.050	880.00	1,000	1	2 Strait Gld C	SRD	0.130	0.150	0.150	0.130	0.130		5,167.50	36,000	3	
2 SNL Entprs	SNL	0.300	0.380	0.330	0.320	0.330	0.025	19,335.00	59,500	4	1 Strata	SB	0.270	0.295								
2 Snowfield De	SNO	0.080	0.090	0.090	0.085	0.090		23,577.50	273,500	21	2 Strategem	SGE	2.840	3.190								
2 SNS Svr Corp	SNS	0.400	0.410	0.420	0.400	0.400	-0.010	73,860.96	179,667	24	1 Strategic M	SMD	0.520	0.530	0.540	0.530	0.530	0.010	36,880.00	69,500	9	
2 Sofame Techs	SDW	0.250	0.255	0.260	0.255	0.255	-0.005	29,305.00	113,000	16	2 Strategic O	SOG	0.840	0.880	0.840	0.820	0.840	-0.030	63,320.00	75,500	4	
2 Softrock Mnr	SFT	0.060	0.070	0.060	0.060	0.060		660.00	11,000	1	1 Strathmore M	STM	1.510	1.550	1.550	1.480	1.520	-0.030	88,651.19	58,826	42	
2 Soho Res Cp	SOH	0.150	0.155	0.155	0.150	0.150		9,800.00	65,000	4	2 Stratic Egy	SE	0.820	0.870	0.880	0.840	0.870	-0.010	54,769.80	63,656	20	
2 Sola Res Cp	SL	0.220	0.230	0.230	0.215	0.230		11,670.00	52,000	11	2 Streetlight	SLQ	0.350	0.390	0.400	0.350	0.350	-0.050	4,700.00	12,500	2	
1 Solana Res L	SOR	4.030	4.070	4.150	4.020	4.050	-0.010	1,707,995.88	419,295	244	2 Strike Mnrls	STK	0.075	0.090								
2 Solara Exp A	SAA.A	0.225	0.280	0.250	0.210	0.230	0.010	61,384.96	279,243	20	2 Strikewell	SKK	0.600	0.990						57.00	100	1z
2 Solara Exp B	SAA.B	1.260	1.530								2 Strongbow Ex	SBW	0.380	0.400								
2 Solrex Res Cp	SOX	0.260	0.270	0.270	0.260	0.260	0.005	53,608.00	199,200	12	2 Stroud Res	SDR	0.115	0.135								
2 Solid Res	SRW	0.175	0.245	0.230	0.230	0.230	0.050	1,150.00	5,000	2	2 Sukari Vens	SKC.P	0.155	0.250								
2 Solitaire Mn	SLT	0.110	0.115	0.115	0.105	0.110		27,000.00	245,500	17	2 Sultan Mnrls	SUL	0.150	0.155	0.155	0.145	0.155	0.005	25,235.00	166,500	13	
1 Solomon Res	SRB	0.140	0.155	0.155	0.140	0.140	0.005	3,822.50	25,000	5	2 Sun Entmt	SED	0.170	0.355								
2 Soltoro Ltd	SOL	0.400	0.460	0.400	0.360	0.400		14,460.00	36,500	6	2 Sunridge Gld	SGC	0.770	0.820	0.780	0.770	0.770	-0.010	5,440.00	7,000	3	
2 SolutionInc	STL	0.115	0.120								2 Superior Mng	SUI	0.230	0.285								
2 Sonic Tech	SNV	0.305	0.345	0.340	0.300	0.340	0.030	56,120.00	166,000	7	2 Supreme Res	SPR	0.130	0.140	0.135	0.130	0.130	-0.015	9,700.00	74,000	8	
1 SonnenEngy	PWR	0.190	0.230	0.230	0.230	0.230	0.055	2,415.00	10,500	2	2 Suroco Engy	SRN	0.770	0.860	0.820	0.800	0.800	0.030	17,000.00	21,000	4	
2 Sonomax Hear	SHH	0.130	0.135	0.140	0.130	0.135		229,875.02	1,669,000	119	2 Sustainable	STG	0.275	0.285	0.285	0.270	0.280	-0.005	25,450.00	92,000	15	
1 Sonor pref	SNI.PR.A	5.270	6.480								2 Sutter Gold	SGM	0.115	0.120	0.120	0.115	0.120	-0.005	12,575.00	105,000	6	
2 Southampton	SV	0.350	0.400	0.350	0.350	0.350		3,500.00	10,000	3	2 Svr Fields	SF	0.070	0.075	0.080	0.070	0.070	-0.005	10,163.28	130,105	7	
2 Southern Arc	SA	0.520	0.570	0.620	0.530	0.570	0.020	100,170.00	172,000	30	2 Svr Grail Re	SVG	0.250	0.280	0.290	0.290	0.290	0.010	290.00	1,000	2	
2 Sparta Cap	SAY	0.105	0.175								2 Svr Lake Res	SKZ	0.220	0.250	0.240	0.230	0.230	-0.010	4,840.00	21,000	4	
2 Spartan Res	SRI	0.160	0.180	0.165	0.150	0.160	-0.005	14,380.00	90,500	17	2 Svr Quest	SQI	0.265	0.285	0.290	0.275	0.290		12,425.00	45,000	4	
2 Spectra Inc	SSA	0.020	0.025								2 Svr Shield	SSR	0.090	0.125								
2 Spider Res	SPQ	0.090	0.095	0.095	0.090	0.095	0.005	51,235.00	548,000	29	2 Svr Spruce	SSE	0.410	0.455	0.460	0.375	0.460	0.040	68,943.51	159,400	39	
2 Spitfire Egy	SEL	0.290	0.390	0.390	0.280	0.390	0.030	5,990.00	18,000	6	2 SvrBirch Inc	SVB	0.455	0.460	0.475	0.460	0.460	-0.015	67,704.00	144,600	15	
1 Sportsceen A	SPS.A	16.250	16.750								1 SvrCrest Mns	SVL	1.060	1.080	1.110	1.040	1.060	0.010	24,801.46	23,173	16	
2 Spring&Merce	SPN.P	0.200	0.000								2 Svrmet Inc	SYI	0.145	0.170								
2 Spruce Ridge	SHL	0.275	0.305	0.300	0.275	0.275	-0.035	3,962.50	14,000	2	2 Svrmet Res	SMR	0.720	0.770	0.770	0.730	0.770	0.040	16,485.00	22,500	2	
2 Sprylogics	SPY	0.140	0.175	0.175	0.175	0.175	-0.005	2,625.00	15,000	1	2 Svrstone Res	SST	2.650	2.680	2.720	2.650	2.650		100,815.00	37,600	40	
2 SPVC Cap Cor	SPV.P	0.310	0.500								2 Swan Hills	SWE.UN	1.550	3.550								
2 SQI Diagnost	SQD	1.480	1.500	1.500	1.500	1.500		130,500.00	87,000	8	2 Swift Res In	SWR	0.420	0.470	0.480	0.425	0.425	-0.075	62,009.50	138,100	29z	
2 St Elias Mns	SLI	0.265	0.280	0.280	0.280	0.280	-0.005	980.00	3,500	1	2 Sylogist Ltd	SYZ	0.440	0.500	0.450	0.440	0.440	-0.010	3,140.00	7,000	2	
2 St. Eugene	SEM	0.090	0.095	0.095	0.090	0.090	0.005	6,500.00	70,000	4	2 Synodon Inc	SYD	0.490	0.590								
2 Staccato Gld	CAT	0.170	0.180	0.180	0.175	0.175	0.005	24,275.00	135,000	4	2 Syracuse Cap	SYU.P	0.225	0.350								
2 Stage Cap	SGY.P	0.100	0.150								2 Syscan Intl	SYA	0.050	0.060						19.62	654	2z
2 Star Navigat	SNA	0.150	0.160	0.160	0.160	0.160		3,520.00	22,000	4	2 TAC Cap Corp	TAC.P	0.125	0.210								
2 Star Uranium	SUV	0.155	0.160	0.170	0.155	0.160	0.010	2,212.50	14,000	4	2 Tactex Ctrls	TTX	0.020	0.025	0.020	0.020	0.020	-0.005	100.00	5,000	1	
2 Starfire	SFR	0.100	0.105								2 TAD Cap Corp	TAD.P	0.195	0.275								
2 Statesman	SRR	0.110	0.125								2 TAG Oil Ltd.	TAO	0.135	0.140	0.140	0.130	0.135	-0.015	12,485.00	91,000	9	
2 Stealth Mnrl	SML	0.045	0.050								2 Tagish Lake	TLG	0.045	0.050	0.055	0.045	0.050		17,030.00	337,000	21	
2 Stealth Vens	SLV	0.780	0.820	0.840	0.820	0.840	0.020	3,320.00	4,000	3	2 Taipan Cap	TPN.P	0.270	0.330								
2 Stellar Pac	SPX	0.085	0.090	0.090	0.085	0.085	-0.015	5,695.00	65,000	5	2 Tajzha	TJZ	0.125	0.175								
2 Stellar Phar	SLX	0.350	0.405	0.350	0.350	0.350	-0.040	1,783.00	5,100	3	2 Takara Res	TKK	0.110	0.160	0.110	0.100	0.110	0.020	26,520.00	255,500	6	
2 StelMn Cda	STH	0.100	0.110								2 Tamerlane	TAM	0.970	0.990	1.100	0.900	0.980	-0.100	235,296.19	232,505	88	
2 Stem Cell	SSS	0.240	0.260	0.270	0.240	0.260	-0.005	44,555.03	171,457	16	1 Tanganyika	TYK	21.060	21.670	21.790	21.350	21.790	0.790	22,661.50	1,050	3z	
2 Sterling Res	SLG	2.520	2.530	2.540	2.500	2.530		192,826.31	76,592	52	2 Tangarine Pa	TAN	0.055	0.075								
2 SthGobi Egy	SGQ	13.700	13.900	14.000	13.600	13.700		2,957,475.00	217,400	23	2 Tango Energy	TEI	0.345	0.400	0.400	0.400	0.400		4,000.00	10,000	1	
2 Sthn Hemisph	SH	0.175	0.240	0.215	0.215	0.215		430.00	2,000	1	2 Tanqueray	TQY	0.090	0.095	0.100	0.095	0.095	-0.005	7,025.00	71,000	10	
2 Sthn Pac Res	STP	1.070	1.110	1.120	1.050	1.070	-0.030	146,982.00	134,600	31	2 Taranis Res	TRO	0.445	0.490	0.490	0.445	0.445	-0.045	1,580.00	3,500	2	
2 Sthn Svr Exp	SSV	0.185	0.200	0.185	0.180	0.185	-0.005	12,930.00	71,000	7	2 Target Expl	TEM	0.450	0.510	0.450	0.450	0.450		289.50</			

TSX VENTURE SECURITIES TRADING

Stock Name	Symbol	Bid	Ask	High	Low	Close	Chg	Value	Volume	Trns	Stock Name	Symbol	Bid	Ask	High	Low	Close	Chg	Value	Volume	Trns	
2 Uracan Res	URC	0.355	0.370	0.375	0.355	0.370	-0.005	7,947.00	21,800	9	2 Vitreous Gla	VCI	1.610	2.510								
2 Uranium Bay	UBR	0.085	0.095	0.095	0.090	0.090		3,982.41	44,037	6	2 VMS Vens Inc	VMS	0.530	0.540	0.540	0.495	0.540	0.020	424,785.97	830,350	106	
2 Uranium City	UCR	0.115	0.120	0.120	0.115	0.115		3,256.66	27,649	6	2 Volcanic Cap	VOL.P	0.280	0.000								
2 Uranium Nth	UNR	0.295	0.310	0.310	0.290	0.300	0.010	8,233.76	27,567	10	2 Vostok Mnrls	VOS	0.060	0.075								
2 Uranium Pwr	UPC	0.330	0.350	0.370	0.310	0.335	-0.045	41,638.54	125,326	40	2 VR Interactv	VRI	0.015	0.025								
2 Urastar Egy	URS.P	0.120	0.150								1 VRB Power Sy	VRB	0.275	0.280	0.280	0.270	0.280		31,168.20	112,140	21	
1 Uravan Mnrls	UVN	0.710	0.760	0.800	0.710	0.710	-0.090	7,459.00	9,800	4	2 VRX Wrldwide	VRW	0.110	0.120	0.110	0.110	0.110	0.010	1,540.00	14,000	3	
2 Urban Comms	UBN	0.160	0.210	0.185	0.185	0.185	0.005	2,775.00	15,000	1	2 Vulcan Mnrls	VUL	0.720	0.750								
2 Urbanfund Cp	UFC	0.350	0.440								2 VVC Expl	VVC	0.200	0.215								
2 Urodynamix T	URO	0.190	0.210								2 W Fourth Cap	WTF.P	0.360	0.450								
2 Uruguay Mnrl	UME	2.950	3.050					32.40	12	1z	2 W High Yield	WHY	0.300	0.320								
2 USA Video In	US	0.090	0.095	0.100	0.095	0.095	-0.005	5,445.50	56,900	8	2 W Mountain	WMT	0.270	0.330								
2 Utd China US	UCG.U	0.005	0.010								2 W Street Cap	WSC	0.160	0.240								
2 Utd Reef Ltd	URP	0.065	0.070	0.070	0.065	0.065		1,914.00	28,900	6	2 W Street pr1	WSC.PR.	0.000	0.29.500								
2 Utech Egy	URX	0.050	0.055	0.055	0.050	0.050	-0.015	700.00	13,000	2	2 Wanted Techs	WAN	0.360	0.380	0.360	0.360	0.360		1,080.00	3,000	1	
2 Uted Uranium	UUC	0.160	0.190								2 War Eagle Mn	WAR	0.400	0.410	0.410	0.400	0.410	-0.010	12,830.00	31,750	9	
2 Valdez Gld	VAZ	0.310	0.320								2 Waratah Coal	WCI	2.860	2.890	2.910	2.830	2.890	0.030	574,403.94	200,600	22	
2 Valdor Fiber	VFO	0.025	0.030								2 Warrior Egy	WEN	2.100	2.550	2.100	2.100	2.100		210.00	100	1	
1 Valencia Ven	VVI	0.195	0.200	0.200	0.195	0.200	0.010	2,920.26	14,708	11	2 Waseco Ress	WRI	0.170	0.185	0.175	0.165	0.170		7,625.00	45,000	8	
2 Valentine Ve	VVN.P	0.065	0.230								2 Waterfront	WFG	0.095	0.130								
1 ValGld Res	VAL	0.110	0.125	0.120	0.115	0.115	-0.010	4,305.00	37,000	4	2 Waterloo Res	WAT.P	0.300	1.000								
2 Valiant Mnrl	VTM.P	0.120	0.175								2 Wavefront	WEE	1.990	2.100	2.120	1.990	2.000	-0.130	215,670.00	107,400	30	
2 Valley High	VHV	0.280	0.330	0.330	0.330	0.330	0.010	4,950.00	15,000	2	2 Waymar Res	WYM	0.230	0.340								
2 Valor Ventur	VLR.P	0.120	0.200	0.170	0.170	0.170		1,700.00	10,000	1	2 WCan Uranium	WCU	0.090	0.095	0.100	0.090	0.090		57,625.00	622,000	45	
1 Vangld Res	VAN	0.405	0.420	0.415	0.390	0.415	0.025	52,263.00	130,800	19	2 WCB Cap Ltd.	WCB.P	0.105	0.150								
1 Vannessa Ven	VVV	0.660	0.700	0.700	0.660	0.700	0.050	128,175.00	184,000	25	2 Wealth Mnrls	WML	1.120	1.150	1.150	1.120	1.150	0.080	27,860.00	24,500	5	
2 Vantex Res	VTX	0.080	0.085	0.080	0.080	0.080	-0.010	7,600.00	95,000	5	2 Welichem Bio	WBI	0.060	0.100								
2 Vast Expl In	VST	0.290	0.300	0.300	0.300	0.300	0.040	57,900.00	193,000	9	2 WellPoint	WPS	0.260	0.300								
2 Vatic Vens	VCV.P	0.205	0.000	0.210	0.110	0.210	0.110	29,475.00	215,000	8	2 Wellstar Egy	WST	0.065	0.090	0.070	0.065	0.065		335.00	5,000	2	
2 Vault Mnrls	VMI	0.300	0.350	0.310	0.290	0.300	-0.010	1,820.00	6,000	3	1 Wescan Gflds	WGF	0.590	0.610	0.680	0.580	0.610		499,197.59	806,035	156	
2 Vega Gold	VGG	0.050	0.080	0.050	0.050	0.050		1,750.00	35,000	2	2 West Hawk	WHD	0.325	0.330	0.340	0.305	0.325	-0.005	270,783.91	859,320	136	
2 Velo Egy Inc	VLO	0.075	0.095								2 West Isle	WEI	0.190	0.220								
2 Ven One Cap	VO.P	0.130	0.000								1 WestBd Entpr	WBE	0.085	0.110								
2 VenCan Gold	VCG	0.055	0.060	0.060	0.060	0.060	0.005	3,048.00	50,600	5	2 Westcore Egy	WTR.P	0.205	0.260								
2 Vendome II	VCT.P	0.000	0.200								2 Western Wind	WND	2.790	2.840	2.960	2.750	2.790	-0.060	192,691.28	67,464	69	
2 VendTek Sys	VSI	0.930	0.950	0.950	0.950	0.950		19,000.00	20,000	2	1 Westn Keltic	WKM	0.370	0.450								
2 Venga Aerop	VAV	0.025	0.030	0.025	0.025	0.025		1,975.00	79,000	4	2 Westn PacTr	WP	0.145	0.260								
2 VentrPoint	VPT	0.270	0.300								1 Westn Prospc	WNP	0.600	0.620	0.630	0.600	0.600	-0.020	73,580.00	121,000	9	
2 Ventura Gld	VGO	0.360	0.370								2 Westn Troy	WRY	0.340	0.370								
2 Venx Expls	CVA	0.030	0.040								2 Westward	WWE	0.580	0.650	0.610	0.560	0.580	-0.010	43,475.00	73,000	15	
2 Verb Exchang	VEI	0.265	0.270	0.270	0.250	0.270	-0.010	47,044.39	183,774	19	2 Whistler Gld	WGC	0.390	0.450								
2 Verbina Res	VUR	0.630	0.680								1 Whitemud Res	WMK	7.160	7.300	7.450	7.400	7.440	0.040	14,141.00	1,900	3	
2 Verena Mnrls	VML	0.245	0.270	0.270	0.250	0.250	-0.010	4,620.00	18,000	4	2 Wildcat Expl	WEL	0.105	0.125								
2 Verona Dev	VDC	0.125	0.130	0.130	0.125	0.125	-0.005	3,760.00	29,000	4	2 Wildrose Res	WRS	0.460	0.495								
1 Versatile Sy	VV	0.180	0.195								2 Williams Crk	WCX	0.150	0.180								
1 VGS Seismic	VGS	0.240	0.270	0.250	0.250	0.250	0.015	2,500.00	10,000	1	2 Willowstar C	WWM.P	0.260	0.530								
2 Victoria Res	VIT	0.880	0.900	0.930	0.900	0.900	-0.010	33,094.00	36,400	9z	2 Winalta cl A	WTA.A	2.010	2.180	2.150	2.000	2.150	0.150	43,745.00	21,750	10	
2 Victory Res	VR	0.190	0.240								2 Windarra Mnr	WRA	0.150	0.180	0.165	0.165	0.165		1,650.00	10,000	1	
2 Vigil Health	VGL	0.035	0.040								2 Win-Eldrich	WEX	0.990	1.100	1.090	1.000	1.020	0.080	20,313.00	19,500	13z	
2 Viking Gold	VGC	0.065	0.080	0.085	0.050	0.080	0.015	9,385.00	145,500	11	2 Winzen Ptyys	WZI	0.580	0.750								
2 Vior	VIO	0.120	0.125	0.125	0.120	0.125	0.005	1,057.50	8,700	4	1 Wireless2	WIT	0.120	0.135								
2 VIQ Solutns	VQS	0.520	0.540	0.550	0.500	0.540	0.020	254,280.00	490,000	73	2 Wolverine Mn	WLV	0.410	0.450								
2 Virtual Unvs	VRX	0.040	0.085								1 Wood Composi	WCT	0.160	0.170	0.190	0.170	0.170		8,275.00	47,500	8	
2 Visible Gld	VGD	0.190	0.205	0.200	0.190	0.190		5,885.00	30,500	5	2 Woodbridge	WMD.P	0.180	0.350								
2 Visible wt	VGD.WT	0.005	0.030								1 World Outfit	SAF	0.900	0.980								
2 Vision 2000	VNN	0.710	0.770	0.770	0.710	0.710	-0.040	20,556.00	27,200	5z	1 Wrangler W E	WX	11.000	11.650								
2 VisionQuest	VQE	0.100	0.130	0.130	0.130	0.130		390.00	3,000	1	2 WSR Gld Inc	WSR	0.430	0.465	0.430	0.430	0.430	-0.035	7,515.00	17,500	9	
1 Visiphor Cp	VIS	0.060	0.065	0.070	0.060	0.060		10,047.52	153,056	16	2 Wstar Res	WER	0.120	0.170								
2 Vistor Cap	VCL.P	0.070	0.330								2 Wstn Cda Egy	WCE	0.130	0.155	0.135	0.135	0.135	-0.025	152.25	1,150	2z	
2 Vitality	VPI	0.100	0.115					32.0														

TSX VENTURE SECURITIES TRADING

Stock Name	Symbol	Bid	Ask	High	Low	Close	Chg	Value	Volume	Trns	Stock Name	Symbol	Bid	Ask	High	Low	Close	Chg	Value	Volume	Trns	
2 Wstn GeoPwr	WGP	0.390	0.400	0.420	0.395	0.395	-0.010	100,579.36	247,683	45												
2 Wstn Potash	WPX	1.400	1.410	1.440	1.220	1.410	0.160	3,924,697.50	2,913,729	916												
2 Wstn Uranium	WUC	1.750	1.760	1.770	1.690	1.750	0.120	252,646.25	145,025	38												
2 Wstn Warrior	WWR	0.150	0.170																			
1 WstnOne db	WEQ.DB	07.000	15.000																			
1 WstnOne Equi	WEQ.UN	4.850	4.880	4.900	4.800	4.850	-0.050	45,902.50	9,400	12												
2 WstnZagros	WZR	2.430	2.450	2.500	2.410	2.450	-0.050	856,446.25	347,956	38z												
2 WWI Res Ltd	WWI	0.350	0.380																			
2 Wyn Devs Inc	WL	0.045	0.050	0.050	0.045	0.050		1,770.00	39,000	4												
2 Xcel Cons Lt	XCC	1.500	2.000																			
2 Xcite Energy	XEL	1.300	1.500	1.500	1.350	1.500	0.150	15,000.00	11,000	4												
2 Xemplar Egy	XE	1.570	1.600	1.750	1.570	1.600	0.040	160,080.50	95,770	50												
1 Kentel DM	XDM	0.135	0.185																			
2 X-Ore Res	XOR	0.070	0.075	0.070	0.070	0.070		1,400.00	20,000	3												
2 XPEL Techs C	DAP.U	0.870	1.000	1.030	0.870	1.000	-0.050	2,963.28	3,200	6												
2 X-Terra Res	XT	0.255	0.320																			
2 Yale Res Ltd	YLL	0.220	0.230	0.225	0.215	0.225	0.005	12,505.50	55,900	14												
1 Yaletown Cap	YCC.P	0.185	0.400																			
2 Yamiri Gld	YGI	0.135	0.160																			
1 Yan	YAN	0.215	0.220	0.230	0.210	0.220	-0.010	56,015.00	251,000	15												
1 Yangaroo Inc	YOO	0.130	0.140																			
2 Yangtze	SMS	0.240	0.300	0.300	0.240	0.300		21,564.45	77,042	9												
2 Yankee Hat	KHT	0.095	0.120	0.100	0.100	0.100	-0.015	2,000.00	20,000	2												
1 Yoho Res Inc	YO	3.500	3.550	3.550	3.500	3.500	0.050	26,655.80	7,612	7												
2 Yonge Street	YSC.P	0.150	0.200																			
2 York Ridge	YRL.P	0.125	0.300																			
2 Young-Shanno	GYS	0.080	0.100																			
2 YOW Cap Corp	YOW.P	0.120	0.170																			
1 Yukon Zinc C	YZC	0.210	0.215	0.215	0.210	0.215	0.005	444,969.22	2,083,430	39												
2 Zaio Corp	ZAO	1.400	1.500	1.560	1.400	1.400	-0.100	26,096.00	17,600	11												
2 Zapata Egy	ZCO	3.500	3.700																			
2 Zappa Res	ZPA	0.025	0.030	0.025	0.025	0.025		400.00	16,000	1												
2 Zecotek Phot	ZMS	1.010	1.050																			
1 Zedi Inc	ZED	0.800	0.820	0.850	0.750	0.820	0.090	369,004.94	463,839	126												
2 Zena Cap Cp	ZCC	0.760	1.000																			
2 Zenith Indus	ZIN	0.090	0.150																			
2 Zenn Motor C	ZNN	4.660	4.720	4.850	4.600	4.720	0.020	107,850.35	22,805	51z												
2 Zeox Corp	ZOX	1.710	1.750	1.770	1.650	1.740	-0.010	39,942.00	23,800	10												
2 Zinco Mng	ZIM	0.165	0.250																			
2 ZipLocal Inc	ZIP	0.130	0.145																			
2 Zoloto Res	ZR	0.560	0.590	0.590	0.500	0.590	0.090	63,560.00	114,500	16												
2 Zongshen PEM	ZPP	2.860	2.960	2.980	2.860	2.860	-0.020	45,762.00	15,900	13												
2 ZoomMed Inc	ZMD	0.380	0.390																			
2 Ztest Electr	ZTE	0.015	0.020																			
2 ZZZ Cap Corp	ZAP.P	0.270	0.330	0.320	0.300	0.300	-0.020	7,080.00	23,000	3												

P = Capital Pool Company; E = Exempt; z = Odd Lot ; shading denotes 52-week high/low



TRADING SUMMARY

	Traded	New High	New Low	Adv	Dec	Unch	Trans	Value	Volume
Total	30	0	2	3	5	22	92	\$117,635.34	1,103,978

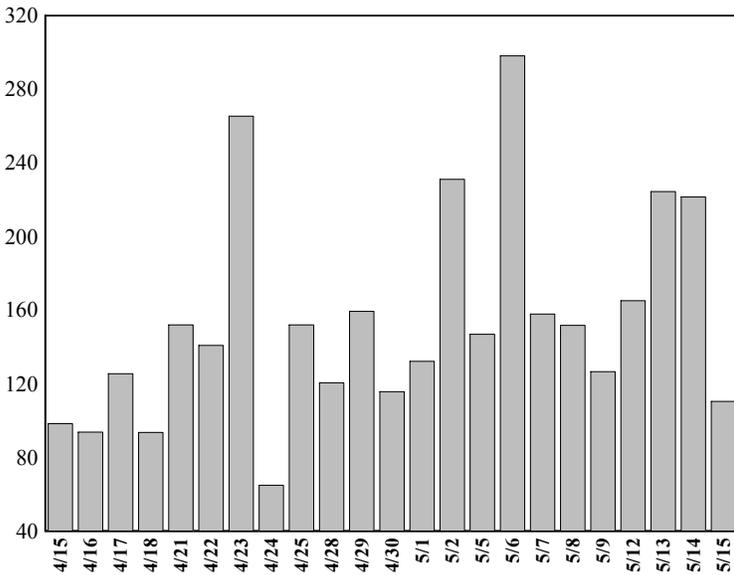
MOST ACTIVE ISSUES BY VOLUME

Security Name	Symbol	Bid	Ask	High	Low	Close	Chg	Volume
Nexient Lear	NXN.H	.020	.040	.040	.030	.035	+.015	314,000
Winfield Res	WWF.H	.135	.140	.135	.135	.135	.000	155,000
Gldn Hat Res	GHA.H	.020	.030	.025	.020	.020	-.010	100,000
Champlain	CPL.H	.035	.050	.035	.035	.035	.000	100,000
Gld Star Res	GXX.H	.320	.325	.330	.310	.320	+.015	82,500
Biomerge Ind	BIL.H	.010	.015	.015	.010	.010	-.005	72,000
Sharpe	SHO.H	.185	.200	.195	.195	.195	-.005	50,494
Sphere Res	SPH.H	.015	.020	.020	.015	.020	.000	46,000
Xgen Vens	XGN.H	.115	.135	.120	.120	.120	.000	43,083
Kadywood Cap	KDC.H	.500	.520	.520	.500	.520	-.030	38,000

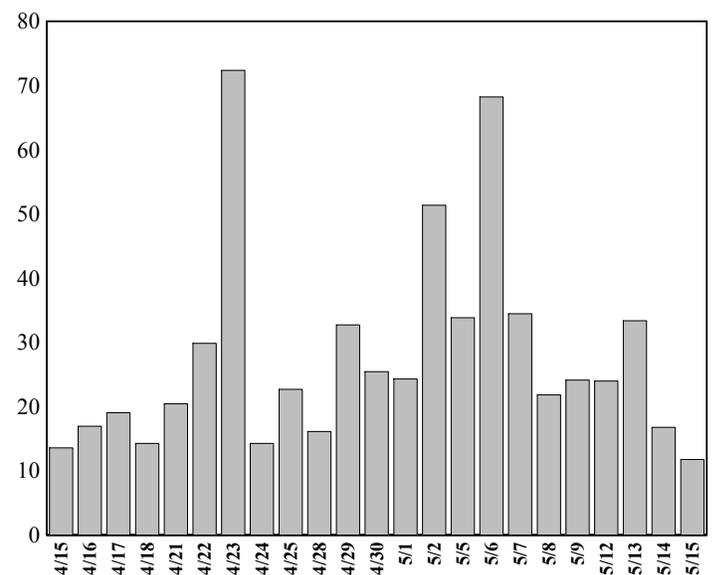
MOST ACTIVE ISSUES BY VALUE

Security Name	Symbol	Bid	Ask	High	Low	Close	Chg	Value
Gld Star Res	GXX.H	.320	.325	.330	.310	.320	+.015	\$26,000.00
Winfield Res	WWF.H	.135	.140	.135	.135	.135	.000	\$20,925.00
Kadywood Cap	KDC.H	.500	.520	.520	.500	.520	-.030	\$19,200.00
Nexient Lear	NXN.H	.020	.040	.040	.030	.035	+.015	\$9,870.00
Sharpe	SHO.H	.185	.200	.195	.195	.195	-.005	\$9,836.45
Xgen Vens	XGN.H	.115	.135	.120	.120	.120	.000	\$5,168.30
Jalna Mnrls	JMA.H	.225	.250	.225	.225	.225	+.020	\$4,612.50
Champlain	CPL.H	.035	.050	.035	.035	.035	.000	\$3,500.00
Xenex Mnrls	XM.H	.125	.210	.210	.210	.210	-.020	\$2,940.00
Royce Res Co	ROY.H	.200	.205	.200	.200	.200	.000	\$2,800.00

NEX DAILY VOLUME (TEN THOUSANDS)



NEX DAILY VALUE (TEN THOUSANDS)



The information on these pages is collected and compiled with care, but neither the accuracy nor the completeness is guaranteed by the TSX Venture Exchange ("TSX"). The TSX Venture Securities Daily Trading Report is issued by TSX with the express condition, to which everyone purchasing or making use thereof assents, that no obligation, responsibility or liability shall be incurred by TSX for any loss or damage whatsoever, whether incidental, special, indirect or consequential, in connection with, caused by or arising from any use of or reliance on this information.

Thursday, May 15, 2008

NEX SECURITIES TRADING

Stock Name	Symbol	Bid	Ask	High	Low	Close	Chg	Value	Volume	Trns	Stock Name	Symbol	Bid	Ask	High	Low	Close	Chg	Value	Volume	Trns
X Achieva Dev	AHE.H	0.060	0.070							0.00	X Infinite Res	INF.H	0.145	0.275							0.00
X Agrotech	AGV.H	0.020	0.150							0.00	X Inflazyme	IZP.H	0.000	0.005							0.00
X Albion Pete	ABP.H	0.150	0.195							0.00	X Intl Allnce	ALL.H	0.080	0.200							0.00
X Alcor Res Lt	ACZ.H	0.065	0.070							0.00	X Int'l LMM	LMM.H	0.340	0.400							0.00
X Alpha Group	ALP.H	0.030	0.095							0.00	X Intl Silver	ISG.H	0.040	0.080							0.00
X Arcland Res	ADR.H	0.165	0.245							0.00	XiSee3D	ICT.H	0.180	0.220	0.200	0.200	0.200	-0.020	2,000.00	10,000	1.00
X Becker Gold	BGD.H	0.160	0.205							0.00	XITI World A	IWI.H	0.280	0.315							0.00
X BHR Buffalo	BHR.H	0.120	0.140							0.00	X Jalna Mnris	JMA.H	0.225	0.250	0.225	0.225	0.225	0.020	4,612.50	20,500	2.00
X Biomerger Ind	BIL.H	0.010	0.015	0.015	0.010	0.010	-0.005	845.00	72,000	7.00	X Kadywood Cap	KDC.H	0.500	0.520	0.520	0.500	0.520	-0.030	19,200.00	38,000	4.00
X Cantrell Cap	CLJ.H	0.450	0.500	0.480	0.480	0.480	-0.020	2,400.00	5,000	1.00	X Kik Polymers	KPI.H	0.045	0.150							0.00
X Cdn Prodigy	PDI.H	0.190	0.000							0.00	X Landmark	LST.H	0.030	0.040							0.00
X Cdn Quantum	CQM.H	0.150	0.180							0.00	X Lomiko Res	LMR.H	0.295	0.360					3.90	13	1.00z
X Challenger D	CDQ.H	0.400	0.450							0.00	X Loubac Top	LTE.H	0.025	0.040							0.00
X Champion Com	CHP.H	0.100	0.000							0.00	X Loyalist Ins	LOY.H	0.085	0.110							0.00
X Champlain	CPL.H	0.035	0.050	0.035	0.035	0.035		3,500.00	100,000	1.00	X Magnate Vens	MGV.H	0.140	0.165							0.00
X Cierra Pac	CIZ.H	0.220	0.370							0.00	X Match Cap	MHC.H	0.200	0.000							0.00
X Citadel Gld	CGM.H	0.105	0.150							0.00	X Maximum Vens	MVI.H	0.120	0.195							0.00
X Cobre Expl	CXV.H	0.055	0.105							0.00	X Mazarin Inc	MAZ.H	0.080	0.090							0.00
X Cons Global	GCS.H	0.125	0.190							0.00	X MCO Cap B	MCO.H	0.230	0.270							0.00
X Cons Wview	CWS.H	0.310	0.450							0.00	X Millstreet	MLI.H	0.090	0.340							0.00
X Coronet Mtls	CRF.H	0.215	0.400							0.00	X Module Res	MLE.H	0.165	0.190							0.00
X Datinvest	DAI.H	0.180	0.240							0.00	X Moneta Res	MOT.H	0.100	0.120							0.00
X Delray Vens	DLY.H	0.250	0.395							0.00	X MP Wstn Prop	MPW.H	0.040	0.050					0.08	4	1.00z
X Devin Egy Cp	DVC.H	1.200	1.610	1.630	1.630	1.630	0.010	898.00	550	2.00z	X Nation Wide	NWR.H	0.175	0.200							0.00
X D-Fense Cap	DFC.H	0.050	0.165							0.00	X New Meridian	NWC.H	0.220	0.250	0.220	0.220	0.220	-0.030	176.60	833	2.00z
X E.G. Cap Inc	EGC.H	0.070	0.100							0.00	X Newfoundland	NGB.H	0.020	0.025	0.025	0.025	0.025	0.005	125.00	5,000	1.00
X Electrohome	ELL.H	0.220	0.300							0.00	X Newstrike Ca	NES.H	1.100	1.160							0.00
X Emergence	ERS.H	0.110	0.190							0.00	X Nexient Lear	NXN.H	0.020	0.040	0.040	0.030	0.035	0.015	9,870.00	314,000	10.00
X Emerick Res	ERC.H	0.325	0.440							0.00	X Option-NFA	OPN.H	0.060	0.100							0.00
X Exchequer	EXQ.H	0.120	0.180							0.00	X Pac GeolInfo	PGO.H	0.110	0.200							0.00
X Fairchild Inv	FIC.H	0.020	0.035							0.00	X Paloma Res	PLO.H	0.245	0.340							0.00
X Fibre-Crown	FBR.H	0.200	0.300	0.200	0.200	0.200	-0.015	154.00	800	2.00z	X Pan Terra	PNT.H	0.180	0.180							0.00
X FMX Vens Inc	FMX.H	0.035	0.055							0.00	X Peninsula	PNU.H	0.375	0.000					0.66	2	1.00z
X Focus Vens	FCV.H	0.265	0.310							0.00	X Prism Res	PRS.H	0.160	0.220							0.00
X Gainey Res	GRD.H	0.150	0.210							0.00	X Quartz Mtn	QZM.H	0.420	0.490					68.00	170	1.00z
X Galleria Opp	GOI.H	0.190	0.265							0.00	X Raystar Cap	RYA.H	0.180	0.240	0.180	0.180	0.180		1,088.96	6,056	3.00
X GFM Res Ltd	GFM.H	0.180	0.270							0.00	X Rose Marie	RSR.H	0.065	0.090							0.00
X Gld Star Res	GXX.H	0.320	0.325	0.330	0.310	0.320	0.015	26,000.00	82,500	14.00	X Royce Res Co	ROY.H	0.200	0.205	0.200	0.200	0.200		2,800.00	14,000	2.00
X Gldfarb A sv	GDF.H	3.000	4.000							0.00	X Sharpe	SHO.H	0.185	0.200	0.195	0.195	0.195	-0.005	9,836.45	50,494	8.00
X Gldn Hat Res	GHA.H	0.020	0.030	0.025	0.020	0.020	-0.010	2,005.00	100,000	2.00	X Silvio Vens	SIV.H	0.470	0.640	0.560	0.560	0.560		667.00	1,220	4.00z
X Global Tree	GTT.H	0.005	0.010							0.00	X Sky Ridge	SYR.H	0.400	0.425					162.64	428	1.00z
X Graniz Monda	GRA.H	0.315	0.600					62.00	200	1.00z	X SMC Vens Inc	SMV.H	0.155	0.205							0.00
X Greenshield	GRX.H	0.285	0.350							0.00	X Specialty H	HAM.UN.	0.020	0.030	0.030	0.030	0.030	0.010	600.00	20,000	1.00
X Gtech Intl	GCH.H	0.230	0.450							0.00	X Sphere Res	SPH.H	0.015	0.020	0.020	0.015	0.020		745.00	46,000	3.00
X GTO Res Inc	GTR.H	0.520	0.600					61.25	125	1.00z	X Starrex Mng	STX.H	0.400	0.790							0.00
X Guildhall Mn	GDM.H	0.680	0.800							0.00	X Sumtra Diver	SDV.H	0.100	0.150							0.00
X Hansa.net	HAN.H	0.075	0.095							0.00	X Tapango Res	TPA.H	0.350	0.385							0.00
X HLD Land LP	HLD.UN.H	0.235	0.295							0.00	X Tapestry Res	TPR.H	0.520	0.600							0.00
X HTI Vens Cp	HTX.H	0.060	0.080							0.00	X The Svr Recy	TSR.H	0.000	0.600							0.00
X IDG Holdings	IDH.H	0.205	0.275							0.00	X Themac Res	MAC.H	0.205	0.280							0.00

T = Inactive; P = Capital Pool Company; E = Exempt; z = Odd Lot ; shading denotes 52-week high/low

Stock Name	Symbol	Bid	Ask	High	Low	Close	Chg	Value	Volume	Trns	Stock Name	Symbol	Bid	Ask	High	Low	Close	Chg	Value	Volume	Trns
XToba Inds	TBG.H	0.100	0.125							0.00											
XTri-River Ve	TVR.H	0.220	0.440							0.00											
XTS Telecom	TOM.H	0.020	0.025							0.00											
XVirtual Chin	CTX.H	0.025	0.000							0.00											
XWavfire.com	WAF.H	0.220	0.260							0.00											
XWinfield Res	WWF.H	0.135	0.140	0.135	0.135	0.135		20,925.00	155,000	10.00											
XXenex Mnrls	XM.H	0.125	0.210	0.210	0.210	0.210	-0.020	2,940.00	14,000	1.00											
XXgen Vens	XGN.H	0.115	0.135	0.120	0.120	0.120		5,168.30	43,083	3.00											
XX-Tal Mnrls	XMT.H	0.415	0.440							0.00											
XYSV Vens Inc	XSV.H	0.000	0.060							0.00											