



U.S. Citizenship and Immigration Services

Reading Vocabulary

for the Naturalization Test

M-715 (01/10)

USCIS Reading Vocabulary Flash Cards for the Naturalization Test

The USCIS Reading Vocabulary Flash Cards will help immigrants study for the English reading portion of the naturalization test. These flash cards contain all the words found in the English reading portion of the naturalization test. The flash cards can be used in the classroom as an instructional tool for citizenship preparation or as a resource for self-study. The content focuses on civics and history topics.

Using a pencil, there is space on the back of each card next to the vocabulary word where students may practice writing the word in English or in their own language. Below the vocabulary word, students may practice writing a sentence with the newly learned vocabulary word.


For additional practice, there are several blank cards at the back of the reading section. Students may practice writing the newly learned vocabulary words into sentences on these blank cards.

Each reading test administered to an applicant will contain no more than three (3) sentences. An applicant must read one (1) out of three (3) sentences correctly to demonstrate an ability to read in English. To help an applicant prepare, these flash cards contain all the words found in the English reading portion of the naturalization test. The content focuses on civics and history topics.

Image Sources for the Reading Vocabulary Flash Cards

Abraham Lincoln—Courtesy of the Library of Congress, LC-USZC4-2777. George Washington—Courtesy of the Library of Congress, LC-USZC4-11107. Congress—Courtesy of the Architect of the Capitol. Father of Our Country—Courtesy of the National Archives, NARA File # 066-G-15D-25. right—Courtesy of the Library of Congress, LC-DIG-ppmsca-04300. Senators—Courtesy of the U.S. Senate Photo Studio, the Senators of the 110th Congress. Columbus Day—Courtesy of the Library of Congress, LC-DIG-pga-02388. Thanksgiving—Courtesy of the Library of Congress, LC-USZC4-4961.

Instructions for folding the cards

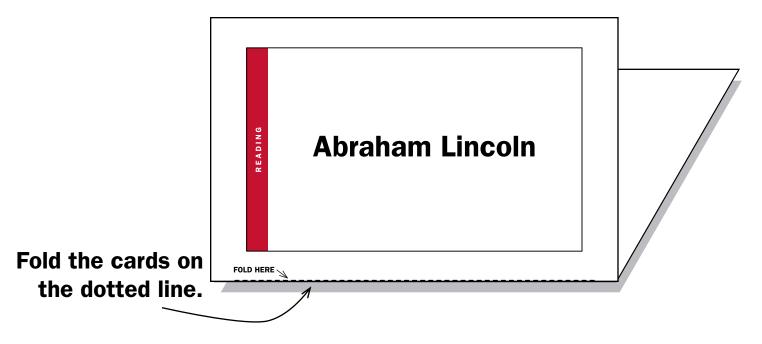


Print the cards on 8 1/2" x 11" paper.

Fold to make flash cards.

Fasten the two sides together with tape, glue or staples.

Use as a study tool. Using a pencil, there is space on the back of each card next to the vocabulary word where students may practice writing the word in English or in their own language. Below the vocabulary word, students may practice writing a sentence with the newly learned vocabulary word.



Reading Vocabulary Summary

READING

PEOPLE Abraham Lincoln George Washington CIVICS American flag Bill of Rights capital citizen city Congress country Father of Our Country government President right Senators state/states White House **PLACES** America United States U.S. **HOLIDAYS** Presidents' Day Memorial Day

Flag Day

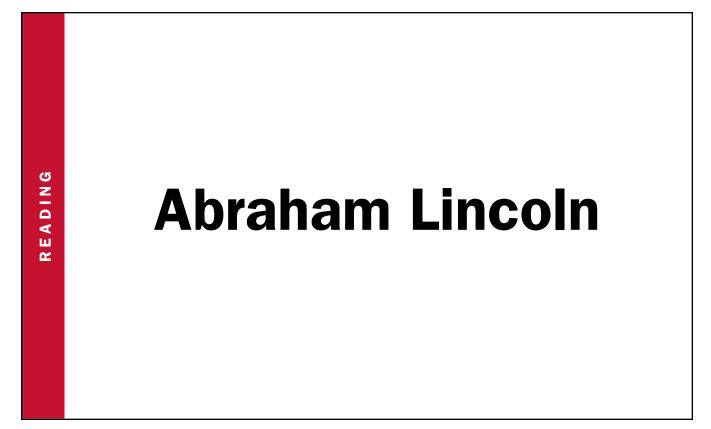
Independence Day Labor Day Columbus Day Thanksgiving **QUESTION WORDS** How What When Where

Who

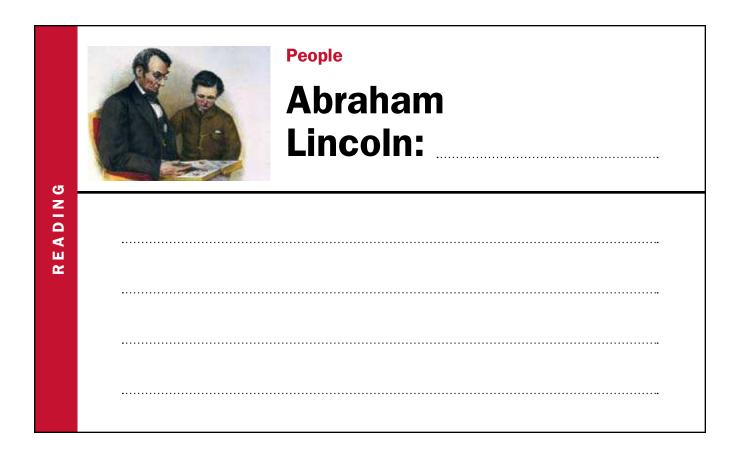
Why

FOLD HERE <

Reading Vocabulary Summary (continued) VERBS ÷ **OTHER (FUNCTION) OTHER (CONTENT)** a colors can for dollar bill come do/does first here EADING elects in largest have/has of many is/are/was/be on most lives/lived R the north meet one to people name we second pay south vote want



FOLD HERE <



George Washington

FOLD HERE \

EADING


R






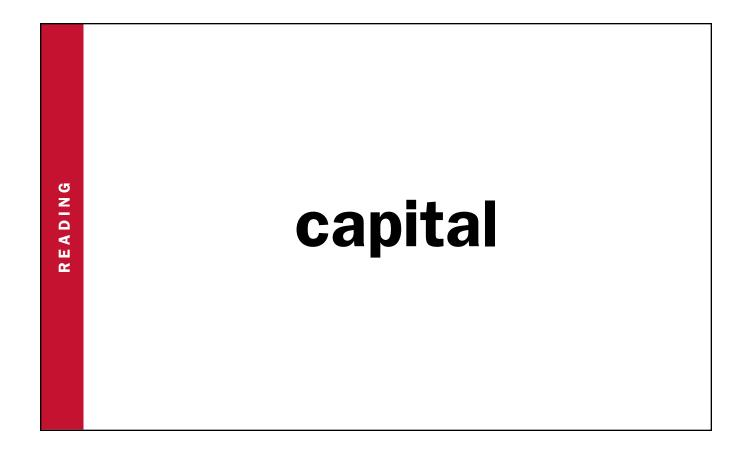
FOLD HERE <





FOLD HERE <





	Civics
G	capital:
READIN	

	Civics
IJ	citizen:
READIN	
	•••••

_ _ _ _ _ _ _ _ _ _ _

-


_ _ _ _ _ _ _ _ _

	Civics
5	city:
READING	
œ	

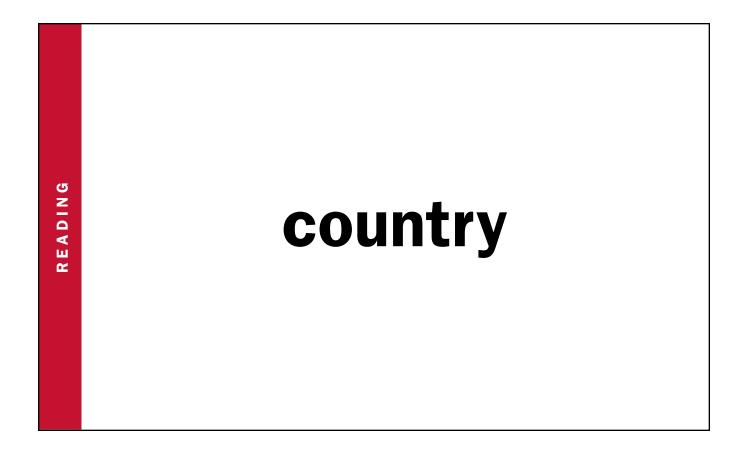
_ _ _ _ _ _ _ _ _ _ _

-

_ _ _ _ _ _ _ _ _



	Civics
G	Congress:
EADIN	
8	

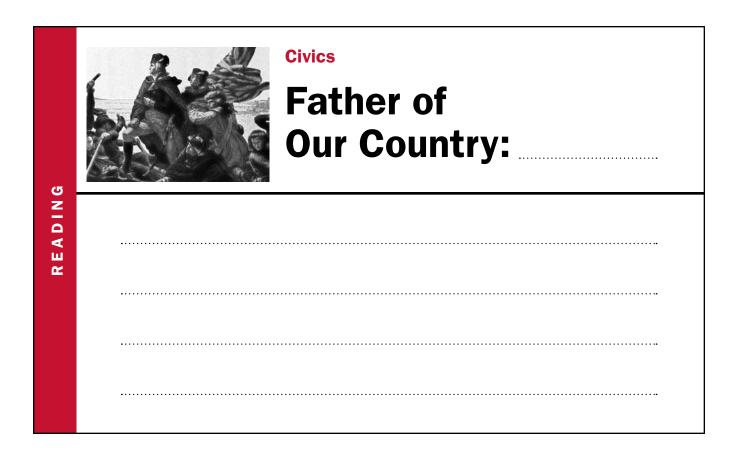



	Civics
45	country:
EADING	
~	
	······

Father of Our Country

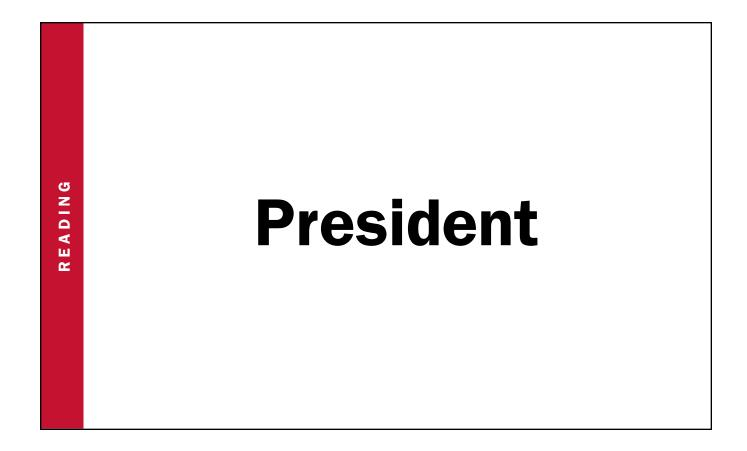
FOLD HERE <

READING





	Civics
	government:
EADING	
~	



	Civics
	President:
EADING	
8	

	Civics
G	right:
E A D I N (
~	

-

_ _ _ _ _ _ _ _ _

READING	Senators

	Civics
G	Senators:
EADIN	
2	
	·····

-


_ _ _ _ _ _ _ _ _



5	Civics state/ states:
EADIN	
æ	



	Civics
J.	White House:
EADIN	
æ	



	Places
G	America:
E A D I N (
~	



FOLD HERE <



READING	U.S.


- - - - - -

- - - -

	Places
	U.S.:
EADING	
R	



FOLD HERE <





J	Holidays Memorial Day:
EADIN	
8	



	Holidays
J	Flag Day:
EADIN	
~	

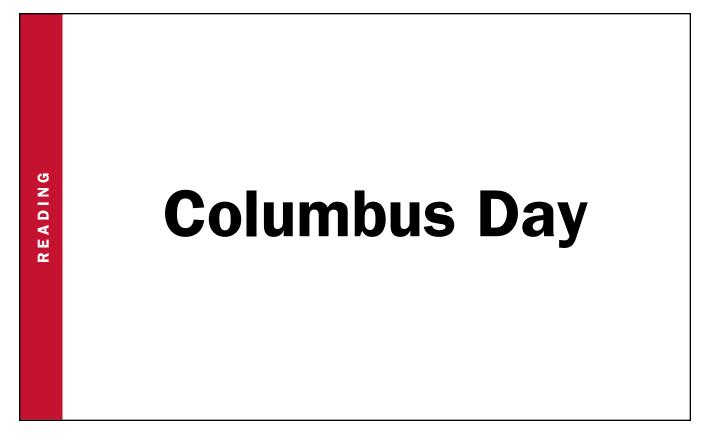


FOLD HERE <

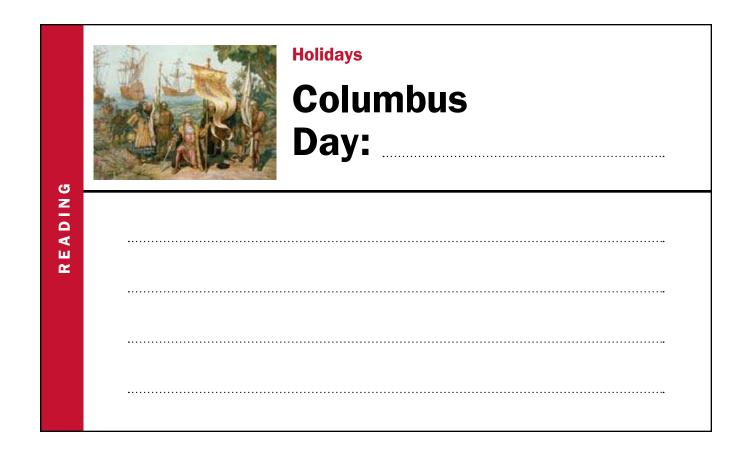




J	Holidays Labor Day:
EADIN	
æ	
	······



FOLD HERE <





	Holidays
G	Thanksgiving:
EADIN	
8	

	Question Words
IJ	How:
EADIN	
R	

_ _ _ _

- - - -

READING	What

	Question Words
IJ	What:
READIN	

READING	When

	Question Words
5	When:
EADIN	
æ	

READING	Where

	Question Words
5	Where:
EADIN	
æ	

_ _ .

- -- -

-

READING	Who

	Question Words
IJ	Who:
R E A D I N (

- -

_ _ _ _

	Question Words
IJ	Why:
R E A D I N (

- -

_ _ _ _

READING	can

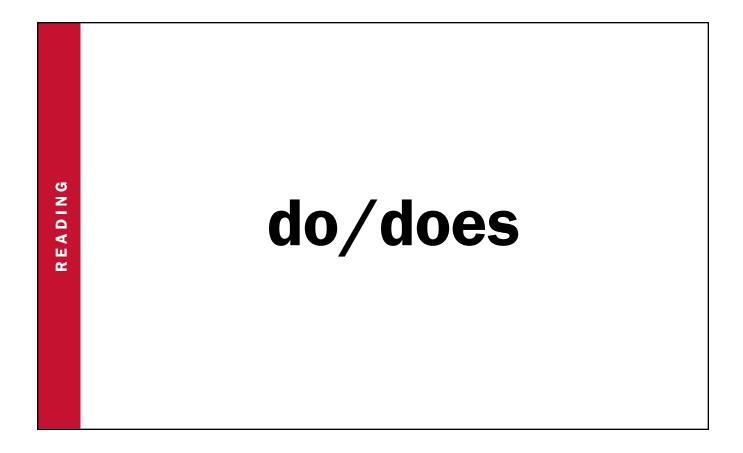
	Verbs
9	can:
EADIN	
R	

- -

READING	come

	Verbs
9	come:
EADIN	
R	

- - - -



	Verbs
5	do/does:
EADING	
R	

_ _ _ _ _ _ _ _ _ _

READING	elects

	Verbs
5	elects:
EADING	
R	
	······

- -

	Verbs
READING	have/has:

- - - -



	Verbs
IJ	is/are/was/be:
EADIN	
R	

READING	lives/lived

	Verbs
READING	lives/lived:

_ _ _ _ _ _ _ _

READING	meet

	Verbs
ß	meet:
EADIN	
R	

- -

READING	name

	Verbs
IJ	name:
EADIN	
R	

READING	pay

	Verbs
5	pay:
EADING	
R	

_ _ _

_ _ _ _ _ _ _ _ _

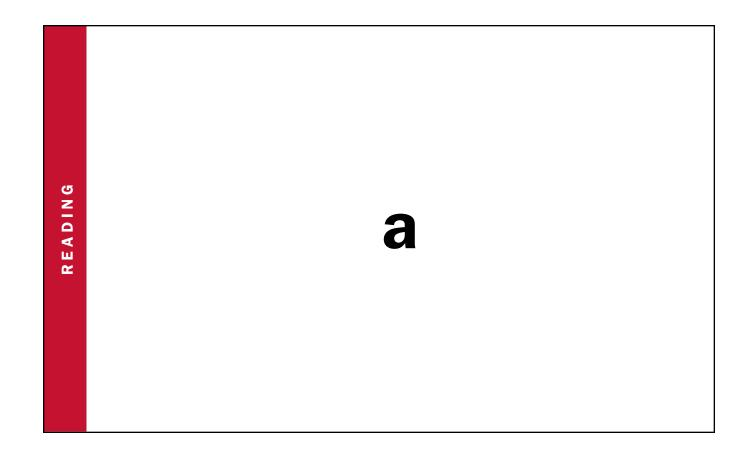
	Verbs
5	vote:
EADING	
R	

- -

READING	want

	Verbs
9	want:
EADING	
R	

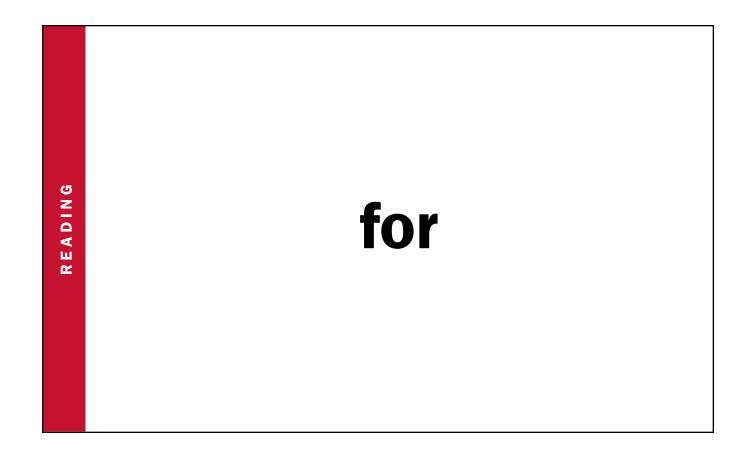
_ _ _



Other (Function)
a:
······

_ _ _ _ _ _ _ _ _ _

_




	Other (Function)
ß	for:
EADIN	
R	

_ _ _ _

_

	Other (Function)
g	here:
EADIN	
æ	

- -- -

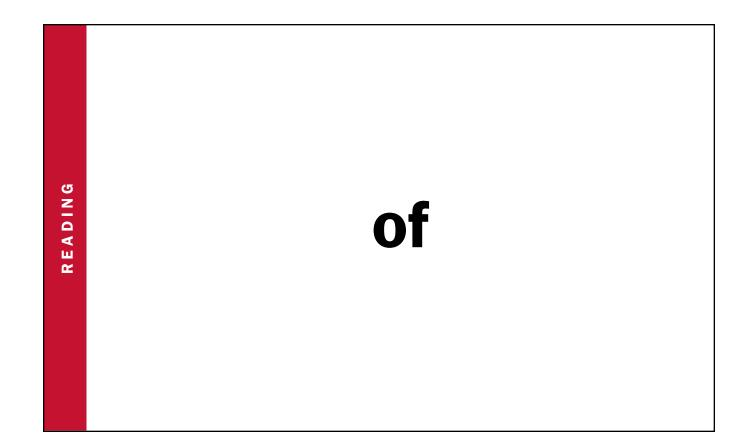


	Other (Function)
5	in:
EADING	
R	

_ _ _ _ _

_

_



	Other (Function)
5	of:
EADING	
R	

_ _

_


READING	n	

	Other (Function)
5	on:
EADING	
R	

READING	the


	Other (Function)
5	the:
EADING	
R	
	······

_ _ _



	Other (Function)
5	to:
EADING	
R	

_ _



	Other (Function)
G	we:
EADING	
R	

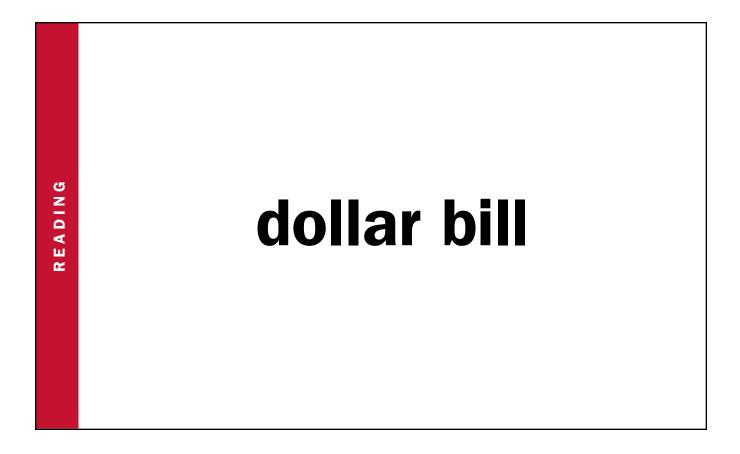
_ _ _ _ _ _ _ _ _ _ _ _ _

_

	Other (Content)
G	colors:
EADING	
R	

- - - - - -

- - - -



	Other (Content)
ß	dollar bill:
EADIN	
~	

first

	Other (Content)
g	first:
EADIN	
R	

_ _ _ _

_ _ _ _ _ _ _ _ _



	Other (Content)
g	largest:
EADIN	
æ	······

READING	many

	Other (Content)
IJ	many:
EADIN	
2	

READING	most

	Other (Content)
J.	most:
EADIN	
æ	

-

READING	north

	Other (Content)
G	north:
EADING	
æ	

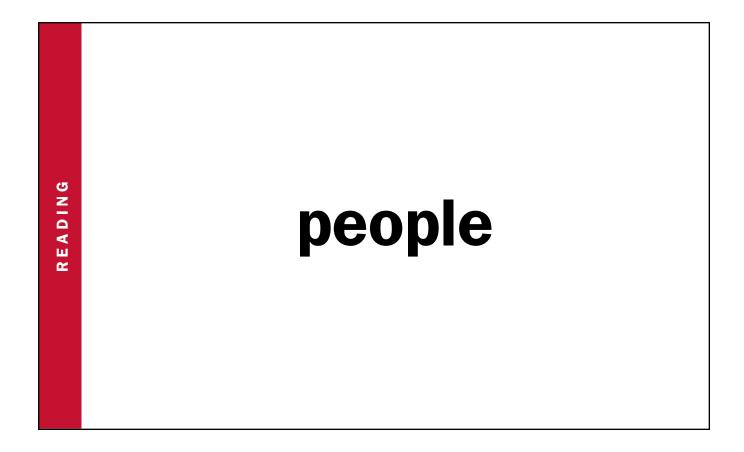
_ _ _ _ _ _ _

-

.

	Other (Content)
g	1 one:
ADIN	
RE	

- - - -



	Other (Content)
G	people:
EADIN	
8	

READING	second

	Other (Content)
5	second:
EADIN	
æ	

READING	south

	Other (Content)
G	south south:
A D I N	
RE	

- - - - - -

- - - -

	Practice Card
۵	
ADIN	
RE	
	•••••••••••••••••••••••••••••••••••••••

	Practice Card
G	
ADIN	
RE	

-

	Practice Card
۵	
ADIN	
RE	
	•••••••••••••••••••••••••••••••••••••••

	Practice Card
G	
ADIN	
RE	

-