

Orientation Safety Test

Name:	
RM ID or [Driver #:
Date:	
Recruiter:	
Score:	

Section 1- Answer each question

- 1. I can be terminated for submitting false logs.
 - 🗌 True 🗌 False
- I may be terminated or required to complete training for hours of service violations.
 True False
- 3. I am required to correct false logs.

🗌 True 🗌	False
----------	-------

- 4. I am not required to submit fuel receipts, toll receipts or roadside inspection reports.
- 5. A working log should have how many signatures.

a.	1
b.	2
c.	3

- 6. I do not need to send in proof of repair of any defects from a roadside inspection.
- 7. I can have my inspections done at any station I choose.

True	False

- 8. The condition of my straps does not matter as long as I have enough for the weight of the load.
 True False
- 9. I must average 8 miles under the posted speed limit on my logs.

🗌 True 🔲 False

- 10. If I do not know a pro number I should log the shipper and the.....
 - a. 🗌 commodity.
 - b. 🗌 consignee.
 - c. destination.
 - d. 🗌 nothing else, the shipper is enough.
- 11. If I get a roadside inspection, I should send the report to the Safety Department.
 - a. Sometime during the next month
 - b. 🗌 immediately
 - c. When I have a few that I can send together

12.	CSA points	remain on my	record for	<u> </u>	24	36 months.
-----	------------	--------------	------------	----------	----	------------

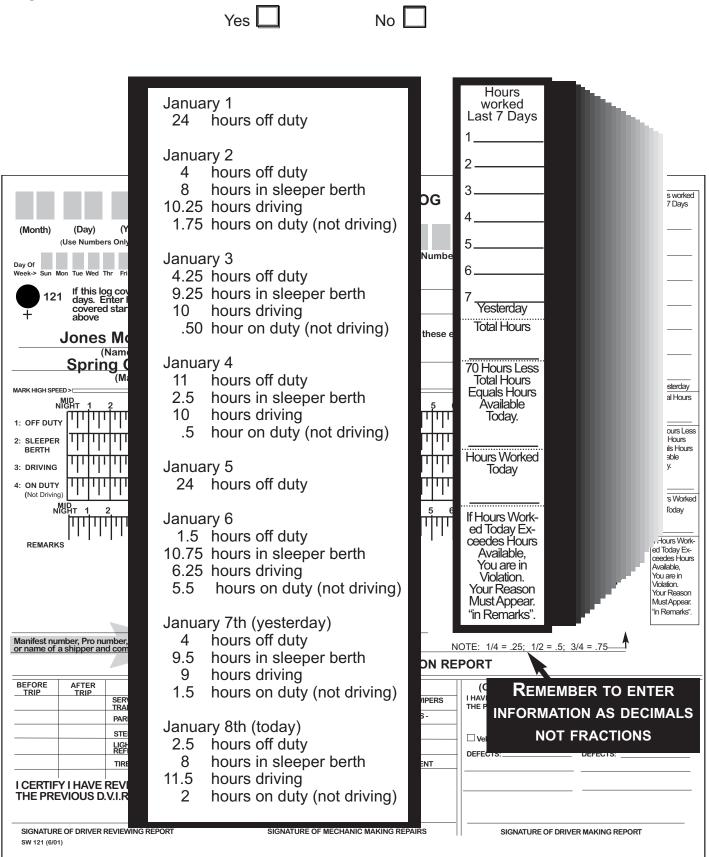
- 13. What is one of the main reasons for being chosen for a roadside inspection?
 - a. 🗌 visual defects
 - b. 🗌 the color of your truck
 - c. the type of load hauled

- 14. I can show multiple off duty days in the sleep berth.
 - True False
- 15. I should stop and inspect my cargo.
 - a. frequently.
 - b. just prior to delivery
 - c. before starting out, within the first 50 miles of the trip and every 3 hours of 150 miles or at each change of duty status whichever comes first.
 - d. cargo securement is mainly the responsibility of the shipper, so cargo inspection Is not really necessary when on the road.
- 16.The aggregate working load limit of any securement system used to secure cargo against movement must be:
 - a. 🗌 at least one half times the weight of the cargo
 - b. equal or greater than 2,500 lbs.
 - c.
 I lower than the gross vehicle weight rating of the trailer
 - d. 🗌 none of the above
- 17. Which of the following is not required to be on a log sheet?
 - a. 🗌 total miles driving today
 - b. 🗌 name of the carrier
 - c. CDL license number
 - d. 🗌 date
 - e. 🗌 signature
- 18. Everything I write on the log must be true and correct.
 - 🗌 True 🔲 False
- 19. I can extend the 14 hour on duty time for a lunch break or nap.

False

- 20. Inspecting or servicing my truck, including fueling or repairing count as which of the following?
 - a. 🗌 on duty
 - b. 🗌 off duty
 - c. D part of your driving time
 - d. 🗌 none of the above
- 21. Is it permissible for others to make entries in my log book to help keep your log book current?
- 22. Which of the following items is not required to be checked on your driver vehicle inspection report?
 - a. 📃 tires
 - b. 📃 horn
 - c. 🗌 windshield wipers
 - d. 🗌 radiator

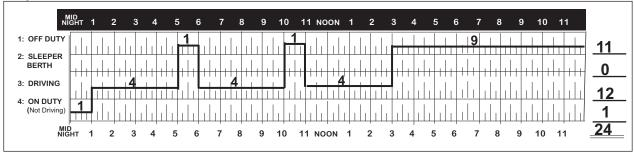
For this log "today" is January 8th. Using the information provided fill in the recap portion of the log. Is the driver in violation of the 70 hour rule?

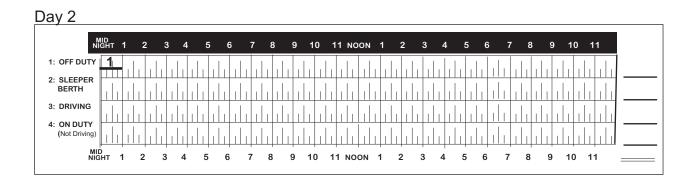


What hours of service violations did you find?



Day 1

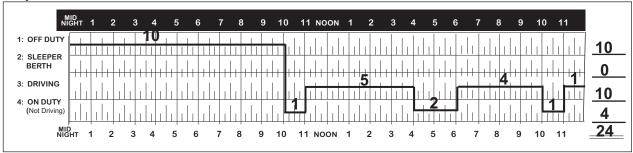


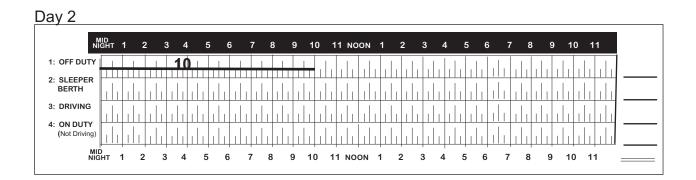


What hours of service violations did you find?



Day 1





What hours of service violations did you find?



Day 1

