

# Application for a Replacement Biometric Residence Permit (BRP)

In accordance with paragraph 34 of the Immigration Rules, this form is specified for applications made on or after the 6 April 2015.

You also need the separate guidance notes for this form. Please read them before making your application. If you do not already have this item, you can download it from our website at <u>www.gov.uk/replace-brp</u>

Use this form:

- if your BRP has been lost, stolen or damaged;
- if your BRP has expired after receiving indefinite leave to remain;
- if you are a refugee (recognised under the 1951 Convention) and your ISD has been lost, stolen, damaged, expired; or you want to replace your ISD with a BRP;
- if you have been granted humanitarian protection and your ISD has been lost, stolen, damaged, expired; or you want to replace your ISD with a BRP.

Our application forms change periodically. If you obtain this form some time before applying, please check that it is still the version which must be used when you are ready to apply.

Applications on this form may be made by post or in person at one of our Premium Services Centres. To apply in person, you must make an appointment.

The address to which you must send this application form is:

Home Office Form BRP(RC) PO Box 502 Durham DH99 1WG Replacement Biometric Residence Permit (BRP RC)

version 04/2015

This form is to be used for applications made on or after 6 April 2015

# Replacement Biometric Residence Permit (BRP RC) Application -Payment Guidance Notes

# The applicable fee

For an application made on this form for a replacement Biometric Residence Permit (BRP RC) there is a fee of £45 for applications made by post.

You may be able to make an application in person at a Premium Service Centre for a same day consideration of your application. There is an additional fee for this service and all fees will be taken when you book an appointment. You can only make or *The premium* person payments by using one of o service cost is credit or debit cards (see below). Fc£445. If you details and to book an appointment intend to use www.gov.uk/ukvi-premium-service-this route, then DO NOT buy a

postal order

### **Biometric enrolment fee**

As part of your application you are required to enrol your biometric information. You will be charged an additional handling fee for this service (unless you qualify for an exemption or submit your application at a premium service centre), payable to Post Office Ltd. You must pay the fee by cash or debit card when you attend Post Office Ltd to enrol your biometrics. Each dependant included on your application must also pay this fee when they enrol their biometric information. Do not send the biometric enrolment fee with your application fee.

Applicants on some immigration routes are exempt from paying an enrolment fee at the Post Office Ltd. If you are in one of these categories you will be informed of this when we send you a biometric notification letter.

Your application may be rejected as invalid if you do not enrol your biometrics when requested.

### How you can pay

You can pay by any of the following methods:

- Cheque/Bankers Draft.
- Postal Order.

Credit card<sup>1</sup> - Mastercard, Vise Postal orders are Electron) or American Express the quickest and

most reliable form

of payment. We

• Debit card - Delta, Maestro\* (i

will only accept Maestro - We can accept any applications that if you are applying in person at a will be paid for Service Centre but only Maestro using postal in the UK if you are applying by p orders. You can purchase these at Please note that your application most post offices. you do not pay the specified fee You must pay pay by any method other than th cash only, and above. You will be required to m there is a small application, and any delay in doilcharge affect your appeal rights if your a subsequently refused.

# Cheques and postal orders

You must make the cheque or postal order payable to 'Home Office' and cross the cheque or postal order A/C Payee only. Please write the full name and date of birth of the applicant on the back of the cheque and/or each postal order and keep the postal order receipt(s). Please make sure that the date and the amount (words and figures) are correct and that the cheque is signed properly. Attach your cheque or postal order(s) to the front of the application form.

### Completing the payment details page

To ensure that your payment is processed without any delay, please follow this guidance when completing Section 1 of this form (Payment Details).

<sup>1</sup> Please note that when making large or multiple payments using your credit card, the anti-fraud measures that banks operate sometimes stop the full payment being taken. This is can happen for a number of reasons. To prevent this you may inform your bank of your intention to make large or multiple payments in advance so that your bank allows the full payment to be taken when you submit your application.

Please be aware that not all banks offer this service.

**A1** Tick the appropriate box stating the reason for your application. Failure to tick one of the above categories will will cause a delay in processing your application.

**A2-A3** If the address for correspondence is different from your home address in the UK, please give that address at **A2**. If a solicitor or other authorised immigration adviser is submitting the application, it should be their address at **A2** and their name at **A3**. These details will also be used to acknowledge receipt of the application.

**A4** Applicant's full name, as given in his or her passport or travel document.

A5 Applicant's date of birth

## Method of payment

**A6** Tick one of the boxes to show which method of payment you are using

**A7 - A9** If paying by cheque or bankers draft enter the bank account number, sort code and cheque number

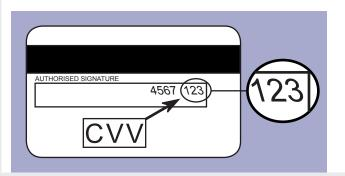
# Paying by credit / debit card

**A10** The name as displayed on the credit/debit card

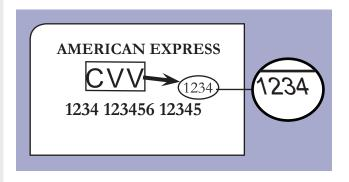
**A11** Card number - this is the long number across the centre of the card

A12-A14 Enter the details where available on the card

**A15** The Card Verification Value (CVV) is a 3-digit security code found on the back of the card on the signature strip - it consists of the last 3 digits. For Amex the security code consists of 4-digits and is found on the front of the card.



If you do not provide the CVV number, we cannot take your payment and your application will be rejected as invalid.



**A16** For card payments circle the amount you are required to pay

**A17-A18** Cardholder's signature - the person named on the credit/debit card must sign and date these sections.

## **Consideration process**

- If the payment submitted does not cover the full cost of your application, it will be an invalid application and the form, together with any documentation submitted, will be returned to you.
- The fee charged is for the processing and consideration of the application. This fee will be payable once the application form is received by the Home Office or its payment processing agent, regardless of the outcome of the application.
- We cannot begin the consideration process until the payment has cleared. We allow 5 working days for payments made by cheque to clear, credit/debit cards and postal orders will clear immediately.
- When you have your biometric information taken you will be charged an additional handling fee payable to Post Office Ltd. Payment to Post Office Ltd can be made by cash or debit card.

# Section 1 - Payment Details BRP (RC)

Please complete this section in block capitals and black ink.

### A. Application Details

Applicants should refer to the Payment Guidance Notes which accompany this application form.

**A1.** Please indicate the <u>last</u> category in which you applied for leave to remain in the UK. Select Travel Documents if you <u>last</u> applied for a convention travel document, a stateless person's document or a certificate of travel. Please tick a box.

	npora ₋imite Re	-	eave			(Ind	Settle lefini o Re	te Le	eave		A	sylu	m		Ho	-	Offic cum	e Tra ient	vel				NHC	CR ment			
	Fa	ailur	e to	ticl	k on	e of	f the	ab	ove	cate	egoi	ries	will	cau	lse	a de	elay	in p	oroc	essi	ing	you	r ap	plica	atio	n.	
A2	2. Co	onta	ct A	ddre	ess	in tl	he U	K fo	or co	orre	spo	nde	nce														_
0	F	F	I	С	E		F	0	R		G	L	0	В	Α	L		E	N	G	Α	G	E	M	E	Ν	T
U	N	I	V	E	R	S	T	Т	Y		H	0	U	S	Ε,		TH	IE ι	JNI	VE	RS	ITY	0	FΜ	/AF	RWI	CK
Po	stco	ode		С	V	4			8	U	W						C	OVE	ENT	[R]	Υ.						
A3	8. Co	onta	ct N	ame	in i	the	UK	if di	ffere	ent f	rom	n tha	at of	f the	e ap	plic	ant										
M	Α	R	I	A	N	N	E		D	Α	V		E	S													
A	l. Ap	plic	ant'	s Fı	III N																						
								<			_															e wr	
																								<b>_</b>		ull n ppea	ame ars
A	5. Ap	plic	ant'	s da	ate c	of bi	irth						D	D		М	Μ	]	Y	Y	Y	Y		in y	you	r	
Ae	6. Ple	ease	sel	ect	the	met	thod	l of	pay	men	t fro	om 1	the l	list	belo	w:		1					1	pas	ssp	ort	
	nited ome		· ·							ole t	0	R				•		anke ice')									
Vi	sa/N	last	erca	ard//	٩me	ex -	go t	to q	uest	tion	A1(	)	$\searrow$	K	Del	ta /	Ma	estro	o - g	go to	o qu	iesti	ion /	A10			
<b>A</b> 7	. Ac	cou	nt n	uml	ber				A8.	Sor	t co	de		'	$\overline{\ }$	A9.	Ch	eque	e nu	mbe	er						
																$\searrow$								1.0.6			
<b>A</b> 1	0. P	leas	se do	ebit	the	foll	owi	ng a	icco	unt	: Na	me	on	carc	1								1		e on cep	ny t po	stal
																								ord	ders	, s as	they
<b>A</b> 1	1. C	ard	nun	nbei	r (th	e lo	ngr	านท	ber	acro	oss	the	cen	itre	of tl	he c	ard	)							e th ick	e est a	nd
																					$\square$					relia	
A1	2. V	alid	fror	n		A1	3. E	xpir	y da	ate		A1	4. Is	sue	e nu	mbe	ər			A15	5. C\	/V s	ecu	l n	eans yme	s of	
		]						]					(wh					]	(3 d	ligit	nur	nbe	r or		u C		
		1											ava	ilab	le)				4 di	<u> </u>	num	ber	for	-		ase	
							o / F												Am	ex)						l ora st po	
	6. A				•			- st	and	ard															ice	-	
A1	7. C	ard	nold	ier's	sig	Inat	ure						A 4 0		nte F	יי - רו		VVV	v								
													A18	ם. Da	ate L	ווענ	VI IVI/	<b>YYY</b> ]	T		ĺ		1				

BRP(RC) Application Form (Version 04/2015) - Page 4

# Section 2 - Applicant's Details

Help on the questions is given at the end of this application form. Failure to complete this section may lead to a delay in the consideration of your application.

### B. Personal Details

### Photographs

It is mandatory to provide the photographs specified below, and for each photograph to comply with the mandatory format requirements specified in the separate photograph guidance.

You must provide two recent identical photographs of yourself with your full name on the back of each one. Please place the photographs in a small sealed envelope, and attach it across this space with a staple or paper clip at the right-hand side of the page.

Please make sure that the staple or paper clip does not damage or mark the photographs. All photographs must be as specified in the photo guidance.

Please note that this application will be invalid if you do not provide the photographs or if they do not comply with the specified mandatory format requirements.

B1.	Title	ə - pl	ease	e sel	ect f	from	the	foll	owin	ıg lis	st:										
	Mr			Mrs		1	Niss			Ms			Oth	ner (	plea	se st	ate)				
B2.	Firs	t nar	me(s	s) as	stat	ed i	n yo	ur p	ass	oort	or tr	avel	doc	ume	ent:						
B3.	Las	t nar	ne(s	) or	fam	ily n	ame	(s) a	is st	ated	in y	our	pass	spor	tor	trav	el do	cun	nent	:	 

B4. If you are known, or have ever been known, by any other name(s) than those given above, please give details below and send the evidence showing the name change:

Name known by	Nationality at the time of using this name	Dates from and to	Evidence sent

### Please photocopy this page if more space is needed.

B5. Date of birth:	D D	N	1 M	YY	Y	Y					
B6. Gender:	Male		Female								
B7. Nationality:											
B8. Village, town	or city of b	rth: ←		se ensu passpol		this	matc	hes		 	

	se are
	se are
Reference number 1:	erence nbers found
Reference number 2.	letters form
	Home ice. Do not
	ert your visa ails here.    I
you	cannot fin
	r reference nbers,
	ase leave section
B13. Biometric Residence Permit Number (if known):	
you do not have a record of	of it.
B14. Home address in the UK:	
Enter your current UK address	
Postcode:	
If you have lived at the address above for less than five years please provide your pr address details and the dates you lived there.	evious
Previous address 1:	
Postcode:	
From D D M M Y Y Y To D D M M Y Y	YY
B16. Telephone numbers: Preferred contact (1	ick)
Home:	
Work:         0         2         4         7         6         5         2         3         7         0         6         III	
Mobile:	

B17. Your email address if you have one. We may use your email address to communicate with you about the status of your application. Please write your email address clearly in block capitals and note that we c<del>an</del> only send updates to the email address you provide

### B18. Please re-enter your email address in block capitals in the box below

### B19. Correspondence address (if different from above):

OF	<b>FIC</b>	E	FO	<mark>R C</mark>		BAL	EN	GA	GE		<b>Ι</b> Τ, Ι	JNI	<b>VER</b>	SIT	<mark>Y H</mark>	<mark>OU</mark>	<mark>S</mark> E,				
TH	E U	NIV	ERS	SITY	OF	WA	<mark>\R</mark> V	<mark>/IC</mark> ł	<mark>(, (</mark>	<mark>COV</mark>	ΈΝ <sup>-</sup>	<mark>[RY</mark>									
												Po	stco	de:	C	V	4		8	U	W

# Section 3 - Reason for Application C. Reason for Application

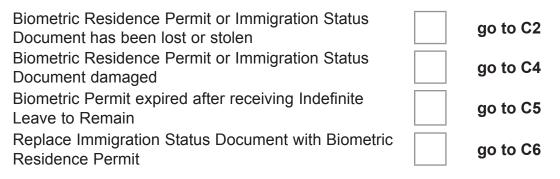
We can accept a BRP(RC) application without a passport or travel document in the following circumstances:

• the BRP(RC) application is made for a straight like-for-like replacement of a lost / stolen BRP or ISD (there are no change of personal details etc),

and;

- The initial BRP or ISD was issued less than two years ago
- In all other circumstances your current passport or travel document and Biometric Residence Permit (BRP) must be provided, unless it is not available for one of the reasons specified on the application form

# C1. Please tick one or more of the boxes below to tell us why you are applying for a replacement Biometric Residence Permit.



### C2. Biometric Residence Permit or Immigration Status Document Has Been Lost or Stolen

When was your Biometric Residence Permit or Immigration Status Document lost or stolen?

Have you reported the loss or theft of your BRP/ISD to us? See Note 1
Yes No
Note 1. The holder of a BRP/ISD must notify the Secretary of State as soon as reasonably practicable if they know or suspect that the document has been lost or stolen. Before reporting the lost or stolen BRP/ISD to the Home Office, you <u>must</u> report the loss or theft to the police and obtain a police reference number and/or report. You <u>must</u> then report the loss or theft of your BRP to the Home Office by e-mailing: <u>BRPLost@homeoffice.gsi.gov.uk</u> so it can be cancelled.
You <u>must</u> provide your full name, date of birth, nationality and BRP/ISD reference number along with precise details of the loss or theft including; the police station it was reported at, when and where the crime or loss occurred, any crime reference numbers provided by the police and a copy of the report if one was provided Once your biometric residence permit has been cancelled, you will not be able to use it again.

C3. Have you reported the loss or theft to the police? See Note 1. If so, please provide the details requested below

	Date	e los	s or	thef	rep	ortec	to t	he p	olice
Yes No	D	D	Μ	Μ	Y	Y	Y	Y	

Details of police station reported to

In the space below, please explain how your Biometric Residence Permit or Immigration Status Document was lost or stolen, including the place and country in which this happened. Continue on a separate sheet if you need more space and enclose it with your application. h



### C4. Biometric Residence Permit or Immigration Status Document damaged

In the space below, please explain how your Biometric Residence Permit or Immigration Status Document came to be damaged. See Note 2. Continue on a separate sheet if you need more space and enclose it with your application

Note 2 If your Biometric Residence Permit has been damaged as a result of someone tampering with it, you must report this to the police and provide us with a police reference number and report (if one was issued).

### C5. If You Have Indefinite Leave To Remain when was it granted?

D D M M Y Y Y Y
-----------------

### C6. Replace Immigration Status Document with Biometric Residence Permit

If you currently hold a valid, undamaged, Immigration Status Document but wish to replace it with a Biometric Residence Permit you are required to enrol your biometric information. You are also required to return your previously issued Immigration Status Document (unless it has been reported lost or stolen) and provide photographs as specified in section 2.

### BRP(RC) Application Form (Version 04/2015) - Page 9

# Section 4 - Biometric Residence Permit

# **D. Biometric Residence Permit**

It is mandatory to complete this section as required. Please note that this application will be invalid if you do not.

D1. Have you used any name(s) other than the one given at A4 in section 1 of this application form in previous UK immigration applications made in the UK or abroad?

Yes

qo to D2

qo to D3

D2. Please give the details specified below. The name in each case should be that in which the application was made. If you need more space, continue on a separate sheet and enclose it with this application form.

Т	he name in which you made the application	Date of application	Country in which application was made	British diplomatic post if application made abroad

D3. Have you had your fingerprints taken as part of a previous UK immigration application made in the UK or abroad?

Yes

go to D4

No

No

go to D5

D4. Please give the details specified below in each case. If you need more space, continue on a separate sheet and enclose it with this application form.

The name in which you made the application	Date of application	Country in wh application w made		British diplomatic post if application made abroad
Marianne Davies	July 2011	China	$\backslash$	VFS Beijing

D5. Which age group do you belong to (at the date of submitting your application)?

Under 6 years	go to question D6 (see note 3)	for each time
6-15 years	go to question D6 (see note 3)	you have
16 and over	<b>go to section 5</b>	fingerprints.

Note 3 Under the biometric registration regulations, any child under the age of 16 who is required to apply for a biometric immigration document must have their fingerprints and/or a photograph taken in the presence of a responsible adult who is their parent or guardian, or another person who for the time being takes responsibility for them, and who is named below in D6 to D11. The responsible adult accompanying any child under the age of 16 must provide an acceptable form of identification, such as a passport or driving licence. If that person is not the parent or guardian, they must have a letter confirming that they are a responsible adult who has a close connection to the child and has been authorised to accompany him or her.

### D6. What is the name of the person accompanying you to have your biometric details taken?

				ct fro	om tł	ne																
	N	1r			Μ	rs		]	Μ	iss			Ν	/Is			[	Dr		]		
Title - please select from the following list;     Mr      First name(s) or given name(s)   Image: Signal and Signal an																						
Las	t nan	ne(s)	or fa	amily	, nar	nes(	s)	<u> </u>														<u> </u>
																				<b>S</b>		
D7.	Thei	r da	te of	birt	h											Ç	e					
					Y	Y	Y	Y					×	Ó	S							
D8.	Rela	ition	ship	to y	ou						0	P										
D9.	ls th	is po	erso	n yo	ur p	arer	nt or	lega	GI	<b>i</b> rdi	ian?	<u>' </u>										
						g	2	Sic	tion	5	١	١o		ç	jo to	que	estio	n D1	0			
				<b>(</b>	C																	
D10	). Ex	oloin	wh	y yố	ur pa	aren	t or	lega	l gu	ardi	an v	/ill n	ot b	e ac	com	pany	ying	you				
		•																				

# Section 5 - Personal History

Complete this section

# E. Personal History (criminal convictions, war crimes, etc.)

It is mandatory to complete section E. If it is not complete the application will be invalid and will be returned to you. This section asks you about any criminal convictions you have, any civil judgements or civil penalties made against you and details of any involvement you may have had in war crimes, genocide, crimes against humanity or terrorism. If you fail to answer all of these questions as fully and accurately as possible, your application may be refused. It is an offence under Section 26(1)(c) of the Immigration Act 1971 to make a statement or representation which is known to be false or is not believed to be true. Information given will be checked with other agencies.

E1. Have you been convicted of any criminal offence in the UK or any other country?

Yes	- go to question E2	No	- go to question E
res	- go to question Ez	INO	- go to question

E2. Please give details below for each criminal conviction, starting with the most recent one. If you have received more than two convictions, please photocopy this page and enclose it with this form.

### **Criminal conviction 1**

### Country where convicted:

### Nature of the offence:

Sentence give	en:			

Μ

If you were sentenced to a period of imprisonment, what was the

Μ

D

length of the prison sentence imposed (in months)?

Y

Y

Y

Y

months

### Criminal conviction 2

Country where convicted:

### Nature of the offence:

Sentence given:				
Date sentenced	D D M M	Y Y Y Y		
If you were sentenced to a length of the prison sentence	period of imprisonment, what e imposed (in months)?	was the		months
E3. Do you have any civil j	udgments against you or	Yes	go to E4	
any civil penalty under the	UK Immigration Acts?	No	go to E5	

E4. Give details for each civil judgment or any civil penalty under the UK Immigration Acts, starting with the most recent one. If you have received more than two civil judgments and/or civil penalties under the UK Immigration Acts, please photocopy this page and enclose it with this form.

Details of judgment or civil penalty 1:

Date of judgment or civil penalty:	D D	MM	YYYYY	
Sountry where Judgment made:				
Country where judgment made:				
	:			
	:			
Country where judgment made: Details of judgment or civil penalty 2 Date of judgment or civil penalty:	D D	MM	ΥΥΥΥΥ	

For help in answering these questions, please see the definitions at the end of this section.

E5. Have you ever been charged or indicted in any country with a criminal offence for which you have not yet been tried in court?	Yes	No
E6. In times of either peace or war have you ever been involved, or suspected of involvement, in war crimes, crimes against humanity or genocide?	Yes	No

E7. Have you ever been involved in, supported or encouraged terrorist activities in any country?	Yes	No
E8. Have you ever been a member of, or given support to, an organisation which has been concerned in terrorism?	Yes	No
E9. Have you ever, by any means or medium, expressed views that justify or glorify terrorist violence or that may encourage others to terrorist acts or other serious criminal acts?	Yes	No

E10. If question E5, E6, E7, E8, E9 above has been answered "yes" please give further details in the space provided below. If more space is needed continue on a separate sheet and enclose it with this form.

# Section 6 - Documents

## F. Documents

You must provide the documents specified below which are relevant to your application. If you do not, we reserve the right to decide your application on the basis of the information and documents provided. Tick the relevant boxes to show the documents you are providing. They must be original.

<u>Please note</u> that, in some cases, we may have to ask for other documents in addition to those specified in this form.

Two recent identical passport-size photographs of yourself with your full name written on the back of each photograph. Please see the separate photograph guidance on the approved format.

Your current passport or other document. If you last entered the UK on a previous passport or other document, please also provide this document if you have it.

Unless we can accept your BRP(RC) application without a passport as per the details in section 3 - Reason(s) for Application.

Your police registration certificate if you have been asked to register with the police.

Your Biometric Residence Permit or Immigration Status Document unless it has been reported lost or stolen.

# If your Biometric Residence Permit or Immigration Status Document has been lost or stolen, you must provide the following documents:

A police report for the theft or loss if one was issued. If there is no police report, you will need to provide the police reference number for the reported theft or loss.

Any Home Office letter(s) notifying you that you have permission to stay in the UK for a limited period.

### Proof of your identity by supplying any number of the documents identified below which confirm your name and address. Please indicate the items you are sending by ticking the boxes below:

HOW:				
	UK driving licence	your address.	-	a student status letter to demonstrate o be acceptable.
	council tax letters			Student Status letter
	letter(s) confirming tenancy or mortgage p	ayments		Bank Statement
	electricity, gas or water bills			
	letter(s) from employer(s) confirming emp	loyment		
	letter(s) confirming registration with a doct	tor		

# If you were granted Indefinite Leave to Remain more than 2 years ago please provide evidence of continuous residency in the United Kingdom, such as:

council tax letters

letter(s) from a GP confirming dates of attendance

letter(s) from a school/college confirming dates of attendance

electricity, gas or water bills

letter(s) from employer(s) confirming employment.

# Section 7-Consent for the Home Office to Request Verification Checks G. Consent

### From the applicant :

I understand that you will check whether the information and supporting documentation that I have supplied to the Home Office from a bank or utility company is correct. 'Correct' means that documents are unaltered originals issued by the bank or utility company and that the information on them is correct and applies to me or the person named as a customer on the document.

I agree to the bank or utility company, without seeking any further consent from me, telling you whether the information or documentation I have supplied is correct or in what way (if any) it is not correct.

I agree to the bank's or utility company's disclosure to the Home Office of any relevant personal data they hold on me for the above purposes. If I have not supplied correct information or supporting documentation to the Home Office the bank or utility company may disclose my relevant correct personal data.

If the information or supporting documentation also contains personal data relating to a joint customer or customers of mine on the bank or utility company account, or relates to another person who is to provide financial support, I confirm that I have obtained the consent of those persons to the disclosure of their personal data to the extent reasonably necessary for the above purposes. I understand that the information obtained may be used as part of the decision making process about my application and may, if necessary, be disclosed to a court.

[I understand that providing information or documentation that is not correct will normally result in my application being refused and may lead to my prosecution for a criminal offence.]

Name and address of applicant											Complete with your own name and address										
-											Pos	stco	de:								
Sig	natu	re										Dat									<u> </u>

# If the account with the bank or utility company is in the joint names of the applicant and other people, each of those others should sign the following declaration :

The above-named person ('the applicant') has given the Home Office documentation about his or her accounts with banks or utility companies (a 'company') so that the Home Office can check that is correct. I am a joint customer with the applicant on some or all of those accounts. Information about the applicant may thus also reveal information about me.

I agree to the company giving the Home Office relevant personal data it holds about me in relation to the account. This only covers data about me as joint customer with the applicant (and not about any other accounts I hold in my sole name) and limited to what is necessary to confirm that the documentation the applicant has supplied is correct. If that documentation is not correct, the company may give the Home Office details of any inaccuracies / discrepancies in the information that the applicant has provided, and may also disclose to the Home Office the correct information that they have on record about the account.

I agree that this information may be used as part of the decision making process about the application and may, if necessary, be disclosed to a court.

### Name and address of applicant

							Pos	stco	de:				
Sig	natu	re						Dat	е		 		

### BRP(RC) Application Form (Version 04/2015) - Page 17

# Section 7 - Consent for the Home Office to Request Verification Checks (continued)

If the account with the bank or utility company relates to another person who is to provide the applicant with financial support, that person\* should sign the following declaration:

I am a friend or relative whom the above-named person ('the applicant') has stated will provide financial support. The Home Office is verifying this by checking the documentation which the applicant has supplied about my accounts with banks or utility companies (a 'company'). The company may thus reveal information about me to The Home Office or to the applicant.

I agree to the company giving The Home Office relevant personal data it holds about me in relation to my account. This is limited to what is necessary to confirm that the documentation the applicant has supplied is correct. If that documentation is not correct, the company may give The Home Office details of any inaccuracies / discrepancies in the information that the applicant has provided, and may also disclose to The Home Office the correct information that they have on record about the account.

I understand that this may involve the applicant obtaining further details about the account.

I agree that this information may be used as part of the decision making process about the application and may, if necessary, be disclosed to a court.

\*If the account is a joint account, all customers must sign.

### Name and address of third party

				Pos	stco	de:					

Signature:

Date:

# **Section 8 - Applicant Declarations**

### H. Declarations

It is mandatory for you to sign below to show you have read and understood the following declaration. If it is not complete the application will be invalid and returned to you. It must be signed by you personally and not by a representative or other person acting on your behalf. If you are under 18, your parent or legal guardian should sign on your behalf.

The information given in my application is complete and is true to the best of my knowledge and belief.

The photographs I have submitted with my application are a true likeness of me.

The documents I have submitted in support of my application are complete and correct to the best of my knowledge and belief.

I agree to co-operate with Home Office officials, or any other person charged by the Secretary of State for the Home Office with conducting pre-issue and post-issue checks in relation to this application.

If there is a material change in my circumstances or any new information relevant to this application becomes available before it is decided, I will inform the Home Office.

I am aware that the rules and requirements for applications may change in the future and that I should not assume the current rules and requirements will continue to apply.

I agree to the Home Office using the data provided in this application in accordance with its Information Charter.

I understand that my details may in certain circumstances be passed to fraud prevention agencies to prevent and detect fraud and money laundering. I also understand that such agencies may provide the Home Office with information about me. Further details explaining when information may be passed to or from fraud prevention agencies and how that information may be used can be obtained from the Home Office website .

I understand that if I am informing the Home Office that I have changed my gender, these details may in certain circumstances be shared with other Home Office colleagues. I consent to this, where necessary and understand that this information will only be shared in limited circumstances relating to identity and security in line with Section 22 of the Gender Recognition Act. I am aware they will otherwise be treated in confidence and that my rights under the Equality Act 2010, Data Protection Act 1998 and Article 8 of the European Convention on Human Rights will be unaffected.

#### Name:

<u> </u>						 					<u> </u>

#### Signature:

Date:					
DD	MM	Υ	Y	Υ	Y

You do not need to complete this section

# Section 9 - Representative's Details and Declaration

# J. Representative's Details and Declaration

You should fill in this section if you are a third party, such as a representative, dealing with the application on behalf of an applicant.

J1.	1. Is a representative acting for you in relation to this application?																					
	Yes	6		- go	o to c	ques	tion	J2				No			- go	o to s	secti	on 1	0			
J2.	Nan	ne o	f yo	ur re	epre	sent	ativ	e's c	orga	nisa	tion											
J3.	Cor	ntaci	t nar	ne o	of vo	ur re	epre	sen	tativ	e:												
					<b>J</b>																	
																				$\mathbf{x}$		
																				)'		
J4.		ect t	1		of th	1		ct pe	rsor		hin :	you	r org	ganis	satio	on:		G				
	Mr			Mrs		N	/liss			Ms			Oth	ner (p	bleas	sect	a' <del>c</del> )					
J5.	Rep	ores	enta	tive'	's ad	dre	SS:		-			-			C		)					
	•													5	P							
											0											
										$\mathbf{O}$		Pos	stco	de:								
J6.	Rep	ores	enta	tive'	's te	leph	one	nun	nver													
							2	7														
J7.	Rep	ores	enta	tive'			add	ress	:													
			$\mathbf{O}$																			
		>						ļ							ļ						ļ	
J8.	кер	)NJS(	enta <sup>:</sup>	tive	s ta:	x nu	mbe	er														
J9.	Are	you	reg	ulat	ed b	y th	e Of	fice	of th	ne In	nmiç	grati	on S	Servi	ice C	Com	mis	sion	er (C	DISC	;)?	
	Yes	6		- go	o to c	ques	tion	J10				No			- go	o to c	ques	tion	J11			
J10	. Gi	ve y	our	OIS	C re	gistı	ratio	n nı	ımbe	ər: ( <sup>-</sup>	Then	i go t	to qu	Jesti	on J	14)						
									-													
		-	u au by s				-	tice	and	reg	ulate	ed b	уас	desi	gnat	ied p	orofe	essi	onal	bod	iy oi	•
r	Yes				to to							No			- go	o to .	J14					

# J12. Select the relevant body from the following options:

					-								
The Law	Society	]	The La		ciety of cotland	1	]	Th	e La Nort			· I	
	culty of		The Inst	itute o				Gene Bar of	ral C	ound	cil of	the	
Aut		he Gene	ral Coun				1	Dai Ui	NOIL			anu	
	I	ne Gene											
J13. Is your rep	J13. Is your representative approved by the British Council? Yes No												
J14. This section application on t authorise as the •I have been ap	he applicar e representa	it's beha ative or (	lf. They other pe	rson a	now i acting	read on th	the de ne app	clarat	ion k	belov	w ar		
<ul> <li>I confirm that t to the best of r</li> </ul>			•			-	plicati	on and	l the	appl	iean	n is	,
Once the Hom     from the Home					n, I will	give	the ap	oplican	al	orre	espo	nder	ıce
•I am permitted to give immigration advice and immigration services by Section 84 of the Immigration and Asylum Act 1999.													
<ul> <li>I am aware tha Immigration ar an act which fa not a citizen or act has this eff</li> </ul>	nd Asylum A acilitates the f the Europe	ct 1999 a commis	and the N sion of a	Vation	ාසිල In h of in	nmigr nmigr	ation a ation I	and As aw by	ylum an in	Act divid	2002 dual	who	is
Name		<u>GY</u>											
								_					
Signatur	$\mathbf{n}$												
Signatur													
					Da	te	1 -		1				
					D	D	ľ	M		Y	Υ	Y	Y
Name of represe	entative org	janisatio	on:										
Position within	organisatio	n:											

# **Section 10 - Summary Sheet**

# K. Summary

Please complete this part of the form to help us check that we have received your photographs and documents. At "A", tell us how many of each of the listed items you are providing with your application. At "B", list any other documents provided by you and state how many in each case. Continue on a separate sheet if necessary and enclose it with this form. All documents must be originals.

A. Listed Items	How many?	B. Other documents	How many?
Photographs of yourself		Student status letter	
Passports (If required, see notes on page 8)		Bank statement	
Travel documents		Tennancy agreement	
Current Biometric Residence Permit (unless lost or stolen)		Postal order	
Police registration certificate			
Police report and crime reference number			
Documents proving identity			
Evidence of continuous residency in the UK if you have Indefinite Leave to Remain			
Diagon note that in some second we	maybay	alta aalu far athar daaumaanta in ad	dition to the

Please note that, in some cases, we may have to ask for other documents in addition to those specified in this form.

Write the number of items that you will include with your application. This will differ for each applicant.

# **FINAL CHECKS**

To ensure that your application is complete, please make the following final checks. Tick each box that is relevant to your application.

Please indicate the <u>last</u> category in which you applied for leave to remain in the UK. Select Travel Documents if you <u>last</u> applied for a Convention Travel Document, a Stateless Person's Document or a Certificate of Travel.

Temporary Migration (Limited Leave to Remain)

Settlement (Indefinite Leave to Remain)

Travel Documents

**UNHCR** Resettlement

Asylum

Please note: Failure to tick one of the above categories and one of the categories on the payment details page in section 1, will cause a delay in processing your application.

Is BRP(RC) the right form for you and is it valid for use? See date and notes on front page.	Have you completed the payment details page and made the correct pay ment?	
Have you completed all the sections of this forms?	Have you ticked a box (or boxes) in section 3 to tell us why you are applying?	
Have you provided your current passport or travel document and any other relevant documents specified in section 6 and are they original?	Have you provided the photographs specified in section 2 and are they in the approved format?	
If you are unable to send us any of the documents specified in section 6 which are relevant to your application, or if you are unable to provide originals, have you given an explanation and said when you will be able to send them?	Have you provided your current Biometric Residence Permit or Immigration Status Document as requested in section 6 (unless you have notified us that it has been lost or stolen)?	
	Have you, or a parent or guardian you are under 18, signed and dated th declaration in section 8?	

Finally, please make sure that the application is addressed exactly as shown below

Home Office Form BRP(RC) PO Box 502 Durham DH99 1WG

# Replacement Biometric Residence Permit (BRP RC) - Application Form Help Text

# Introduction

This document provides information to help you to complete the Biometric Residence Permit (BRP RC) application form.

For further information on Biometric Residence Permit (BRP) policy please see the biometric registraion section of the UK Borders Act 2007. and the Biometric Residence Permit (BRP RC) policy guidance notes.

These documents are available on the Home Office website at: <u>www.gov.uk/replace-brp</u>

All the above documents are available in Welsh, Braille, large print, audio and other alternative formats on request.

# Who should apply using this form?

This application form should only be completed if you are already in the United Kingdom. You should use the application form if you are:

• applying for a replacement Biometric Residence permit (BRP(RC)) because the Biometric Residence Permit or Immigration Status Document has been lost, stolen, damaged, or expired afetr receiving indefinite leave to remain.

This application form should not be used by your dependants. They should complete a separate application form.

# Submitting a valid application

You will only be considered to have submitted a 'valid' application if the following has been complied with:

- the correct application form must be completed and submitted.
- the correct application fee must be paid.
- your current passport, Biometric Residence Permit (BRP) or Immigration Status Document if applicable or travel document must be provided, unless it is not available for one of the reasons specified on the application form.

- the mandatory sections in the application form must be completed.
- Two identical passport-size photographs of you with your full name written on the back of each one must be supplied.

The photographs provided must be in the format specified in the separate photograph guidance, which can be found on our website at: www.gov.uk/photos-for-passports. Please ensure that they are placed in a small sealed envelope attached to Section 2 of the form as instructed there - and without any staples, clips, pins or anything else which could mark or damage the photographs.

# Supporting evidence

It is your responsibility to provide the evidence to support any statements made in your application. You must satisfy us that the requirements for the category under which you have applied have been met. We must be satisfied, by considering the evidence provided that you meet the necessary criteria.

You must ensure that all of the necessary supporting documentation is provided at the time the application is submitted. Only those documents specified in the application form, the Immigration Rules and set out in detail in the Biometric Residence Permit (BRP RC) Policy Guidance will be considered acceptable for the purposes of establishing that you qualify for the points claimed in any scoring area.

You must be selective in submitting evidence, as sending large amounts of irrelevant or poor quality documentation may delay the consideration of the application. It is only necessary to submit evidence that is directly appropriate to the application as requested, as unrelated evidence cannot be considered for points scoring.

To assist us in considering the documentation provided, you should highlight any relevant sections on the documentation provided.

Any documentary evidence that you provide should be original (unless otherwise stated).

Where a document is not in English or Welsh, the original must be accompanied by a fully certified translation by a professional translator. This translation must include details of the translator's credentials and confirmation that it is an accurate translation of the original document. It must also be dated and include the original signature of the translator.

Please note that you should complete all sections of the form as well as the relevant part of Section 3 depending on the reason for applying for a replacement Biometric Residence Permit.

# **Question-specific help text**

Further advice on specific questions in the application form is detailed below.

**B1 - B4** You should provide full details of your name and title. If you have previously been known by any other name(s) you should provide full details of each name, the date of each change and submit the relevant supporting legal documentation.

Evidence of name change(s) should show your full name before and after the change and may include:

- deed poll documents; marriage certificates; or divorce certificate; and,
- both the old passport and the new passport.

Should you submit documentation in support of your application that refers to you under a name(s) not given in this section, we will not consider that documentation.

**B6** You should indicate your gender. If you have been the subject of Gender Reassignment and the application contains documents relating to previous identities, you should provide evidence of your change of gender and you should tick to reflect your current recognised gender.

**B10** All Home Office applications are given an individual reference number. This allows us to track and link past applications. You should provide your full Home Office Reference number. This number can be found on any previous Home Office correspondence relating to you. You may have numerous Home Office reference numbers and should provide all such numbers.

**B11** National Insurance Numbers are usually in the format of 2 letters followed by 6 numbers followed by 1 letter e.g. XX 123456 X or 2 numbers followed by 1 letter followed by 5 numbers e.g. 12 X 34567. Where you do not have a National Insurance number in this format this question should be left blank.

**C1** Please check below to see if you are able to use this form.

Refugees or beneficiaries of HP who wish to apply for a BRP can only do so on form BRP(RC) if none of their details have changed. If there is an element of the identity that has changed then they must apply on form TOC or NTL.

### • Refugees (recognised under the 1951 Convention) and those granted Humanitarian Protection

- Refugees / HP use the BRP (RC) form.
- Refugees / HP whose BRP expires use the BRP (RC) form.

# • Stateless Person (recognised under the 1954 Convention)

- For replacement documents (except BRP) use the TOC / NTL form.
- For replacement BRPs use the BRP (RC) form.

### •Asylum / ECHR claimants granted Discretionary Leave

- For replacement documents (except BRP) use the TOC / NTL form.
- For replacement BRPs use the BRP (RC) form.

### •Everyone else

- For replacement documents (except BRP) use the TOC / NTL form.
- For replacement BRPs use the BRP (RC) form.

**E1 - E10** We will carry out criminal record checks on all applicants and dependants. You must give details of all unspent and spent criminal convictions. This includes road traffic offences

but not fixed penalty notices (such as speeding or parking tickets) unless they were part of a sentence of the court. This includes all drinkdriving offences.

A criminal conviction is the verdict given when a court of law finds a person guilty of a criminal act and they receive a sentence.

A sentence is a penalty applied to a person found guilty of a criminal act.

A criminal act is the intentional commission of an act usually deemed socially harmful or dangerous and specifically defined, prohibited, and punishable under criminal law.

A civil judgment is the final decision of a civil court at the end of a trial. The judgment is based upon the application of civil law to the pleadings and facts of the case. A civil judgment may be appealed by either party.

A civil penalty or civil fine is a financial penalty imposed by a government agency as restitution for wrongdoing. The wrongdoing is typically defined by regulations. The civil fine is not considered to be a criminal punishment, because it is primarily sought in order to compensate the state for harm done to it.

For the purpose of answering questions **E5** to **E9**, the following information provides guidance on actions which may constitute war crimes, crimes against humanity, genocide, or terrorist activities.

This guidance is not exhaustive. The full definitions of war crimes, crimes against humanity and genocide can be found in Schedule 8 of the International Criminal Court Act 2001 at www.legislation.gov.uk/ukpga/2001/17/ contents or purchased from The Stationery Office (telephone 0870 600 5522). It is the applicant's responsibility to satisfy him/herself that he/she is familiar with the definitions and can answer the questions accurately.

### E6 - War crimes

Grave breaches of the Geneva Conventions committed during an armed conflict. This includes an internal armed conflict and an international armed conflict. The types of acts that may constitute a war crime include wilful killing, torture, extensive destruction of property not justified by military necessity, unlawful deportation, the intentional targeting of civilians and the taking of hostages.

### Crimes against humanity

Acts committed at any time (not just during armed conflict) as part of a widespread or systematic attack, directed against any civilian population with knowledge of the attack. This would include offences such as murder, torture, rape, severe deprivation of liberty in violation of fundamental rules of international law and enforced disappearance of persons.

### Genocide

Acts committed with intent to destroy, in whole or in part, a national, ethnical, racial or religious group.

### E7 - Terrorist activities

Any act committed, or the threat of action, designed to influence a government or intimidate the public and made for the purposes of advancing a political, religious or ideological cause and that involves serious violence against a person; that may endanger another person's life; creates a serious risk to the health or safety of the public; involves serious damage to property; is designed to seriously disrupt or interfere with an electronic system.

### E8 - Organisations concerned with terrorism

An organisation is concerned with terrorism if it commits or participates in acts of terrorism; prepares for terrorism; promotes or encourages terrorism (including the unlawful glorification of terrorism); or is otherwise concerned in terrorism.

**J10** The Office of the Immigration Services Commissioner (OISC) regulates United Kingdom based immigration advisers. As a requirement of Section 84 of the Immigration and Asylum Act 1999, United Kingdom representatives, who offer advice and services in relation to an application, will need to be regulated by the OISC unless they are authorised to practice by a designated legal professional body or fall within a category of persons specified in an order made by The Secretary of State under subsection 84(4) (d) of the Immigration and Asylum Act 1999.

The representative should indicate whether he/ she is regulated by the OISC, or the basis on which he/she is otherwise authorised to act in this capacity on the migrant's behalf. An advisor could be committing a criminal offence if he/she acts on the applicant's behalf without being OISC regulated, or otherwise authorised in accordance with Section 84 of the Immigration and Asylum Act 1999.

**J11-J12** If the representative is regulated by a designated legal professional body, listed below, or if he/she works under the supervision of such a person, they will not be required to be regulated by the OISC.

Designated bodies are:

- The Law Society;
- The Law Society of Scotland;
- The Law Society of Northern Ireland;
- The Institute of Legal Executives;
- The General Council of the Bar;
- The Faculty of Advocates;
- The General Council of the Bar of Northern Ireland.

The representative should indicate of which organisation he/she is a member. The representative should indicate whether he/she is personally a member of this organisation or whether he/she is working under the authorisation of another registered member.

Where the representative is not a direct registration holder and is working under the supervision of another registered person, the representative should name the registered supervisor under whom he/she is working.

If a representative makes an application on behalf of an applicant, and that representative is not permitted to provide advice and immigration services (by section 84 of the Immigration and Asylum Act 1999), the Home Office will inform both the representative and applicant of the requirements of the Act, and send further letters (if applicable) to the applicant stated on the application.

You should complete the summary sheet before submitting your application. You should also ensure that you list all the supporting documentation you have submitted with your application.