GAME INFORMATION

Date / Time: January 19, 2013 - 6:00 p.m. CST Site: Fort Wayne, Ind. / Memorial Coliseum (5,800) TV: None Talent: -Radio: 810 AM Talent: Steven Davis (p-b-p) Webcast: GoMastodons.com Live Stats: GoMastodons.com Twitter: @TheUMKCRoos Series: Kansas City trails 6-5 Home: 4-2 Away: 1-4 Neutral: 0-0 Last Meeting: IPFW won 76-73 in Kansas City, 2/25/12

Brown vs. Opponent: 4-6

Jenn			
Date	Opponent	тv	Time/Res.
N3	OTTAWA (KAN.) (EXHI		W, 88-56
N9	at Seton Hall	-	L, 36-75
N13	LINCOLN (MO.)	-	W, 99-64
Hall of	Fame Tipoff - Uncasville, (Conn. (Mohe	aan Sun)
N17	Albany (N.Y)	-	L, 59-62
N18	Norfolk St. (Va.)	-	W, 63-57
	, , ,		,
N23	at No. 3 Ohio State	BTN	L, 45-91
N29	*IUPUI	кѕмо	W, 79-65
D1	*WESTERN ILLINOIS	KSMO	L, 63-68
D5	at North Dakota	Midco	W, 73-70
D8	at No. 5 Louisville	ESPN3	L, 47-99
D16	APPALACHIAN STATE	-	L, 71-81
D19	IOWA STATE (Muni)	KSMO	L, 61-76
D22	SOUTHEAST MO. ST.	KSMO	L, 65-66
D29	at No. 25 Kansas State	FSN-KC	L, 44-52
D31	*at Omaha	-	L, 65-77
J3	*SOUTH DAKOTA ST. (Muni)KSMC) L, 61-77
J5	*NORTH DAKOTA ST. (Muni)KSM0	
J9	UTAH VALLEY	-	L, 66-78
J12	*at South Dakota	-	W, 90-86
J17	*at Oakland	-	L, 68-81
J19	*at Fort Wayne	-	6:00 pm
J22	HOUSTON BAPTIST	KSMO	7:05 pm
J26	*OMAHA	KSMO	5:15 pm
J31	*at North Dakota St.	-	7:00 pm
F2	*at South Dakota St.	FCS	4:05 pm
F6	at Houston Baptist	-	7:05 pm
F9	*SOUTH DAKOTA	KSMO	5:15 pm
F14	*FORT WAYNE	KSMO	7:05 pm
F16	*OAKLAND	FCS/KSMO	6:15 pm
Sears E	BracketBuster		
F23	at TBA (announced by J	31) TBA	TBA
F28	*at Western Illinois	-	7:00 pm
M2	*at IUPUI	-	6:30 pm
Summ	it League Championship (Sioux Falls, S	5.D.)
M9-12	TBA	FCS	TBA
* - Sur	nmit League contest		

Home games in **bold** will be played at the Swinney Recreation Center, or at Municipal Auditorium (Muni). All times Central and subject to change. Sports Information Director: Rob McCutcheon Email: mccutcheonrb@umkc.edu

Office: 816-235-1034 Cell: 816-284-9251

Game 20



KANSAS CITY 'ROOS (5-14, 2-5)

FORT WAYNE 'DONS (9-11, 2-4)

R

Fort Wayne, Ind. (Memorial Coliseum)

UMKC Head Coach: Matt Brown (Shippensburg, 1994) Record at UMKC: 61-112* (6th year) Career Record: Same

THE GAME

Notables: The 'Roos play the final game of their road trip on Saturday night against Fort Wayne. Kansas City is 1-1 so far on the road swing, and looks to make it two in a row at Memorial Coliseum after knocking off the Mastodons there last season. IPFW comes in with a perfect 7-0 home record. **Kansas City Last 5:** 1-4, last time out: lost at Oakland, 81-68

K

E

IPFW Head Coach: Tony Jasick (Mars Hill, 2000)

Record at IPFW 20-30 (2nd year) Career Record: Same

Т

IPFW Last 5: 3-2, last time out: won vs. South Dakota, 62-60

QUICK NOTES

- Estan Tyler scored a career and team season-high 25 points last week vs. South Dakota, and followed with his second career 20+ point game with 20 vs. Oakland. Those mark two of the four 20+ point performances for UMKC this season, with Chatmon and Staton recording one each.

- Tyler was named the Summit League Player of the Week on Monday, becoming the first 'Roo to earn that honor since Jay Cousinard on November 22, 2010.

- The 'Roos have allowed their last three opponents to shoot at least 53 percent from the floor.

- Kansas City played only nine players on Thursday, matching the fewest it has played all year (also did vs. Kansas State and Utah Valley). On the season, nine different players have scored double figure points, with eight guys leading the team in points for at least a contest.

- Estan Tyler (.500) and Thomas Staton (.438) rank first and fifth in the league in three-point shooting, respectively, while Fred Chatmon's 7.2 rebounds per game this season rank third in the Summit League. Chatmon also ranks fourth in blocks (1.3 bpg) while Tyler is sixth in assists (3.4 apg).

In the last five games, two players are averaging in double-figure points, Estan Tyler (16.3) and Thomas Staton (11.6). The 'Roos have shot .484 during the stretch, but have allowed .525 percent.
The 'Roos set a school record last week, shooting 82.6 percent in the second half (19-of-23) vs. South Dakota. The old mark was set on January 13, 1990 against Northern Illinois at 75 percent (15-of-20).
On Thursday, junior forward Trinity Hall played his first game since being hurt on December 16. Sophomore forward Alton Tanner was the only player out due to injury, sitting the last three games.

KANSAS CITY PROJECTED STARTING LINE-UP



Six different players have sat out games due to injury in the last month.





Thomas Estan Nelson Fred Aaron Washington **Kirksev** Chatmon Tvler Staton #12, 6-0, 165 #11,6-1,175 #1, 6-3, 195 #13, 6-6, 225 #21, 6-9, 230 Jr. - Guard So. - Guard Jr. - Forward Sr. - Forward Jr. - Center Kansas City, Kan. Cleveland, Ohio Pittsburgh, Pa St. Paul, Minn. Southfield, Mich. PPG: PPG: PPG: 4.0 PPG: 114 7.6 111 PPG. 7.2 RPG: 1.3 RPG: 2.4 RPG: 3.3 RPG: 2.2 RPG: 7.2 Asts: 8 Asts: 62 Asts: 11 Asts: 33 Blks: 25 Stls: 9 Stls: Stls: 17 Stls: 16 Stls: 11 2

Website: UMKCKangaroos.com



UMKC QUICK FACTS

GENERAL INFORMATION

Location	Kansas City, Mo.
Founded	1933
Enrollment	14,221
	Kangaroos
Mascot	Kasey Kangaroo
	Blue and Gold
Affiliation	NCAA Division I
Conference	The Summit League
Home Courts	Swinney Rec. Center (1,504)
	_ Municipal Auditorium (9,827)
Chancellor	Leo Morton
Director of Athletics	Tim Hall
Senior Associate AD/SWA	Carla Wilson
Faculty Athletics Rep	Ken Ferguson
Athletics Dept. Phone	816-235-1036

MEN'S BASKETBALL HISTORY

First year of Division I MBB	1987
All-time record	315-425 (.430)
Conference record	135-166 (.453)
NCAA appearances	none

COACHING STAFF

Head Coach	Matt Brown
Alma Mater	Shippensburg University, 1994
Career Record/Yrs.	61-112*/6th
Record at UMKC/Yrs.	Same
Summit League Record	30-67* (.311)
Assistant Coach	Stephen Brough
Assistant Coach	Doug Hall
Assistant Coach	Nate Johnson
Director of Basketball Ops	Ruben Reyna
Graduate Assistant	Conner Hampton
Athletic Trainer	Jessica Lloyd
Basketball Office Phone	816-235-1036

MEDIA INFORMATION

SID/Basketball Contact	Rob McCutcheon
Office Phone	816-235-1034
Cell Phone	816-284-9251
Fax	816-235-1035
E-mail	mccutcheonrb@umkc.edu
Website	www.UMKCKangaroos.com
SRC Press Row Phone	816-235-6903
Municipal Press Row Phone	816-513-5217

* Later forfeited 4 games. 2 in 2007-08, and 2 in 2008-09.

DOUBLE DIGIT SCORING/REBOUNDING GAMES

	Scoring		Rebounding	
	'12-13	Career	'11-12	Career
Trinity Hall	1	25	1	1
Thomas Staton	12	23		
Kirk Korver	5	18		
Estan Tyler	10	14		
Nate Rogers	5	13		
Nelson Kirksey	8	8		
Fred Chatmon	4	5	3	3
Alton Tanner	1	1		
Brad Reid		1		
John Burke	1	1		
Trevor Franklin				
Caleb Johnson				
Mason Wedel				

SCOUTING THE OPPOSITION

Fort Wayne enters the game after a 62-60 win over South Dakota on Thursday. The Mastodons are 9-11 overall and 2-4 in league play, while posting a 7-0 record at home this year.

The 'Dons are led by senior Frank Gaines, who is third in the Summit League at 18.5 points per game. The only other player in double figures is Luis Jacobo at 11.1 per contest. Mario Hines leads the 'Dons in rebounding at 5.9 a game.

As a team the Mastodons lead the league in offensive rebounding at 11.8 per game, while ranking second in rebound margin (+4.0). They score 65.6 and allow 64.8 points per contest.

THE COACHES

Matt Brown is in his sixth season as the head coach of the UMKC men's basketball program, and has a 61-112* overall record at the helm. Brown joined the 'Roos as the eighth head coach in school history on April 12, 2007. He has coached eight players to All-Summit League recognition.

His most successful season came in 2010-11 when he posted his only winning record at 16-14 overall. The 'Roos also had the third-most home wins in school history, going 11-4 in Kansas City, and the third-most overall wins in program history that season.

Tony Jasick is in his second season at IPFW, and has a 20-30 overall record there. Prior to becoming the head coach, he was an assistant for the Mastodons for seven seasons.

THE SERIES

It will be the 12th meeting between the 'Roos and Mastodons, with IPFW holding a 6-5 advantage. The two squads split last season with each winning on the other's home floor. The 'Roo win last season marked the first ever at IPFW. The last meeting went to the 'Dons in the season finale of 2012 though, taking the 'Roos out of a berth in the conference tournament, 76-73.

At IPFW, Kansas City is 1-4, including the 81-66 win there last season.

Matt Brown has a 4-6 mark against IPFW, while Jasick is 1-1 as the head coach and 6-4 with the program.

2012-13	8 Margin	of Victory/Defeat
Margin	Wins	Losses
1	0	1
2	0	0
3	1	1
4	1	0
5	0	1
6	1	0
7	0	0
8	0	1
9	0	0
10+	1	4
15+	0	3
20+	1	3

A WIN WOULD MEAN...

- Kansas City would have defeated IPFW for the second straight year on the road.

- Kansas City would have two road league wins for the first time since the 2010-11 season when it had four.

- The 'Roos would have evened the series record between the two teams at 6-6.

UP NEXT

Kansas City will step out of conference for a game, facing Houston Baptist at home on Tuesday night at 7:05 p.m. at Swinney Recreation Center.

It will be the third meeting between the 'Roos and Huskies, with Kansas City holding a 2-0 lead. Both meetings were decided by double-digit points, with UMKC taking the last decision by a 73-51 score at home on December 21, 2010.

The 'Roos are 1-0 at home against the Huskies. They playing in Houston on February 6 as well.

Matt Brown has a 2-0 mark against HBU.

STREAKING STATON

Senior guard/forward **Thomas Staton** has scored in double figures in 8 of the last 10 games. So far this season, he is the team's second leading scorer at 11.1 points per game. He has scored double-figures a teambest 12 times.

He also ranks second on the team and fifth in the conference with a .438 three-point shooting percentage.

TYLER TIME

Sophomore point guard **Estan Tyler** is having a breakout season, besting his careerhigh from last year six times already. He is first on the team with 11.4 points a game, and has scored double digits more times this season (10) than all of last year (4).

He leads the team in assists (62), minutes (30.3 mpg) and three-point shooting (34-of 68, .500, first in the SL) as well. He has played six more minutes a contest than the next closest player.

His 25 points vs. South Dakota was a career and team season-high, earning him Summit League Player of the Week. Since sitting out vs. Utah Valley, he is averaging 22.5 points per game.

REBOUNDING IMPROVEMENT

Kansas City knew it had to be better on the glass this season, and thus far it has done that. Last year the margin was -5.9 boards a game, while this year it is only -1.7 per contest, including games against five BCS conference teams.

ON THE LINE, AND FROM THREE

Last season UMKC attempted 22 threes per game, while this year the 'Roos have averaged 18.4 attempts per game.

Also, the 'Roos have shot 321 attempts from the line in 19 games so far this season (16.8 pg). Last season the 'Roos averaged 15.9 attempts per game.



TURNOVER TRAP

The 'Roos have had more turnovers than assists in 16 of the teams 19 games. So far this year, UMKC is averaging 9.9 assists and 15.2 turnovers per outing.

RPI SCHEDULE STRENGTH

The Kangaroos have faced seven teams this season that are in the RPI top 100 ranking: Louisville (8) Ohio State (27), Kansas State (38), Iowa State (48), North Dakota State (54), Seton Hall (79), South Dakota State (81). UMKC is ranked No. 233 in the latest RPI rankings.

In addition, six of the teams listed on the 'Roos schedule advanced to the NCAA Tournament a year ago. So far the 'Roos have defeated one of those teams (Norfolk St.).

INSIDE PRESENCE

The 'Roos have eight players that are listed at 6-6 or taller this season, the biggest under the tenure of Matt Brown. In addition, they also have three players that can play the center position (all 6-9 or taller) in Fred Chatmon, Brad Reid, and Caleb Johnson.

DOUBLE-DOUBLE DELIGHT

The 'Roos recorded their second double-double of the season against SEMO when **Fred Chatmon** scored 11 points and matched a then career-best with 13 boards.

It is only the third double-double in the last two seasons, as the 'Roos only had one all of last season (**Trinity Hall** vs. Western Illinois on 1/19/12). Of the players on the current roster, only those two have recorded one in their careers. No current player has three double-doubles.

Fred Chatmon's 16 rebounds vs. Kansas State

are the most for a UMKC player since Spencer Johnson pulled down 18 against Western Illinois on January 22, 2011. It was also the most against a major conference team since Lonni Alexander grabbed 17 against Texas A&M on December 20, 1996.

3-POINT STREAK

UMKC has made at least one three-point basket in 386 consecutive regular season or tournament games dating back to Jan. 22, 2000.

KANSAS CITY / UMKC

The Summit League initiative to showcase the metro campuses and markets of some of the league members has resulted in UMKC changing its acceptable usage guide.

"Kansas City" has been added to the list of acceptable references to athletics, joining UMKC, Kangaroos and 'Roos. **Media are encouraged to** use 'Kansas City' as a primary reference, and 'UMKC' as a secondary reference.

This is still in effect, even though UMKC will not be changing its name.

SUMMIT LEAGUE PRESEASON POLL

UMKC was selected to finish seventh in the Summit League Preseason Poll by the conference coaches SID's and media, receiving 120 points. South Dakota State was the unanimous pick to win the league with 390 points and 30 first-place votes.

PRESEASON RECOGNITION

Trinity Hall was named a preseason third-team all-league selection by College Sports Madness, while Thomas Staton was a fourth-team pick.

2012-13 CollegeInsider.com

Mid-Major Poll

	wiid-widj						
	Team	Record	Pts	Prvs			
1.	Creighton (24)	16-1	768	1			
2.	Gonzaga (7)	16-1	751	2			
3.	Bucknell	14-3	687	4			
4.	Utah State	14-1	669	6			
5.	Wichita State	15-2	624	3			
6.	BYU	14-4	602	7			
7.	Saint Mary's	13-4	587	5			
8.	Belmont	13-4	498	10			
9.	Lehigh	11-4	495	9			
10.	North Dakota State	15-3	450	11			
11.	Murray State	12-4	444	8			
12.	Middle Tennessee	14-4	429	12			
13.	Akron	11-4	375	13			
14.	Valparaiso	13-5	353	14			
15.	Stephen F. Austin	14-1	340	17			
16.	Ohio	11-5	278	15			
17.	Easten Kentucky	14-3	273	18			
18.	Western Illinois	14-3	212	22			
19.	South Dakota State	13-6	202	19			
20.	Davidson	9-6	169	20			
21.	Bryant	11-4	138	21			
22.	Louisiana Tech	14-3	137	NR			
23.	Wright State	13-4	68	NR			
24.	Weber State	10-3	60	NR			
25.	Montana	10-4	48	NR			
OTHERS RECEIVING VOTES: Stony Brook 46, Santa							
Cla	ra 44, Albany 42, Evansv	ille 36, De	troit 31,				
Indiana State 31, Illinois State 25, Northern Iowa							
22, Vermont 17, Long Beach State 15 (not listed if							
less	s than 15 pts)						
A	s of 1/14/13						

Bold is 2012-13 UMKC opponent.

2012-13 NUMERICAL ROSTER

<u>NO.</u>	<u>Name</u>	POS	HT	<u>WT</u>	<u>YR</u>	Hometown (Last School or High School)
0	Rogers, Nate *	G	6-1	195	Jr.	Maywood, III. (DePaul University) (St. Joseph's HS)
1	Kirksey, Nelson	F/G	6-3	195	Jr.	Pittsburgh, Pa. (Jacksonville College (Texas)) (Middle Creek HS (Raleigh, NC))
3	Burke, John	G	6-3	205	Fr.	Atlanta, Ga. (Hargrave Military Academy/North Springs HS)
4	Wedel, Mason	G	6-1	180	Fr.	Shawnee, Kan. (DeSoto HS)
5	Franklin, Trevor	F	6-6	180	RFr.	Oakland Park, Fla. (Northeast HS)
10	Tanner, Alton	F	6-8	200	So.	Houston, Texas (Tyler J.C. (Texas)) (James E. Taylor HS)
11	Tyler, Estan *	G	6-1	175	So.	St. Paul, Minn. (Johnson HS)
12	Aaron Washington	G	6-0	165	Jr.	Kansas City, Kan. (Johnson County CC) (Independence CC) (Blue Valley Northwest HS)
13	Staton, Thomas *	G/F	6-6	225	Sr.	Southfield, Mich. (Independence (Kan.) CC) (Clarkston HS)
21	Chatmon, Fred **	F/C	6-9	230	Jr.	Cleveland, Ohio (Garfield Heights HS)
23	Hall, Trinity **	F	6-7	210	Jr.	Kansas City, Kan. (Wyandotte HS)
31	Johnson, Caleb	F/C	6-9	215	Jr.	Sacramento, Calif. (Yuba College) (El Camino Fundamental HS)
33	Reid, Brad *	С	6-11	250	Sr.	Tantanoola, South Australia (Roane State CC) (Westminster School)
44	Korver, Kirk **	F/C	6-7	220	Jr.	Pella, Iowa (Pella HS)

* Denotes letters earned

Head Coach: Assistant Coaches:

Director of Basketball Operations: Graduate Assistant:

PRONUNCIATION GUIDE

Nelson Kirksey – KIRK-see Estan Tyler - ESS-ton Matt Brown (Shippensburg University, '94, Sixth Year) Stephen Brough (Miami (Ohio), '96, Fourth Year) Doug Hall (Wartburg College, '93, Fourth Year) Nate Johnson (Florida State, '04, First Year) Ruben Reyna (UMKC, '10, Third Year) Conner Hampton (Tabor, '11, Second Year)

Kirk Korver – CORE-ver Mason Wedel - WEE-del Thomas Staton - STATE-un Stephen Brough - Bruff Alton Tanner – ALL-ton



2012-13 TEAM COMPARISON

	ИМКС	IPFW
Scoring	63.1	65.6
Scoring Defense	73.1	64.8
FG%	.431	.413
FG% Defense	.480	.446
FT%	.707	.647
3PT FG%	.350	.322
3PT FG% Defense	.426	.326
Rebound Margin	-1.7	+4.0
Assists	9.9	11.4
TO Margin	-3.2	+0.2
Assist/TO Ratio	0.7	0.8

HOW MANY TIMES IN A CAREER A KANGAROO PLAYER HAS...

Scored 20 or more points

Estan Tyler	2
Trinity Hall	2
Thomas Staton	2
Fred Chatmon	1

Scored 15 or more points

Trinity Hall	9
Thomas Staton	8
Estan Tyler	6
Kirk Korver	5
Nelson Kirksey	
Fred Chatmon	1
Nate Rogers	1
John Burke	1

Grabbed 10 or more rebounds

Fred Chatmon	3
Trinity Hall	1

Grabbed 7 or more rebounds

Fred Chatmon	11
Thomas Staton	7
Trinity Hall	6
Kirk Korver	3
Brad Reid	
Nelson Kirksey	
Dished out 7 or more assists	
Estan Tyler	2
Dished out 5 or more assists	
Estan Tyler	11
Nate Rogers	. 4
Thomas Staton	2
Aaron Washington	
Recorded 4 or more steals	
Thomas Staton	3
Nate Rogers	
Trinity Hall	
Blocked 3 or more shots	
Trinity Hall	5
Fred Chatmon	
Thomas Staton	3
Brad Reid	. 1
SEASON/CAREER DOUBLE-DOUBLES	5
Fred Chatmon2	n/n
	Z</td
Trinity Hall0	

STAFF CHANGES

The UMKC coaching staff had some changes in the offseason with the addition of Nate Johnson as an assistant coach, while Doug Hall was moved to an assistant position after three years as the Director of Ops. Ruben Reyna was promoted to that position from graduate assistant.

IT'S A FAMILY THING

UMKC junior Kirk Korver is the fourth son of Kevin and Laine Korver to suit up the sneakers to play Division I basketball. Oldest brother Kyle was an All-America selection at Creighton, where he played from 1999-2003, and is currently a member of the NBA's Atlanta Hawks. Klayton played at Drake from 2003-08, where he was one of the most prolific three-point shooters in school history, and Kaleb also played at Creighton from 2007-2011. Basketball is in the blood for the Korver family as mother, Laine, once scored 73 points in a game in high school.

WAYS TO FOLLOW 'ROOS HOOPS

The 'Roos are scheduled to appear in at least 17 games on television this season (11 on KSMO at home). Every contest is broadcast on the radio with play-by-play man Steven Davis. To find out which station the games will be on both TV and radio, look at the men's basketball schedule on UMKCKangaroos.com. The radio station will be announced prior to each game this season, and can also be heard live online if out of the area.

Most of the games will also be webcast as well, with all UMKC home contests being streamed live via Roos TV at UMKCKangaroos.com (Subscribers only). Away and neutral site contests will be webcast at the discretion and cost of the host school/organization.

Live statistics will also be available for every game, also at the discretion of the host school. All home contests will also have live stats via the 'Roos mobile application on your cell phone, which can be downloaded for free by going to UMKCKangaroos. com on your smart phone's web browser.

Also, fans can keep up with the 'Roos on Twitter @TheUMKCRoos, and via 'Roos Connection, a free service that sends a text to your phone at the completion of the game. To sign up for this, click the cell phone icon or 'Roos connection icon on UMKCKangaroos.com.

The Kangaroo Sports Update is a show that will feature men's basketball on UMKCKangaroos.com every two weeks during the season, featuring head coach Matt Brown and host Steven Davis.

VOICES OF THE 'ROOS

Steven Davis is in his fifth season as the radio voice of UMKC men's basketball program and will be joined by fifth-year color commentator Steven St. John of 810 AM WHB's "The Border Patrol" at home games.

Neil Harwell is in his 18th season as the TV play-byplay voice of the Kangaroos. Harwell began calling UMKC games during the 1995-96 season and will call all the games broadcast on KSMO.

EARLY SIGNEEE

The 'Roos signed one player in the early period in 6-1, 185 lb. guard T.J. White out of Moberly Area C.C. A native of Kansas City, White attended O'Hara High School. He will be a junior next season for UMKC.

LAST TIME OUT

(Rochester Hills, Mich.) – Kansas City went into the half tied at 33 with Oakland on Thursday night, but the Grizzlies jumped out quickly in the second period and outlasted the 'Roos in a turnover-laden contest, 81-68.

Kansas City (5-14, 2-5 SL) has now dropped 13 straight to Oakland (8-12, 3-3 SL), and has not won a game at OU since 2006. The two teams combined for 41 turnovers (UMKC 21, OU 20), 29 of which were in the opening stanza. The difference proved to be a 23-point second half performance from OU's Travis Bader though, drilling four threes and went 9-of-9 from the line.

The 'Roos were right with the Grizzlies in the opening five minutes, but scored only two points over a span of seven minutes as the hosts built a nine-point advantage with 7:29 to play, 21-12. Oakland pushed its lead to as many as 13 at the 5:33 mark, but Kansas City fought back, cutting it to six with 4:09 on the clock.

OU took a 33-24 lead with 3:03 left in the half on a threepoint play by Drew Valentine, but UMKC closed the stanza on a 9-0 run with two buckets from Aaron Washington and a three with two seconds left from Nelson Kirksey.

The 'Roos forced OU into 17 turnovers in the period, while making 12 miscues themselves. The Grizzlies shot 66.7 percent while UMKC hit for 48.1 percent, but a 19-10 advantage in points off turnovers kept the Kangaroos in it. Estan Tyler led the 'Roos with nine points.

The Grizzlies scored the first eight points of the second half and never trailed again. At the 15:41 mark the home squad was up by a 51-39 score, but Kansas City cut it to five with 11:24 on the clock. OU committed only three turnovers in the second half though, while the 'Roos made nine miscues.

Kansas City could never get closer than five in the stanza though, as Oakland had an answer every time. A three by Thomas Staton with 2:31 on the clock cut it to 70-65, but the Grizzlies scored the next seven points to ice it. Valentine nabbed five steals in the half, while scoring 11 points for OU. Tyler's 11 points led the way for UMKC in the period.

The Grizzlies out-scored UMKC 17-3 in points off turnovers in the final stanza, and played only six players in the period. Oakland also out-scored Kansas

City 19-6 from the free throw line.

Tyler finished with 20 points for the 'Roos, his second career 20-point game and second in a row. The only other player in double figures was Kirksey with 10 points. Bader finished with a game-high 30 points, while Valentine tallied 19 points, a building-record eight steals and eight boards. Corey Petros had 16 points and 10 rebounds for OU as well.

 KANSAS CITY'S RECORD BY STARTING LINE-UP

 0-1
 Tyler, Rogers, Hall, Korver, Johnson

 3-3
 Tyler, Rogers, Hall, Korver, Chatmon

 1-1
 Tyler, Rogers, Kirksey, Staton, Chatmon

 0-1
 Tyler, Rogers, Kirksey, Staton, Chatmon

 0-2
 Tyler, Burke, Kirksey, Tanner, Chatmon

 0-1
 Tyler, Burke, Kirksey, Tanner, Chatmon

 0-2
 Tyler, Burke, Tanner, Korver, Chatmon

 0-2
 Tyler, Burke, Tanner, Korver, Chatmon

 0-1
 Tyler, Surke, Staton, Korver, Chatmon

 0-1
 Tyler, Nagers, Staton, Korver, Chatmon

 0-1
 Tyler, Staton, Kirksey, Korver, Chatmon

 0-1
 Washington, Burke, Kirksey, Staton, Chatmon

 0-1
 Tyler, Washington, Kirksey, Staton, Chatmon

Most recent lineup in Bold

Kansas City's Record...

When playing at home:	2-7
When playing on the road:	2-6
When playing on a neutral floor:	
······································	
When leading at the half:	
When trailing at the half:	
When tied at the half:	0-1
When wearing white:	2 7
When wearing gold:	
When wearing blue:	
when wearing blue:	3-2
When UMKC scores 80 points or more:	2-0
When UMKC scores 70-79 points:	2-1
When UMKC scores 60-69 points:	1-7
When UMKC scores 50-59 points:	_0-1
When UMKC scores 49 or fewer points:	
6+ players score in double-digits	
5 players score in double-digits	
4 players score in double-digits	3-1
3 players score in double-digits	
2 players score in double-digits	0-1
1 player scores in double-digits	
0 players score in double-digits	0-3
When opponent scores 80 points or more:	1-4
When opponent scores 70-79 points:	
When oppenent scores 60-69 points:	
When opponent scores 50-59 points:	
When opponent scores 49 or fewer points: _	0-0
When UMKC has a higher FG%:	4-1
When opponent has a higher FG%:	
When FG% is equal:	0-0
When UMKC has more rebounds:	4-2
When opponent has more rebounds:	1-11
When rebounds are equal:	
When UMKC shoots more free throws:	
When opponent shoots more free throws:	
When free throw attempts are equal:	0-1

THE SUMMIT LEAGUE STANDINGS

	SUI	иміт	-	ονι	RALL	
School	W	L	<u>%</u>	W	L	<u>%</u>
2-North Dakota St.	7	0	1.000	16	3	.842
4-Western Illinois	6	1	.857	14	4	.778
1-South Dakota St.	5	2	.714	14	6	.700
3-Oakland	3	3	.500	8	12	.400
8-South Dakota	3	4	.429	7	12	.368
6-Fort Wayne	2	4	.333	9	11	.450
7-Kansas City	2	5	.286	5	14	.263
9-Omaha ^	2	6	.250	5	15	.250
5-IUPUI	1	6	.143	6	15	.286
 Ineligible for Leag as of 1/18 	ue lo	ourna	ment			
Vhen UMKC has a hig	her F	T%:_			_3-8	
When opponent has a						
When FT% is equal: _					_0-1	
When UMKC has a hig	her 3	-poin	t FG%: _		3-3	
When opponent has a						
When three-point FG9						S
When UMKC has more	e assis	sts:			3-1	
When opponent has r	nore	assist	s:		2-12	
When assists are equa						Nov
Nhan LINIKC has found					1 2	Stat
When UMKC has fewe When opponent has f		turn	S:		_1-Z	Dak
When turnovers are e						Νον
when turnovers are e	quai				_0-0	Stat
When UMKC has more	e stea	ls:			1-1	Illin
When opponent has r						Dak
When steals are equal	1				1 2	Sou

THIS WEEK'S ACTION

Jan. 17

North Dakota State 78, IUPUI 40, Final Kansas City 68, Oakland 81, Final South Dakota 60, Fort Wayne 62, Final South Dakota St. 59, Western Illinois 53, Final Jan. 19 *South Dakota State vs. IUPUI, 2:00 PM *South Dakota vs. Oakland, 5:00 PM *Kansas City vs. Fort Wayne, 6:00 PM *North Dakota St. vs. Western Illinois, 7:00 PM Omaha vs. CSU Bakersfield, 9:00 PM Jan. 22 Houston Baptist vs. Kansas City, 7:00 PM Jan. 24 *Western Illinois vs. Fort Wayne, 6:00 PM *IUPUI vs. Oakland, 6:00 PM *Omaha vs. South Dakota, 7:00 PM Jan. 26 North Dakota St. vs. South Dakota St., 2:00 PM Western Illinois vs. Oakland, 4:00 PM Omaha vs. Kansas City, 5:15 PM IUPUI vs. Fort Wayne, 6:00 PM

SUMMIT LEAGUE PLAYERS OF THE WEEK

November 12 - Nate Wolters, South Dakota State; November 19 - Nate Wolters, South Dakota State, Corey Petros, Oakland; November 26 - Taylor Braun, North Dakota State; December 3 - Ceola Clark, Western Illinois; December 10 - Taylor Braun - North Dakota State; December 17 - Tony Fiegen, South Dakota State; December 24 - Nate Wolters, South Dakota State; December 31 - Lawrence Alexander, North Dakota State; January 7 - Duke Mondy, Oakland, Terell Parks, Western Illinois; January 14 - Estan Tyler, Kansas City; January 21 -

2012-13 MISCELLANEOUS STATISTICS

Name	DDS	DDR	DD	Start	LTP	LTR	LTA	LTS	CFT
John Burke	1	-	-	1-4	-	-	-	2	-
Fred Chatmon	4	3	2	5-13	2	15	-	6	-
Trevor Franklin	-	-	-	-	-	-	-	-	-
Trinity Hall	1	-	-	3-5	1	2	-	2	1-2
Caleb Johnson	-	-	-	0-1	-	1	-	-	-
Nelson Kirksey	8	-	-	2-6	2	4	-	8	2-6
Kirk Korver	5	-	-	4-9	1	-	1	4	4-7
Brad Reid	-	-	-	-	-	3	-	-	-
Nate Rogers	5	-	-	4-8	2	-	2	6	4-4
Thomas Staton	12	-	-	1-5	5	-	3	7	9-11
Alton Tanner	1	-	-	0-3	-	-	-	4	-
Estan Tyler	10	-	-	4-13	7	-	13	4	11-13
Aaron Washington	-	-	-	1-2	-	-	1	1	-
Mason Wedel	-	-	-	-	-	-	-	2	-
Totals	47	3	2						31-43

Key - DDS (double digit scoring); DDR (double digit rebounding); DD (double-doubles); Start (record as a starter); LTP (led team in points); LTR (led team in rebounding); LTA (led team in assists); LTS (led team in steals); CFT (clutch free throws - final three minutes of regulation and overtime in a 10-point game)

UMKC's biggest halftime lead 22 vs. Lincoln (11/13/12) UMKC's biggest halftime lead in a loss 3 vs. Albany (11/17/12) UMKC's biggest halftime deficit 35 at Ohio State (11/23/12) UMKC's biggest halftime deficit in a win 4 at South Dakota (1/12/13) UMKC's biggest overall lead 35 vs. Lincoln (11/13/12) UMKC's biggest overall deficit 52 at Louisville (12/8/12) UMKC's biggest margin of victory 35 vs. Lincoln (11/13/12) UMKC's biggest margin of defeat 52 at Louisville (12/8/12) UMKC's biggest lead in a loss 5 vs. Albany (11/17/12) UMKC's biggest deficit overcome in a win 9 twice, last at South Dakota (1/12/13)





Matt BROWN Head Coach - 6th Season Shippensburg University, 1994

Matt Brown enters his sixth season as the head coach of the UMKC men's basketball program. Brown joined the 'Roos as the eighth head coach in school history on April 12, 2007.

After his first five seasons as head coach, Brown guided UMKC to a 56-98* overall record and coached eight players to all-Summit League recognition. Former forward Dane Brumagin was a second team all-league honoree and Reggie Hamilton was an all-newcomer team selection in 2007-08, before Brumagin and Jay Couisnard were honorable mention all-league honorees in 2008-09 and 2009-10, respectively. Couisnard was also chosen to The Summit League All-Newcomer Team. In 2010-11, Cousinard was named second-team all-league, while Spencer Johnson was an honorable mention selection and Reggie Chamberlain was on the All-Newcomer Team. Chamberlain was also an honorable mention selection in 2011-12.

The 'Roos battled injuries in 2011-12 and finished with a 10-21 overall record, just missing the Summit League Tournament. They did claim the Upper Division Title at the Chicago Invitational, the first tournament win for the program since 1991.

The 2010-11 season was Brown's best on the sidelines, posting his first winning record at 16-14 overall, and 9-9 in the Summit League for a sixth place finish. The 'Roos also posted the third-most home wins in school history, going 11-4 in Kansas City, and the third-most overall wins in program history.

In 2009-10, Brown guided the 'Roos to a 12-18 overall record and a 6-12 mark in Summit League play, as the squad advanced to the to The Summit League Tournament for the second time in three years. UMKC opened the year strong by posting a 6-4 record over its first 10 contests and an 8-6 mark through the first half of the season. Four of the eight victories came on the road, which included a 102-87 victory at Houston Baptist where the team tied the school record for free throw makes (38).

In 2008-09, Brown's squad picked up a pair of early season victories over Missouri Valley Conference foes Wichita State and Bradley. The win over the Shockers was the first for the program in Wichita and it was the second straight in the series over WSU. Two games later, Brown led his squad to a 73-61 win over Bradley in the CBE Classic. It was the first time since 2001-02 and just the third time in school history that UMKC had defeated consecutive MVC opponents in the same season.

During his first season on the sidelines, Brown guided the 'Roos to an 11-21 overall record. He secured the first victory of his head coaching career on Nov. 13 with a 79-75 win over Washburn. Brown's squad showed flashes of being a potent offensive team in year one, as the squad scored 105 points at Oakland. In addition, his team was was the most prolific three-point shooting squad in school history, finishing with

a record 283 three-point field goals and 739 three-point attempts.

Off the court, Brown's players have excelled in the classroom as 13 student-athletes have earned academic all-league honors and seven student-athletes have been named to the Commissioner's List of Academic Excellence. In addition, under Brown's tutelage, Brumagin became the first UMKC basketball student-athlete to be named a semifinalist for the prestigious Lowe's Senior CLASS Award.

Brown joined the 'Roos with an impressive resume, as he led teams to the post season in seven of his 10 years as an assistant coach. He guided squads to three NCAA Tournament and four National Invitational Tournament (NIT) appearances during his stints at Richmond and West Virginia as a key member of head coach John Beilein's staff.

While in Morgantown, Brown helped the Mountaineers advance to their first Big East Tournament Championship game in 2005, and they carried their momentum to the NCAA Tournament Elite Eight. A year later, WVU advanced to the NCAA Sweet 16 with a 22-11 mark and in 2006-07, with a young squad, West Virginia claimed the NIT Championship, finishing the year with a 27-9 overall record.

At WVU, Brown was responsible for the recruitment of student-athletes, as well as serving as the compliance representative for the men's basketball program. He also oversaw the development of the post players, in addition to serving as a cademic mentor to players on the team.

Before moving to West Virginia, Brown served as an assistant coach at the University of Richmond under Beilein from 1997-2002. Their 1997-98 squad posted a 23-8 overall record and secured an NCAA Tournament berth. With the Spiders, Brown led the development of the post players and he oversaw the underclassmen recruiting.

Prior to joining Beilein's staff, Brown spent three years under the tutelage of Billy Donovan at Marshall University and the University of Florida. Serving as an administrative assistant at both universities, Brown handled mailouts to underclassmen and assisted with the day-to-day operations of both programs.

Brown started his coaching career at his alma mater, Shippensburg University, as a student assistant. He played for the Red Raiders from 1991-93 after transferring from Northern Kentucky University, where he suited up from 1988-90. Brown received his bachelor of arts degree in history from Shippensburg in 1994.

Brown and his wife, Nikki, have seven children, Ally, Gabe, Coen, Cade, Conner, Molly and Raleigh, and they reside in Kansas City, Mo.

Non-Conference Games	31-45
At Home	18-13
On Road	_ 9-26
Neutral	4-6
	38-42
Swinney Recreation Center	20-19
Municipal Auditorium	16-19
Kemper Arena	2-4
In Conference Tournament	
In Overtime	3-7

* Later forfeited four games due to sanctions.

COACH BROWN VS. ALL OPPONENTS

ALL OPPONENTS	
Albany Appalachian State	0-1
Appalachian State	0-1
ArizonaArkansas Tech	0-1
Arkansas Tech	1-0
Bradley	1-1
Canisius	1-0
Centenary	7-1
Centenary Central Arkansas	2-1
Eastern Washington	
Florida	- 0-1
Florida Florida Atlantic Florida Gulf Coast	_ 1 1
Florida Cult Coast	_ 1-1
Houston Baptist	20
Idaha Stata	
Idaho State	2
Iowa State	
IPFW	4-0
	_ 3-10
Kansas	0-3
Kansas State Lincoln University	0-2
Lincoln University	2-0
Louisville	0-1
Longwood	1-0
Loyola Chicago	1-1
Michigan State	0-1
Missouri	0-2
Nebraska	0-1
Nebraska-Omaha	1-1
New Mexico	0-1
Norfolk State	1-0
North Dakota	4-1
North Dakota State	3-8
Northern Arizona	0-1
Northern Iowa	0-1
Northwestern	0-1
Northwest Missouri State Oakland	0-1
Oakland	0-12
Ohio State	0-1
Ohio State Oral Roberts	0-10
Richmond	0-1
Saint Louis	0-1
Soton Hall	0.1
South Dakota	1-2
South Dakota South Dakota State Southeast Missouri State	4-7
Southeast Missouri State	2-1
SIU Edwardsville	2-1
Southern Utah	4-6
Truman State	20
Utah Valley	<u> </u>
UTSA	0-2
Washburn	1-0
Western Illinois	1-0 4-7
Wights State	
	2-2
Wisconsin	
Wofford	1-0
Wright State	0-1
	OUIZAT
TEAM HIGHS UNDER BRO	
Points 105 at Oakland, 12	/6/07

Points	_ 105 at Oakland, 12/6/07
FG	36 at Oakland, 12/6/07
FGA	77 at Oakland, 12/6/07
FG%642 (34-5	3) vs. Longwood, 11/26/11
3FG _ 16, twice, la	st vs. Longwood, 11/26/11
3FGA	_ 39 vs. Oakland, 12/4/08
3FG%667 (16-2	4) vs. Longwood, 11/26/11
FT 38 at	Houston Baptist, 12/12/09
FTA 47 at	Houston Baptist, 12/12/09
FT% 1.000 (1	19-19) at Oakland, 2/28/09
Rebounds	_47, vs. Lincoln, 11/13/12
Assists2	25 vs. Longwood, 11/26/11
Steals 14	vs. Truman State, 11/14/09
Blocks 8 vs. N	orth Dakota State, 2/14/08
Turnovers 26 vs	s. Arkansas Tech, 11/24/07
	26 at Kansas, 1/5/11
Fouls	32 at Kansas, 11/16/08

BROWN'S CAREER WIN-LOSS BREAKDOWN

Overall	61-112*
At Home	38-42
On Road	19-64
Neutral	4-6
League Games	30-67
At Home	20-29
On Road	10-38
Neutral	0-0



3 - John BURKE Guard 6-3 * 205 * Freshman-HS Atlanta, Ga.

Hargrave Military/North Springs HS

Superlative Stats		
-	Season	Career
Double Figure Points:	-	-
20+ Points:	-	-
Double Figure Rebounds:	-	-
Double-Doubles:	-	-

PLAYER NOTES

TRENDS

- Tallied career-bests of 15 points and 17 minutes vs. Utah Valley last week.

- Averaging 8.4 minutes this season. Has scored in five games this year.

OTHER NOTES

- Scored all eight of his points in the final three minutes in the exhibition game vs. Ottawa, including two fast-break dunks.

2012-13 --

High School -- Attended Hargrave Military Academy (Prep School), after four years at North Springs High School... A first-team all-state and all-conference selection as a senior, he averaged 28 points, five rebounds, three assists, and two steals per game ... He also served as the team captain, earned Offensive Player of the Year and Coca Cola Athlete honors... He led the team in free throw shooting three consecutive seasons, and earned Offensive Player of the Year and first-team all-conference accolades as a junior as well, averaging 27 points, five boards, two assists and two steals a game... Also earned honorable mention all-conference as a sophomore... He holds the school record for points in a career, as well as the single game scoring record with 56 points... Played for the New England Storm (four years) and Team Georgia Elite (two years) in AAU ball each summer... Has a second degree black belt in Taekwondo... A good student as well, he earned Greater North Fulton County Civic, Academic, Athletic Award.

Personal -- Born August 3, 1992 in New Orleans, La... Son of David and Maureen Burke... He has two younger siblings, Dan and Shauna... Majoring in business.

2012-13 GAME-BY-GAME

igns																	
	Date	Opp.	GS	Min.	FG-A	PCT	3-PT	PCT	FT-A	PCT	O-D-T	PF	A	то	в	s	PTS
	N9	at Seton Hall		4	0-0	.000	0-0	.000	0-0	.000	0-1-0	0	0	0	0	0	0
	N13	Lincoln		14	2-2	1.000	0-0	.000	2-2	1.000	1-3-4	1	0	2	0	0	6
	N17	vs. Albany		DNP													
	N18	vs. Norfolk St.		DNP								_	_	-	_		
	N23	at Ohio St.		11	0-6	.000	0-3	.000	0-0	.000	0-0-0	2	0	0	0	0	0
	N29	IUPUI		4	0-2	.000	0-2	.000	0-0	.000	0-0-0	0	0	1	1	0	0
	D1	W. Illinois		DNP	~ 1	000	~ ~			000		•	•	~	~		~
	D5	at N. Dakota		3	0-1	.000	0-0	.000	0-0	.000	0-0-0	0	0	0	0	1	0
	D8	at Louisville		9	0-4	.000	0-2	.000	2-2	1.000	1-0-1	2	0	0	0	0	2 0
	D16	App. St.	*	5	0-0	.000	0-0	.000	0-0	.000	0-1-1	2	0	0	0	0	
	D19 D22	Iowa St. SEMO	*	13 8	0-0 1-2	.000 .500	0-0 1-2	.000 .500	0-0 0-0	.000. .000	0-1-1 0-1-1	1 0	1 0	1 1	0 0	1 0	0 3
	D22 D29	at K-State	*	0 7	1-2	.500	0-0	.000	0-0	.000	0-0-0	2	0	3	1	0	2
	D23 D31	at Omaha		8	0-0	.000	0-0	.000	0-0	.000	0-1-1	2	0	1	0	0	0
	J3	SDSU		8	0-0	.000	0-0	.000	0-0	.000	0-0-0	2	0	0	0	0	0
	J5	NDSU		10	0-0	.000	0-0	.000	0-0	.000	0-0-0	2	õ	1	0	ō	0
	19 19	Utah Valley	*	17	6-9	.667	3-4	.750	0-0	.000	0-0-0	2	õ	2	Ö	1	15
	J0 J12	at USD	*	5	0-1	.000	0-1	.000	0-0	.000	0-0-0	1	õ	1	õ	ō	0
ns	J12 J17	at Oakland		DNP	0-1	.000	0-1	.000	0-0	.000	0-0-0	1	0	1	0	0	0
	J11 J19	at IPFW		DINI													
	J10 J22	Hou. Bap.															
	J26	Omaha															
	J20 J31	at NDSU															
	J01 F2	at SDSU															
	F6	at Hou. Bap.															
	F9	USD															
	F14	IPFW															
	F16	Oakland															
	F23	at TBA															
	F28	at W. Illinois															
	M2	at IUPUI															
	1412	al IOF 01															
STATISTICS																	
Total	3-E	oint				R	ebou	nds-	1								
PGSMin Avg FGFGA Pct	FGF	GA Pot 1	FT.	FTA	Pet (Off D	ofT	of As	ימ' או	F FO	Ast T	O B	11- 5	1 T	Pte	Ā٦	707
	- ~ - `				000												
5 5 126 8.4 10 30 .333	4	15.267	4	5	.800	2	9 1	т U.	7 19	0	1 1	3	2	3	28	J	.9

Rebounds: -

Season Highs

Points: -


FGM: -	
FGA: -	
3FGM:	
3FGA: -	
FTM: -	
FTA: -	
Assists: -	
Steals: -	
Blocks: -	
Minutes: -	

Year 2012-13

RASKETRALL

Career Highs	
Points: -	
Rebounds: -	
FGM: -	
FGA: -	
3FGM:	
3FGA: -	
FTM: -	
FTA: -	
Assists: -	
Steals: -	
Blocks: -	
Minutes: -	

CAREER STATISTICS



21 - Fred CHATMON Forward/Center 6-9 * 230 * Junior-2L Cleveland, Ohio Garfield Heights HS

Superlative Stats

	Season	Career
Double Figure Points:	4	5
20+ Points:	1	1
Double Figure Rebounds:	3	3
Double-Doubles:	2	2
3+ Blocks	3	4

Season Highs

Points: 20, vs. IUPUI, 11/29/12
Rebounds: 16, at Kansas State, 12/29/12
FGM: 8, vs. IUPUI, 11/29/12
FGA: 12, vs. IUPUI, 11/29/12
3FGM: -
3FGA: 1, twice, last vs. Utah Valley, 1/9/13
FTM: 4, twice, last vs. North Dakota St., 1/5/13
FTA: 10, vs. IUPUI, 11/29/12
Assists: 2, vs. Appalachian St., 12/16/12
Steals: 3, vs. Norfolk St., 11/18/12
Blocks: 4, vs. IUPUI, 11/29/12
Minutes: 32, twice, vs. SEMO, 12/22/12

Career Highs

Points: 20, vs. IUPUI, 11/29/12
Rebounds: 16, at Kansas State, 12/29/12
FGM: 8, vs. IUPUI, 11/29/12
FGA: 12, vs. IUPUI, 11/29/12
3FGM:
3FGA: 1, seven times, last vs. Utah Valley, 1/9/13
FTM: 4, twice, last vs. North Dakota St., 1/5/13
FTA: 10, vs. IUPUI, 11/29/12
Assists: 2 vs. Appalachian St., 12/16/12
Steals: 3, vs. Norfolk St., 11/18/12
Blocks: 4, vs. IUPUI, 11/29/12
Minutes: 32, twice, vs. SEMO, 12/22/12

CAREER STATISTICS

			Total	3-Point		Rebounds					
Year	GP GS Min	Avg FG	FGA Pct	FGFGA Pct	FTFTA Pct	Off Def Tot Avg	PF FO	Ast TO I	Blk Stl	Pts	Avg
2009-10						16 23 39 1.5					
2011-12	26 2 313	12.0 37	65.569	0 4.000	5 13.385	27 51 78 3.0	40 0	2 28	9 10	79	3.0
2012-13	19 18 461	24.3 56	106 .528	0 2.000	24 48 .500	39 98 137 7.2	50 1	4 31	25 11	136	7.2
TOTAL	71 221006	14.2 119	224 .531	0 7.000	41 84 .488	82 172 254 3.6 12	21 1	8 80	40 24	279	3.9

PLAYER NOTES

TRENDS

- Has set his career-high six times this season in rebounding, including 16 vs. Kansas State.
- Has set a career-high in minutes six times already this season.
- His two double-doubles make him the only player on the roster with multiple double-doubles.
 Has shot 48 free throws this season, and only 36 his previous two years combined.
- OTHER NOTES

- Was able to participate in his first offseason this past year after being injured the previous two.

2012-13 --

Date Op N9 at S

N13

N17 vs. N18 vs. N23 at 0

N29

D1 W. D5 at

D8 D16

D19

D22

D29

D31

J3

J5

J9

J12

117

J19

J22

J26 J31

F2

F6

F9

F14 F16

F23

F28

M2

2011-12 -- Played in 26 games overall, starting two... Sat out the 1st, 5th, 7th, 19th and 20th games due to nagging injury... Set a then careerhigh with seven boards and tallied eight points at Oakland (12/3) and New Mexico (12/22)... Finished the season strong with a career-best 10 points and seven boards vs. IPFW (2/25).

2010-11 -- Sat out the season due to injury.

2009-10 -- Played in 26 games on the year, starting two contests... averaged 2.5 points and 1.5 rebounds in 8.9 minutes per game... shot .491 (26-53) from the floor and .522 (12-23) from the charity stripe... also registered six blocks, which are tied for the eighth most by a freshman in UMKC history... scored a seasonhigh eight points on 4-of-8 shooting in his first collegiate game in the win over Truman State (11/14)... grabbed a season-high six rebounds and swatted a pair of shots against Wichita State (12/9)... made his first collegiate start in the road game at Southern Utah (1/30).

High School -- First team all-conference

selection as a senior at Garfield Heights High School, which is one of the premiere programs in the state of Ohio... averaged 11.0 points, 5.0 rebounds and two blocks per game ... led GHHS to a 19-4 overall record and a 10-0 mark in the Northeast Ohio Conference... team was ranked No. 1 in the preseason and throughout much of the 2008-09 season... was ranked as the 56th best player in the state of Ohio in the class of 2009... McDonald's all-America nominee... Third Team all-Area Northeast Ohio selection by ESPN.com RISE... top-25 performer at the Sonny Johnson top-100 Showcase Report... also earned first team all-conference honors as a junior while attending John F. Kennedy High School in Cleveland, where he played from a freshman to junior... average 19.0 points, 8.5 rebounds and 4.0 blocks as a junior at JFK.

Personal -- Born on Dec. 1, 1990... son of Kimberly Chatmon... has seven siblings, Ricardo, Myron, Freddie, Courtney, Sharda, Freddie and Sherron... majoring in general studies.

		2	01	2-	13	G	AN	1E-	-B)	/-G	A	Μ				
è	Opp.	GS	Min.	FG-A	PCT	3-PT	PCT	FT-A	PCT	O-D-T	PF	A	то	В	S	PTS
	at Seton Hall		18	4-8	.500	0-0	.000	1-6	.167	2-6-8	1	0	2	1	0	9
	Lincoln	*	12	1-2	.500	0-0	.000	2-3	.667	1-5-6	2	0	2	3	0	4
	vs. Albany	*	25	2-6	.333	0-0	.000	0-0	.000	3-5-8	4	0	3	1	0	4
	vs. Norfolk St.		26	1-2	.500	0-0	.000	3-6	.500	1-4-5	2	0	0	2	3	5
	at Ohio St.	*	17	2-6	.333	0-0	.000	1-2	.500	1-2-3	2	0	3	1	0	5
	IUPUI	*	28	8-12	.667	0-1	.000	4-10	.400	7-2-9	2	0	0	4	1	20
	W. Illinois	*	25	3-6	.500	0-0	.000	0-0	.000	1-4-5	4	1	3	2	1	6
	at N. Dakota	*	30	4-8	.500	0-0	.000	2-2	1.000	4-9-13	2	0	1	0	0	10
	at Louisville	*	17	1-3	.333	0-0	.000	0-0	.000	1-3-4	3	0	0	1	0	2
	App. St.	*	20	2-2	1.000	0-0	.000	0-0	.000	1-2-3	3	2	2	1	0	4
	Iowa St.	*	32	4-8	.500	0-0	.000	0-0	.000	2-5-7	1	0	2	1	0	8
	SEMO	*	32	4-10	.400	0-0	.000	3-3	1.000	5-8-13	2	0	0	1	0	11
	at K-State	*	29	4-8	.500	0-0	.000	1-4	.250	4-12-16	3	0	4	2	1	9
	at Omaha	*	25	3-5	.600	0-0	.000	1-2	.500	1-7-8	2	0	1	0	2	7
	SDSU	*	26	2-3	.667	0-0	.000	0-0	.000	1-5-6	3	0	0	1	1	4
	NDSU	*	22	2-2	1.000	0-0	.000	4-6	.667	1-4-5	2	1	2	3	1	8
	Utah Valley	*	19	1-3	.333	0-1	.000	1-2	.500	0-6-6	3	0	3	1	0	3
	at USD	*	28	5-6	.833	0-0	.000	0-0	.000	1-5-6	5	0	0	0	1	10
	at Oakland	*	29	3-6	.500	0-0	.000	1-2	.500	2-4-6	4	0	3	1	0	7
	at IPFW															
	Hou. Bap.															
	Omaha															
	at NDSU															
	at SDSU															
	at Hou. Bap.															
	USD															
	IPFW															
	Oakland															
	at TBA															
	at W. Illinois															
	at IUPUI															

Website: UMKCKangaroos.com Twitter: @TheUMKCRoos



5 - Trevor FRANKLIN Forward 6-6 * 180 * Freshman-Rs Oakland Park, Fla. Northeast HS

Superlative Stats		
	Season	Career
Double Figure Points:	-	_
20+ Points:	-	-
Double Figure Rebounds:	-	-
Double-Doubles:	-	-

PLAYER NOTES

TRENDS

- Scored his first collegiate bucket against Lincoln (Mo.). Followed with his second vs. No. 3 Ohio State. - Has seen action in eight games, recording career-highs in points and minutes vs. Utah Valley.

OTHER NOTES

- Redshirted last season due to injury, did not play in the exhibition contest.

2012-13 --

2011-12 -- Redshirt season.

High School -- Franklin played at Northeast High School in Oakland Park, Fla. for head coach Gerald Gillan, where he helped the Hurricanes to a 18-6 record as a senior ... He posted 12.9 points per game, while grabbing 7.3 rebounds and dishing out 3.6 assists per game that season... He earned all-district honors three years, and was the team captain as a senior... Averaged 10.4 ponts and 4.2 boards per contest as a junior with a 20-6 mark, helped the team to 17-6 record as a sophomore, and was the first freshman player to start in school history... He led Northeast to a district title in one of the state's most competitive districts as a sophomore, and second place finishes as both a junior and senior... He also developed his skills on one of the nation's most renowned AAU programs for three years, Florida's Team Breakdown, coached by Kenny Gillan.

Personal -- Born September 4, 1992... Son of Sonia Terry... Has one sibling, Markale Dallas... Majoring in business and entrepreneurship.

Date N9	opp. at Seton Hall	GS	Min. 9	FG-A 0-2	PCT .000	3-PT 0-0	PCT .000	FT-A 0-0	PCT .000	О-Д-Т 0-0-0	PF 0	A 0	TO 1	B 0	
N13	Lincoln		12	1-3	.333	0-1	.000	4-4	1.000	0-0-0	0	0	0	0	
N17	vs. Albany vs. Norfolk St.		DNP												
N18 N23	at Ohio St.		DNP 5	1-1	1.000	0-0	.000	0-0	.000	0-0-0	0	0	1	0	
N29	IUPUI		DNP	1-1	1.000	0-0	.000	0-0	.000	0-0-0	0	0	1	0	
D1	W. Illinois		DNP												
D5	at N. Dakota		3	0-1	.000	0-1	.000	0-0	.000	0-1-1	0	0	1	1	
D8	at Louisville		DNP												
D16	App. St.		DNP												
D19	Iowa St.		DNP												
D22	SEMO		DNP												
D29	at K-State		DNP												
D31 J3	at Omaha SDSU		DNP 1	0-0	.000	0-0	.000	0-0	.000	0-0-0	0	0	0	0	
]3]5	NDSU		21	0-0	.000	0-0	.000	0-0 2-3	.000	0-0-0 1-0-1	0	0	0	0	
J9	Utah Valley		23	3-6	.500	0-3	.000	2-3	1.000	0-0-0	1	0	1	0	
J0 J12	at USD		4	0-1	.000	0-0	.000	0-0	.000	0-0-0	ō	õ	Ō	ŏ	Ì
J17	at Oakland			-							-	-		-	
J19	at IPFW														
J22	Hou. Bap.														
J26	Omaha														
J31	at NDSU														
F2 F6	at SDSU at Hou. Bap.														
F6 F9	аt ноц. вар. USD														
F14	IPFW														
F16	Oakland														
F23	at TBA														
F28	at W. Illinois														
M2	at IUPUI														
-															
3	Point GA Pct I			_	Re	ebou	nas-	1_							
· FCF	7 . A Det 1		L	Dati	1155 1	AF 11/2	- π.	- DI		Act T		,,,,,,,,,,,,,,,,,,,,,,,,,,,,,,,,,,,,,,,		Ute	- 7

Season Highs

Points: -Rebounds: -FGM: -FGA: -3FGM: --3FGA: -FTM: -FTA: -Assists: -Steals: -Blocks: -Minutes: -

Year

2012-13

5.8 A S K E T B A L L


Career Highs	
Points: -	
Rebounds: -	
FGM: -	
FGA: -	
3FGM:	
3FGA: -	
FTM: -	
FTA: -	
Assists: -	
Steals: -	
Blocks: -	
Minutes: -	

CAREER STATISTICS

GP GS Min Avg

9.8

8 0 78



23 - Trinity HALL Forward 6-7 * 210 * Junior-2L Kansas City, Kan. Wyandotte HS

Superlative Stats

	Season	Career
Double Figure Points:	1	25
20+ Points:	-	2
Double Figure Rebounds:	-	1
Double-Doubles:	-	1

Season Highs

Points: 11, vs. Norfolk St., 11/18/12
Rebounds: 7, at North Dakota, 12/5/12
FGM: 4, vs. Norfolk St., 11/18/12
FGA: 9, at Ohio St., 11/23/12
3FGM: 1, twice, at North Dakota, 12/5/12
3FGA: 4, vs. Western Illinois, 12/1/12
FTM: 5, vs. IUPUI, 11/29/12
FTA: 6, vs. IUPUI, 11/29/12
Assists: 3, vs. Lincoln (Mo.), 11/13/12
Steals: 1, five times, at North Dakota, 12/5/12
Blocks: 2, twice, vs. Western Illinois, 12/1/12
Minutes: 33, vs. Norfolk St., 11/18/12

Career Highs

Points: 27 vs. Canisius, 12/16/11
Rebounds: 10 vs. Western Illinois, 1/19/12
FGM: 12 vs. Canisius, 12/16/11
FGA: 16 vs. Canisius, 12/16/11
3FGM: 3 twice, last vs. North Dakota, 12/7/11
3FGA: 5, 3 times, last vs. South Dakota St., 2/11/12
FTM: 7 vs. Northwest Mo. St., 11/11/11
FTA: 10 twice, last vs. Northwest Mo. St, 11/11/11
Assists: 4 at IUPUI, 2/19/11
Steals: 4 vs. North Dakota State, 2/9/12
Blocks: 4 vs. North Dakota, 12/7/11
Minutes: 43 vs. Wofford, 11/25/11

CAREER STATISTICS

PLAYER NOTES

TRENDS

- Scored the game's first seven points against Norfolk State, and got in double-figures for the only time this season.

Missed eight games due to hand injury. Played at Oakland in first game back (1/17)
 OTHER NOTES

The only player on the roster that has averaged double-figure points during a season in college.
 He was a preseason third-team all-league selection by College Sports Madness.

2012-13 --

2011-12 -- Played all but five games due to injury, scoring double figures 13 times... Ranked second on the team and 28th in the league with 10.0 points per game, and led the club with 4.3 boards per outing... ranked eighth in the conference with 0.7 blocks per game as well... His best game of the year came against Canisius, when he scored a career-best 27 points on 12-of-16 shooting... Had a then career-high nine boards against UNO (Nov. 16)... Scored 16 points against Wofford in Chicago... Scored 18 against North Dakota, a game that he was 3-3 from three-point range and had a career-best four blocks... Tallied his first career double-double, and the first for any UMKC player on the year against Western Illinois (Jan. 19) with 13 points and a career best 10 boards.

2010-11 — Played in 28 games, starting 12... Scored in double figures 11 times... Led team in steals six times, assists twice and points and rebounds once each... Averaged the 10th most points per game, the 8th most rebounds per game, the second most blocks and the sixth most free throws as a freshman in school history... Won the Dunk Contest at the UMKC Basketball Kick-off... Scored 13 in back-to-back games against IPFW and Oakland... notched a then career-high 18 points in the win over North Dakota... started first career game against NDSU, finishing with 14 points... scored a season-high 20 points in the win over Centenary (2/12).

sign on with the 'Roos since Sumner's Brandon Lipsey, who played for the program from 2002-05.

High School -- Two-time Kansas City Kansas Boys First Team all-Conference selection (2009, 2010)... two-time all-KCK selection by the Kansas City Kansan... also was a finalist for the Player of the Year award given by the Kansas City Kansan.. Kansas Basketball Coaches Association Honorable Mention Class 5A all-State honoree as a senior ... selected to play in the 14th annual Hy-Vee/Pepsi All-Star Challenge, where he helped lead Kansas to a win over the Missouri counterparts... notched a pair of 30-point games as a senior against Washington ... also netted 28 points vs. Harman ... tallied a triple-double with 20 points, 13 rebounds and 10 assists against Schlagle... averaged 15 points, five rebounds, three assists and two blocks en route to earning allstate and all-conference honors as a junior ... also has an honorable mention all-conference selection and his team's Newcomer of the Year after averging 11 points, five rebounds and three blocks as a sophomore ... high school coach was Tracy Dyer ... lettered in football (2), track and field (4) and basketball (3) ... member of the National Honor Society and Honor Roll all four years.

Personal -- Born on Dec. 4, 1991... son of Tammy Clary and Jack Hall... has four siblings, Jack, Tami, Skyler and Angelica... Jack played basketball at Independence Community College... majoring in education.

Roo Item -- Is the first player from Kansas City, Kan., to

		2	01	2-	13	G	AN	1E-	-B\	/- G	A	Μ				
Date	Opp.	GS	Min.	FG-A	PCT	3-PT	PCT	FT-A	PCT	O-D-T	PF	A	то	В	S	PTS
N9	at Seton Hall	*	21	1-5	.200	0-1	.000	1-5	.200	1-0-1	2	0	1	0	1	3
N13	Lincoln	*	14	3-4	.750	1-1	1.000	2-2	1.000	0-2-2	3	3	0	0	1	4
N17	vs. Albany	*	16	0-7	.000	0-0	.000	1-2	.500	1-3-4	2	0	1	0	0	1
N18	vs. Norfolk St.		33	4-8	.500	0-1	.000	3-4	.750	0-5-5	1	1	1	2	0	11
N23	at Ohio St.	*	20	0-9	.000	0-3	.000	0-0	.000	3-1-4	0	0	0	1	0	0
N29	IUPUI	*	24	1-6	.167	0-3	.000	5-6	.833	1-2-3	0	1	2	1	1	7
D1	W. Illinois	*	28	0-5	.000	0-4	.000	3-4	.750	2-0-2	3	0	2	2	1	3
D5	at N. Dakota		19	2-6	.333	1-2	.500	1-2	.500	2-5-7	3	0	2	0	1	6
D8	at Louisville		16	3-6	.500	0-1	.000	3-3	1.000	3-1-4	2	0	3	1	0	9
D16	App. St.	*	10	1-3	.333	0-0	.000	2-2	1.000	0-2-2	3	0	1	0	0	4
D19	Iowa St.		DNP													
D22	SEMO		DNP													
D29	at K-State		DNP													
D31	at Omaha		DNP													
J3	SDSU NDSU		DNP DNP													
J5	Utah Valley		DNP													
J9 J12	at USD		DNP													
J12 J17	at Oakland		16	1-3	.333	0-1	.000	0-0	.000	0-2-2	1	1	0	0	1	2
J11 J19	at IPFW		10	1-5	.000	0-1	.000	0-0	.000	0-2-2	1	1	0	0	1	4
J13 J22	Hou. Bap.															
J22 J26	Omaha															
J20 J31	at NDSU															
F2	at SDSU															
F6	at Hou. Bap.															
F9	USD															
F14	IPFW															
F16	Oakland															
F23	at TBA															
F28	at W. Illinois															
M2	at IUPUI															
_/																

	IC DIMIT				
		Total	- 3-Point	Rebounds Pct Off Def Tot Avg PF FO	
Year	GP GS Min	Avg FGFGA Po	ct FGFGA Pct FTFTA	Pct Off Def Tot Avg PF FO	Ast TO Blk Stl Pts Avg
2010-11	28 12 673	24.0 73 180 .40	6 9 57.158 60 90	.667 28 68 96 3.4 66 4	19 43 25 19 215 7.7
2011-12	26 23 725	27.9 93 215 .43	3 22 68 .324 52 85	.612 31 80 111 4.3 72 4	18 59 21 20 260 10.0
2012-13	11 8 216	19.6 16 62.25	8 2 17.118 21 30	.700 13 23 36 3.3 20 0	6 13 7 6 55 5.0
TOTAL	65 431614	24.8 182 457 .39	8 33 142 .232 133 205	.649 72 171 243 3.7 158 8	43 115 53 45 530 8.2

Website: UMKCKangaroos.com Twitter: @TheUMKCRoos



31 - Caleb JOHNSON Forward/Center 6-9 * 215 * Junior-Tr Sacramento, Calif.

Yuba Coll. / El Camino Fundamental HS

Superlative Stats

_	Season	Career
Double Figure Points:	-	-
20+ Points:	-	-
Double Figure Rebounds:	-	-
Double-Doubles:	-	-

Season Highs
Points: -
Rebounds: -
FGM: -
FGA: -
3FGM:
3FGA: -
FTM: -
FTA: -
Assists: -
Steals: -
Blocks: -
Minutes: -

Career Highs

Points: -	
Rebounds: -	
FGM: -	
FGA: -	
3FGM:	
3FGA: -	
FTM: -	
FTA: -	
Assists: -	
Steals: -	
Blocks: -	
Minutes: -	

PLAYER NOTES

TRENDS

- Played limited minutes with 13 games played at the center position. Has scored a career-high six points on two occasions, with points in four games.

OTHER NOTES

- Was the only new player to start in the exhibition game against Ottawa or the opener against Seton Hall.

2012-13 --

7 13.538 0

At Yuba -- Played two seasons at Yuba College for head coach Doug Cornelius... He helped the squad to conference titles in both seasons, going 26-6 as a freshman and a school record 33-4 as a sophomore... During his sophomore season the 49ers took second in the state as well ... Averaged 4.9 points and 3.2 rebounds per game, along with 18 blocks... Shot .593 from the floor (51-86), .745 from the line (35-47), and .417 from three (5-12).

High School -- He played his high school ball at El Camino where he earned most improved player honors three times, and helped head coach Justin Clymo's team to a sectional title as a junior... Johnson played AAU ball for the Nor Cal Pheroes under Jason Berden.

Personal -- Born February 28, 1991 in Sacramento, Calif... Son of Curtis and Camellia Johnson... Has three older siblings, Cerlin, Corey and Christian... Brother Corey played football at Southwest Minnesota State University ... Majoring in liberal arts.

Dete	0	GS		FG-A	PCT	3-PT	PCT	FT-A	РСТ	/-G	PF	A	то	в	S	PTS
N9	Opp. at Seton Hall	*	6	0-0	.000	0-0	.000	0-0	.000	0-1-0	3	0	10	р 0	а 0	0
N13	Lincoln		10	2-3	.667	0-1	.000	2-2	1.000	0-2-2	1	1	3	0	0	6
N17	vs. Albany		DNP													
N18 N23	vs. Norfolk St. at Ohio St.		3 13	0-0 1-1	.000 1.000	0-0 0-0	.000 .000	0-0 2-4	.000 .500	0-0-0 0-2-2	0 1	0 0	0 0	0 0	0 0	0 4
N29	IUPUI		13	0-1	.000	0-0	.000	0-0	.000	0-0-0	0	0	0	0	0	4 0
DI	W. Illinois		2	0-0	.000	0-0	.000	0-0	.000	0-0-0	Ő	Ő	Ő	õ	Ő	Ő
D5	at N. Dakota		6	0-1	.000	0-1	.000	0-0	.000	0-0-0	1	0	0	0	0	0
D8	at Louisville		8	0-0	.000	0-0	.000	0-0	.000	0-0-0	1	0	0	0	0	0
D16 D19	App. St. Iowa St.		15 1	3-5 0-0	.600 .000	0-1 0-0	.000. .000.	0-0 0-0	.000. .000	2-1-3 0-0-0	1 0	0 0	0 0	0 0	1 0	6 0
D13	SEMO		4	0-0	.000	0-0	.000	0-0	.000	0-0-0	1	õ	õ	1	õ	0
D29	at K-State		DNP													
D31	at Omaha		DNP													
J3	SDSU		DNP		1 000	0-0	000		1 000		~	0	0	0	~	
J5 J9	NDSU Utah Valley		3 7	1-1 0-0	1.000 .000	0-0	.000 .000	2-2 0-0	1.000 .000	0-0-0 0-1-1	0	0	0	0	0	4 0
J12	at USD		DNP			00		00		• • •	0	Ũ	Ŭ	Ũ	Ũ	•
J17	at Oakland															
J19	at IPFW															
J22 J26	Hou. Bap. Omaha															
J20 J31	at NDSU															
F2	at SDSU															
F6	at Hou. Bap.															
F9	USD															
F14 F16	IPFW Oakland															
F23	at TBA															
F28	at W. Illinois															
M2	at IUPUI															
					. –	-	-									
3-]	Point				R										-	
3-] FGF 0	Point GA Pct 1 3 .000	F T] 6						∕g P			' O E 4	lk :	Stl 1	Pts 20		7g 1.5



PS

5.8 A S K E T B A L L

Year

|----Total----||---3-H GP GS Min Avg FGFGA Pct FGF 13 1 79 6.1

CAREER STATISTICS



1 - Nelson KIRKSEY Forward/Guard 6-3 * 195 * Junior-Tr Pittsburgh, Pa.

Season Highs

Career Highs

Points: Rebounds: -FGM: -FGA: -3FGM: --3FGA: -FTM: -FTA: -Assists: -Steals: -Blocks: -Minutes: -

Points: -**Rebounds:** -FGM: -FGA: -3FGM: --3FGA: -FTM: -FTA: -Assists: -Steals: -Blocks: -Minutes: -

Jacksonville College / Middle Creek HS

Superlative Stats		
	Season	Career
Double Figure Points:	8	8
20+ Points:	-	-
Double Figure Rebounds:	-	-
Double-Doubles:	-	-

PLAYER NOTES

TRENDS

- Leads all the newcomers in scoring with 7.6 ppg.

- Scored a career-high 18 points on 8-of-8 shooting vs. Appalachian State in a career-best 31 minutes. - In the last five games, he has started four times and averaging 8.0 points and 3.2 boards a contest.

> Marenco... Has four siblings, Ladonn, LaKeysha, Raven and Neely... Majoring in liberal arts.

OTHER NOTES

2012-13 --

At Jacksonville College -- Played at Jacksonville College in Texas for head coach Jody Bailey ... As a freshman he averaged 13.3 points and 5.2 boards per game, while shooting 54 percent from the floor ... He ranked third in the conference in steals with 74... As a sophomore, he tallied 11.8 points and 4.7 rebounds per outing and shot 58 percent from the field, earning Defensive Player of the Year and honorable mention all-conference honors... He led the squad to a semifinal appearance in the Region XIV Tournament, upsetting No. 1 seeded Paris J.C. in the second round... During the tournament run, he averaged 20 points, 7.6 boards, 2.6 assists and 3.0 steals per game to earn all-tournament team accolades.

High School -- Originally from Pittsburgh, he moved to Raleigh, N.C. before his sophomore year of high school where he attended Middle Creek... He also played for the Garner Road Bulldogs AAU team, along with two other Division I players.

Personal -- Born August 18, 1989 in Pittsburgh, Pa... Son of Nelson James Kirksey III and Robin

		2	01	2-	13	G	AN	1E-	-B\	/- G	ίA	M	Ξ			
Date	Opp.	GS	Min.	FG-A	PCT	3-PT	PCT	FT-A	PCT	O-D-T	PF	A	то	В	S	PTS
N9	at Seton Hall		16	1-3	.333	0-1	.000	1-3	.333	0-0-0	0	1	1	0	3	3
N13	Lincoln		17	3-5	.600	0-0	.000	2-2	1.000	3-2-5	0	1	1	0	0	8
N17	vs. Albany		15	1-3	.333	0-1	.000	1-3	.333	0-1-1	3	0	1	0	1	3
N18	vs. Norfolk St.		7	0-1	.000	0-0	.000	1-3	.333	0-1-1	1	0	1	0	0	1
N23	at Ohio St.		18	0-3	.000	0-0	.000	1-2	.500	0-4-4	3	0	1	0	1	1
N29	IUPUI		12	2-5	.400	1-2	.500	0-0	.000	0-4-4	2	2	2	0	0	5
D1	W. Illinois		16	2-3	.667	1-1	1.000	6-8	.750	1-2-3	1	0	0	0	1	11
D5	at N. Dakota	*	24	4-7	.571	0-0	.000	2-5	.400	3-4-7	3	0	0	0	0	10
D8	at Louisville	*	21	3-5	.600	0-2	.000	3-7	.429	3-3-6	1	1	2	0	3	9
D16	App. St.		31	8-8	1.000	0-0	.000	2-3	.667	1-2-3	3	0	5	1	3	18
D19	Iowa St.	*	28	4-6	.667	1-2	.500	2-2	1.000	0-2-2	2	2	2	0	2	11
D22	SEMO	*	19	3-7	.429	0-1	.000	0-1	.000	2-1-3	0	1	0	0	0	6
D29	at K-State		DNP									-	_	_		
D31	at Omaha		21	4-9	.444	1-4	.250	1-1	1.000	1-3-4	1	0	2	0	1	10
JЗ	SDSU		23	5-8	.625	2-3	.667	0-0	.000	1-5-6	3	1	3	0	0	12
J5	NDSU	*	22	1-3	.333	0-1	.000	0-2	.000	0-3-3	1	0	1	1	0	2
J9	Utah Valley	*	30	4-11	.364	0-1	.000	2-2	1.000	1-2-3	1	1	0	0	1	10
J12	at USD	*	17	3-3	1.000	0-0	.000	0-0	.000	1-0-1	2 2	1 0	0	0 0	0 0	6
J17	at Oakland at IPFW	^	29	4-8	.500	1-3	.333	1-1	1.000	1-2-3	2	0	4	0	0	10
J19 J22																
J22 J26	Hou. Bap. Omaha															
J20 J31	at NDSU															
F2	at SDSU															
F6	at Hou. Bap.															
F9	USD															
F14	IPFW															
F16	Oakland															
F23	at TBA															
F28	at W. Illinois															
M2	at IUPUI															
_					_											
	Point				R	e bou	nds-									
FGF	GA Pct 1	FTI	TA	Pct	Òff D	ef T	ot Av	rg P	F FO	Ast 1	IO E	31k	St1	Pts	Āν	q
		25		.556	18		39 3.	-			26	2	16	136		.6
7	44.910	40	40	.000	10	41 0	5 3.	5 28	0	11 2	0	4	10	130	1	.0

CAREER STATISTICS

					7	otal		3-	Poir	t				F	lebo	ound	ls								Avg
Year	GP	GS	Min	Avg	FGF	'GA	Pct	FGF	GA	Pct	FTF	ТА	Pct	Off 1	Def	Tot	Avg	PF	FO	Ast	то	Blk	Stl	Pts	Avg
2012-13	18	8	366	20.3	52	98	.531	7	22	.318	25	45	.556	18	41	59	3.3	29	0	11	26	2	16	136	7.6



44 - Kirk KORVER

Forward/Center 6-7 * 220 * Junior-2L Pella, Iowa Pella HS

Superlative Stats

	Season	Career
Double Figure Points:	5	18
20+ Points:	-	0
Double Figure Rebounds:	-	0
Double-Doubles:	-	0

Season Highs

Points: 17, vs. Lincoln (Mo.), 11/13/12
Rebounds: 5, five times, vs. Kansas State, 12/29/12
FGM: 6, vs. Lincoln (Mo.), 11/13/12
FGA: 11, vs. Albany, 11/17/12
3FGM: 5, vs. Lincoln (Mo.), 11/13/12
3FGA: 9, vs. Albany, 11/17/12
FTM: 7, vs. Albany, 11/17/12
FTA: 8, vs. Albany, 11/17/12
Assists: 4, at South Dakota, 1/12/13
Steals: 2, twice, vs. IUPUI, 11/29/12
Blocks: 2, twice, at Omaha, 12/31/12
Minutes: 32, twice, at South Dakota, 1/12/13

Career Highs

Points: 18 vs. Western Illinois, 1/19/12
Rebounds: 9, vs. North Dakota, 12/7/11
FGM: 6, vs. Lincoln (Mo.), 11/13/12
FGA: 12, vs. Oral Roberts, 12/28/11
3FGM: 5, vs. Lincoln (Mo.), 11/13/12
3FGA: 9 vs. Oral Roberts, 12/28/11
FTM: 7, twice, vs. Albany, 11/17/12
FTA: 9 at Oral Roberts, 1/28/12
Assists: 4, at South Dakota, 1/12/13
Steals: 3 vs. Wofford, 11/25/11
Blocks: 2 twice, vs. Albany, 11/17/12
Minutes: 37, vs. Western Illinois, 1/19/12

CAREER STATISTICS

		I	Total FGFGA Pc	3-Poi	nt			R	ebound	s						
Year	GP GS Mi	Avg İ	FGFGA Pc	FGFGA	Pct	FTFTA	Pct	Òff D	ef Tot .	Avg P	Р	Ast	то	Blk Stl	Pts	Avg
2009-10	30 1 40	13.6	45 109.413	3 27 7	0.386	22 28	.786	27	22 49	1.6 5	53 0	13	25	3 13	139	4.6
2011-12	31 29 80	25.8	80 181.442	31 9	8.316	44 59	.746	34	86 120	3.9 8	36 3	24	34	9 15	235	7.6
2012-13	19 13 44	23.4	38 94.404	24 6	9.348	26 30	.867	16	43 59	3.1 3	32 0	13	30	7 10	126	6.6
TOTAL	80 43 165	1 20.6 1	163 384.424	82 23	7.346	92 117	.786	77 1	51 228	2.912	71 3	50	89	19 38	500	6.3

PLAYER NOTES

TRENDS

- Has averaged 6.2 points per game in his last five outings.

OTHER NOTES

- Playing his natural position at forward this season after being forced to play center last year due to injuries.

2012-13 --

2011-12 -- Played in every game, starting all but two and scoring double figures in nine... Ranked fourth on the team with 7.6 points per game... Also pulled down 3.9 boards per contest to rank third on the squad... He hit multiple three-pointers in 10 games, and at least one three in 19 games... Also shot 74.6 percent from the line, ranking fourth... Set a career-high with nine boards against North Dakota (12/7)... Had a career-high 18 points vs. Western III. (1/19/12)... Earned Commissioner's List of Academic Excellence and Academic All-League honors for his work in the classroom.

2010-11 -- Sat out the season due to injury.

2009-10 -- Played in all 30 games with one start... His .386 three-point field goal percentage ranked as the fourth best mark by a freshman in UMKC history... He also tied for ninth in three-point attempts, ninth in three point makes and 10th in field goal percentage... Reached double figures in four games on the year and scored eight or more points in 10 contests... Made at least one three-pointer in 16 contests and connected on two or more in nine games... Opened his career by making S-of-7 shot attempts (2-4 3PT) en route to 12 points in a win over Truman State (11/14)... Made 5-of-7 shots, including a season-best four long balls, for 15 points at Oakland (1/14)... Made his first collegiate start at IPFW (1/16)... Recipient of UMKC's Lee Hunt Award, which is presented annually to a basketball student-athlete who

leadership... UMKC Scholar Athlete... Named to The Summit League Academic All-League team.

High School -- First team all-district and all-conference selection... Des Moines Register and Iowa Newspaper Association Third Team all-State honoree... led Pella High School to a 16-7 overall record as a senior and a 13-8 mark as a junior... shot.552 (123-223) from the floor, ... 450 (26-88) from long range and .793 (65-82) from the charity stripe... also had 45 assists (1.95 p/game) and 27 steals... tallied a total of six double-doubles... reached double figures in scoring in 16 contests to go along with nine games with 10 or more rebounds... top scoring performance came in a game against Norwalk (2/19) when he netted 33 points on 11-of-18 shooting (5-8 3PT) to go along with seven boards... averaged 11.0 points on .455 (90-198) shooting as a junior... finished with three double-doubles and reached double-digits in points in 12 games and in rebounds in four contests.

Personal -- Born on Oct. 7, 1990... son of Kevin and Laine Korver... has three older brothers, Kyle, Klayton and Kaleb, who all played Division I basketball... Kyle, who currently plays for the NBA's Atlanta Hawks, was an All-America selection at Creighton, where he played from 1999-2003; Klayton played collegiately at Drake from 2003-08 and Kaleb also graduated from Creighton... mother, Laine, meanwhile, also was a superb basketball player, as she once scored 74 points in a single game in high school... majoring in communications.

Det	0	ar	3.61-	EG 7	DOF	2.00	DOF	T.00 Z	DOF	0.0.7	DF		TC	7	c	
Date N9	Opp. at Seton Hall	GS *	21	FG-A 3-6	PCT .500	3-PT 0-1	PCT .000	FT-A 0-0	PCT .000	О-Д-Т 0-2-2	PF 2	A 0	TO 2	B 0	S 0	P'
N13	Lincoln	*	18	6-8	.750	5-6	.833	0-0	.000	0-1-1	ō	ĩ	2	ŏ	ŏ	1
N17	vs. Albany	*	28	3-11	.272	3-9	.333	7-8	.875	3-2-5	2	ō	0	2	õ	1
N18	vs. Norfolk St.	*	30	2-5	.400	2-5	.400	4-4	1.000	0-4-4	0	1	2	0	2	1
N23	at Ohio St.	*	17	2-5	.400	0-2	.000	1-1	1.000	0-2-2	1	0	3	1	0	
N29	IUPUI	*	25	4-6	.667	2-3	.667	0-0	.000	1-4-5	2	2	3	0	2	1
D1	W. Illinois	*	20	2-5	.400	1-3	.333	2-2	1.000	1-3-4	2	0	0	0	0	
D5	at N. Dakota		28	1-4	.250	0-3	.000	1-1	1.000	2-3-5	2	3	2	0	1	
D8	at Louisville		21	0-3	.000	0-3	.000	0-0	.000	2-2-4	2	0	2	1	0	
D16	App. St.		15	0-3	.000	0-3	.000	2-2	1.000	0-2-2	2	0	0	0	0	
D19 D22	Iowa St. SEMO		19 25	0-1 2-7	.000 .288	0-1 2-6	.000 .333	0-0 0-0	.000. .000	1-1-2 1-4-5	1 2	0 0	0 1	0	1 0	
D22 D29	at K-State	*	25 30	2-1	.400	2-6 2-5	.333	2-2	1.000	1-4-5	3	0	1	0	0	
D23 D31	at Omaha	*	25	2-5	.400	0-3	.000	1-1	1.000	0-1-1	1	1	2	2	1	
J3	SDSU	*	25	3-8	.375	2-6	.333	1-2	.500	1-2-3	2	Ō	0	ō	i	
J5	NDSU	*	21	0-2	.000	0-1	.000	2-2	1.000	1-2-3	2	0	2	0	1	
<u>19</u>	Utah Valley	*	32	1-1	1.000	1-1	1.000	0-0	.000	1-3-4	0	Ō	3	1	1	
J12	at USD	*	32	5-8	.625	4-7	.571	1-3	.333	0-1-1	4	4	2	0	0	
J17	at Oakland		11	0-1	.000	0-1	.000	2-2	1.000	1-0-1	2	1	3	0	0	
J19	at IPFW															
J22	Hou. Bap.															
J26	Omaha															
J31 F2	at NDSU at SDSU															
F6	at Hou. Bap.															
F9	USD															
F14	IPFW															
F16	Oakland															
F23	at TBA															
F28	at W. Illinois															
M2	at IUPUI															
3-F	Point				R	e bo u	nds-	1								
FGF	GA Pct I	FTI	та						F FO	Ast 7	'O E	31k	Stl	Pts	Ā٦	7g
27	70.386	22	28	786	27	22	49	1.6 5	30	13	25	3	13	139	4	.6
												-				
31		44		.746	34	86 1		3.9 8 3.1 3			34	9		235		.6

Website: UMKCKangaroos.com Twitter: @TheUMKCRoos



33 - Brad REID

Center 6-11 * 250 * Senior-1L Tantanoola, South Australia

Roane State CC / Westminster School

Superlative Stats

-	Season	Career
Double Figure Points:	-	1
20+ Points:	-	0
Double Figure Rebounds:	-	0
Double-Doubles:	-	0
3+ Blocks:	1	1

Season Highs Points: 9, vs. Utah Valley, 1/9/13 Rebounds: 9, vs. Lincoln (Mo.), 11/13/12 FGM: 4, vs. Utah Valley, 1/9/13 FGA: 7, vs. Utah Valley, 1/9/13 3FGM: -3FGA: -FTM: 2, vs. Lincoln (Mo.), 11/13/12 FTA: 3, vs. Lincoln (Mo.), 11/13/12 Assists: 1, three times, vs. South Dakota, 1/12/13 Steals: 1, vs. Lincoln (Mo.), 11/13/12

Career Highs

BASKETBALL

Blocks: 3, vs. Utah Valley, 1/9/13

Minutes: 20, vs. Utah Valley, 1/9/13

g
Points: 14 vs. Oakland, 2/23/12
Rebounds: 9, vs. Lincoln (Mo.), 11/13/12
FGM: 6 vs. Oakland, 2/23/12
FGA: 7, twice, vs. Utah Valley, 1/9/13
3FGM: -
3FGA: -
FTM: 2, twice, vs. Lincoln (Mo.), 11/13/12
FTA: 3, twice, vs. Lincoln (Mo.), 11/13/12
Assists: 2 at Michigan State, 12/19/11
Steals: 1 vs. South Dakota State, 1/19/12
Blocks: 3, vs. Utah Valley, 1/9/13
Minutes: 20, twice, vs. Utah Valley, 1/9/13

PLAYER NOTES

TRENDS

- Has played more minutes this year than his total from all of last season.

- Matched a career-high with 20 minutes played vs. Utah Valley. Also set season-highs in points, field goals, and blocks in that contest.

OTHER NOTES

- Coach Brown says he had the biggest improvement of any player in the offseason. He comes into the season in the best shape he has been at UMKC.

2012-13 --

2011-12 -- Played in 15 games... Did not see action from 12/22-to-1/3 due to injury... Also sat out from 1/19-2/18 due to injury...Tallied a teamhigh 14 points against Oakland (2/23), where he set several career bests.

Roane State (Tenn.) CC -- Helped the Raiders to a 16-10 record as a sophomore, and averaged 7.8 points per game on 57 percent shooting from the field, to go along with 6.5 rebounds per game and 1.7 blocks per game for head coach Randy Nesbit... Reid's best game at Roane State came on Nov. 20, 2010 when the he notched a double-double after scoring 18 points and grabbing 11 rebounds against Southwest Tennessee Community College ... In the regular season finale, Reid posted 17 points, nine rebounds, two blocks, a steal and an assist against Chattanooga State Community College, marking his 11th time in double figures during the 2010-11 season.

Kaskaskia (III.) CC -- Saw limited action in 2008-09, averaging 2.4 points and 2.0 rebounds per game.

High School -- Played at Westminster School for head coach Al Green... Also played for South Adelaide Basketball Club for head coach Chas McCormick.

Personal -- Born September 26, 1990 in Timboon, Australia... Son of Wayne and Annette Reid... Has two siblings, Shaun and Patrick... Majoring in finance.

PTS

2

8

1

0

2

5

1

0

2

2

0

2 2

2 0

4

9

4

Date	Opp.	GS	Min.	FG-A	PCT	3-PT	PCT	FT-A	PCT	O-D-T	PF	Ā	то	В	S
N9	at Seton Hall		17	1-3	.333	0-0	.000	0-0	.000	1-0-1	4	0	2	0	0
N13	Lincoln		17	3-4	.750	0-0	.000	2-3	.667	4-5-9	2	0	1	2	1
N17	vs. Albany		16	0-0	.000	0-0	.000	1-2	.500	2-3-5	3	0	2	1	0
N18	vs. Norfolk St.		9	0-1	.000	0-0	.000	0-0	.000	0-1-1	1	0	0	0	0
N23	at Ohio St.		10	1-2	.500	0-0	.000	0-1	.000	0-0-0	2	0	0	0	0
N29	IUPUI		11	2-2	1.000	0-0	.000	1-1	1.000	1-2-3	0	0	0	1	0
D1	W. Illinois		14	0-0	.000	0-0	.000	1-2	.500	1-2-3	3	0	0	0	0
D5	at N. Dakota		2	0-0	.000	0-0	.000	0-0	.000	0-0-0	0	0	0	0	0
D8	at Louisville		15	1-1	1.000	0-0	.000	0-0	.000	0-2-2	3	0	1	1	0
D16	App. St.		4	1-3	.333	0-0	.000	0-0	.000	1-0-1	0	0	0	0	0
D19	Iowa St.		5	0-1	.000	0-0	.000	0-0	.000	0-0-0	1	0	0	1	0
D22	SEMO		3	1-2	.500	0-0	.000	0-0	.000	1-0-1	1	0	0	0	0
D29	at K-State		10	1-1	1.000	0-0	.000	0-0	.000	3-0-3	4	0	1	1	0
D31	at Omaha		14	1-2	.500	0-0	.000	0-0	.000	2-1-3	1	1	0	1	0
JЗ	SDSU		14	0-1	.000	0-0	.000	0-0	.000	0-1-1	1	1	0	1	0
J5	NDSU		14	2-6	.333	0-0	.000	0-0	.000	2-1-3	1	0	0	0	0
J9	Utah Valley		20	4-7	.571	0-0	.000	1-2	.500	3-3-6	1	0	0	3	0
J12	at USD		11	2-3	.667	0-0	.000	0-0	.000	4-3-7	2	1	1	1	0
J17	at Oakland		10	2-2	1.000	0-0	.000	1-1	1.000	1-2-3	2	0	1	0	0
J19	at IPFW														
J22	Hou. Bap.														
J26	Omaha														
J31	at NDSU														
F2	at SDSU														
F6	at Hou. Bap.														
F9	USD														
F14	IPFW														
F16	Oakland														
F23	at TBA														
F28	at W. Illinois														
M2	at IUPUI														

2012-13 GAME-BY-GAME

CAREE	R S	TA	TIS	STIC	CS																				
Year	GP	GS	Min	Avg	 FG	Total FGA	l Pct	3- FGI	Poi: FGA	nt Pct	FTF	та	Pct	I Off I	Rebo Def	ound Tot	s Avg	PF	FO	Ast	то	Blk	St1	Pts	Avg
2011-12 2012-13 TOTAL	19	0	216	6.2 11.4 9.1	22	41	.537	0	0	.000	7	12	.583	26	26	52	2.7	32	0	3	9	13	1	51	



0 - Nate ROGERS

Guard 6-1 * 195 * Junior-1L Maywood, Ill. DePaul / St. Joseph's HS

Superlative Stats

Season Highs

	Season	Career
Double Figure Points:	5	13
20+ Points:	-	0
Double Figure Rebounds:	-	0
Double-Doubles:	-	0

Points: 16, at North Dakota, 12/5/12
Rebounds: 6, at Seton Hall, 11/9/12
FGM: 6, twice, at North Dakota, 12/5/12
FGA: 10, five times, vs. South Dakota St., 1
3FGM: 4, twice, vs. Iowa State, 12/19/12
3FGA: 8, at North Dakota, 12/5/12
FTM: 6, vs. South Dakota, 1/12/13
FTA: 6, vs. South Dakota, 1/12/13

Assists: 4, vs. Appalachian State, 12/16/12

Blocks: 1, vs. Appalachian State, 12/16/12

Minutes: 32, twice, at Kansas State, 12/29/12

Steals: 2, twice, at Louisville, 12/8/12

Career Highs

Points: 16, at North Dakota, 12/5/12
Rebounds: 6, twice, last at Seton Hall, 11/9/12
FGM: 6, three times, at North Dakota, 12/5/12
FGA: 10, five times, vs. South Dakota St., 1/3/13
3FGM: 4, twice, vs. Iowa State, 12/19/12
3FGA: 8, at North Dakota, 12/5/12
FTM: 6, twice, vs. South Dakota, 1/12/13
FTA: 8 vs. Southern Utah, 12/30/11
Assists: 5, 3 times, last vs. North Dakota, 12/7/11
Steals: 5 vs. Oral Roberts, 12/28/11
Blocks: 1, twice, vs. Appalachian State, 12/16/12
Minutes: 32, three times, at Kansas State, 12/29/12

CAREER STATISTICS

F14 F16 F23 F28 M2

---Total----||---3-Year GP GS Min Avg FGFGA Pct FGF 31 9 544 17.5 66 145 .455 20 61 .328 35 58 .603 2011-12 8 40 48 1.5 53 1 53 44 5 21 187 60 18 12 419 23.3 46 123 .374 22 65 .338 17 22 .773 12 27 39 2.2 45 3 29 47 2012-13 1 14 131 7.3 TOTAL 49 21 963 19.7 112 268 418 42 126 333 52 80 650 20 67 87 1.8 98 4 82 91 6.5 6 35 318

PLAYER NOTES

TRENDS

- Averaging 7.3 points per game the last five contests.

- Sat out vs. Utah Valley due to sickness.

OTHER NOTES

- Moved to his natural position of shooting guard after playing mostly point last season.

2012-13 --

Date N9 N13 N17

N18 N23 N29 Dl D5 D8

D16

D19

D22 D29

D31

J3 J5 J9 J12

117 J19 -J22 J26 J31 F2 F6 F9

/3/13

2011-12 -- Saw action in each game, starting nine times with seven games in double figures... Had his first career double digit scoring game at UMKC against Longwood with 13 (11/26)... Matched his career-high with 14 points against North Dakota (12/7) in his second start... Tallied a career-high five steals vs. ORU, all in the second half (12/28) ... Earned Academic All-League honors for his work in the classroom.

2010-11 -- Sat out due to NCAA and conference transfer rules.

At DePaul University -- Appeared in 20 games on the year, averaging 2.5 points and 0.8 rebounds... also had eight assists and five steals... shot .406 (13-32) from the field, .471 (8-17) from long range and .833 (15-18) from the charity stripe ... scored a career-high 14 points on 4-of-8 shooting at No. 6 Villanova (1/6/10)... made 3-of-4 three-point attempts and 3-of-5 free throws in 23 minutes of action ... won the dunk contest at the team's "Midnight Madness" event to open the season ... named to the Big East Conference all-Academic team.

High School -- Two-year letterwinner at St. Joseph's

High School, where he led the squad to a pair of East Suburban Catholic Conference titles... guided the Chargers to a 24-3 overall record and an IHSA Regional Championship as a senior and a 20-6 mark as a junior ... earned third team all-state and ESCC all-Conference honors and was selected as his team's MVP as a senior after averaging 13.2 points, 3.3 rebounds, 3.0 assists and 1.5 steals... two-time winner of the St. Joseph's Defensive Award ... was an all-Area selection by Suburban Life and Proviso Herald... earned the school's Student-Athlete and Steals Awards as a junior... played for legendary high school coach Gene Pingatore ... also played for the Illinois Wolves and Illinois Flames... attended the same high school as former NBA star Isiah Thomas, 2010 National Player of the Year Evan Turner (Ohio State) and Illinois standout Demetri McCamey... member of the National Honor Society.

Personal -- Born on Nov. 2, 1990... son of Christopher Rogers and Deborah Schmidt-Rogers... has an older sister, Rhonda, and a younger sister, Maddie... father played basketball at Loyola Chicago under Gene Sullivan and Doug Bruno... majoring in communications.

e	Opp.	GS	Min.	FG-A	PCT	3-PT	PCT	FT-A	PCT	O-D-T	PF	Ā	то	в	S	PTS
	at Seton Hall	*	20	1-5	.200	0-3	.000	0-0	.000	2-4-6	1	0	2	0	õ	2
	Lincoln	*	15	1-3	.333	0-1	.000	0-0	.000	0-1-1	2	1	4	0	0	2
	vs. Albany	*	32	4-10	.400	2-6	.333	0-0	.000	0-1-1	5	1	0	0	1	10
	vs. Norfolk St.	*	20	1-4	.250	0-0	.000	3-3	1.000	0-1-1	0	1	1	0	1	5
	at Ohio St.	*	16	3-6	.500	0-1	.000	0-0	.000	1-1-2	2	1	1	0	1	6
	IUPUI	*	21	6-10	.600	1-4	.250	0-0	.000	1-1-2	1	1	3	0	2	13
	W. Illinois	*	23	2-4	.500	1-3	.333	0-0	.000	0-3-3	4	3	1	0	0	5
	at N. Dakota	*	27	6-10	.600	4-8	.500	0-0	.000	1-2-3	5	2	5	0	0	16
	at Louisville	*	19	2-6	.333	2-5	.400	0-1	.000	1-1-2	4	3	5	0	2	6
	App. St.	*	21	1-5	.200	0-3	.000	0-0	.000	0-1-1	1	4	1	1	1	2
	Iowa St.		24	4-9	.444	4-7	.571	1-3	.333	0-1-1	1	1	1	0	1	13
	SEMO		31	5-10	.500	3-6	.500	1-2	.500	0-1-1	2	2	2	0	0	14
	at K-State		32	2-9	.222	0-1	.000	0-0	.000	0-2-2	2	1	3	0	1	4
	at Omaha	*	20	1-5	.200	0-3	.000	2-2	1.000	1-1-2	5	2	5	0	2	4
	SDSU	*	28	3-10	.300	2-4	.500	1-2	.500	1-1-2	1	2	3	0	0	9
	NDSU		17	0-2	.000	0-2	.000	3-3	1.000	0-1-1	2	1	3	0	1	3
	Utah Valley		DNP								_	_	_	_		
	at USD		24	1-6	.167	1-4	.250	6-6	1.000	1-3-4	3	1	2	0	0	9
	at Oakland		28	3-9	.333	2-4	.500	0-0	.000	3-1-4	4	2	5	0	1	8
	at IPFW															
	Hou. Bap.															
	Omaha															
	at NDSU															
	at SDSU															
	at Hou. Bap.															
	USD IPFW															
	Oakland															
	at TBA															
	at W. Illinois															
	at IUPUI															

Website: UMKCKangaroos.com Twitter: @TheUMKCRoos





13 - Thomas STATON Guard/Forward 6-6 * 225 * Senior-1L Southfield, Mich. Independence CC / Clarkston HS

Superlative Stats

-	Season	Career
Double Figure Points:	12	23
20+ Points:	1	2
Double Figure Rebounds:	-	0
Double-Doubles:	-	0
4+ Steals:	-	3

Season Highs
Points: 23, at Omaha, 12/31/12
Rebounds: 7, at Omaha, 12/31/12
FGM: 9, at Omaha, 12/31/12
FGA: 18, at Omaha, 12/31/12
3FGM: 3, three times, vs. South Dakota, 1/12/13
3FGA: 5, three times, vs. North Dakota St., 1/5/13
FTM: 5, at Ohio State, 11/23/12
FTA: 7, at North Dakota, 12/5/12
Assists: 5, vs. South Dakota St., 1/3/13
Steals: 3, vs. Appalachian St., 12/16/12
Blocks: 1, twice, at Omaha, 12/31/12
Minutes: 30, twice, at Oakland, 1/17/13

Career Highs

Points: 23, at Omaha, 12/31/12
Rebounds: 9, four times, last at IUPUI, 1/3/12
FGM: 9, at Omaha, 12/31/12
FGA: 18, at Omaha, 12/31/12
3FGM: 4 vs. IUPUI, 1/21/12
3FGA: 7 vs. IUPUI, 1/21/12
FTM: 5, twice, at Ohio State, 11/23/12
FTA: 7, at North Dakota, 12/5/12
Assists: 5, twice, vs. South Dakota St., 1/3/13
Steals: 5 vs. Southern Utah, 12/30/11
Blocks: 4 vs. Longwood, 11/26/11
Minutes: 40 at IUPUI, 1/3/12

CAREER STATISTICS

					'	Total	l	3	-Poiı	nt]	Reb	ound	ls								Avg
Year	GP	GS	Min	Avg	FG	FGA	Pct	FG	FGA	Pct	FTI	FTA	Pct	Òff	Def	Tot	Avg	PF	FO	Ast	то	Blk	Stl	Pts	Avg
2011-12	31	24	845	27.3	92	219	.420	21	67	.313	38	58	.655	30	98	128	4.1	74	2	65	52	21	52	243	7.8
2012-13	19	7	424	22.3	74	174	.425	21	48	.438	41	52	.788	11	30	41	2.2	33	1	33	35	2	17	210	11.1
TOTAL	50	31	1269	25.4	166	393	.422	42	115	.365	79	110	.718	41	128	169	3.4	107	3	98	87	23	69	453	9.1

PLAYER NOTES

TRENDS

- Has started seven games, and scored double figures in 11 of his last 14 contests. - Has averaged 11.6 points per game in his last five games, second on the team. **OTHER NOTES**

- Was named a preseason fourth-team all-league selection by College Sports Madness. - The team's best all-around player last year, he ranked among the UMKC leaders in points, rebounds, assists, steals and blocks

2012-13 -- Hit an 80-foot three-pointer at the halftime buzzer against South Dakota (1/12).

2011-12 -- Played in every game, starting 23 while scoring double-figures in 11 games... Averaged 7.8 points to rank third on the team, while pulling down a second-best 4.1 rebounds per game... He led the team and ranked fourth in the Summit League with 52 steals (1.7 pg)... Also had 65 assists to rank third on the squad ... Tallied a career-best nine boards at Utah Valley (11/19), followed by nine more against Longwood (11/26), North Dakota (12/7) and IUPUI (1/3)... Had his first career double-digit scoring game at Oakland (12/3) with 10... Scored double-figures in four straight games while Trinity Hall was injured, 12/28-1/12 ... Scored a career-best 20 points in the season finale vs. IPFW (2/25) ... Earned Academic All-League honors for his work in the classroom.

Independence C.C. -- Scored 10.4 points per game, while grabbing 4.1 rebounds and recording a teamhigh 68 steals to rank 25th in the country... 17 times during the 2010-11 season, the versatile guard scored in double figures, including a career-high 27 points on 8-of-15 shooting (4-of-8 on 3's) in the Pirate's game with No. 9 Coffeyville C.C... In a game against Hutchinson C.C., Staton finished with a teamseason high six steals to go along with 14 points, eight rebounds and two blocks.

Gardner-Webb -- Played his freshman season in 2009-10 as part of the Gardner-Webb program where he averaged 2.7 points per game, 1.2 assists and 1.3 rebounds per game in 23 games. On Jan. 7, 2010, the guard had his best game as a Runnin' Bulldog when he finished with Division I career-highs of five assists, four rebounds and 23 minutes played, while also scoring six points.

High School -- Played his junior and senior seasons at Clarkston HS for head coach Dan Fife... As a senior he led the team to a state semifinal appearance and a conference title with a 25-2 overall record, averaging 12 points, six rebounds, six assists, and three steals per game ... As a junior he helped the team to a 24-3 overall record with a conference title and state quarterfinal berth... He averaged 12 points, six rebounds, four assists and two steals per game that season... He attended Ferndale HS as a freshman and sophomore... he played AAU for the Legion squad in 2008, and the Tri-County Cobras in 2006 and 2007, earning MVP honors.

Personal -- Born July 10, 1991 in Detroit, Michigan... Son of Tom and Wanda Staton... Has no siblings... Father played basketball at the University of Michigan from 1976-79... Majoring in communications.

2012-13 GAME-BY-GAME

	Opp.	GS		FG-A	PCT	3- PT	PCT	FT-A	PCT	O-D-'			то		S	PT
N9	at Seton Hall		10	0-1	.000	0-1	.000	0-1	.000	0-2-2			5	0	1	0
N13	Lincoln		11 17	4-4 2-6	1.000	0-0 0-1	.000	1-1 0-0	1.000	0-0-0		1	1	0 0	0 1	9 4
N17 N18	vs. Albany vs. Norfolk St.		21	2-6 5-9	.333 .556	3-5	.000 .600	1-2	.000 .500	1-1-2 0-2-2			1	0	0	4 14
N23	at Ohio St.	•	16	5-9 1-4	.356	0-1	.000	5-6	.833	1-1-2			3	0	0	7
N29	IUPUI		20	5-7	.200	1-2	.500	0-0	.000	0-2-2			3	0	1	11
D1	W. Illinois		23	6-13	.462	2-3	.667	1-2	.500	0-1-1			2	ŏ	1	15
D5	at N. Dakota	*	25	5-11	.455	0-1	.000	4-7	.571	1-2-3		3	4	ĩ	ĩ	14
D8	at Louisville	*	18	1-10	.100	1-4	.250	2-2	1.000	0-1-1			1	Ō	2	5
D16	App. St.	*	20	4-10	.400	0-1	.000	4-4	1.000	1-0-1			1	0	3	12
D19	Iowa St.		24	4-11	.363	2-2	1.000	2-3	.667	1-1-2	2 0	1	0	0	1	12
D22	SEMO		25	4-9	.444	3-5	.600	2-2	1.000	1-4-5	5 1	1	1	0	0	13
D29	at K-State		29	3-12	.250	2-3	.667	5-6	.833	1-1-2	3 3	0	2	0	0	13
D31	at Omaha	*	30	9-18	.500	1-2	.500	4-4	1.000	3-4-7			3	1	2	23
JЗ	SDSU	*	31	5-11	.455	0-2	.000	4-4	1.000	0-3-3		-	1	0	1	14
J5	NDSU	*	24	3-11	.273	1-5	.200	0-0	.000	0-2-2			1	0	0	7
<u>1</u> 9	Utah Valley		20	4-8	.500	0-0	.000	2-2	1.000	1-0-1			2	0	0	10
J12	at USD		30	6-10	.600	3-4	.750	4-6	.667	0-3-3			1	0	1	19
J17	at Oakland	*	30	3-9	.333	2-6	.333	0-0	.000	0-0-0) 2	4	2	0	2	8
J19	at IPFW															
J22	Hou. Bap.															
J26	Omaha at NDSU															
J31 F2	at SDSU															
F6	at Hou. Bap.															
F9	USD															
F14	IPFW															
F16	Oakland															
F23	at TBA															
F28	at W. Illinois															
M2	at IUPUI															
																_
-3-E	Point				R (ebou	nds-									
GF	GA Pct]	FTI	FTA	Pct	Òff D	ef T	ot Av	7g P	F FO	Ast	то	Blk	St1	Pts	Αv	g
1	67.313	38	58	.655	30	98 12	28 4.	1 74	12	65	52	21	52	243	7	.8
1	48.438	41	52	.788	11	30 4	¥1 2.	2 33	31	33	35	2	17	210	11	.1
21	15.365			.718	43.3	~ ~ ~ /	69 3.	4 3 6	73	98	87	23	69	453	~	.1





10 - Alton TANNER Forward 6-8 * 200 * Sophomore-Tr Houston, Texas Tyler JC / James E. Taylor HS

Superlative Stats

Season Highs

Points: -**Rebounds:** -FGM: -FGA: -3FGM: -3FGA: -FTM: -FTA: -Assists: -Steals: -Blocks: -Minutes: -

_	Season	Career
Double Figure Points:	1	1
20+ Points:	-	-
Double Figure Rebounds:	-	-
Double-Doubles:	-	-

PLAYER NOTES

TRENDS

- Had his first double-figure game as a 'Roo vs. Western Illinois with 10 points in 14 minutes.
- Sat out against North Dakota, Utah Valley, South Dakota and Oakland due to injury.
- Earned his first career start against Iowa State, followed by the next two vs. SEMO and K-State.

OTHER NOTES

- Tallied nine points in the exhibition game against Ottawa. It was his first action at UMKC.

2012-13 --

At Tyler -- Played one season at Tyler Junior College in Texas for head coach Mike Marquis... Helped the Apaches to an 18-12 overall record... He missed the second half of the season due to injury, but averaged eight points and seven boards per contest... Had a GPA of 3.6 as well.

High School -- He was a three-year letterwinner and starter at James E. Taylor High School, where he began his career as a point guard, but grew seven inches to his current height... As a sophomore he was an all-district honorable mention selection after averaging 12 points and 5 rebounds per game... As a junior he was injured half the season but garnered second team all-district honors after putting up 14 points and 7 boards a contest... His senior season he was a first-team all-district pick after averaging 17 points and 8 rebounds per outing... He was a team captain that year as well, and was ranked No. 8 at his position in the city of Houston coming out of high school... He was also ranked No. 82 in the state of Texas by Rivals, and as one of the top 20 players in the city, getting him invited to the National Future 150 Camp ... He decided

to play one more season for the United States Military Academy Prep School... His high game was 28 points and 17 rebounds... He played for the Houston Elite AAU team, helping the team to the Las Vegas Summer Championships Final Four in 2009... In high school he was also solid in academics, earning student of the week multiple times, and was on the honor roll three times for his 3.5 GPA.

Personal -- Born March 8, 1992 in Lancaster. Texas... Son of Arthur and Rachelle Tanner... Has an older sister Alyse... Majoring in Biology.

N13 Lincoln 17 2-7 .286 2-4 .500 3-4 .750 3-1-4 2 2 1 0 0 N17 vs. Albany 5 1-1 1.000 1-1 1.000 0-0 .000 0-0-0 0 1 1 0 0 N18 vs. Norfolk St. 10 1-2 .500 0-1 .000 0-0 .000 2-2-4 3 1 1 0 0 N23 at Ohio St. 18 0-2 .000 0-1 .000 1-2 .500 2-1-3 4 0 0 0 0 N29 IPUFI 14 0-0 .000 0-2 .000 1-2-3 2 0 1 0 0 1 W. Illinois 14 4-7 .571 2-3 .667 0-0 .000 0-1-1 1 0 0 1	Date	Opp.	GS	Min.	FG-A	PCT	3-PT	PCT	FT-A	PCT	O-D-T	PF	A	то	в	S	РТ
N17 vs. Albany 5 1-1 1.000 1-1 1.000 0-0 0.00 0-0-0 0 1 1 0 0 N18 vs. Norfolk St. 18 0-2 .000 0-1 .000 0-2 .000 2-2-4 3 1 1 0 0 N23 at Ohio St. 18 0-2 .000 0-1 .000 1-2 .500 2-1-3 4 0	N9	at Seton Hall		10	0-1	.000	0-1	.000	0-0	.000	0-0-0	1	0	0	0	0	0
N18 vs. Norfalk St. 10 1-2 .500 0-1 .000 0-0 .000 2-2-4 3 1 1 0 0 N23 at Ohio St. 18 0-2 .000 0-1 .000 1-2 .500 2-1-3 4 0	N13	Lincoln		17	2-7	.286	2-4	.500	3-4	.750	3-1-4	2	2	1	0	0	9
N23 at Ohio St. 18 0-2 .000 0-1 .000 1-2 .500 2-1-3 4 0 0 0 0 N29 IUPUI 14 0-0 .000 0-0 .000 0-2 .000 1-2-3 2 0 1 0 0 0 0 1 0 0 0 1 0 0 0 1 0 0 0 1 0 0 0 1 0 0 0 1 0 0 0 1 0 0 0 1 0 0 0 1 0 0 0 1 0	N17	vs. Albany		5	1-1	1.000	1-1	1.000	0-0	.000	0-0-0	0	1	1	0	0	3
N29 IUPUI 14 0-0 .000 0-0 .000 0-2 .000 1-2-3 2 0 1 0 0 D1 W.Ilinois 14 4-7 .571 2-3 .667 0-0 .000 0-11 1 0 0 0 0 1 D5 at N.Dakota DNP V I 2-3 .667 0-0 .000 0-11 1 0	N18			10		.500	0-1	.000				3					2
D1 W. Illinois 14 4-7 .571 2-3 .667 0-0 .000 0-1-1 1 0 0 0 0 1 D5 at Louisville 13 1-2 .500 0-0 .000 4-5 .800 0-1-1 1 1 0	N23	at Ohio St.		18	0-2	.000	0-1	.000	1-2	.500	2-1-3	4	0	0	0	0	1
D5 at N. Dakota DNP D8 at Louisville 13 1-2 .500 0-0 .000 4-5 .800 0-1-1 1 2 2 0 0 D16 App. St. 17 2-5 .400 0-1 .000 4-5 .800 0-1-1 1 2 2 0 0 0 D19 Jowa St. * 16 0-1 .000 0-2 .000 0-0-0 2 0 1 0 0 D29 SEMO * 11 0-3 .000 0-2 .000 2-2 1.000 0-0 2 0 1 0 1 0 1 0 1 0 1 0 1 0 1 0 1 0 1 0 1 0 1 0 1 0 1 0 1 1 1 1 1 1 1 1 1 1 1 1 0 1 0 1 0 1 1 1	N29											_	-			-	0
D8 at Louisville 13 1-2 .500 0-0 .000 4-5 .800 0-1-1 1 2 2 0 0 D16 App. St. 17 2-5 .400 0-1 .000 2-2 1.000 0-0 2 0 1 0 1 0 1 0 1 0 1 0 1 0 1 0 1 0 0 0 0 0 0 0 0 0 0 0 0 0 0 <	D1				4-7	.571	2-3	.667	0-0	.000	0-1-1	1	0	0	0	1	10
D16 App. St. 17 2-5 .400 0-1 .000 2-2 1.000 0-0-0 2 0	D5																
D19 Iowa St. * 16 0-1 .000 0-1 .000 0-0 2 0 1 0 0 D12 SEMO * 11 0-3 .000 0-2 .000 2-2 1.000 0-0-0 2 0 1 0 1 D29 at K-State * 25 0-4 .000 0-2 .000 0-0 .000 1-2-3 3 0 1 0 1 D31 at Omaha 11 0-1 .000 0-1 .000 0-2.3 3 0 2 0 1 0 1 0 1 0 1 0 1 0 1 0 1 0 1 0 1 0 1 0 1 0 1 0 1 1 1 1 0 1 1 1 1 0 1 0 0 0 0 0 0 0 0 0 0 0 0 0 0 0 0 0<												-	-		-	-	6
D22 SEMO * 11 0-3 .000 0-2 .000 2-2 1.000 0-2-2 3 0 1 0 1 D29 at K-State * 25 0-4 .000 0-2 .000 0-0 .000 2-2-3 3 0 1 0 1 D31 at Omaha 11 0-1 .000 0-1 .000 0-2-3 2 0 1 1																	6
D29 at K-State * 25 0-4 .000 0-2 .000 0-0 .000 2-3-5 3 0 2 0 1 D31 at Omaha 11 0-1 .000 0-1 .000 0-0 .000 1-2.3 2 0 1 0 1 J3 SDSU 12 1-2 .500 0-1 .000 0-1 .000 0-0 .000 1-2.3 2 0 1 0 1 J3 SDSU 12 1-2 .500 0-1 .000 0-1 .000 0-0 00 0																	0
D31 at Omaha 11 0-1 .000 0-1 .000 1-2-3 2 0 1 0 1 J3 SDSU 12 1-2 .500 0-1 .000 0-1 .000 0-0-0 0 0 0 0 2 J5 NDSU 12 0-2 .000 0-0 .000 0-1-1 0																	2
33 SDSU 12 1-2 .500 0-1 .000 0-0-0 0 0 0 2 15 NDSU 12 0-2 .000 0-0 .000 2-2 1.000 0-1-1 0 <			*														0
75 NDSU 12 0-2 .000 0-0 .000 2-2 1.000 0-1-1 0 0 0 0 19 Utah Valley DNP 112 at USD DNP 117 at Oakland DNP 119 at IPFW 120 maha 131 at NDSU F2 at Hou. Bap. F4 at MOSU F5 USD F14 IPFW F14 IPFW F23 at TBA F23 at W. Illinois												-	-	-	-	-	0
9 Utah Valley DNP J12 at USD DNP J13 at Oakland DNP J19 at IPFW J22 J20 Maa. J3 J21 at ODSU J23 J22 Hou. Bap. J24 J23 at NDSU J25 F2 at SDSU J44 F6 at Hou. Bap. J44 F7 USD J54 F14 IPFW J54 F23 at TBA J44 F23 at W. Illinois J44													-			-	3
112 at USD DNP 117 at Oakland DNP 119 at IPFW 124 Hou. Bap. 126 Omaha 131 at NDSU F2 at SDSU F6 at Hou. Bap. F9 USD F14 IPFW F16 Oakland F23 at TBA F28 at W. Illinois					0-2	.000	0-0	.000	2-2	1.000	0-1-1	0	0	0	0	0	2
117 at Oakland DNP 119 at IPFW 122 Hou. Bap. 126 Ornaha 131 at NDSU 131 at NDSU F2 at Hou. Bap. F9 USD F14 IPFW F16 Oakland F23 at TBA F28 at W. Illinois																	
19 at IPFW 122 Hou. Bap. 126 Omaha 131 at NDSU F2 at SDSU F6 at Hou. Bap. F9 USD F14 IPFW F16 Oakland F23 at TBA F23 at W. Illinois																	
122 Hou. Bap. 136 Omaha 131 at NDSU F2 at SDSU F6 at Hou. Bap. F9 USD F14 IPFW F23 at TBA F23 at TBA F23 at W. Illinois				DNP													
226 Omaha 331 at NDSU F2 at SDSU F6 at Hou. Bap. F9 USD F14 IPFW F23 at TBA F23 at WA F24 at W. Illinois																	
Jail at NDSU F2 at SDSU F6 at Hou. Bap. F9 USD F14 IPFW F23 at TBA F23 at TBA F24 at W. Illinois																	
F2 at SDSU F6 at Hou. Bap. F9 USD F14 IPFW F16 Oakland F23 at TBA F28 at W. Illinois																	
F6 at Hou. Bap. F9 USD F14 IPFW F16 Oakland F23 at TBA F28 at W. Illinois																	
F9 USD F14 IPFW F16 Oakland F23 at TBA F28 at W. Illinois																	
F14 IPFW F16 Oakland F23 at TBA F28 at W. Illinois																	
F16 Oakland F23 at TBA F28 at W. Illinois																	
F23 at TBA F28 at W. Illinois																	
F28 at W. Illinois																	
	1412	at 101 01															
3-Point Rebounds																	

Career Highs	
Points: -	
Rebounds: -	
FGM: -	
FGA: -	
3FGM:	
3FGA: -	
FTM: -	
FTA: -	
Assists: -	
Steals: -	
Blocks: -	
Minutes: -	

CAREER STATISTICS

|----Total---Year GP GS Min Avg FGFGA P 2012-13 15 3 205 13.7 12 40.3



11 - Estan TYLER

Guard 6-1 * 175 * Sophomore-1L St. Paul, Minn. Johnson HS

Superlative Stats

-	Season	Career
Double Figure Points:	10	14
20+ Points:	2	2
Double Figure Rebounds:	-	0
Double-Doubles:	-	0
7+ Assists:	1	2

Season Highs

Points: 25, vs. South Dakota, 1/12/13
Rebounds: 5, vs. Iowa State, 12/19/12
FGM: 10, vs. South Dakota, 1/12/13
FGA: 13, vs. South Dakota, 1/12/13
3FGM: 5, vs. South Dakota, 1/12/13
3FGA: 7, twice, at Oakland, 1/17/13
FTM: 6, vs. Norfolk St., 11/18/12
FTA: 7, vs. Norfolk St., 11/18/12
Assists: 9, vs. SEMO, 12/22/12
Steals: 2, at Seton Hall, 11/9/12
Blocks: -
Minutes: 38, vs. SEMO, 12/22/12

Career Highs

Points: 25, vs. South Dakota, 1/12/13
Rebounds: 6, vs. Wofford, 11/29/11
FGM: 10, vs. South Dakota, 1/12/13
FGA: 13, vs. South Dakota, 1/12/13
3FGM: 5, vs. South Dakota, 1/12/13
3FGA: 7, twice, at Oakland, 1/17/13
FTM: 6, vs. Norfolk St., 11/18/12
FTA: 7, vs. Norfolk St., 11/18/12
Assists: 9, vs. SEMO, 12/22/12
Steals: 2, three times, last at Seton Hall, 11/9/12
Blocks: -
Minutes: 38, vs. SEMO, 12/22/12

CAREER STATISTICS

			T	'otal	3-	-Poin	t				I	Rebo	ound	ls								
Year	GP GS N	Iin Avg	FG F	GA Pct	FG	FGA	Pct	FTF	ТА	Pct	Off	Def	Tot	Avg	PF	FO	Ast	то	Blk	Stl	Pts	Avg
2011-12	28 20	22 25.8	46	143 .322	24	62 .	.387	31	41	.756	15	52	67	2.4	50	1	84	59	0	12	147	5.3
2012-13	18 17	545 30.3	70	150.467	34	68 .	.500	31	36	.861	5	39	44	2.4	34	0	62	45	0	9	205	11.4
TOTAL	46 371	67 27.5	116 2	293.396	58	130.	.446	62	77	.805	20	91	111	2.4	84	1	146]	L04	0	21	352	7.7

PLAYER NOTES

TRENDS

- The team leader in assists and minutes played. He is averaging 16.3 ppg the last five contests. - Has already scored double figures 10 times this season, getting there four times all of last year. He has set 12 career-highs this season.

- Was named the Summit League Player of the Week after his 25-point performance at South Dakota. **OTHER NOTES**

2012-13 -- Was named Summit League Player of the Week for his 25-point, five assist performance at South Dakota (1/12)..

2011-12 -- Played in every game but three... Started 20 times... Led the 'Roos and ranked 11th in the Summit League with 84 assists (3.0 pg)... Also ranked 10th in the conference with a 1.4 assist-to-turnover ratio... Tallied six assists to zero turnovers against Longwood (11/26) ... Had his first career double digit scoring game against IPFW on the road in the the conference opener (12/1) with 10... Sat out against North Dakota and SEMO due to injury... Scored career-best 12 points against both North Dakota State (1/12) and South Dakota (2/4) on the road... Followed that with a career-high seven assists against South Dakota State (2/11).

High School -- Named the 2011 St. Paul Pioneer Press Player of the Year, the Breakdown Class 3A Player of the Year, a McDonald's all-American Nominee and to the Minnesota Mr. Basketball top-20 List after leading St. Paul Johnson to a 25-4 record and the No. 1 seed in the Minnesota 3A State Tournament... He was ranked as the top point guard in Minnesota's senior class of 2011 by MinnesotaPrep.com... He averaged 18.0 points per game, while being named to the 2011 Star Tribune first-team All-Metro team... His best game as a senior came on Jan. 20, 2011, when he posted season-highs of 30 points and 10 assists in the Governors 70-66 win over Superior... As a junior, Tyler led Johnson to a perfect 32-0 record and the Minnesota 3A State Championship... During that season, Tyler led St. Paul Johnson in scoring

(14 points per game), assists (4.1 per game) and free throw percentage (78.9 percent), while shooting 50.3 percent from the floor and 40.8 percent on 147 threepoint attempts. He also pulled down 3.1 rebounds per contest and notched 1.8 steals per game... Also during his junior season, Tyler garnered all-state, all-metro and all-state tournament honors, as well as being selected all-conference for the third consecutive season ... In his four-year career, Tyler helped Johnson to an impressive 105-15 record, including the St. Paul City Conference Championship all four years... Four times he was selected as an all-conference performer, while being named first-team all-State the past two seasons and to the Best Buy all-Tournament Team in both 2009 and 2010... He was selected All-Christmas Tournament all four years, and MVP two times.

Personal -- Born February 26, 1993 in St. Paul, Minnesota... Son of Willie and Ronda Tyler... Has two siblings, Essance and Estanie... Majoring in business.

N9	Opp.	GS		FG-A	PCT	3-PT	PCT	FT-A	PCT	O-D-T	PF	A	то	в	s	РТ
	at Seton Hall	*	33	3-10	.300	2-3	.667	0-0	.000	0-2-2	2	4	2	0	2	8
N13	Lincoln	*	22	3-7	.421	1-3	.333	0-0	.000	1-2-3	0	6	1	0	0	7
N17	vs. Albany	*	35	5-8	.625	3-4	.750	4-4	1.000	0-3-3	3	6	3	0	1	17
N18	vs. Norfolk St.	*	36	4-6	.667	1-2	.500	6-7	.857	0-4-4	3	3	4	0	1	15
N23	at Ohio St.	*	25	2-8	.250	0-2	.000	3-3	1.000	1-2-3	2	2	6	0	0	7
N29	IUPUI	*	29 27	2-6 1-5	.333 .200	1-5 1-2	.200 .500	0-0 2-2	.000 1.000	0-4-4 0-1-1	3	3 4	1 3	0	0 0	5 5
D1 D5	W. Illinois at N. Dakota	*	21	1-5 4-6	.200	2-2	1.000	2-2 2-3	.667	1-2-3	0 4	4	0	0 0	0	5 12
D3 D8	at Louisville	*	25	4-0 2-9	.222	2-2 2-3	.667	2-3 0-0	.000	0-0-0	2	1	2	0	0	6
D16	App. St.	*	28	4-6	.667	3-4	.750	4-4	1.000	0-0-0	1	2	4	0	0	1
D19	Iowa St.	*	35	6-11	.545	3-6	.500	2-2	1.000	1-4-5	Ô	4	4	õ	õ	17
D22	SEMO	*	38	2-11	.182	1-5	.200	3-3	1.000	0-2-2	2	9	1	õ	ĩ	8
D29	at K-State	*	33	3-6	.500	0-0	.000	0-0	.000	1-1-2	2	4	2	ŏ	i	6
D31	at Omaha	*	34	5-11	.455	1-5	.200	1-2	.500	0-2-2	ī	3	3	õ	1	12
J3	SDSU	*	32	4-8	.500	2-2	1.000	0-0	.000	0-2-2	3	1	4	0	0	10
J5	NDSU	*	33	4-8	.500	2-6	.333	0-0	.000	0-3-3	1	2	4	0	1	10
J9	Utah Valley		DNP													
J12	at USD		28	10-13	.769	5-7	.714	0-0	.000	0-2-2	3	5	0	0	0	25
J17	at Oakland	*	31	6-11	.545	4-7	.571	4-6	.667	0-1-1	2	2	1	0	1	20
J19	at IPFW															
J22	Hou. Bap.															
J26	Omaha															
J31	at NDSU															
F2	at SDSU															
F6	at Hou. Bap.															
F9	USD															
F14 F16	IPFW Oakland															
F16 F23	at TBA															
F28	at W. Illinois															
M2	at IUPUI															
1412	al IOFOI															





4 - Mason WEDEL

Guard 6-1 * 180 * Freshman-HS Shawnee, Kan. **DeSoto HS**

Superlative Stats		
-	Season	Career
Double Figure Points:	-	-
20+ Points:	-	-
Double Figure Rebounds:	-	-
Double-Doubles:	-	-

PLAYER NOTES

TRENDS

- Has come off the bench at point guard as a true freshman.
- He has played all but four games, missing three due to injury.
- Matched a career-best in minutes vs. Division I competition at North Dakota, then again vs. Louisville.

OTHER NOTES

- Had seven assists and only one turnover in his first collegiate action in the exhibition against Ottawa.

2012-13 --

High School -- Attended DeSoto High School, playing for head coach Matt Rice... As a senior, he averaged 22.3 points four rebounds, four assists and three steals while taking the squad to a 17-5 overall record... He was named second-team allstate, first-team all-league, first-team all-area, and honorable mention all-metro... He was also the team captain and team MVP... As a junior he was an honorable mention all-state selection, also earning first-team all-league, honorable mention All-Area Lawrence Journal World, alltournament at Tonganoxie, and the team MVP ... Averaged 15.2 points, 4.3 rebounds, 4.0 assists and 2.0 steals per game, while leading the squad to a 4A Frontier League title for the first time since 1984 (15-8 overall, 11-1 conference)... Also earned honorable mention all-league as both a freshman and sophomore, while serving as team captain as a sophomore ... Played for KC Pump'n Run in AAU for head coach L.J. Goolsby... Helped them to the 2010 Metro Sports Invite Tournament title, and second place finishes in three other tournaments... Also a golfer at DeSoto, he was a four-time state qualifier, earning top-10 finishes at regionals and in league... A three-time Academic Letterwinner and a Kansas Honors Scholar, he had a 4.0 GPA and earned honor roll each year.

Personal -- Born December 20, 1993 in Salina, Kan... Son of Mike and Nancy Wedel... Has three older brothers, Drew, Ryan and Jamel... Brother Ryan played basketball two years at Arkansas State and two years at Drake... His parents played basketball and volleyball at Bethel College ... Majoring in biology.

N13 N17 N18 N23 D1 D5 D8 D16 D19 D22 D29 D31 J3	at Seton Hall Lincoln vs. Albany vs. Norfolk St. at Ohio St. IUPUI W. Illinois at N. Dakota at Louisville App. St. Iowa St. SEMO at K-State at Omaha SDSU		15 22 11 4 14 11 8 15 15 14 3 4 5	1-4 4-6 0-0 1-2 1-1 0-2 1-2 1-2 0-2 0-1 0-0 0-1	.250 .667 .000 .500 1.000 .500 .500 .000 .000 .00	1-4 0-0 0-0 1-2 1-1 0-2 0-0 0-1 0-1 0-1	.250 .000 .000 .500 1.000 .000 .000 .000	0-0 0-1 0-0 2-2 0-0 0-0 0-0 0-0 0-0 0-0	.000 .000 .000 1.000 .000 .000 .000 .00	0-0-0 0-5-5 0-0-0 0-0-0 0-1-1 1-0-1 0-0-0 0-4-4 0-0-0	0 1 1 1 1 1 1 1 1 0	1 4 1 0 1 2 0 1 0	1 0 1 0 0 1 0 3	0 0 0 0 0 0 0 0	2 0 0 1 1 0 1 0	3 0 5 3 0 2
N17 N18 N23 D1 D5 D8 D16 D19 D22 D29 D31 J3	vs. Albany vs. Norfolk St. at Ohio St. IUPUI W. Illinois at N. Dakota at Louisville App. St. Iowa St. SEMO at K-State at Omaha		11 4 14 11 8 15 15 14 3 4	0-0 0-0 1-2 1-1 0-2 1-2 0-2 0-1 0-0	.000 .000 .500 1.000 .000 .500 .000 .000	0-0 0-0 1-2 1-1 0-2 0-0 0-1 0-1	.000 .000 .500 1.000 .000 .000	0-0 0-0 2-2 0-0 0-0 0-0 0-0	.000 .000 1.000 .000 .000 .000 .000	0-0-0 0-0-0 0-1-1 1-0-1 0-0-0 0-4-4	1 1 1 1 1 0	1 0 1 2 0 1 0	1 0 0 1 0 3	0 0 0 0 0	0 0 1 1 0 1	0 5 3 0 2
N18 N23 D1 D5 D8 D16 D19 D22 D29 D31 J3	vs. Norfolk St. at Ohio St. IUPUI W. Illinois at N. Dakota at Louisville App. St. Iowa St. SEMO at K-State at Omaha		4 14 11 8 15 15 14 3 4	0-0 1-2 1-1 0-2 1-2 0-2 0-1 0-0	.000 .500 1.000 .000 .500 .000	0-0 1-2 1-1 0-2 0-0 0-1 0-1	.000 .500 1.000 .000 .000 .000	0-0 2-2 0-0 0-0 0-0 0-0	.000 1.000 .000 .000 .000 .000	0-0-0 0-0-0 0-1-1 1-0-1 0-0-0 0-4-4	1 1 1 1 1 0	0 1 2 0 1 0	1 0 1 0 3	0 0 0 0	0 1 1 0 1	0 5 3 0 2
N23 N29 D1 D5 D8 D16 D19 D22 D29 D31 J3	at Ohio St. IUPUI W. Illinois at N. Dakota at Louisville App. St. Iowa St. SEMO at K-State at Omaha		14 11 8 15 15 14 3 4	1-2 1-1 0-2 1-2 0-2 0-1 0-0	.500 1.000 .000 .500 .000 .000	1-2 1-1 0-2 0-0 0-1 0-1	.500 1.000 .000 .000 .000	2-2 0-0 0-0 0-0 0-0	1.000 .000 .000 .000 .000	0-0-0 0-1-1 1-0-1 0-0-0 0-4-4	1 1 1 1 0	1 2 0 1 0	0 0 1 0 3	0 0 0 0	1 1 0 1	5 3 0 2
N29 D1 D5 D8 D16 D19 D22 D29 D31 J3	IUPUI W. Illinois at N. Dakota at Louisville App. St. Iowa St. SEMO at K-State at Omaha		11 8 15 15 14 3 4	1-1 0-2 1-2 0-2 0-1 0-0	1.000 .000 .500 .000 .000	1-1 0-2 0-0 0-1 0-1	1.000 .000 .000 .000	0-0 0-0 0-0 0-0	.000 .000 .000 .000	0-1-1 1-0-1 0-0-0 0-4-4	1 1 1 0	2 0 1 0	0 1 0 3	0 0 0	1 0 1	3 0 2
D1 D5 D8 D16 D19 D22 D29 D31 J3	W. Illinois at N. Dakota at Louisville App. St. Iowa St. SEMO at K-State at Omaha		8 15 15 14 3 4	0-2 1-2 0-2 0-1 0-0	.000 .500 .000 .000	0-2 0-0 0-1 0-1	.000 .000 .000	0-0 0-0 0-0	.000 .000 .000	1-0-1 0-0-0 0-4-4	1 1 0	0 1 0	1 0 3	0 0	0 1	0 2
D5 D8 D16 D19 D22 D29 D31 J3	at N. Dakota at Louisville App. St. Iowa St. SEMO at K-State at Omaha		15 15 14 3 4	1-2 0-2 0-1 0-0	.500 .000 .000	0-0 0-1 0-1	.000 .000	0-0 0-0	.000 .000	0-0-0 0-4-4	1 0	1 0	0 3	0	1	2
D16 D19 D22 D29 D31 J3	App. St. Iowa St. SEMO at K-State at Omaha		14 3 4	0-1 0-0	.000	0-1							3	0		
D19 D22 D29 D31 J3	Iowa St. SEMO at K-State at Omaha		3 4	0-0			.000	0-0	000	000	~				0	0
D22 D29 D31 J3	SEMO at K-State at Omaha		4		.000	0.0			.000	0-0-0	0	1	0	0	1	0
D29 D31 J3	at K-State at Omaha			0-1		0-0	.000	0-0	.000	0-0-0	0	0	1	0	0	0
D31 J3	at Omaha		5		.000	0-0	.000	0-0	.000	0-0-0	0	0	1	0	0	0
JЗ				0-1	.000	0-1	.000	0-0	.000	0-0-0	2	0	0	0	0	0
	5050		11	1-2	.500	0-1	.000	0-0	.000	0-1-1	1	0	0	0	1	2
15	NIDOIL		DNP													
	NDSU Utob Vollers		DNP DNP													
	Utah Valley at USD		DNP 7	0-1	.000	0-1	000	0-0	.000	0-0-0	1	0	1	0	0	0
				0-1	.000	0-1	.000	0-0	.000	0-0-0	1	0	1	0	0	0
			Ditti													
	Omaha															
	at NDSU															
F2	at SDSU															
	at Hou. Bap.															
M2	at IUPUI															
	j17 j19 j22 j26 j31 F2 F6	117 at Oakland 119 at IPFW 122 Hou. Bap. 126 Omaha 131 at NDSU F2 at SDSU F6 at Hou. Bap. F9 USD F14 IPFW F16 Oakland F23 at TBA F28 at W. Illinois	117 at Oakland 119 at IPFW 122 Hou. Bap. 126 Omaha 131 at NDSU 131 at NDSU F2 at SDSU F6 at Hou. Bap. F9 USD F14 IPFW F16 Oakland F23 at TBA F28 at W. Illinois	117 at Oakland DNP 119 at IPFW DNP 122 Hou. Bap. DNP 126 Ornaha DNP 131 at NDSU DNP 131 at NDSU DNP 152 at Hou. Bap. DNP 154 HOU. Bap. DNP 159 USD DNP 154 IPFW DNP 152 at TBA E23 158 at W. Illinois	117 at Oakland DNP 119 at IPFW 122 Hou. Bap. 126 Omaha 131 at NDSU 131 at NDSU F2 at SDSU F6 at Hou. Bap. F9 USD F14 IPFW F16 Oakland F23 at TBA F28 at W. Illinois	117 at Oakland DNP 119 at IPFW 122 Hou. Bap. 126 Ormaha 131 at NDSU 131 at NDSU F2 at SDSU F6 at Hou. Bap. F9 USD F14 IPFW F16 Oakland F23 at TBA F28 at W. Illinois	117 at Oakland DNP 119 at IPFW 122 Hou. Bap. 126 Omaha 131 at NDSU 131 at NDSU F2 at SDSU F6 at Hou. Bap. F9 USD F14 IPFW F16 Oakland F23 at TBA F28 at W. Illinois	117 at Oakland DNP 119 at IPFW 122 Hou. Bap. 126 Ornaha 131 at NDSU 131 at NDSU F2 at SDSU F6 at Hou. Bap. F9 USD F14 IPFW F16 Oakland F23 at TBA F28 at W. Illinois	117at OaklandDNP119at IPFW122Hou. Bap.126Ornaha131at NDSU131at NDSUF2at SDSUF6at Hou. Bap.F9USDF14IPFWF16OaklandF23at TBAF28at W. Illinois	J17 at Oakland DNP J19 at IPFW J2 J22 Hou. Bap. J2 J26 Ornaha J31 J31 at NDSU J2 J61 at Hou. Bap. J31 J71 at SDSU J4 J72 at SDSU J5 J74 IPFW J7 J74 IPFW J7 J75 at TBA J7 J72 at TBA J7 J72 at W. Illinois J7	J17 at Oakland DNP J19 at IPFW J22 Hou. Bap. J26 Omaha J31 at NDSU J21 at SDSU F6 at Hou. Bap. F9 USD F14 IPFW F26 at TBA F28 at W. Illinois	117 at Oakland DNP 119 at IPFW 122 Hou. Bap. 126 Omaha 131 at NDSU 131 at NDSU 157 at SDSU F6 at Hou. Bap. F9 USD F14 IPFW F16 Oakland F23 at TBA F28 at W. Illinois	117 at Oakland DNP 119 at IPFW 122 Hou. Bap. 126 Omaha 131 at NDSU 131 at NDSU 152 at Hou. Bap. 156 at Hou. Bap. 159 USD 151 IPFW 151 Oakland 152 at TBA 152 at W. Illinois	117 at Oakland DNP 119 at IPFW 122 Hou. Bap. 126 Ornaha 131 at NDSU 131 at NDSU F2 at SDSU F6 at Hou. Bap. F9 USD F14 IPFW F16 Oakland F23 at TBA F28 at W. Illinois	117 at Oakland DNP 119 at IPFW 122 Hou. Bap. 126 Omaha 131 at NDSU 131 at NDSU 157 at Hou. Bap. 158 Galland 159 USD 151 IPFW 152 at TBA 152 at W. Illinois	117 at Oakland DNP 119 at IPFW 122 Hou. Bap. 126 Omaha 131 at NDSU 131 at NDSU 157 at SDSU F6 at Hou. Bap. F9 USD F14 IPFW F16 Oakland F23 at TBA F28 at W. Illinois

Year 2012-13


Season Highs

Points: -Rebounds: -FGM: -FGA: -3FGM: --3FGA: -FTM: -FTA: -Assists: -Steals: -Blocks: -Minutes: -

Career Highs
Points: -
Rebounds: -
FGM: -
- GA: -
BFGM:
BFGA: -
Assists: -
iteals: -
Blocks: -
Vinutes: -

CAREER STATISTICS





12 - Aaron WASHINGTON Guard

6-0 * 165 * Junior-Tr

Kansas City, Kan.

Johnson County CC/Blue Valley NW HS

Superlative Stats		
	Season	Career
Double Figure Points:		-
20+ Points:	-	-
Double Figure Rebounds:	-	-
Double-Doubles:	-	-
Season Highs		
Points: -		
Rebounds: -		
FGM: -		

FGA: -
3FGM:
3FGA: -
FTM: -
FTA: -
Assists: -
Steals: -
Blocks: -
Minutes: -

Career Highs

Year

2012-13

5.8 A S K E T B A L L

Points: -
Rebounds: -
FGM: -
FGA: -
3FGM:
3FGA: -
FTM: -
FTA: -
Assists: -
Steals: -
Blocks: -
Minutes: -

CAREER STATISTICS

PLAYER NOTES

TRENDS

- In his first career start vs. Utah Valley, he posted eight points and five assists in 32 minutes. - He has practiced with the team only 14 times, but was forced to play due to injuries, starting the last two games.

OTHER NOTES

- Joined the team mid-season, and started a game after practicing for only eight days.

2012-13 -- Joined the team in January.

Before UMKC -- Played in 2010-11 at Johnson County Community College, after transferring from Independence Community College... He played at each school for a season.

High School -- Attended Blue Valley Northwest High School, playing for head coach Ed Fritz ... He lettered all four years there, earning All-EKL honors during his sophomore, junior and senior seasons... As a sophomore he also earned All-Johnson County ... Led the team to state as a junior, and as a senior he put up 11 points, 3 rebounds and 5.5 assists per game... Also earned Academic Honor Roll in 2008 ... Played his AAU basketball for the KC Cowboys and head coach Victor Williams.

Personal -- Born February 9, 1991 in Kansas City, Kansas... The son of Angelita Williams and Bill Washington... Has two siblings, Amara and Tori.

2012-13 GAME-BY-GAME

-9												<i>i</i>					
		Opp.	GS	Min.	FG-A	PCT	3-PT	PCT	FT-A	PCT	O-D-T	PF	A	то	в	S	PTS
	N9	at Seton Hall		-													
	N13	Lincoln		-													
	N17	vs. Albany		-													
	N18 N23	vs. Norfolk St at Ohio St.	•	-													
	N23 N29	at Onio St. IUPUI		-													
	N29 D1	W. Illinois		-													
	D1 D5	at N. Dakota		-													
	D8	at Louisville		-													
		App. St.		-													
	D19	Iowa St.		-													
	D22	SEMO		-													
	D29	at K-State		-													
	D31	at Omaha		-													
	JЗ	SDSU		DNP													
	J5	NDSU		1	0-0	.000	0-0	.000	0-0	.000	0-0-0	0	0	0	0	0	0
	J 9		*	32	4-7	.571	0-2	.000	0-1	.000	0-1-1	2	5 2 1	3	0	0	8
lieba	J12	at USD	*	14	1-2	.500	0-0	.000	0-0	.000	0-2-2	0	2	0	0 0	0	2
lighs	J17	at Oakland	*	16	3-3	1.000	0-0	.000	0-0	.000	1-1-2	1	1	2	0	2	6
	J19	at IPFW															
	J22	Hou. Bap.															
	J26	Omaha															
	J31 F2	at NDSU at SDSU															
	F2 F6	at SDSU at Hou. Bap.															
	F9	ат ноц. вар. USD															
	F9 F14	IPFW															
	F16	Oakland															
	F23	at TBA															
	F28	at W. Illinois															
	M2	at IUPUI															
		41101 01															
R STATISTICS																	
Total GP GS Min Avg FGFGA Pct	3-1	Point				R	ebou	nds-	1								
GP GS Min Avg FGFGA Pct	FGF	GA Pct	FTI	FTA	Pct (Öff D	ef To	ot Av		F FO	Ast T	'O B	lk S	itl J	Pts	Ā٦	σ
4 3 63 15.8 8 12 .667	0	2 .000	0	1	.000	1	4	51.	33	30	8	5	0	2	16	4	1.0

Kansas City Overall Combined Statistics -- All Games

		C	Overa	Il record	I: 5-1	14 Conf:	2-5 H	lome: 2-	7 Aw	ay: :	2-6 I	Neu	tral:	1-1							
				Tota	I	3-Poi	nt	F-Thr	w		Rebo	unds	5								
## Player	gp-gs	min	avg	fg-fga	fg%	3fg-fga	3fg%	ft-fta	ft%	off	def	tot	avg	pf	dq	а	to	blk	stl	pts	avg
13 Thomas STATON	19-7	424	22.3	74-174	.425	21-48	.438	41-52	.788	11	30	41	2.2	33	1	33	35	2	17	210	11.1
11 Estan TYLER	18-17	545	30.3	70-150	.467	34-68	.500	31-36	.861	5	39	44	2.4	34	0	62	45	0	9	205	11.4
01 Nelson KIRKSEY	18-8	365	20.3	52-98	.531	7-22	.318	25-45	.556	18	41	59	3.3	29	0	11	26	2	16	136	7.6
21 Fred CHATMON	19-18	461	24.3	56-106	.528	0-2	.000	24-48	.500	39	98	137	7.2	50	1	4	31	25	11	136	7.2
00 Nate ROGERS	18-12	419	23.3	46-123	.374	22-65	.338	17-22	.773	12	27	39	2.2	45	3	29	47	1	14	131	7.3
44 Kirk KORVER	19-13	444	23.4	38-94	.404	24-69	.348	26-30	.867	16	43	59	3.1	32	0	13	30	7	10	126	6.6
23 Trinity HALL	11-8	216	19.6	16-62	.258	2-17	.118	21-30	.700	13	23	36	3.3	20	0	6	13	7	6	55	5.0
33 Brad REID	19-0	216	11.4	22-41	.537	0-0	.000	7-12	.583	26	26	52	2.7	32	0	3	9	13	1	51	2.7
10 Alton TANNER	15-3	205	13.7	12-40	.300	5-19	.263	15-20	.750	11	16	27	1.8	26	0	6	11	0	6	44	2.9
03 John BURKE	15-5	126	8.4	10-30	.333	4-15	.267	4-5	.800	2	9	11	0.7	19	0	1	13	2	3	28	1.9
04 Mason WEDEL	15-0	159	10.6	9-25	.360	3-14	.214	2-3	.667	1	11	12	0.8	11	0	11	10	0	9	23	1.5
31 Caleb JOHNSON	13-1	79	6.1	7-13	.538	0-3	.000	6-8	.750	2	7	9	0.7	11	0	1	4	1	1	20	1.5
05 Trevor FRANKLIN	8-0	78	9.8	5-17	.294	0-5	.000	8-9	.889	1	1	2	0.3	1	0	0	4	1	0	18	2.3
12 Aaron WASHINGTON	4-3	63	15.8	8-12	.667	0-2	.000	0-1	.000	1	4	5	1.3	3	0	8	5	0	2	16	4.0
UMKC	19	38	300	425-985	.431	122-349	.350	227-321	.707	182	398	580	30.5	346	5	188	288	61	105	1199	63.1
Opponents	19	38	300	487-1014	.480	136-319	.426	278-413	.673	193	419	612	32.2	301	1	284	228	62	149	1388	73.1

Team Statistics			UM	кс		OPP	C)ate	Opponent		Score	Att.
SCORING			1	199		1388	1	1/09/12	at Seton Hall	L	36-75	2600
Points per game				63.1		73.1	1	1/13/12	LINCOLN (MO)	W	99-64	1023
Scoring margin						+10.0	1	1/17/12	vs Albany (NY)	L	59-62	6003
FIELD GOALS-ATT			425-	-985	48	7-1014	1	1/18/12	vs Norfolk State	W	63-57	0
Field goal pct				.431		.480	1	1/23/12	at Ohio State	L	45-91	17478
3 POINT FG-ATT			122-	-349	1	36-319	1	1/29/12	*IUPUI	W	79-65	1045
3-point FG pct				.350		.426	1	2/01/12	*WESTERN ILLINOIS	L	63-68	893
3-pt FG made per game				6.4		7.2	1	2/05/12	at North Dakota	W	73-70	1549
FREE THROW-ATT			227-	-321	2	78-413	1	2/08/12	at Louisville	L	47-99	20074
Free throw pct				707		.673	1	2/16/12	APPALACHIAN STATE	L	71-81	779
F-Throws made per game				11.9		14.6	1	2/19/12	IOWA STATE	L	61-76	3614
REBOUNDS				580		612	1	2/22/12	SOUTHEAST MISSOURI STATE	L	65-66	886
Rebounds per game			;	30.5		32.2	1	2/29/12	at K-State	L	44-52	12528
Rebounding margin						+1.7	1	2/31/12	*at NebOmaha	L	65-77	642
ASSISTS				188		284	0	1/03/13	*SOUTH DAKOTA STATE	L	61-77	1046
Assists per game				9.9		14.9	0	1/05/13	*NORTH DAKOTA STATE	L	44-63	1118
TURNOVERS				288		228	0	1/09/13	UTAH VALLEY	L	66-78	905
Turnovers per game				15.2		12.0	0	1/12/13	*at South Dakota	W	90-86	1682
Turnover margin				-3.2			0	1/17/13	*at Oakland	L	68-81	2345
Assist/turnover ratio				.7		1.2						
STEALS				105		149						
Steals per game				5.5		7.8						
BLOCKS				61		62						
Blocks per game				3.2		3.3						
Attendance			76	6210		76210						
Home game-Avg/Game			9-1	257		8-7362						
Neutral site-Avg/game						2-3002						
Score by Periods	1st	2nd	от	OT2	ОТ3	Totals						
Total	538	661				1199						
Opponent	655	733				1388						

Kansas City Overall Combined Statistics -- Conference Games Only

			Overa	all recor	d: 2-	5 Conf:	2-5 H	ome: 1-	3 Awa	ay: 1	I-2 N	leut	ral: ()-0							
			[Tota	I	3-Poi	int	F-Thr	ow	I	Rebo	und	5								
## Player	gp-gs	min	avg	fg-fga	fg%	3fg-fga	3fg%	ft-fta	ft%	off	def	tot	avg	pf	dq	а	to	blk	stl	pts	avg
13 Thomas STATON	7-4	188	26.9	37-79	.468	10-24	.417	13-16	.813	3	15	18	2.6	13	0	18	13	1	8	97	13.9
11 Estan TYLER	7-6	214	30.6	32-62	.516	16-34	.471	7-10	.700	0	15	15	2.1	13	0	20	16	0	3	87	12.4
21 Fred CHATMON	7-7	183	26.1	26-40	.650	0-1	.000	10-20	.500	14	31	45	6.4	22	1	2	9	11	7	62	8.9
01 Nelson KIRKSEY	7-3	140	20.0	21-39	.538	6-14	.429	8-12	.667	5	19	24	3.4	12	0	4	12	1	2	56	8.0
00 Nate ROGERS	7-4	161	23.0	16-46	.348	7-24	.292	12-13	.923	7	11	18	2.6	20	1	12	22	0	6	51	7.3
44 Kirk KORVER	7-6	160	22.9	16-35	.457	9-24	.375	9-12	.750	5	13	18	2.6	15	0	8	12	2	5	50	7.1
33 Brad REID	7-0	88	12.6	9-16	.563	0-0	.000	3-4	.750	11	12	23	3.3	10	0	3	2	4	0	21	3.0
10 Alton TANNER	5-0	63	12.6	5-12	.417	2-5	.400	3-5	.600	2	6	8	1.6	5	0	0	2	0	4	15	3.0
23 Trinity HALL	3-2	68	22.7	2-14	.143	0-8	.000	8-10	.800	3	4	7	2.3	4	0	2	4	3	3	12	4.0
12 Aaron WASHINGTON	3-2	31	10.3	4-5	.800	0-0	.000	0-0	.000	1	3	4	1.3	1	0	3	2	0	2	8	2.7
04 Mason WEDEL	4-0	37	9.3	2-6	.333	1-5	.200	0-0	.000	1	2	3	0.8	4	0	2	2	0	2	5	1.3
31 Caleb JOHNSON	3-0	6	2.0	1-2	.500	0-0	.000	2-2	1.000	0	0	0	0.0	2	0	0	0	0	0	4	1.3
05 Trevor FRANKLIN	3-0	26	8.7	0-4	.000	0-0	.000	2-3	.667	1	0	1	0.3	0	0	0	0	0	0	2	0.7
03 John BURKE	5-1	35	7.0	0-4	.000	0-4	.000	0-0	.000	0	2	2	0.4	7	0	0	4	1	0	0	0.0
UMKC	7	14	400	171-364	.470	51-143	.357	77-107	.720	60	144	204	29.1	128	2	74	101	23	42	470	67.1
Opponents	7	14	400	179-371	.482	58-129	.450	101-142	.711	63	144	207	29.6	91	0	102	86	15	54	517	73.9

Team Statistics		UMKC	OPP	Date	Opponent		Score	Att.
SCORING		470	517	11/29/12	*IUPUI	W	79-65	1045
Points per game		67.1	73.9	12/01/12	*WESTERN ILLINOIS	L	63-68	893
Scoring margin			+6.8	12/31/12	*at NebOmaha	L	65-77	642
FIELD GOALS-ATT		171-364	179-371	01/03/13	*SOUTH DAKOTA STATE	L	61-77	1046
Field goal pct		.470	.482	01/05/13	*NORTH DAKOTA STATE	L	44-63	1118
3 POINT FG-ATT		51-143	58-129	01/12/13	*at South Dakota	W	90-86	1682
3-point FG pct		.357	.450	01/17/13	*at Oakland	L	68-81	2345
3-pt FG made per game		7.3	8.3					
FREE THROW-ATT		77-107	101-142					
Free throw pct		.720	.711					
F-Throws made per game		11.0	14.4					
REBOUNDS		204	207					
Rebounds per game		29.1	29.6					
Rebounding margin			+.4					
ASSISTS		74	102					
Assists per game		10.6	14.6					
TURNOVERS		101	86					
Turnovers per game		14.4	12.3					
Turnover margin		-2.1						
Assist/turnover ratio		.7	1.2					
STEALS		42	54					
Steals per game		6.0	7.7					
BLOCKS		23	15					
Blocks per game		3.3	2.1					
Attendance		8771	15978					
Home game-Avg/Game		4-1026	3-1556					
Neutral site-Avg/game			0-0					
Score by Periods 1	st 2nd	OT OT2	OT3 Totals					
	97 273		470					
Opponent 25	54 263		517					

BASKETBALL

				Total		3-Point	ers	Free thr	ows	F	Reboi	unds						
Opponent	Date	Score		fg-fga	pct		pct	ft-fta	pct	off	def	tot avg	pf	а	t/o	blk	stl	pts avg
at Seton Hall	11/9/1	36-75	L	15-48	.31	3-15	.20	3-15	.20	7	21	28 28.0	18	6	20	1	9	36 36.0
vs Lincoln (MO)	11/13/	99-64	W	35-58	.60	9-17	.52	20-24	.83	15	32	47 37.5	14	20	18	5	4	99 67.5
vs Albany	11/17/	59-62	L	18-52	.34	9-22	.40	14-19	.73	10	20	30 35.0	25	10	13	4	4	59 64.7
vs Norfolk State	11/18/	63-57	W	18-38	.47	6-14	.42	21-29	.72	3	26	29 33.5	12	9	13	4	7	63 64.2
at Ohio State	11/23/	45-91	L	14-55	.25	1-15	.06	16-23	.69	14	16	30 32.8	22	5	18	2	3	45 60.4
IUPUI	11/29/	79-65	W	31-58	.53	7-23	.30	10-19	.52	13	25	38 33.7	17	13	16	7	8	79 63.5
WESTERN ILLINOIS	12/1/1	63-68	L	20-50	.40	8-21	.38	15-20	.75	9	21	30 33.1	22	11	12	4	5	63 63.4
at North Dakota	12/05/	73-70	W	27-56	.48	7-17	.41	12-20	.60	14	27	41 34.1	23	10	14	1	5	73 64.6
at LOUISVILLE	12/8/1	47-99	L	14-52	.26	5-22	.22	14-20	.70	13	20	33 34.0	22	9	24	5	7	47 62.7
APPALACHIAN STAT	12/16/	71-81	L	26-51	.51	3-14	.21	16-17	.94	10	13	23 32.9	20	10	14	3	9	71 63.5
IOWA STATE	12/19/	61-76	L	22-48	.45	10-19	.52	7-10	.70	5	16	21 31.8	9	9	12	2	6	61 63.3
SOUTHEAST MISSO	12/22/	65-66	L	22-63	.34	10-27	.37	11-13	.84	11	24	35 32.1	14	13	8	2	2	65 63.4
at Kansas State	12/29/	44-52	L	16-48	.33	4-12	.33	8-12	.66	13	23	36 32.4	24	5	19	4	4	44 61.9
at Omaha	12/31/	65-77	L	26-58	.44	3-19	.15	10-12	.83	11	24	35 32.6	20	8	18	4	11	65 62.1
SOUTH DAKOTA ST.	1/3/13	61-77	L	23-52	.44	8-19	.42	7-9	.77	5	21	26 32.1	16	10	12	2	5	61 62.1
NORTH DAKOTA ST.	1/5/13	44-63	L	13-40	.32	3-15	.20	15-20	.75	5	20	25 31.7	12	5	14	4	4	44 60.9
UTAH VALLEY	1/9/13	66-78	L	27-52	.51	4-12	.33	8-12	.66	7	16	23 31.2	15	8	14	5	3	66 61.2
at South Dakota	01/12/	90-86	W	33-54	.61	13-24	.54	11-15	.73	8	20	28 31.0	21	16	8	1	2	90 62.8
at Oakland	01/17/	68-81	L	25-52	.48	9-22	.40	9-12	.75	9	13	22 30.5	20	11	21	1	7	68 63.1
Kansas City		1199		425-985	.431	122-349	.350	227-321	.707	182	398	580 30.5	346	188	288	61	105 1	199 63.1
Opponents		1388		487-1014	.480	136-319	.426	278-413	.673	193	419	612 32.2	301	284	228	62	149 1	388 73.1

UMKC Game-by-Game Statistics

Opponent Game-by-Game Statistics

				Total		3-Point	ers	Free thr	ows	I	Rebou	unds						
Opponent	Date	Score		fg-fga	pct	3fg-fga	pct	ft-fta	pct	off	def	tot avg	pf	а	t/o	blk	stl	pts avg
at Seton Hall	11/9/1	36-75	L	25-51	.49	10-24	.41	15-26	.57	12	32	44 44.0	19	19	15	3	11	75 75.0
vs Lincoln (MO)	11/13/	99-64	W	21-64	.32	10-24	.41	12-15	.80	14	10	24 34.0	22	11	13	3	6	64 69.5
vs Albany	11/17/	59-62	L	17-42	.40	5-10	.50	23-28	.82	8	23	31 33.0	21	7	15	3	5	62 67.0
vs Norfolk State	11/18/	63-57	W	23-61	.37	4-18	.22	7-12	.58	15	20	35 33.5	20	11	12	2	7	57 64.5
at Ohio State	11/23/	45-91	L	31-51	.60	9-16	.56	20-30	.66	9	31	40 34.8	17	21	13	10	8	91 69.8
IUPUI	11/29/	79-65	W	24-57	.42	6-13	.46	11-20	.55	10	16	26 33.3	13	11	18	1	7	65 69.0
WESTERN ILLINOIS	12/1/1	63-68	L	22-48	.45	7-12	.58	17-24	.70	8	22	30 32.9	14	12	11	5	6	68 68.9
at North Dakota	12/05/	73-70	W	25-50	.50	6-16	.37	14-30	.46	6	22	28 32.2	19	12	10	7	7	70 69.0
at LOUISVILLE	12/8/1	47-99	L	37-66	.56	8-18	.44	17-26	.65	16	31	47 33.9	20	19	12	4	16	99 72.3
APPALACHIAN STAT	12/16/	71-81	L	26-47	.55	6-11	.54	23-30	.76	10	15	25 33.0	17	15	11	3	5	81 73.2
IOWA STATE	12/19/	61-76	L	31-55	.56	11-23	.47	3-5	.60	9	23	32 32.9	14	24	13	1	8	76 73.5
SOUTHEAST MISSO	12/22/	65-66	L	24-52	.46	3-11	.27	15-21	.71	5	29	34 33.0	14	13	7	5	3	66 72.8
at Kansas State	12/29/	44-52	L	17-53	.32	2-10	.20	16-31	.51	19	21	40 33.5	14	12	11	4	9	52 71.2
at Omaha	12/31/	65-77	L	28-58	.48	10-22	.45	11-18	.61	9	22	31 33.4	14	13	16	3	11	77 71.6
SOUTH DAKOTA ST.	1/3/13	61-77	L	29-57	.50	12-27	.44	7-9	.77	7	25	32 33.3	9	21	10	1	5	77 72.0
NORTH DAKOTA ST.	1/5/13	44-63	L	24-55	.43	4-18	.22	11-13	.84	13	24	37 33.5	14	12	7	1	8	63 71.4
UTAH VALLEY	1/9/13	66-78	L	31-51	.60	4-9	.44	12-17	.70	7	18	25 33.0	13	18	10	2	10	78 71.8
at South Dakota	01/12/	90-86	W	26-49	.53	11-19	.57	23-31	.74	5	15	20 32.3	14	13	4	2	3	86 72.6
at Oakland	01/17/	68-81	L	26-47	.55	8-18	.44	21-27	.77	11	20	31 32.2	13	20	20	2	14	81 73.1
Opponents		1388		487-1014	.480	136-319	.426	278-413	.673	193	419	612 32.2	301	284	228	62	149	1388 73.1
Kansas City		1199		425-985	.431	122-349	.350	227-321	.707	182	398	580 30.5	346	188	288	61	105	1199 63.1

Game-by-Game Results

Opponent	Date	Score	Points	Rebounds	Assists	Steals	Blocked Shots
at Seton Hall	11/09/12	36-75	(9)Fred CHATMON	(8)Fred CHATMON	(4)Estan TYLER	(3)Nelson KIRKSEY	(1)Fred CHATMON
INCOLN (MO)	11/13/12	99-64	(17)Kirk KORVER	(9)Brad REID	(6)Estan TYLER	(2)Mason WEDEL	(3)Fred CHATMON
s Albany (NY)	11/17/12	59-62	(17)Estan TYLER	(8)Fred CHATMON	(6)Estan TYLER	(1)Thomas STATON	(2)Kirk KORVER
						(1)Estan TYLER	
						(1)Nate ROGERS	
						(1)Nelson KIRKSEY	
s Norfolk State	11/18/12	63-57	(15)Estan TYLER	(5)Trinity HALL	(3)Estan TYLER	(3)Fred CHATMON	(2)Fred CHATMON
				(5)Fred CHATMON			(2)Trinity HALL
at Ohio State	11/23/12	45-91	(7)Thomas STATON	(4)Trinity HALL	(2)Estan TYLER	(1)Nate ROGERS	(1)Trinity HALL
			(7)Estan TYLER	(4)Nelson KIRKSEY		(1)Nelson KIRKSEY	(1)Kirk KORVER
						(1)Mason WEDEL	
UPUI	11/29/12	79-65	(20)Fred CHATMON	(9)Fred CHATMON	(3)Estan TYLER	(2)Nate ROGERS	(4)Fred CHATMON
						(2)Kirk KORVER	
WESTERN ILLINOIS	12/01/12	63-68	(15)Thomas STATON	(5)Fred CHATMON	(4)Estan TYLER	(1)Trinity HALL	(2)Fred CHATMON
						(1)Fred CHATMON	(2)Trinity HALL
						(1)Thomas STATON	
						(1)Nelson KIRKSEY	
						(1)Alton TANNER	
t North Dakota	12/05/12	73-70	(16)Nate ROGERS	(13)Fred CHATMON	(3)Thomas STATON	(1)Kirk KORVER	(1)Thomas STATON
					(3)Kirk KORVER	(1)Trinity HALL	
						(1)Thomas STATON	
						(1)John BURKE	
						(1)Mason WEDEL	
t Louisville	12/08/12	47-99	(9)Trinity HALL	(6)Nelson KIRKSEY	(3)Nate ROGERS	(3)Nelson KIRKSEY	(1)Trinity HALL
			(9)Nelson KIRKSEY				(1)Fred CHATMON
							(1)Trevor FRANKLIN
							(1)Brad REID
							(1)Kirk KORVER
PPALACHIAN STATE	12/16/12	71-81	(18)Nelson KIRKSEY	(3)Nelson KIRKSEY	(4)Nate ROGERS	(3)Nelson KIRKSEY	(1)Nate ROGERS
				(3)Caleb JOHNSON		(3)Thomas STATON	(1)Fred CHATMON
				(3)Fred CHATMON			(1)Nelson KIRKSEY
OWA STATE	12/19/12	61-76	(17)Estan TYLER	(7)Fred CHATMON	(4)Estan TYLER	(2)Nelson KIRKSEY	(1)Fred CHATMON
							(1)Brad REID
OUTHEAST MISSOL	12/22/12	65-66	(14)Nate ROGERS	(13)Fred CHATMON	(9)Estan TYLER	(1)Estan TYLER	(1)Fred CHATMON
						(1)Alton TANNER	(1)Caleb JOHNSON
t K-State	12/29/12	44-52	(13)Thomas STATON	(16)Fred CHATMON	(4)Estan TYLER	(1)Fred CHATMON	(2)Fred CHATMON
						(1)Estan TYLER	
						(1)Nate ROGERS	
						(1)Alton TANNER	
at NebOmaha	12/31/12	65-77	(23)Thomas STATON	(8)Fred CHATMON	(3)Estan TYLER	(2)Thomas STATON	(2)Kirk KORVER
						(2)Nate ROGERS	
						(2)Fred CHATMON	
SOUTH DAKOTA ST/	01/03/13	61-77	(14)Thomas STATON	(6)Fred CHATMON	(5)Thomas STATON	(2)Alton TANNER	(1)Fred CHATMON
				(6)Nelson KIRKSEY			(1)Brad REID
NORTH DAKOTA ST	01/05/13	44-63	(10)Estan TYLER	(5)Fred CHATMON	(2)Estan TYLER	(1)Fred CHATMON	(3)Fred CHATMON
						(1)Estan TYLER	
						(1)Nate ROGERS	
						(1)Kirk KORVER	
TAH VALLEY	01/09/13	66-78	(15)John BURKE	(6)Brad REID	(5)Aaron WASHINGTON	(1)Kirk KORVER	(3)Brad REID
				(6)Fred CHATMON		(1)Nelson KIRKSEY	
						(1)John BURKE	
at South Dakota	01/12/13	90-86	(25)Estan TYLER	(7)Brad REID	(5)Estan TYLER	(1)Thomas STATON	(1)Brad REID
						(1)Fred CHATMON	
at Oakland	01/17/13	68-81	(20)Estan TYLER	(6)Fred CHATMON	(4)Thomas STATON	(2)Thomas STATON	(1)Fred CHATMON

Kansas City/Opponent Player Game Highs

KANSAS CITY - INDIVIDUAL GAME HIGHS

25

10

18

5 5

9 1.000 (2-2)

> 7 10

> 16

9

3

4

6

31

12

18

6

11

10 10

14 1.000 (9-9)

14

10

8

5

7

5

.889 (8-9)

1.000 (2-2)

1.000 (8-8)

1.000 (2-2) 1.000 (2-2)

1.000 (6-6)

Points

Field Goals Made

3-Point FG Made

3-Point FG Att.

Free Throws Made

FT Pct (min 3 made) Rebounds

OPPONENT INDIVIDUAL GAME HIGHS

Free Throw Att.

Blocked Shots

Turnovers

Assists

Steals

Fouls

Points

Field Goals Made

3-Point FG Made

Free Throws Made

FT Pct (min 3 made) Rebounds

3-Point FG Att.

Free Throw Att.

Blocked Shots

Turnovers

Assists

Steals

Fouls

FG Pct (min 5 made)

3-Pt FG Pct (min 2 made)

Field Goal Att.

FG Pct (min 5 made)

3-Pt FG Pct (min 2 made)

Field Goal Att.

TYLER, Estan at South Dakota (01/12/13)
TYLER, Estan at South Dakota (01/12/13)
STATON, Thomas at Omaha (12/31/12)
KIRKSEY, Nelson vs Appalachian State (12/16/12)
TYLER, Estan at South Dakota (01/12/13)
KORVER, Kirk vs Lincoln (MO) (11/13/20)
KORVER, Kirk vs Albany (11/17/12)
TYLER, Estan vs South Dakota St. (1/3/13)
STATON, Thomas vs lowa State (12/19/12)
TYLER, Estan at North Dakota (12/05/12)
KORVER, Kirk vs Albany (11/17/12)
CHATMON, Fred vs IUPUI (11/29/12)
ROGERS, Nate at South Dakota (01/12/13)
CHATMON, Fred at Kansas State (12/29/12)
TYLER, Estan vs Southeast Missouri (12/22/12)
Five Players
CHATMON, Fred vs IUPUI (11/29/12)
TYLER, Estan at Ohio State (11/23/12)
CHATMON, Fred at South Dakota (01/12/13)
STATON, Thomas vs Utah Valley (1/9/13)
ROGERS, Nate at Omaha (12/31/12)
ROGERS, Nate at North Dakota (12/05/12)
ROGERS, Nate vs Albany (11/17/12)

THE LAST TIME A UMKC TEAM...

Scored 100 points 102 at Houston Baptist, 12/12/09 Shot 60 percent from the field .611 (33-54) at South Dakota, 1/12/13
Made 10 three-pointers
13 at South Dakota, 1/12/13
Made 15 three-pointers
16 vs. Longwood, 11/26/11
Had 60 rebounds
65 vs. U.S. International, 2/18/91
Had 50 rebounds
52 vs. Youngstown State, 12/21/02
Had 25 assists
25 vs. Longwood, 11/26/11
Had 10 steals
11 vs. Omaha, 12/31/12
Had 10 blocks
11 vs. North Dakota, 12/7/11 (tied school record)

THE LAST TIME UMKC HAD A PLAYER(S)...

Had 7 players in double figures in scoring 7 at Oakland, 2/24/00 Had 6 players in double figures in scoring 6 at Houston Baptist, 12/12/09 Had 3 players score 20+ points 3 vs Oakland, 1/14/06 Had a Triple-Double Never Scored 50 points 54, Michael Watson at Oral Roberts, 2/22/03 **Scored 40 points** 40, Dane Brumagin at Oakland, 12/6/07 Scored 30 points 30, Reggie Chamberlain at Oakland, 12/3/11 Had 20 rebounds 21, Spencer Johnson vs. North Dakota State, 12/28/10 Had 10 assists 10, Tim Blackwell vs. Chicago State, 2/6/06

BASKETBALL

Website: UMKCKangaroos.com Twitter: @TheUMKCRoos

Kansas City Team Season Highs and Lows

Kansas City - TEAM GAME HIGHS

Kansas City - GAME LOWS

POINTS	99	vs Lincoln (MO) (11/13/20)	POINTS	36	at Seton Hall (11/9/12)
FIELD GOALS MADE	35	vs Lincoln (MO) (11/13/20)	FIELD GOALS MADE	13	NORTH DAKOTA ST. (1/5/13)
FIELD GOAL ATTEMPTS	63	SOUTHEAST MISSOURI	FIELD GOAL ATTEMPTS	38	vs Norfolk State (11/18/12)
(12/22/12)			FIELD GOAL PERCENTAGE	.255 (14-55)	at Ohio State (11/23/12)
FIELD GOAL PERCENTAGE	.611 (33-54)	at South Dakota (01/12/13)	3 PT FIELD GOALS MADE	1	at Ohio State (11/23/12)
3 PT FIELD GOALS MADE	13	at South Dakota (01/12/13)	3 PT FG ATTEMPTS	12	at Kansas State (12/29/12)
3 PT FG ATTEMPTS	27	SOUTHEAST MISSOURI		12	UTAH VALLEY (1/9/13)
(12/22/12)			3 PT FG PERCENTAGE	.067 (1-15)	at Ohio State (11/23/12)
3 PT FG PERCENTAGE	.542 (13-24)	at South Dakota (01/12/13)	FREE THROWS MADE	3	at Seton Hall (11/9/12)
FREE THROWS MADE	21	vs Norfolk State (11/18/12)	FREE THROW ATTEMPTS	9	SOUTH DAKOTA ST. (1/3/13)
FREE THROW ATTEMPTS	29	vs Norfolk State (11/18/12)	FREE THROW PERCENTAGE	.200 (3-15)	at Seton Hall (11/9/12)
FREE THROW PERCENTAGE	.941 (16-17)A	PPALACHIAN STATE (12/16/12)	REBOUNDS	21	IOWA STATE (12/19/12)
REBOUNDS	47	vs Lincoln (MO) (11/13/20)	ASSISTS	5	at Ohio State (11/23/12)
ASSISTS	20	vs Lincoln (MO) (11/13/20)		5	at Kansas State (12/29/12)
STEALS	11	at Omaha (12/31/12)		5	NORTH DAKOTA ST. (1/5/13)
BLOCKED SHOTS	7	IUPUI (11/29/12)	STEALS	2	SEMO (12/22/12)
TURNOVERS	24	at LOUISVILLE (12/8/12)		2	at South Dakota (01/12/13)
FOULS	25	vs Albany (11/17/12)	BLOCKED SHOTS	1	Four times
		· · · · ·	TURNOVERS	8	SEMO (12/22/12)
Opponent - GAME HIGHS				8	at South Dakota (01/12/13)
••			FOULS	9	IOWA STATE (12/19/12)
POINTS	99	at LOUISVILLE (12/8/12)			
FIELD GOALS MADE	37	at LOUISVILLE (12/8/12)	Opponent - GAME LOWS		
FIELD GOAL ATTEMPTS	66	at LOUISVILLE (12/8/12)			
FIELD GOAL PERCENTAGE	.608 (31-51)	UTAH VALLEY (1/9/13)	POINTS	52	at Kansas State (12/29/12)
	.608 (31-51)	at Ohio State (11/23/12)	FIELD GOALS MADE	17	vs Albany (11/17/12)
3 PT FIELD GOALS MADE	12	SOUTH DAKOTA ST. (1/3/13)		17	at Kansas State (12/29/12)
3 PT FG ATTEMPTS	27	SOUTH DAKOTA ST. (1/3/13)	FIELD GOAL ATTEMPTS	42	vs Albany (11/17/12)
3 PT FG PERCENTAGE	.583 (7-12)	WESTERN ILLINOIS (12/1/12)	FIELD GOAL PERCENTAGE	.321 (17-53)	at Kansas State (12/29/12)
FREE THROWS MADE	23	at South Dakota (01/12/13)	3 PT FIELD GOALS MADE	2	at Kansas State (12/29/12)
	23A	PPALACHIAN STATE (12/16/12)	3 PT FG ATTEMPTS	9	UTAH VALLEY (1/9/13)
	23	vs Albany (11/17/12)	3 PT FG PERCENTAGE	.200 (2-10)	at Kansas State (12/29/12)
FREE THROW ATTEMPTS	31	at South Dakota (01/12/13)	FREE THROWS MADE	3	IOWA STATE (12/19/12)
	31	at Kansas State (12/29/12)	FREE THROW ATTEMPTS	5	IOWA STATE (12/19/12)
FREE THROW PERCENTAGE	.846 (11-13)	NORTH DAKOTA ST. (1/5/13)	FREE THROW PERCENTAGE	.467 (14-30)	at North Dakota (12/05/12)
REBOUNDS	47	at LOUISVILLE (12/8/12)	REBOUNDS	20	at South Dakota (01/12/13)
ASSISTS	24	IOWA STATE (12/19/12)	ASSISTS	7	vs Albany (11/17/12)
STEALS	16	at LOUISVILLE (12/8/12)	STEALS	3	SEMO (12/22/12)
BLOCKED SHOTS	10	at Ohio State (11/23/12)		3	at South Dakota (01/12/13)
TURNOVERS	20	at Oakland (01/17/13)	BLOCKED SHOTS	1	Four times
FOULS	20	vs Lincoln (MO) (11/13/20)	TURNOVERS	4	at South Dakota (01/12/13)
10015	22		FOULS	9	SOUTH DAKOTA ST. (1/3/13)
			10015	9	56611 BAROTA 51. (1/5/15)

Game-by-Game Starters

Gam	e:	G	G	E	E	<u>c</u>	Game:	G	G	E	E	C
N9	at Seton Hall	Tyler	Rogers	Hall	Korver	Johnson	J17 at Oakland	Tyler	Washington	Kirksey	Staton	Chatmon
N13	Lincoln	Tyler	Rogers	Hall	Korver	Chatmon	J19 at IPFW					
N17	vs. Albany	Tyler	Rogers	Hall	Korver	Chatmon	J22 Hou. Bap.					
N18	vs. Norfolk St.	Tyler	Rogers	Hall	Korver	Chatmon	J26 Omaha					
N23	at Ohio St.	Tyler	Rogers	Hall	Korver	Chatmon	J31 at NDSU					
N29	IUPUI	Tyler	Rogers	Hall	Korver	Chatmon	F2 at SDSU					
D1	W. Illinois	Tyler	Rogers	Hall	Korver	Chatmon	F6 at Hou. Bap.					
D5	at N. Dakota	Tyler	Rogers	Kirksey	Staton	Chatmon	F9 USD					
D8	at Louisville	Tyler	Rogers	Kirksey	Staton	Chatmon	F14 IPFW					
D16	App. St.	Tyler	Rogers	Hall	Staton	Chatmon	F16 Oakland					
D19	lowa St.	Tyler	Burke	Kirksey	Tanner	Chatmon	F23 at TBA					
D22	SEMO	Tyler	Burke	Kirksey	Tanner	Chatmon	F28 at W. Illinois					
D29	at K-State	Tyler	Burke	Tanner	Korver	Chatmon	M2 at IUPUI					
D31	at Omaha	Tyler	Rogers	Staton	Korver	Chatmon						
J3	SDSU	Tyler	Rogers	Staton	Korver	Chatmon						
J5	NDSU	Tyler	Staton	Kirksey	Korver	Chatmon						
J9	Utah Valley	Washington	Burke	Kirksey	Korver	Chatmon						
J12	at USD	Washington	Burke	Kirksey	Korver	Chatmon						


2012-13 IV/Radio Roster



#0 Nate Rogers 6-1 • 195 • Jr. • G Maywood, Ill.



#1 Nelson Kirksey 6-3 • 195 • Jr. • F/G Pittsburgh, Pa.



#3 John Burke 6-3 • 205 • Fr. • G Atlanta, Ga.



#4 Mason Wedel 6-1 • 180 • Fr. • G Shawnee, Kan.



#5 Trevor Franklin 6-6 • 180 • RFr. • F Oakland Park, Fla.



#13 Thomas Staton 6-6 • 225 • Sr. • G/F Southfield, Mich.




#33 Brad Reid 6-11 • 250 • Sr. • C Tantanoola, South Australia

V

5. BASKETBALL



#10 Alton Tanner 6-8 • 200 • So. • F Houston, Texas



#21 Fred Chatmon 6-9 • 230 • Jr. • F/C Cleveland, Ohio



#44 Kirk Korver 6-7 • 220 • Jr. • F Pella, Iowa



#11 Estan Tyler 6-1 • 175 • So. • G St. Paul, Minn.



#23 Trinity Hall 6-7 • 205 • Jr. • F Kansas City, Kan.



Matt Brown Head Coach • Sixth Season Shippensburg University, 1994



#12 Aaron Washington 6-0 • 165 • Jr. • G Kansas City, Kan.



#31 Caleb Johnson 6-9 • 215 • Jr. • F/C Sacramento, Calif.

Kansas City Season Recaps and Box Scores

Game 1

Nov. 19, 2012 South Orange, N.J. Walsh Gymnasium

Seton Hall 75, Kansas City 36

(South Orange, N.J.) – The Kansas City men's basketball squad battled the Seton Hall Pirates in the first half, but they were held to only 14 second-period points on the way to a 75-36 season-opening loss on Friday night.

The 'Roos (0-1) played right with the Pirates (1-0) in the opening eight minutes, getting a three from sophomore Estan Tyler to make it 13-11 in favor of the home squad with 12:20 on the clock. SHU then went on a 14-2 rally that spanned 5:33 to take control.

UMKC wouldn't let it get away though, getting the margin back down to 12 at the break, led by the final five points of the half from junior center Fred Chatmon. The Pirates took a 34-22 lead into the intermission thanks to 52.4 percent shooting. UMKC hit only 33.3 percent in the half, led by six points from both Tyler and junior forward Kirk Korver.

The final half is where it fell apart, with Seton Hall jumping on Kansas City for a 17-2 run, making it a 27-point game with 14:31 on the clock.

By the 9:24 mark, the Pirates were up by 33, and pushed it to as many as 40 before the contest was over. UMKC was out-scored 41-14 in the period overall, and shot just 28.6 percent.

Chatmon led UMKC with nine points, while Tyler finished with eight. Chatmon also set a career-high with eight boards in the outing. The 'Roos had 20 turnovers that turned into 30 Pirate points on the night, while getting out-rebounded by a 44-28 clip.

	Kansas City 99, Lincoln 64
Game	Nov. 13, 2012
2	Kansas City, Mo.
2	Swinney Recreation Center

(Kansas City, Mo.) – The Kansas City men's basketball squad opened the home portion of the schedule with a 99-64 trouncing of Lincoln (Mo.) on Tuesday night, shooting 60 percent from the floor.

The 'Roos (1-1) led from start to finish in the contest, thanks in part to a hot start from junior forward Kirk Korver. He hit four of his career-best five three pointers in the opening half, and helped Kansas City move its lead to double-digits by the 11:42 mark to stay. He tallied 11 of the team's first 19 points.

The NCAA Division II Blue Tigers (0-2) shot only 30 percent in the first period. The contest was considered an exhibition for LU, but the guests played with plenty of intensity. The two squads battled back-and-forth through the middle part of the half, but Korver sparked another Kangaroo run with a three at the 6:05 mark, starting a 14-1 spurt that virtually ended the contest, giving them a 26-point advantage with 2:40 left in the half. They would go into the break with a 51-29 lead.

UMKC hit 57.6 percent in the period, including a 7-of-13 clip from three-point land in the opening stanza. Korver had 14 points to lead the 'Roos, while Charles Cole tallied 14 for LU. Kansas City also had a 24-14 advantage on the glass.

The 'Roos saw the Blue Tigers cut it to 15 early in the final period, but by the 13:56 mark it was back to a 25-point lead on an old-fashioned three-point play by Thomas Staton. By the seven minute mark it was a 30-point lead, and the 'Roos were running the fast break for numerous dunks and layups.

UMKC out-scored Lincoln 16-2 in fast break points, and shot a blistering 64 percent from the floor, with only four threes attempted in the final stanza. For the game, the 'Roos bench out-scored the Blue Tigers 60-22.

The only Kangaroo to finish in double-figures was Korver with 17 points, but all 13 players scored at least four points. Seven players ended the night with eight or more points as well. The team finished with a 47-24 rebound edge, and was paced by a career-high nine boards from senior center Brad Reid. Sophomore guard Estan Tyler had six assists to only one turnover as well. For LU, Cole tallied 20 points and 10 rebounds.

VISITORS: Kansas City 0-1	
tot-fg 3-pt rebounds	
## Player fg fga fg fga ft fta of de tot pf tp a to blk s mi	n
23 HALL, f 1 5 0 1 1 5 1 0 1 2 3 0 1 0 1 21	
44 KORVER, f 3 6 0 1 0 0 0 2 2 2 6 0 2 0 0 21	
31 JOHNSON, c 0 0 0 0 0 0 0 1 1 3 0 0 1 0 0 6	
00 ROGERS, g 1 5 0 3 0 0 2 4 6 1 2 0 2 0 0 20	
11 TYLER, g 3 10 2 3 0 0 0 2 2 2 8 4 2 0 2 33	
01 KIRKSEY 1 3 0 1 1 3 0 0 0 0 3 1 1 0 3 16	
03 BURKE 0 0 0 0 0 0 0 1 1 0 0 0 0 0 4	
04 WEDEL 1 4 1 4 0 0 0 0 0 3 1 1 0 2 15	
05 FRANKLIN 0 2 0 0 0 0 0 0 0 0 0 0 0 0 0 0 0 0 0	
10 TANNER 0 1 0 1 0 0 0 0 0 1 0 0 0 0 10	
13 STATON 0 1 0 1 0 1 0 2 2 2 0 0 5 0 1 10	
21 CHATMON 4 8 0 0 1 6 2 6 8 1 9 0 2 1 0 18	
33 REID 1 3 0 0 0 0 1 0 1 4 2 0 2 0 0 17	
TEAM 1 3 4	
TOTAL FG% 31.3%	
3-Pt. FG% 20.0%	
F Throw % 20.0%	
HOME TEAM: Seton Hall 1-0	
tot-fg 3-pt rebounds	
## Player fg fga fg fga ft fta of de tot pf tp a to blk s mi	n
02 MOBLEY, f 3 4 1 2 3 4 2 8 10 1 10 0 2 1 1 22	
22 OLIVER, f 4 9 1 4 4 4 2 3 5 4 13 2 3 0 3 27	
21 TEAGUE, c 4 6 0 0 6 14 3 4 7 3 14 2 1 0 0 20	
0 MAAYAN, g 2 3 1 2 0 0 0 0 0 1 5 6 3 1 5 28	
23 EDWIN, g 6 10 4 6 0 2 1 3 4 4 16 4 3 0 1 22	
10 SMYTH 1 5 1 3 0 0 0 5 5 3 3 2 0 0 0 24	
13 KARLIS 2 7 1 5 0 0 1 0 1 0 5 1 1 0 0 17	
32 JOHNSON 1 1 0 0 0 0 1 0 1 1 2 0 0 0 0 4	
33 AUDA 2 6 1 2 2 2 0 2 2 1 7 2 1 1 0 23	
50 GERAMIPOOR 0 0 0 0 0 0 0 4 4 1 0 0 1 0 1 13	
TEAM 2 3 5	
TOTAL FG% 49.0%	
3-Pt. FG% 41.7%	
F Throw % 57.7%	
Officials: Earl Walton, Brent Hampton and Paul Faia	
Technical fouls: Kansas City-None. Seton Hall-None.	
Technical fouls: Kansas City-None. Seton Hall-None. Attendance: 2600	

## Player	fg	fga	fg	fga	ft	fta	of	de	tot	pf	tp	а	to	blk	s	mir
01 Preston	2	12	2	5	2	2	0	2	2	2	8	6	5	2		27
03 Jackson	0	1	0	1	1	2	0	0	0	0	1	0	0	0	0	7
04 Fifer	1	5	1	3	0	0	0	0	0	3	3	1	0	0	0	19
12 Ridle	3	7	1	1	0	0	2	1	3	5	7	2	2	0	0	17
20 Motley	2	7	2	7	0	0	0	1	1	0	6	0	1	0	0	17
23 Watkins	1	2	1	2	0	-	2	1	3	3	3	1	~	0	-	16
32 Whitson	3	4	1	1	2	_	1	0	1	1	9	-	2	0	-	17
33 Gentle		3	0	2	0	~	0	0	0	1	0	~	0	0	-	16
35 Stanciel	1	3	0	-	1		1	0	1	3	3	~	1	0		17
42 Cole	6	14	2	2	6	÷	~	4	10	1	20	1	1	0		29
50 Harris	2	-	0	0	0	1	0	1	1	3	4	0	1	1	0	18
TOTAL FG%		.8%														
3-Pt. FG% F Throw %		.7%														
HOME TEAM: Kansa	ns Cit	v 1-1														
		t-fq		pt			re	bo	und	s						
## Player	fq	fga	fq	fga	ft	fta	of	de	tot	pf	tp	а	to	blk	s	mir
21 CHATMON, f	ĩ	2	0	0	2	3	1	5	6	2	4	0	2	3	0	13
23 HALL, f	3	4	1	1	2	2	0	2	2	3	9	3	0	0	1	13
44 KORVER, f	6	8	5	6	0	0	0	1	1	0	17	1	2	0	0	18
00 ROGERS, g	1	3	0	1	0	0	0	1	1	2	2	1	4	0	0	15
11 TYLER, p	3	7	1	3	0	0	1	2	3	0	7	6	1	0	0	22
01 KIRKSEY	3	5	0	0	2	2	3	2	5	0	8	1	1	0	0	17
10 TANNER	2	7	2	4	3	4	3	1	4	2	9	2	1	0	0	17
13 STATON	4	4	0	0	1		0	0	0	0	9	1	1	0	0	11
31 JOHNSON	2	3	0	1	2	_	0	2	2	1	6	1	3	0	-	10
33 REID	3	4	0	-	2	-	4	_	9	2	8	~	1	2		17
03 BURKE	2	2	0	0	2	_	1	3	4	1	6	~	2	0	-	14
04 WEDEL	4	6	0	0	0	÷	0	-	5	1	8		0	0	_	22
05 FRANKLIN TEAM	1	3	0	1	4	4	0 2	0 3	0 5	0	6	0	0	0	0	12
TOTAL FG%	60	.3%														
3-Pt. FG%	52	.9%														
	83	.3%														
F Throw % Technical fouls: Line																



Albany 62, Kansas City 59 Nov. 17, 2012 Uncasville, Conn. Mohegan Sun Arena

(Uncasville, Conn.) – A three-pointer at the buzzer fell just short as the Kansas City men's basketball team dropped a 62-59 decision to Albany on Saturday at the Mohegan Sun Arena in game two of the Naismith Memorial Hall of Fame Tip-Off.

UMKC (1-2) fell behind early in the contest by an 11-5 margin, but kept it close thanks to junior guard Nate Rogers and sophomore guard Estan Tyler. The two spurred a 12-4 run, capped by a three from junior forward Krk Korver to give the 'Roos a two-point lead with 8:13 to play in the half.

The two switched leads a few more times the rest of the way, but back-toback threes from Alton Tanner and Rogers with 3:41 on the clock put the score at 25-21 in favor of Kansas City. The 'Roos went into the half with a 26-23 lead, thanks in part to an 11-4 advantage in points off turnovers, forcing 10 from the Great Danes (3-1).

Neither team shot the ball well, with UMKC hitting 32.1 percent and UA shooting 33.3 percent. The 'Roos also had a 19-13 advantage in rebounding. Tyler had a game-high eight points, while Rogers tallied seven. Rogers also guarded UA leading scorer Mike Black, holding him to four points in the period.

The second stanza saw the 'Roos push their lead to five on the first possession, but a 9-0 rally over the next six-plus minutes gave the lead back to Albany. The Great Danes turned up the pressure on defense in the half, holding UMKC without a field goal until the 12:37 mark. The field goal was a three from Korver, pulling it to within one. Korver scored 10 of the first 12 points of the half for Kansas City.

Albany got a boost in the period from their two leading scorers, especially guard Jacob lati. He hit a three at the 8:09 mark to push the Danes lead to 10. Black also got into the scoring mix in the final half, mostly from the free throw line. With 5:13 left, it was an 11-point lead for UA. The Great Danes would only score from that line the rest of the way as UMKC rallied.

A three-pointer from Tyler with 1:41 left cut the lead to five, while a dunk from Fred Chatmon made it a two point game with 45 second on the clock. UA's lati hit his next five charity tosses, but missed one with 15 seconds left to give the ball to the 'Roos down only three.

UMKC was fouled with six seconds on the clock, but Tyler hit both free throw to cut it to one. On the in-bounds pass the 'Roos fouled lati again, and he hit both shots to give the ball to the 'Roos with four seconds left. The three-point attempt by Thomas Staton was off the mark though, sending the Great Danes to the Springfield bracket championship game Sunday against Loyola.

The 'Roos were led by Tyler with a career-high 17 points, while Korver had 16 and Rogers put up 10. Chatmon was the leading rebounder, matching his career-high at eight. The Great Danes finished with a 31-30 advantage in rebounds, and shot 47.6 percent in the final half. lati tallied a game-high 24, while Black had 16. The two were a combined 19-of-22 from the line. UMKC shot 34.6 percent in the game.

tot-fg 3-pt rebounds ## Player fg fag fg fg a ft fa of de tot pf tp a to blk s min 23 HALL 0 7 0 0 1 1 1 0 1 1 0 1 0 1 0 0 1 1 0 1 <td< th=""><th>VISITORS:</th><th>Kansas City</th><th>1-0</th><th>2</th><th></th><th></th><th></th><th></th><th></th><th></th><th></th><th></th><th></th><th></th><th></th><th></th><th></th><th></th></td<>	VISITORS:	Kansas City	1-0	2														
## Player fg	thomas.	runsus erey			3-	pt			re	boı	unds	5						
23 HALL, f 0 7 0 0 1 2 1 3 4 2 1 0 1 0 0 16 44 KORVER, f 0 7 0 0 0 1 2 1 3 4 2 1 0 1 0 0 16 44 KORVER, f 0 0 0 0 0 1 2 1 3 4 2 1 0 1 0 0 16 44 KORVER, f 0 0 0 0 0 1 3 5 8 4 0 3 1 0 25 00 ROGERS, g 4 10 2 6 0 0 0 1 1 5 10 1 0 0 1 32 11 TYLER, g 5 8 3 4 4 4 0 3 3 3 17 6 3 0 1 35 01 KIRKSEY 1 3 0 1 1 3 0 1 1 3 17 6 3 0 1 15 04 WEDEL 0 0 0 0 0 0 0 0 0 0 0 1 0 1 1 1 0 0 11 10 TANNER 1 1 1 1 0 0 0 1 1 2 2 4 1 1 0 0 15 13 STATON 2 6 0 1 0 0 1 1 2 2 4 1 1 0 0 15 13 STATON 2 6 0 1 0 0 1 1 2 2 4 1 1 0 0 11 17 TAL FG% 34.6% 3.Pt. FG% 40.9% FThrow % 73.7% HOME TEAM: Albany 3-1 tot-fg 3-pt rebounds ## Player fg fga fg fga ft fta of detot pf tp a to blk s min 30 Guerrier, f 1 3 0 1 0 0 0 1 1 2 2 3 2 0 0 1 16 11 Metaff, c 2 2 0 0 1 2 0 1 2 2 3 2 1 1 0 25 44 Puk, c 0 3 0 0 2 2 0 2 2 3 2 1 1 1 0 25 44 Puk, c 0 3 0 0 0 0 0 0 0 0 0 0 0 0 0 0 0 0 0	## Plaver						ft	fta	of	de	tot	pf	tp	а	to	blk	s	min
21 CHATMON, c 2 6 0 0 0 3 5 8 4 4 0 3 1 0 25 00 ROGERS, g 4 10 2 6 0 0 1 1 5 10 1 0 1 32 11 TYLER, g 5 8 3 4 4 0 3 1 1 0 0 1 13 0 1 13 0 1 13 0 1 1 0 0 0 0 0 0 0 0 1 1 1 0 1 1 1 0 1 1 0 <td></td> <td></td> <td>~</td> <td></td>			~															
00 ROGERS, g 4 10 2 6 0 0 1 1 5 10 1 0 0 1 32 11 TVLER, g 5 8 3 4 4 0 3 3 17 6 0 1 32 1 1 33 17 6 3 0 1 33 1 1 3 0 1 15 1 1 3 0 1 1 1 0 0 0 0 1 1 1 0 0 1 1 1 0 0 0 0 1 1 1 0 0 0 1 1 1 0 0 0 1 1 1 0 0 0 1 1 1 0 0 1 1 1 0 0 0 1 1 1 0 0 1 1 1 0 1 1 1 0 1 1 1 1 <t< td=""><td>44 KORVE</td><td>ER, f</td><td>3</td><td>11</td><td>3</td><td>9</td><td>7</td><td>8</td><td>3</td><td>2</td><td>5</td><td>2</td><td>16</td><td>0</td><td>0</td><td>2</td><td>0</td><td>28</td></t<>	44 KORVE	ER, f	3	11	3	9	7	8	3	2	5	2	16	0	0	2	0	28
11 TYLER.g 5 8 3 4 4 0 3 3 1 7 6 3 0 1 35 0 1 35 0 1 35 0 1 35 0 1 35 0 1 35 0 1 35 0 1 35 0 1 15 0 1 15 0 1 1 0 0 0 0 0 0 0 0 0 1 1 1 1 1 0 0 0 0 1 1 1 1 1 1 0 0 0 1 1 1 1 0 0 0 1	21 CHAT	NON, c	2	6	0	0	0	0	3	5	8	4	4	0	3	1	0	25
01 KIRKSEY 1 3 0 1 1 3 3 0 1 1 5 3 0 1 1 1 0 0 0 0 0 0 0 0 0 0 0 0 0 0 0 0 1 1 1 0 0 0 0 0 0 0 0 0 0 1 1 1 0 0 0 0 0 0 0 0 0 0 1 1 0<	00 ROGE	RS, g	4	10	2	6	0	0	0	1	1	5	10	1	0	0	1	32
04 WEDEL 0 0 0 0 0 0 0 1 1 1 0 0 1 1 1 0 0 1 1 1 0 0 1 1 1 0 0 1 1 1 1 0 0 1 1 1 0 0 1 1 1 0 0 1 1 1 0 0 1 1 1 0 0 1 1 1 0 0 1 1 1 0 0 1 1 1 0 0 0 1 1 1 0 1 1 1 0 0 1 1 1 0 0 1 1 1 0 0 1 1 1 0 0 1 1 1 0 0 1 1 1 1 0 1 1 1 1 1 1 1 1 1 1 1 1 1 1 <td>11 TYLER</td> <td>, g</td> <td>5</td> <td>8</td> <td>3</td> <td>4</td> <td>4</td> <td>4</td> <td>0</td> <td>3</td> <td>3</td> <td>3</td> <td>17</td> <td>6</td> <td>3</td> <td>0</td> <td>1</td> <td>35</td>	11 TYLER	, g	5	8	3	4	4	4	0	3	3	3	17	6	3	0	1	35
10 TANNER 1 1 1 0 0 0 0 3 1 1 0 0 5 3 1 1 0 0 5 3 1 1 0 0 5 3 1 1 0 0 5 3 1 1 0 0 1 </td <td>01 KIRKSI</td> <td>ΞŶ</td> <td>1</td> <td>3</td> <td>0</td> <td>1</td> <td>1</td> <td>3</td> <td>0</td> <td>1</td> <td>1</td> <td>3</td> <td>3</td> <td>0</td> <td>1</td> <td>0</td> <td>1</td> <td>15</td>	01 KIRKSI	ΞŶ	1	3	0	1	1	3	0	1	1	3	3	0	1	0	1	15
13 STATON 2 6 0 1 0 0 1 1 2 2 4 1 1 0 1 1 7 </td <td>04 WEDE</td> <td>L</td> <td>0</td> <td>0</td> <td>0</td> <td>0</td> <td>0</td> <td>0</td> <td>0</td> <td>0</td> <td>0</td> <td>1</td> <td>0</td> <td>1</td> <td>1</td> <td>0</td> <td>0</td> <td>11</td>	04 WEDE	L	0	0	0	0	0	0	0	0	0	1	0	1	1	0	0	11
33 REID 0 0 0 1 2 2 3 1 0 2 1 0 1 1 1 0 1 0 1 1 1 1 1 0 1 </td <td>10 TANN</td> <td>ER</td> <td>1</td> <td>1</td> <td>1</td> <td>1</td> <td>0</td> <td>0</td> <td>0</td> <td>0</td> <td>0</td> <td>0</td> <td>3</td> <td>1</td> <td>1</td> <td>0</td> <td>0</td> <td>5</td>	10 TANN	ER	1	1	1	1	0	0	0	0	0	0	3	1	1	0	0	5
TEAM 1 <th1< th=""> 1 <th1< th=""> <th1< th=""></th1<></th1<></th1<>	13 STATO	N	2	6	0	1	0	0	1	1	2	-	4	1	1	0	1	17
TOTAL FG% 34.6% 3-Pt. FG% 40.9% F Throw % 73.7% HOME TEAM: Albany 3-1 tot-fg tot-fg 3-pt rebounds fg fga fg fga ft fta of de tot pf tp a 30 Guerrier, f 1 30 Guerrier, fg 1 30 Guerrier, fg 2 11 Metcaff, c 2 21 Metcaff, c 2 20 lati,g 6 8 3 9 0 2 10 Black,g 2 2 3 11 Devlin 0 0 1 1 0 2 12 Hoteland 3 0 1 1 0<	33 REID		0	0	0	0	1	2	2	3	5	3	1	0	2	1	0	16
3-Pt. FG% 40.9% FThrow % 73.7% HOME TEAM: Albany 3-1 tot-fg 3-pt rebounds ## Player fg fga fg fga ffa of de tot pt p a tot bk s 30 Guerrier, f 1 3 0 1 0 0 1 1 2 2 3 0 1 10 0 1 1 2 2 3 0 1 10 0 1 1 2 2 3 0 1 1 0 2 2 3 0 1 1 0 2 2 3 2 1 1 0 2 2 3 2 1 1 0 2 2 3 2 1 1 0 2 2 3 1 0 0 0 0 0 0 0 0 2 2 3 2 1 1 0 2 0 0 0 0 0 0 0 0 0 0 0 0 <td>TEAM</td> <td></td> <td></td> <td></td> <td></td> <td></td> <td></td> <td></td> <td></td> <td>1</td> <td>1</td> <td></td> <td></td> <td></td> <td></td> <td></td> <td></td> <td></td>	TEAM									1	1							
F Throw % 73.7% HOME TEAM: Albany 3-1 tot-fg 3-pt rebounds ## Player fg fag fg fg a ft fa of detot pf pt a tot-fg 30 Guerrier, f 1 0 1 0 1 2 2 0 1 16 2 2 0 1 1 1 0 1 1 2 1 1 1 0 1 1 2 1 1 1 0 1 1 2 1 1 1 0 25 4 1 1 0 25 4 1 0 1 0 1 0 2 2 2 1 1 0 25 44 Puk, c 0 3 4 1 0 0 0 0 0 0 0 0 2 1 1 0 25 1 1 0 25 1 1 0 25 1 1 0 0 0 0 0 0 0 0 0<	TOTAL FG																	
$ \begin{array}{c c c c c c c c c c c c c c c c c c c $																		
tot-fg 3-pt rebounds ## Player fg fga fg fga ft fa of de tot pf r ta of blk s s 30 Guerrier, f 13 0 1 0 1 2 2 0 1 1 2 2 1 1 0 2 21 Metcalf, c 2 2 0 0 1 2 2 2 1 1 0 25 44 Puk, c 0 0 0 2 2 2 2 2 2 1 1 0 25 44 Puk, c 0 3 4 9 0 0 2 2 2 2 0	F Throw %	ò	73	.7%														
## Player fg fg a fg fg a ft fg a ft ft a of de tot pf tp a to blk s min 30 Guerrier, f 1 3 0 1 0 0 0 1 1 2 2 3 0 1 1 2 2 0 0 1 1 2 0 0 1 1 2 2 0 0 1 1 0 2 2 0 0 1 1 0 2 2 0 0 1 1 0 2 2 1 1 0 1 0 2 2 1 1 1 0 2 0	HOMETE	AM: Albany		-fa	3-	pt			re	boı	inde	5						
21 Metcalf, c 2 2 0 0 1 2 6 1 7 2 5 2 1 1 0 25 44 Puk, c 0 3 0 0 2 0 2 0	## Dlavor																	
44 Puk, c 0 3 0 0 2 0 2 1 1 1 0 26 00 lati, g 6 8 3 4 9 10 0 2 2 3 2 1 1 1 0 26 00 lati, g 2 8 2 1 1 1 0 1 1 0 0 0 1 1 0 0 0 0 0 0 0 0 1 1 0 0 0 0 1 1 0 1 1 0 0 0 0 0 0 0 0 0 0 0 0 0 0 0 0 1 1			fq	fga			ı ft	fta	of	de		-	tp	а	to	blk	s	min
00 lati, g 6 8 3 4 9 10 0 2 2 3 24 0 0 0 3 3 10 Black, g 2 8 2 3 10 12 1 4 4 16 0 0 3 3 03 Evans 0 0 0 0 0 0 0 0 1 1 3 4 4 16 0 4 0 1 3 31 Evans 0 0 0 0 0 0 0 0 0 1 4 4 16 4 0 15 11 Devin 0 2 0 1 0 0 0 0 0 0 0 0 0 0 0 0 0 15 11 13 2 2 2 0 10 10 0 10 0 0 0 0 0 0 0 0 0 10 0 0 1 <					fg	fga					tot	pf						
10 Black,g 2 8 2 3 10 12 1 3 4 1 6 0 1 34 03 Evans 0 0 0 0 0 0 0 0 1 0 1 5 16 0 4 0 1 34 03 Evans 0 0 0 0 0 0 0 0 0 0 0 0 1 0 1 5 1 0 2 0	30 Guerri	er, f	1	3	fg 0	fga 1	0	0	0	1	tot 1	pf 2	2	0	3	0	1	16
03 Evans 0 0 0 0 0 0 0 0 0 1 0 1 1 5 11 Devlin 0 2 0 1 0 1 0 1 5 1 Devlin 0 2 0 0 0 0 1 0 0 0 2 2 1 0 1 0	30 Guerri 21 Metca	er, f	1 2	3 2	fg 0 0	fga 1 0	0 1	0 2	0 6	1 1	tot 1 7	pf 2 2	2 5	0 2	3 1	0 1	1 0	16 25
11 Devlin 0 2 0 1 0 0 0 1 1 0 0 0 2 0 0 5 12 Hooley 3 7 0 0 0 0 2 2 3 6 1 2 0 0 9 14 Rowley 3 5 0 0 1 1 6 7 3 7 0 0 0 1 2 0 0 0 19 20 Johnson 1 0 <td>30 Guerri 21 Metca 44 Puk, c</td> <td>er, f</td> <td>1 2 0</td> <td>3 2 3</td> <td>fg 0 0 0</td> <td>fga 1 0 0</td> <td>0 1 2</td> <td>0 2 2</td> <td>0 6 0</td> <td>1 1 2</td> <td>tot 1 7 2</td> <td>pf 2 2 3</td> <td>2 5 2</td> <td>0 2 1</td> <td>3 1 1</td> <td>0 1 1</td> <td>1 0 0</td> <td>16 25 26</td>	30 Guerri 21 Metca 44 Puk, c	er, f	1 2 0	3 2 3	fg 0 0 0	fga 1 0 0	0 1 2	0 2 2	0 6 0	1 1 2	tot 1 7 2	pf 2 2 3	2 5 2	0 2 1	3 1 1	0 1 1	1 0 0	16 25 26
12 Hooley 3 7 0 0 0 2 2 3 6 1 2 0 2 2 1 14 Rowley 3 5 0 0 1 2 1 6 1 2 0 2 2 7 1 0	30 Guerri 21 Metca 44 Puk, c 00 lati, g	er, f lf, c	1 2 0 6	3 2 3 8	fg 0 0 0 3	fga 1 0 4	0 1 2 9	0 2 2 10	0 6 0 0	1 1 2 2	tot 1 7 2 2	pf 2 2 3 3	2 5 2 24	0 2 1 0	3 1 1 0	0 1 1 0	1 0 0 1	16 25 26 32 34
14 Rowley 3 5 0 0 1 2 1 6 7 3 7 0 3 0 0 19 20 Johnson 0 1 0	30 Guerri 21 Metca 44 Puk, c 00 lati, g 10 Black,	er, f lf, c	1 2 0 6 2	3 2 3 8 8	fg 0 0 3 2	fga 1 0 4 3	0 1 2 9 10	0 2 2 10 12	0 6 0 0	1 2 2 3	tot 1 7 2 2 4	pf 2 2 3 3 4	2 5 2 24 16	0 2 1 0 0	3 1 1 0 4	0 1 1 0 0	1 0 0 1	16 25 26 32 34
20 Johnson 0 1 0	30 Guerri 21 Metca 44 Puk, c 00 lati, g 10 Black, 03 Evans	er, f lf, c g	1 2 0 6 2 0	3 2 3 8 8 0	fg 0 0 3 2 0	fga 1 0 4 3 0	0 1 2 9 10 0	0 2 10 12 0	0 6 0 1 0	1 2 2 3 0	tot 1 7 2 2 4 0	pf 2 2 3 3 4 0	2 5 2 24 16 0	0 2 1 0 0	3 1 1 0 4 1	0 1 1 0 0 0	1 0 0 1 1	16 25 26 32 34 5
22 Wiegmann 0 3 0 1 0 0 2 2 1 0 1 0 0 8 TEAM 3 3 1 0 0 8 1 0 0 8 1 0 0 8 1 0 0 8 1 0 0 8 1 0 0 8 1 0 0 8 1 0 0 8 1 0 0 8 1 0 0 8 1 0 0 0 0 3 3 1 0 0 0 0 3 3 1 0 <t< td=""><td>30 Guerri 21 Metca 44 Puk, c 00 lati, g 10 Black, 03 Evans 11 Devlin 12 Hoole</td><td>er, f lf, c g y</td><td>1 2 0 6 2 0 3</td><td>3 2 3 8 0 2 7</td><td>fg 0 0 3 2 0 0 0</td><td>fga 1 0 4 3 0 1</td><td>0 1 2 9 10 0 0</td><td>0 2 10 12 0 0 0</td><td>0 6 0 1 0 0 0</td><td>1 2 3 0 1 2</td><td>tot 1 7 2 4 0 1 2</td><td>pf 2 3 4 0 3</td><td>2 5 2 24 16 0 0 6</td><td>0 2 1 0 0 0 2 1</td><td>3 1 0 4 1 0 2</td><td>0 1 0 0 0 0</td><td>1 0 0 1 1 0 2</td><td>16 25 26 32 34 5 5 27</td></t<>	30 Guerri 21 Metca 44 Puk, c 00 lati, g 10 Black, 03 Evans 11 Devlin 12 Hoole	er, f lf, c g y	1 2 0 6 2 0 3	3 2 3 8 0 2 7	fg 0 0 3 2 0 0 0	fga 1 0 4 3 0 1	0 1 2 9 10 0 0	0 2 10 12 0 0 0	0 6 0 1 0 0 0	1 2 3 0 1 2	tot 1 7 2 4 0 1 2	pf 2 3 4 0 3	2 5 2 24 16 0 0 6	0 2 1 0 0 0 2 1	3 1 0 4 1 0 2	0 1 0 0 0 0	1 0 0 1 1 0 2	16 25 26 32 34 5 5 27
TEAM 3 3 TOTAL FG% 40.5% 3.9 3Pt. FG% 50.0% 5 F Throw % 82.1% 0 Officials: Bill McCarthy, Joe DeMayo, Gary Pucino 3	30 Guerri 21 Metca 44 Puk, c 00 lati, g 10 Black, 03 Evans 11 Devlin 12 Hoole 14 Rowle	er, f lf, c g y y	1 2 0 6 2 0 3 3	3 2 3 8 0 2 7 5	fg 0 0 3 2 0 0 0 0 0	fga 1 0 4 3 0 1 0	0 1 2 9 10 0 0 1	0 2 10 12 0 0 0 2	0 6 0 1 0 0 0 1	1 2 3 0 1 2 6	tot 1 7 2 4 0 1 2 7	pf 2 3 4 0 3 3 3	2 5 24 16 0 6 7	0 2 1 0 0 2 1 0	3 1 0 4 1 0 2 3	0 1 0 0 0 0 0	1 0 0 1 1 0 2 0	16 25 26 32 34 5 5 27 19
TOTAL FG% 40.5% 3-Pt. FG% 50.0% F Throw % 82.1% Officials: Bill McCarthy, Joe DeMayo, Gary Pucino	30 Guerri 21 Metca 44 Puk, c 00 lati, g 10 Black, 03 Evans 11 Devlin 12 Hoole 14 Rowle 20 Johnse	er, f lf, c g y y yon	1 2 0 6 2 0 0 3 3 0	3 2 3 8 8 0 2 7 5 1	fg 0 0 3 2 0 0 0 0 0 0 0	fga 1 0 4 3 0 1 0 0 0	0 1 2 9 10 0 0 1 0	0 2 10 12 0 0 2 0	0 6 0 1 0 0 0 1 0	1 2 2 3 0 1 2 6 0	tot 1 7 2 4 0 1 2 7 0	pf 2 3 4 0 3 3 0 3 0	2 5 24 16 0 6 7 0	0 2 1 0 0 2 1 0 0	3 1 0 4 1 0 2 3 0	0 1 0 0 0 0 0 1	1 0 0 1 1 0 2 0 0	16 25 26 32 34 5 5 27 19 3
3-Pt. FG% 50.0% F Throw % 82.1% Officials: Bill McCarthy, Joe DeMayo, Gary Pucino	30 Guerri 21 Metca 44 Puk, c 00 lati, g 10 Black, 03 Evans 11 Devlin 12 Hoole 14 Rowle 20 Johns 22 Wiegn	er, f lf, c g y y yon	1 2 0 6 2 0 0 3 3 0	3 2 3 8 8 0 2 7 5 1	fg 0 0 3 2 0 0 0 0 0 0 0	fga 1 0 4 3 0 1 0 0 0	0 1 2 9 10 0 0 1 0	0 2 10 12 0 0 2 0	0 6 0 1 0 0 0 1 0	1 2 2 3 0 1 2 6 0 2	tot 1 7 2 4 0 1 2 7 0 2	pf 2 3 4 0 3 3 0 3 0	2 5 24 16 0 6 7 0	0 2 1 0 0 2 1 0 0	3 1 0 4 1 0 2 3 0	0 1 0 0 0 0 0 1	1 0 0 1 1 0 2 0 0	16 25 26 32 34 5 5 27 19 3
F Throw % 82.1% Officials: Bill McCarthy, Joe DeMayo, Gary Pucino	30 Guerri 21 Metca 44 Puk, c 00 lati, g 10 Black, 03 Evans 11 Devlin 12 Hoole 14 Rowle 20 Johns 22 Wiegn TEAM	er, f lf, c g y y on nann	1 2 0 6 2 0 0 3 3 0 0	3 2 3 8 8 0 2 7 5 1 3	fg 0 0 3 2 0 0 0 0 0 0 0	fga 1 0 4 3 0 1 0 0 0	0 1 2 9 10 0 0 1 0	0 2 10 12 0 0 2 0	0 6 0 1 0 0 0 1 0	1 2 2 3 0 1 2 6 0 2	tot 1 7 2 4 0 1 2 7 0 2	pf 2 3 4 0 3 3 0 3 0	2 5 24 16 0 6 7 0	0 2 1 0 0 2 1 0 0	3 1 0 4 1 0 2 3 0	0 1 0 0 0 0 0 1	1 0 0 1 1 0 2 0 0	16 25 26 32 34 5 5 27 19 3
Officials: Bill McCarthy, Joe DeMayo, Gary Pucino	30 Guerri 21 Metca 44 Puk, c 00 lati, g 10 Black, 03 Evans 11 Devlir 12 Hoole 14 Rowle 20 Johns; 22 Wiegn TEAM TOTAL FG	er, f lf, c g y y on nann %	1 2 0 6 2 0 0 3 3 0 0 40	3 2 3 8 8 0 2 7 5 1 3 .5%	fg 0 0 3 2 0 0 0 0 0 0 0	fga 1 0 4 3 0 1 0 0 0	0 1 2 9 10 0 0 1 0	0 2 10 12 0 0 2 0	0 6 0 1 0 0 0 1 0	1 2 2 3 0 1 2 6 0 2	tot 1 7 2 4 0 1 2 7 0 2	pf 2 3 4 0 3 3 0 3 0	2 5 24 16 0 6 7 0	0 2 1 0 0 2 1 0 0	3 1 0 4 1 0 2 3 0	0 1 0 0 0 0 0 1	1 0 0 1 1 0 2 0 0	16 25 26 32 34 5 5 27 19 3
	30 Guerri 21 Metca 44 Puk, c 00 Iati, g 10 Black, 03 Evans 11 Devlir 12 Hoole 14 Rowle 20 Johns 22 Wiegn TEAM TOTAL FG 3-Pt. FG%	er, f lf, c g y y yon nann %	1 2 0 6 2 0 0 3 3 0 0 40 50	3 2 3 8 8 0 2 7 5 1 3 .5% .0%	fg 0 0 3 2 0 0 0 0 0 0 0	fga 1 0 4 3 0 1 0 0 0	0 1 2 9 10 0 0 1 0	0 2 10 12 0 0 2 0	0 6 0 1 0 0 0 1 0	1 2 2 3 0 1 2 6 0 2	tot 1 7 2 4 0 1 2 7 0 2	pf 2 3 4 0 3 3 0 3 0	2 5 24 16 0 6 7 0	0 2 1 0 0 2 1 0 0	3 1 0 4 1 0 2 3 0	0 1 0 0 0 0 0 1	1 0 0 1 1 0 2 0 0	16 25 26 32 34 5 5 27 19 3
Attendance: 6003	30 Guerri 21 Metca 44 Puk, c 00 lati, g 10 Black, 03 Evans 11 Devlir 12 Hoole 14 Rowle 20 Johns 22 Wiegn TEAM TOTAL FG 5-Pt. FG% F Throw %	er, f lf, c g y y on nann %	1 2 0 6 2 0 0 3 3 0 0 40 50 82	3 2 3 8 8 0 2 7 5 1 3 .5% .0% .1%	fg 0 3 2 0 0 0 0 0 0	fga 1 0 4 3 0 1 0 0 1	0 1 9 10 0 0 1 0 0	0 2 10 12 0 0 2 0 0	0 6 0 1 0 0 1 0 0	1 2 2 3 0 1 2 6 0 2 3	tot 1 7 2 2 4 0 1 2 7 0 2 3	pf 2 3 4 0 3 3 0 3 0	2 5 24 16 0 6 7 0	0 2 1 0 0 2 1 0 0	3 1 0 4 1 0 2 3 0	0 1 0 0 0 0 0 1	1 0 0 1 1 0 2 0 0	16 25 26 32 34 5 5 27 19 3
	30 Guerri 21 Metca 44 Puk, c 00 lati, g 10 Black, 03 Evans 11 Devlin 12 Hoole 14 Rowle 20 Johns 22 Wiegn TEAM TOTAL FG 3-Pt. FG% F Throw % Officials: E	er, f lf, c g y y on nann % 5ill McCarth	1 2 0 6 2 0 0 3 3 0 0 40 50 82	3 2 3 8 8 0 2 7 5 1 3 .5% .0% .1%	fg 0 3 2 0 0 0 0 0 0	fga 1 0 4 3 0 1 0 0 1	0 1 9 10 0 0 1 0 0	0 2 10 12 0 0 2 0 0	0 6 0 1 0 0 1 0 0	1 2 2 3 0 1 2 6 0 2 3	tot 1 7 2 2 4 0 1 2 7 0 2 3	pf 2 3 4 0 3 3 0 3 0	2 5 24 16 0 6 7 0	0 2 1 0 0 2 1 0 0	3 1 0 4 1 0 2 3 0	0 1 0 0 0 0 0 1	1 0 0 1 1 0 2 0 0	16 25 26 32 34 5 5 27 19 3



Kansas City Season Recaps and Box Scores

Kansas City 63, Norfolk St. 57 Nov. 18, 2012 Game Uncasville, Conn. 4

Mohegan Sun Arena

(Uncasville, Conn.) - The Kansas City men's basketball team got a complete effort on defense Sunday, knocking off 2012 NCAA Tournament participant Norfolk State by a 63-57 margin in the Hall of Fame Tip-Off at the Mohegan

The 'Roos (2-2) took the lead for good with 4:53 to play on a three-pointer from junior forward Kirk Korver, and held off the Spartans (2-3) down the stretch thanks to some clutch free throws from him and sophomore guard Estan Tyler. The 'Roos pushed their lead to as many as seven with 28 seconds left to grab the win.

The opening period started off as the Trinity Hall show, with the junior forward scoring the game's first seven points, capped by a baseline drive and dunk at the 17:44 mark. Kansas City pushed its lead to 10-1 to start the game, with NSU not hitting a field goal until 16 minutes were on the clock

Spartans used a 12-1 rally mid-way through the half to take their first lead of the game though, getting after the 'Roos on the offensive glass. The advantage was 18-14 with 8:26 left, but UMKC battled right back. A three from UMKC senior Thomas Staton gave the 'Roos a 21-18 lead, but a Brandon Goode lay-in off an offensive board a couple minutes later gave it back to the Spartans with 3:57 remaining.

The 'Roos scored the next two buckets though, and took a 26-25 lead into the locker room, NSU pulled down 12 offensive boards in the period, and out-scored the 'Roos 8-0 in second-chance points. The Kangaroos held the Spartans to only 30 percent shooting though, and shot 42 percent themselves along with 9-of-12 from the stripe. Hall led UMKC with seven points.

Kansas City fixed that issue in the second period, holding Norfolk State to only 11 boards overall, and three offensive rebounds, while pulling down 15 for itself. The 'Roos also shot 52 percent in the final stanza, and went 12-of-17 from the line.

Norfolk tied the game at 34 with 15:50 to play, but the 'Roos answered guickly a 10-0 run, getting threes from both Staton and Tyler to get their biggest lead of the night with 13:37 to play. That lead was short-lived though, as NSU scored the game's next 12 points, capped by a Goode dunk with 7:45 on the clock to get the two-point advantage.

Again the 'Roos answered though, getting threes from both Korver and Staton on successive possessions to go up 50-46 with 6:31 left. The final lead change of the night came after the Spartans tied it at 50, when Korver hit another three at the 4:53 mark.

Kansas City was 7-of-9 in the final minute from the line to seal the win. Four players finished in double figures, with the team being led for the second day in a row by Tyler with 15 points. Staton came off the bench for 14 points, while Korver had 10 and Hall finished with 11. Fred Chatmon and Hall each had five boards to lead UMKC, while Chatmon had three steals

Kansas City shot 47.4 percent in the game, while holding the Spartans to 37.7 percent. Goode led NSU with 12 points, while Rob Johnson had 11. Leading scorer Pendarvis Williams was held to only seven points.

VISITORS: Kansas City																
	to	t-fg	3-	pt			re	bo	und	s						
## Player	fg	fga	fg	fga	ft	fta	of	de	tot	pf	tp	а	to	blk	s	min
23 HALL, f	4	8	0	1	3	4	0	5	5	1	11	1	1	2	0	33
44 KORVER, f	2	5	2	5	4	4	0	4	4	0	10	1	2	0	2	30
21 CHATMON, c	1	2	0	0	3	6	1	4	5	2	5	0	0	2	3	26
00 ROGERS, g	1	4	0	0	3	3	0		1	0	5	1	1	0	1	21
11 TYLER, g	4		1	2	6	7	0	4	4	3	15	3	4	0	1	36
01 KIRKSEY	0	1	0	0	1	3	0		1	1	1	0	1	0	0	7
04 WEDEL	0	0	0	0	0	0	0	0	0	1	0	0	1	0	0	4
10 TANNER	1	2	-	1	0	0	2	2	4	3	2		1	0	-	10
13 STATON	5		3	5	1	2	0	2	2	0	14	2	1	0	0	21
31 JOHNSON	0	0	0	0	0	0	0	0	0	0	0	0	0	0	0	3
33 REID	0	1	0	0	0	0	0	1	1	1	0	0	0	0	0	9
TEAM								2	2				1			
TOTAL FG%		.4%														
3-Pt. FG%	42	.9%														
F Throw %	72	.4%														
HOME TEAM: Norfoll	c Sta	ate 2	-3													
	to	t-fg	3-	pt			re	bo	und	s						
## Player					ft	fta					tp	а	to	blk	s	min
## Player 01 JOHNSON, f	fg			fga		fta 2	of		tot		tp 11		to 3	blk 0		min 33
	fg	fga	fg 1	fga		2	of	de	tot	pf						33
01 JOHNSON, f	fg 4 0	fga 14	fg 1 0	fga 5	2	2 0	of 1 0	de 5	tot 6	pf 0	11	1 0	3	0	0 0	33
01 JOHNSON, f 24 ESTIMÈ, f	fg 4 0	fga 14 1 9	fg 1 0 0	fga 5 1	2 0	2 0 1	of 1 0	de 5 0 4 1	tot 6 0	pf 0 1	11 0	1 0 0	3 0	0 0	0 0 1	33 4
01 JOHNSON, f 24 ESTIMÈ, f 23 GOODE, c	fg 4 0 6	fga 14 1 9 7	fg 1 0 1	fga 5 1 0	2 0 0	2 0 1 0	of 1 0 2	de 5 0 4	tot 6 0 6	pf 0 1 3	11 0 12	1 0 0	3 0 2	0 0 0	0 0 1 1	33 4 19
01 JOHNSON, f 24 ESTIMÈ, f 23 GOODE, c 11 WILLIAMS, g	fg 4 0 6 3	fga 14 1 9 7 4	fg 1 0 1	fga 5 1 0 4	2 0 0 0	2 0 1 0 0	of 1 0 2 2	de 5 0 4 1 0 1	tot 6 0 6 3	pf 0 1 3 2 3 2	11 0 12 7	1 0 0 2	3 0 2 0	0 0 0 1	0 0 1 1 1	33 4 19 30
01 JOHNSON, f 24 ESTIMÈ, f 23 GOODE, c 11 WILLIAMS, g 25 HAWKINS, g	fg 4 0 6 3 0	fga 14 1 9 7 4 7	fg 1 0 1 0 1	fga 5 1 0 4 1	2 0 0 0	2 0 1 0 0	of 1 0 2 2 0	de 5 0 4 1 0 1 2	tot 6 0 6 3 0 2 3	pf 0 1 3 2 3 2 2	11 0 12 7 0	1 0 0 2 1	3 0 2 0 0	0 0 1 0	0 1 1 1 0	33 4 19 30 11
01 JOHNSON, f 24 ESTIMÈ, f 23 GOODE, c 11 WILLIAMS, g 25 HAWKINS, g 00 LILA-ST. ROSE 21 WEATHERS 22 BROWN	fg 4 0 6 3 0 2 2 3	fga 14 1 9 7 4 7 6 7	fg 1 0 1 0 1 1	fga 5 1 0 4 1 2	2 0 0 0 0 0	2 0 1 0 0 3	of 1 2 2 0 1	de 5 0 4 1 0 1 2 2	tot 6 0 6 3 0 2	pf 0 1 3 2 3 2 3 2 3	11 0 12 7 0 5 6 7	1 0 2 1 2	3 0 2 0 0	0 0 1 0	0 1 1 1 0 4 0	33 4 19 30 11 15 27 33
01 JOHNSON, f 24 ESTIMÈ, f 23 GODE, c 11 WILLIAMS, g 25 HAWKINS, g 00 LILA-ST. ROSE 21 WEATHERS	fg 4 0 6 3 0 2 2 3 3	fga 14 1 9 7 4 7 6 7 6	fg 1 0 1 0 1 1 0	fga 5 1 0 4 1 2 3	2 0 0 0 0 1	2 0 1 0 0 3 2	of 1 0 2 2 0 1 1	de 5 0 4 1 0 1 2	tot 6 0 6 3 0 2 3	pf 0 1 3 2 3 2 2	11 0 12 7 0 5 6	1 0 2 1 2 1	3 0 2 0 1 1	0 0 1 0 0	0 1 1 1 0 4 0	33 4 19 30 11 15 27
01 JOHNSON, f 24 ESTIMÈ, f 23 GOODE, c 11 WILLIAMS, g 25 HAWKINS, g 00 LILA-ST. ROSE 21 WEATHERS 22 BROWN	fg 4 0 6 3 0 2 2 3	fga 14 1 9 7 4 7 6 7 6	fg 1 0 1 1 1 0 0	fga 5 1 0 4 1 2 3 2	2 0 0 0 0 1 1	2 0 1 0 0 3 2 4	of 1 0 2 2 0 1 1 5	de 5 0 4 1 0 1 2 2	tot 6 0 6 3 0 2 3 3	pf 0 1 3 2 3 2 3 2 3	11 0 12 7 0 5 6 7	1 0 2 1 2 1 4	3 0 2 0 1 1 1	0 0 1 0 0 0 1	0 1 1 1 0 4 0	33 4 19 30 11 15 27 33 26
01 JOHNSON, f 24 ESTIMÈ, f 23 GOODE, c 11 WILLIAMS, g 25 HAWKINS, g 00 LILA-ST, ROSE 21 WEATHERS 22 BROWN 35 GASTON	fg 4 0 6 3 0 2 2 3 3	fga 14 1 9 7 4 7 6 7 6	fg 1 0 1 1 1 0 0	fga 5 1 0 4 1 2 3 2 0	2 0 0 0 1 1 3	2 0 1 0 0 3 2 4	of 1 0 2 2 0 1 1 5	de 5 0 4 1 0 1 2 2 4	tot 6 0 6 3 0 2 3 9	pf 0 1 3 2 3 2 2 3 3 3	11 0 12 7 0 5 6 7 9	1 0 2 1 2 1 4 0	3 0 2 0 1 1 1 4	0 0 1 0 0 1 0 1 0	0 1 1 1 0 4 0 0	33 4 19 30 11 15 27 33 26
01 JOHNSON, f 24 ESTIMÈ, f 23 GOODE, c 11 WILLIAMS, g 25 HAWKINS, g 00 LILA-ST. ROSE 21 WEATHERS 22 BROWN 35 GASTON 45 ROGERS	fg 4 0 6 3 0 2 2 3 3 0	fga 14 1 9 7 4 7 6 7 6	fg 1 0 1 1 1 0 0	fga 5 1 0 4 1 2 3 2 0	2 0 0 0 1 1 3	2 0 1 0 0 3 2 4	of 1 0 2 2 0 1 1 5 0	de 5 0 4 1 0 1 2 2 4 0	tot 6 3 0 2 3 9 0	pf 0 1 3 2 3 2 2 3 3 3	11 0 12 7 0 5 6 7 9	1 0 2 1 2 1 4 0	3 0 2 0 1 1 1 4	0 0 1 0 0 1 0 1 0	0 1 1 1 0 4 0 0	33 4 19 30 11 15 27 33 26
01 JOHNSON, f 24 ESTIME, f 23 GOODE, c 11 WILLIAMS, g 25 HAWKINS, g 00 LILA-ST. ROSE 21 WEATHERS 22 BROWN 35 GASTON 45 ROGERS Team TOTAL FG% 3-Pt. FG%	fg 4 0 3 0 2 3 3 0 37	fga 14 1 9 7 4 7 6 7 6 0	fg 1 0 1 1 1 0 0 0	fga 5 1 0 4 1 2 3 2 0	2 0 0 0 1 1 3	2 0 1 0 0 3 2 4	of 1 0 2 2 0 1 1 5 0	de 5 0 4 1 0 1 2 2 4 0	tot 6 3 0 2 3 9 0	pf 0 1 3 2 3 2 2 3 3 3	11 0 12 7 0 5 6 7 9	1 0 2 1 2 1 4 0	3 0 2 0 1 1 1 4	0 0 1 0 0 1 0 1 0	0 1 1 1 0 4 0 0	33 4 19 30 11 15 27 33 26
01 JOHNSON, f 24 ESTIMĚ, f 23 GOODE, c 11 WILLIAMS, g 25 HAWKINS, g 00 LILA-ST, ROSE 21 WEATHERS 22 BROWN 35 GASTON 45 ROGERS Team TOTAL FG% 3-PL, FG%	fg 4 0 6 3 0 2 2 3 3 0 37 22 58	fga 14 1 9 7 4 7 6 7 6 7 6 0 .2% .2%	fg 1 0 1 0 1 0 0 0	fga 5 1 0 4 1 2 3 2 0 0	2 0 0 0 0 1 1 3 0	2 0 1 0 0 3 2 4 0	of 1 2 2 0 1 1 5 0 2	de 5 0 4 1 0 1 2 2 4 0	tot 6 3 0 2 3 9 0	pf 0 1 3 2 3 2 2 3 3 3	11 0 12 7 0 5 6 7 9	1 0 2 1 2 1 4 0	3 0 2 0 1 1 1 4	0 0 1 0 0 1 0 1 0	0 1 1 1 0 4 0 0	33 4 19 30 11 15 27 33 26
01 JOHNSON, f 24 ESTIMÉ, f 23 GOODE, c 11 WILLIAMS, g 00 LILA-ST. ROSE 21 WEATHERS 22 BROWN 35 GASTON 45 ROGERS Team TOTAL FG% 3-Pt. FG% F Throw % Officials: Ken Clark, C	fg 4 0 3 2 2 3 3 0 37 22 58 iary	fga 14 1 9 7 4 7 6 7 6 7 6 0 .2% .3% 7 rrac	fg 1 0 1 0 1 0 1 0 0 0	fga 5 1 0 4 1 2 3 2 0 0 0 Gary	2 0 0 0 1 1 3 0	2 0 1 0 0 3 2 4 0	of 1 2 2 0 1 1 5 0 2	de 5 0 4 1 0 1 2 4 0 1	tot 6 0 6 3 0 2 3 3 9 0 3	pf 0 1 3 2 3 2 3 3 1	11 0 12 7 0 5 6 7 9 0	1 0 2 1 2 1 4 0	3 0 2 0 1 1 1 4	0 0 1 0 0 1 0 1 0	0 1 1 1 0 4 0 0	33 4 19 30 11 15 27 33 26
01 JOHNSON, f 24 ESTIMĚ, f 23 GOODE, c 11 WILLIAMS, g 25 HAWKINS, g 00 LILA-ST, ROSE 21 WEATHERS 22 BROWN 35 GASTON 45 ROGERS Team TOTAL FG% 3-PL, FG%	fg 4 0 3 2 2 3 3 0 37 22 58 iary	fga 14 1 9 7 4 7 6 7 6 7 6 0 .2% .3% 7 rrac	fg 1 0 1 0 1 0 1 0 0 0	fga 5 1 0 4 1 2 3 2 0 0 0 Gary	2 0 0 0 1 1 3 0	2 0 1 0 0 3 2 4 0	of 1 2 2 0 1 1 5 0 2	de 5 0 4 1 0 1 2 4 0 1	tot 6 0 6 3 0 2 3 3 9 0 3	pf 0 1 3 2 3 2 3 3 1	11 0 12 7 0 5 6 7 9 0	1 0 2 1 2 1 4 0	3 0 2 0 1 1 1 4	0 0 1 0 0 1 0 1 0	0 1 1 1 0 4 0 0	33 4 19 30 11 15 27 33 26
01 JOHNSON, f 24 ESTIMÉ, f 23 GOODE, c 11 WILLIAMS, g 00 LILA-ST. ROSE 21 WEATHERS 22 BROWN 35 GASTON 45 ROGERS Team TOTAL FG% 3-Pt. FG% F Throw % Officials: Ken Clark, C	fg 4 0 3 2 2 3 3 0 37 22 58 iary	fga 14 1 9 7 4 7 6 7 6 7 6 0 .2% .3% 7 rrac	fg 1 0 1 0 1 0 1 0 0 0	fga 5 1 0 4 1 2 3 2 0 0 0 Gary	2 0 0 0 1 1 3 0	2 0 1 0 0 3 2 4 0	of 1 2 2 0 1 1 5 0 2	de 5 0 4 1 0 1 2 4 0 1	tot 6 0 6 3 0 2 3 3 9 0 3	pf 0 1 3 2 3 2 3 3 1	11 0 12 7 0 5 6 7 9 0	1 0 2 1 2 1 4 0	3 0 2 0 1 1 1 4	0 0 1 0 0 1 0 1 0	0 1 1 1 0 4 0 0	33 4 19 30 11 15 27 33 26

#3 Ohio St. 91, Kansas City 45 Nov. 23, 2012 Game Columbus, Ohio 5 Value City Arena

(Columbus, Ohio) – The Ohio State Buckeyes proved why they are ranked No. 3 in the nation on Friday night, shooting a blistering 60.8 percent and rolling over the Kansas City 'Roos, 91-45 at Value City Arena in front of a crowd of 17 478

UMKC (2-3) made the Buckeyes (4-0) earn it early in the contest, trailing just 8-3 after the first six minutes, but they heated up from there, starting with a three from Lenzelle Smith Jr., followed by nine more points in the next 55 seconds to make it 20-3.

'Roos scored the next five points, thanks to junior Kirk Korver and sophomore Estan Tyler, to get within 12, but it was all OSU from there. By the 2:01 mark, the Buckeyes were up by a 30-point margin, and took a 53-18 advantage into the half.

Kansas City shot only 23.1 percent in the half, and had 12 turnovers in the period, while Ohio State hit 67.8 percent from the field, including a 15-to-4 assist-to-turnover ratio. The Buckeves used that to out-score UMKC by a 21-1 margin in points off turnovers during the stanza

The second period saw the 'Roos improve in all those areas, only being out-scored by a 38-27 clip, but the scoring touch was never there, as the Bucks defended Kansas City hard all night. The 'Roos were held to only 25.5 percent from the floor, and hit only one three-pointer in the contest. OSU shot 52.2 percent in the final half.

The Buckeye lead got to as many as 48 in the game. Both teams were able to get their bench in for significant minutes, with Ohio State plaving Duke on Wednesday, and UMKC starting conference play on Thursday.

The 'Roos were led by Tyler and senior Thomas Staton with seven points each, while 11 different players scored. The Buckeyes were paced by leading scorer Deshaun Thomas with 21 points and eight boards, with four others in double-figures, including a double-double from Shannon Scott with 10 points and 10 assists.

VISITORS: Kansas Cit		t-fg	3-	pt			re	boı	unds	;						
## Player	fg	fga	fg	fga	ft	fta	of	de	tot	pf	tp	а	to	blk	s	min
23 HALL, f	0	9	0	3	0	0	3	1	4	0	0	0	0	1	0	20
44 KORVER, f	2	5	0	2	1	1	0	2	2	1	5	0	3	1	0	17
21 CHATMON, c	2	6	0	0	1	2	1	2	3	2	5	0	3	0	0	17
00 ROGERS, g	3	6	0	1	0	0	1	1	2	2	6	1	1	0	1	16
11 TYLER, g	2	8	0	2	3	3	1	2	3	2	7	2	6	0	0	25
01 KIRKSEY	0	3	0	0	1	2	0	4	4	3	1	0	1	0	1	18
03 BURKE	0	6	0	3	0	0	0	0	0	2	0	0	0	0	0	11
04 WEDEL	1	2	1	2	2	2	0	0	0	1	5	1	0	0	1	14
05 FRANKLIN	1	1	0	0	0	0	0	0	0	0	2	0	1	0	0	5
10 TANNER	0	2	0	1	1	2	2	1	3	4	1	0	0	0	0	18
13 STATON	1	4	0	1	5	-	1	1	2	2	7	1	3	0	0	16
31 JOHNSON	1	1	0	0	2		0	2	2	1	4	0	0	0	-	13
33 REID	1	2	0	0	0	1	0	0	0	2	2	0	0	0	0	10
TEAM							5		5							
TOTAL FG%	25	.5%														
3-Pt. FG%	6.7	7%														
F Throw %	69	.6%														
HOME TEAM: Ohio S			_													
"" Dia		t-fg				<u>.</u>			unds					ь.п.		
## Player 01 Thomas, f	19 6	fga 8	2			7	2		8	рі 1	τρ 21	d 1	2	1 1		21
12 Thompson, f	3	8 4	2	2	4	·	2	1	2	2	11	1	2	1	-	21
30 Ravenel, f	4	6	0	2	0		1	2	2	2	8	1	1	1	-	12
04 Craft, q	2	5	0	1	2	_	1	2	4	1	6	6	0	1	-	26
32 Smith Jr., g	_	5 7	3		2	-		5	4	1	13	1	0	0	_	20
03 Scott	4	7	1	1	2	_	0	3	3	1	10	10	-	0	-	23
10 Ross	3	6	1	2	4		1	4	5	3	11	0	3	0	_	24
14 Rogers	0	1	0	2	0	-	0	1	1	1	0	0	1	0	-	4
23 Williams	3	4	0	0	0	-	1	0	1	2	6	0	1	4	-	4 14
23 Williams 33 Della Valle	3	4	1	2	0	_	1	4	5	2	3	1	1	4		14
55 McDonald	1	2	0	2	0	-		2	2	2	2	0	0	2		13
TOTAL FG%		.8%	0	0	0	2	0	2	2	2	2	0	0	0	U	15
3-Pt. FG%		.3%														
F Throw %		.3%														
			•	lavh	0		ra	nk 🤇	iner	nce	r					
			1	ayL	101	9, 1	1 CI	11	-per	ice						
Officials: Ted Valenti Technical fouls: Kans				no (ЪЬ	io s	tat	o-N	lond							



Kansas City 79, IUPUI 65 Nov. 29, 2012 Kansas City, Mo. Swinney Recreation Center

(Kansas City, Mo.) - Kansas City out-scored IUPUI 42-18 in the paint and took a 38-26 rebound advantage on Thursday night in the Summit League opener, coasting to a 79-65 victory in men's basketball action at Swinney Recreation Center. Junior center Fred Chatmon was a big part of it, setting career-bests of 20 points, nine rebounds and four blocks

The Kangaroos (3-3, 1-0 SL) have now defeated the Jaguars (3-5, 0-1 SL) in back-to-back games for the first time since January 3 and 20 of 2005. It was also the largest margin of victory for the 'Roos since that season, and the biggest ever at home in the series.

The contest was back-and-forth through the first seven minutes, tied at 14, but Kansas City took control from there, going on a 20-2 run over the next six minutes. The catalyst during the rally was junior guard Nate Rogers, who scored seven of the UMKC points, while Chatmon capped it with a dunk with 6:43 to play.

The 'Roos would get that lead to as many as 20 with 2:19 to play in the half with a three from senior guard Thomas Staton. They went into the break with a 45-26 lead, shooting 47 percent and holding the Jaguars to only 34.6 percent. Kansas City also had a commanding 25-13 lead on the glass, and forced IUPUI into 14 turnovers.

Chatmon and Rogers each led the way with 11 points. IUPUI was paced by sharpshooter P.J. Hubert, who had 10.

The Jaguars heated up in the second stanza, shooting 48.4 percent, but 63.6 percent of the 'Roos shots found the net. Kansas City kept up with the Jaguar pace throughout the half, never letting the guests get closer than 14 points, while going ahead by as many as 22.

Junior forward Kirk Korver hit both of his three-pointers in the half, including a big one at the 7:03 mark that put the margin back to 17. Every time the Jags tried to go on a rally, UMKC stopped it with a bucket on the other end.

UMKC shot 53.4 percent for the game, thanks in part to the 42 points in the paint, and tallied 15 points on offensive rebounds. Rogers finished with a season-best 13 points while Staton tallied 11 and Korver put up 10, adding to the 20-point night from Chatmon, which was the highest total by any 'Roo this season,

IUPUI got 18 points from Hubert, while Donovan Gibbs had 14 and eight boards

VISITORS: IUPUI 3-5,			_													
		t-fg		pt					und	-						
## Player																min
30 Gibbsf	6	8	0	-	-	5	_	6	-	2	14	_	3	0		35
42 Pattonc	5	10	0	-	0	-	_	1	4	3	10	-	3	0	-	27
12 Riceg	0	5	0	0	_	4		1	2	2	2	-	2	0	-	28
23 Hubertg		10		5		2	0		0	1	18			0		20
25 Hartg	3	11	1	4	_	4	_	3	5	1	10		-	0	-	36
01 Gaines	0	3	0	-		2	0	-	0	0	1	-	1	0	-	10
10 Shanklin	3	8	1	3	1	3	1	3	4	0	8	1	2	0	1	27
11 Loepker	1	1	0	0	0	0	0	1	1	1	2	0	0	0	0	2
20 Esposito	0	1	0	1	0	0	0	0	0	3	0	1	0	1	0	10
24 Kitcoff TFAM	0	0	0	0	0	0	0 1	0 1	0	0	0	0	0	0	0	5
TOTAL FG%	42	.1%														
3-Pt. FG%	46	.2%														
F Throw %		.0%														
HOME TEAM: Kansas					-											
		t-fg							und							
## Player		fga														min
23 HALL, f	1	6	-	3	-	6		2	-	0	7	1	2	1		24
44 KORVER, f	4	-	_	3	-	0	1	4	5	2		2	3	0	-	25
21 CHATMON, c	-	12	0	1		10		_	9	2	20	-	-			28
00 ROGERS, g	-	10	1	4	-	0	1	1	2	1		1	-	0	-	21
11 TYLER, g	2			5	0	-	~	4	4	3	5		1	0		29
01 KIRKSEY	2	-		2	-	0	-	4	4	_	5	_	2	0	-	12
03 BURKE	0	-	0	_	-	0	0		0	0			1	1	-	4
04 WEDEL		1	1	1	0	-	-	1	1	1	3	_	0	0		11
10 TANNER	0		-	0	0	_	1	2	3	2	0	-	1	0	-	14
13 STATON	5			2	-	0	-	2	2	4	11	_	3	0		20
31 JOHNSON	0		0	0	0	-	-	0	0	0	0	-	0	0	-	1
33 REID	2	2	0	0	1	1	1	2	3	0	5	0	0	1	0	11
TEAM							1	1	2							
TOTAL FG%	53	.4%														
3-Pt. FG%		.4%														
F Throw %	_	.6%														
Officials: Lamont Sim										d						
Technical fouls: IUPU	I-N	one.	Ka	nsas	C	ity-	No	ne.								
Attendance: 1045																
First two-game win s									lan.	20,	200	5.				
Largest margin of vio	tor	y sin	ce	Jan.	3,	200	05.									

Kansas City Season Recaps and Box Scores

Western III. 68, Kansas City 63 Dec. 1, 2012 Game Kansas City, Mo. 7 Swinney Recreation Center

(Kansas City, Mo.) – The Kansas City comeback fell just short on Saturday night as Western Illinois, led by 27 points from senior guard Ceola Clark, held on for a 68-63 conference win at Swinney Recreation Center.

Kansas City (3-4, 1-1 SL) never recovered from a slow start in the game, as Western Illinois (5-3, 2-0 SL) jumped out to a 14-3 lead in the first four minutes. Clark was the leader, scoring 11 of the Leatherneck points during the run, including three treys from the all-conference guard.

UMKC would not lead the rest of the night, but made it interesting. The 'Roos committed 10 first-half turnovers, and shot only 38.1 percent from the floor while WIU hit 48 percent, and went 6-of-9 from three

Kansas City cut the margin down to only two at the 9:56 mark on a put-back layup by junior center Fred Chatmon, but the Leathernecks put it back to 10 with 3:04 remaining, holding the 'Roos scoreless for more than six minutes. They would go into the break with a 34-22 lead, getting 18 points in the period from Clark.

The Kangaroos came out with a purpose in the second half, turning it over only twice and chipping away at the WIU lead. After the Leathernecks built the lead to 14 with 16:24 on the clock, UMKC stepped up the defensive intensity, holding the guests scoreless for the next three minutes and cut-ting the score to only five at 39-34.

Western Illinois pushed its advantage back to nine though, and even got it to 10 with 10 minutes to play. Kansas City again chipped away though, getting started with a three from junior forward Nelson Kirksey at the 9:37 mark. The 'Roos turned it into a 7-0 rally after a dunk on a fastbreak by Alton Tanner, making it 49-46 with 8:28 to play.

The Leathernecks held the 'Roos off again though, and got it back to eight on a Clark three with 6:25 left. Tanner started Kansas City off on another rally though, hitting a three, followed by a layup from senior guard Thomas Staton. After trading free throws, Tanner hit a jumper in the paint with 3:06 on the clock to make it a one-point game at 58-57. That was as close as it got though, as WIU got a huge jumper in the lane by Terell Parks with a minute to play to push the advantage back to five. From there it was foul shots as the guests sealed game.

The 'Roos finished with 37 points off the bench, with no starter scoring more than seven. Staton led the way with 15, while Kirksey had 11 and Tanner tallied 10. It was the first double-digit scoring game of the season for both Kirksey and Tanner, and they became the first newcomers to post double-digit nights for the 'Roos.

Statistically, the game was nearly dead even across the board, with WIU making two more shots and shooting 5.8 percent better. Parks had 15 points and 14 boards for the Leathernecks, while Jack Houpt rounded out double-figure scorers, along with Clark's 27.

> fg fga fg fga ft fta of de tot pf tp a to blk s mir
> 4
> 7
> 2
> 3
> 1
> 1
> 1
> 2
> 2
> 11
> 0
> 1
> 0
> 1
> 3
> 1
> 1
> 1
> 2
> 1
> 1
> 0
> 1
> 3
> 1
> 1
> 1
> 1
> 0
> 1
> 3
> 1
> 1
> 1
> 1
> 1
> 1
> 1
> 1
> 1
> 1
> 1
> 1
> 1
> 1
> 1
> 1
> 1
> 1
> 1
> 1
> 1
> 1
> 1
> 1
> 1
> 1
> 1
> 1
> 1
> 1
> 1
> 1
> 1
> 1
> 1
> 1
> 1
> 1
> 1
> 1
> 1
> 1
> 1
> 1
> 1
> 1
> 1
> 1
> 1
> 1
> 1
> 1
> 1
> 1
> 1
> 1
> 1
> 1
> 1
> 1
> 1
> 1
> 1
> 1
> 1
> 1
> 1
> 1
> 1
> 1
> 1
> 1
> 1
> 1
> 1
> 1

0 23

0 27 1 16

08

1 14

1 23

0 0 0

2 0 0 0 0 0 2 3 1 0 0 0 0 14

1 1 0 02 100 08

0 1 0 1 0 0 4

 2
 7
 0
 0
 4
 8
 2
 1
 0
 1
 2
 1
 1
 1
 1
 1
 1
 1
 1
 1
 1
 1
 1
 1
 1
 1
 1
 1
 1
 1
 1
 1
 1
 1
 1
 1
 1
 1
 1
 1
 1
 1
 1
 1
 1
 1
 1
 1
 1
 1
 1
 1
 1
 1
 1
 1
 1
 1
 1
 1
 1
 1
 1
 1
 1
 1
 1
 1
 1
 1
 1
 1
 1
 1
 1
 1
 1
 1
 1
 1
 1
 1
 1
 1
 1
 1
 1
 1
 1
 1
 1
 1
 1
 1
 1
 1
 1
 1
 1
 1
 1
 1
 1
 1
 1
 1
 1

rebounds
 Gr grag ing fag af fta of de tot
 pf tp
 a
 to blk s
 min

 0 5
 0 4
 3 4
 2
 0
 2
 3
 0
 2
 1
 28

 2 5
 1 3
 2
 2
 1
 3
 4
 2
 7
 0
 0
 0
 0
 0
 2
 1
 28
 3
 6
 0
 0
 0
 1
 4
 5
 4
 6
 1
 3
 2
 1
 25
 4
 2
 7
 0
 0
 0
 0
 0
 0
 0
 0
 0
 0
 0
 0
 0
 0
 0
 0
 0
 0
 0
 0
 0
 0
 0
 0
 0
 0
 0
 0
 0
 0
 0
 0
 0
 0
 0
 0
 0
 0
 0
 0
 0
 0
 0
 0
 0
 0
 0
 0
 0
 0
 0

 3
 6
 0
 0
 0
 1
 4
 5
 4
 6
 1
 3
 2

 2
 4
 1
 3
 0
 0
 3
 3
 4
 5
 3
 1
 0

 1
 5
 1
 2
 2
 0
 1
 1
 0
 5
 4
 3
 1

 2
 3
 1
 1
 6
 1
 2
 2
 0
 1
 1
 0
 0

 2
 3
 1
 1
 6
 1
 2
 2
 0
 1
 1
 0
 0
 0
 0
 0
 0
 0
 0
 0
 0
 0
 0
 0
 0
 0
 0
 0
 0
 0
 0
 0
 0
 0
 0
 0
 0
 0
 0
 0
 0
 0
 0
 0
 0
 0
 0
 0
 0
 0
 0
 0
 0
 0
 0
 0
 0
 0
 0
 0
 0
 0
 0

00 0 0 0 0 1 2 1 2 3

24 6

 0
 0
 0
 0
 0
 0
 1
 0
 0

 0
 0
 0
 0
 0
 0
 0
 1
 0
 0

 1
 2
 0
 0
 2
 1
 0
 2
 0
 1
 0
 2

 0
 0
 0
 0
 1
 2
 0
 1
 2
 2
 1
 1
 2
 2
 2
 1
 1
 2
 2
 2
 1
 2
 2
 2
 1
 2
 2
 2
 1
 2
 2
 2
 1
 1
 2
 2
 2
 1
 2
 2
 2
 1
 2
 2
 2
 1
 2
 2
 2
 1
 2
 2
 2
 1
 2
 2
 2
 1
 2
 2
 1
 2
 2
 2
 1
 2
 2
 1
 2
 2
 1
 2
 2
 1
 2
 2
 1
 2
 2
 1
 2
 2
 2
 1
 2</

VISITORS: Western Illinois 5-3, 2-0 SL

Player

32 HOUPT, f 33 LINK, f

34 MCAVOY, f 43 PARKS, c 23 CLARK, g

10 FOSTER 12 HAWTHORNE 24 ROBERTS-Burn.

TOTAL FG%

3-Pt. FG%

F Throw %

23 HALL, f 44 KORVER, f 21 CHATMON, c

00 ROGERS, g

11 TYLER, g 01 KIRKSEY

04 WEDEL

10 TANNER

13 STATON

31 JOHNSON 33 REID

TEAM TOTAL FG%

3-Pt. FG%

F Throw %

Attendance: 893

W.BASKETBALL

52 OCHEREOBIA TEAM

tot-fg 3-pt

45.8%

58.3%

70.8% HOME TEAM: Kansas City 3-4, 1-1 SL

tot-fa 3-pt

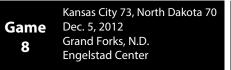
0 0 0 0

0 0 0 0

40.0%

38.1%

75.0% Officials: Hal Lusk, John Yorkovich, Toby Martinez Technical fouls: Western Illinois-None, Kansas City-None



(Grand Forks, N.D.) – Kansas City men's basketball held off a late charge and a 25-foot three-pointer to tie the game at the buzzer by North Dakota on Wednesday night, securing a 73-70 road win at the Engelstad Center

It was the first road win for Kansas City since December 10, 2011 against SEMO State. It also extended the 'Roos winning streak to four against North Dakota.

The 'Roos (4-4) jumped out to an early 9-4 lead in the first five minutes, but starting point guard Estan Tyler picked up two fouls in the process and played only seven minutes in the period. North Dakota (1-5) took advantage, scoring the game's next 16 points on the way to an 18-9 advantage with 10 minutes on the clock.

Kansas City slowly crept back in though, going on an 8-1 run to get within two. An old-fashioned three-point play by junior forward Nelson Kirksey came after a UND bucket, cutting it down to one with 6:56 remaining. The Roos forced a turnover on the defensive end on the next possession, and turned it into points in a big way on offense, as junior guard Nate Rogers drilled a three to give the 'Roos a 23-21 lead. The advantage would change two more times the rest of the way, but Kansas City took a 37-33 lead into the half.

Rogers led the 'Roos with a season-high 13 points at the half, matching his career-mark from long range with 3-of-5 three-pointers. The teams were fairly even statistically with UMKC holding a narrow 19-16 rebound edge. Kansas City shot 46.7 percent, while UND hit 45.8 percent in the half. Jamal Webb led North Dakota with 10 points

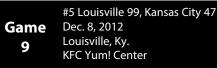
Both teams lit it up in the second half, shooting better than 50 percent each, but Kansas City took a 22-12 advantage on the boards, out-scoring the home team 10-2 in second-chance points.

The first five minutes of the stanza was in favor of the Kangaroos, out-scoring UND 15-9 to get their largest lead of the game at 52-42. After a short run by North Dakota, Kansas City got it back to nine by the 9:49 mark thanks to a dunk from junior center Fred Chatmon, North Dakota continued to chip away, cutting it to a three-point margin with 2:15 left, and a two-point lead with 1:29 on the clock.

Both teams were off from the free throw line down the stretch, but a big offensive rebound off a UMKC charity miss by Trinity Hall, followed by a make from the line gave the 'Roos a three-point lead with 12 seconds left. UND hit a two on the other end, but Tyler hit both of his free throws with five seconds on the clock to force the hosts to try for a three at the buzzer. The attempt from 25 feet out by Aaron Anderson was off the mark though.

Kansas City had all five starters in double-figures, led by a career-best 16 from Rogers. Thomas Staton continued his solid play with 14 points, while Tyler had 12 and both Kirksey and Chatmon had 10 on the night. Chatmon made it a double-double, securing a career-high 13 rebounds. It was the first double-double for a 'Roo since January 19 of last season (Hall). It was only the second total double-double by a current UMKC player as well.

		t-fg							und							
## Player		fga														
00 ROGERS *	6	10	4	-	-	0		2	3	5	16	_	-	0	-	27
01 KIRKSEY *	4	7	0	0	_	5	3	4	7	3	10	-	0	0		24
11 TYLER *	4	6	2	2		3	1		3	4	12		-	0	-	21
13 STATON *	5	11	-	1		7	1	2	3	2	14	-		1		25
21 CHATMON *	4	8	0	0	_	2	4	9	13	2	10	-	1	0	-	30
03 BURKE	0	1	0	0	0	0	0	0	0	0	0	0	0	0	1	3
04 WEDEL	1	2	0	0	0	0	0	0	0	1	2	1	0	0	1	15
23 HALL	2	6	1	2	1	2	2	5	7	3	6	0	2	0	1	19
31 JOHNSON	0	1	0	1	0	0	0	0	0	1	0	0	0	0	0	6
33 REID	0	0	0	0	0	0	0	0	0	0	0	0	0	0	0	2
14 KORVER	1	4	0	3	1	1	2	3	5	2	3	3	2	0	1	28
FOTAL FG%	48	.2%														
3-Pt. FG%	41	.2%														
Throw %	60	.0%														
HOME TEAM: North		ota 1 t-fg		pt			re	bo	und	s						
HOME TEAM: North				nt			re	ho	und	ç						
	to		3-		ft	fta					tp	а	to	blk	s	mi
# Player	to	t-fg fga	3-	fga		fta 7	of				tp 11		to 0	blk 0		mi 33
## Player 00 ANDERSON *	to fg	t-fg fga	3- fg 1	fga	4		of	de 3	tot	pf	11		0		2	
## Player 00 ANDERSON * 11 WEBB *	to fg 3	t-fg fga 8	3- fg 1	fga 3 3	4 0	7	of 0 2	de 3	tot 3	pf 1	11	4 4	0	0	2 3	33
## Player 00 ANDERSON * 11 WEBB * 22 WILMER *	to fg 3 9	t-fg fga 8 11	3- fg 1 2	fga 3 3	4 0 1	7 6	of 0 2	de 3 5	tot 3 7	pf 1 3	11 20	4 4	0 5	0 0	2 3 0	33 37
## Player 00 ANDERSON * 11 WEBB * 22 WILMER * 24 BREKKE *	to fg 3 9 1	t-fg fga 8 11 2	3- fg 1 2 0 0	fga 3 3 0	4 0 1 3	7 6 3	of 0 2 0	de 3 5 1	tot 3 7 1	pf 1 3 2	11 20 3 9	4 4 0	0 5 1 1	0 0 3	2 3 0 0	33 37 13
## Player 00 ANDERSON * 11 WEBB * 22 WILMER * 24 BREKKE * 32 SCHULER *	to fg 3 9 1 3	t-fg fga 8 11 2 7	3- fg 1 2 0 0	fga 3 3 0 0	4 0 1 3	7 6 3 3	of 0 2 0 0	de 3 5 1 7	tot 3 7 1 7	pf 1 3 2 3	11 20 3 9	4 4 0 1	0 5 1 1	0 0 3 1	2 3 0 2	33 37 13 31
## Player 00 ANDERSON * 11 WEBB * 22 WILMER * 24 BREKKE * 32 SCHULER * 03 ANTWI	to fg 3 9 1 3 2 3	t-fg fga 8 11 2 7 9	3- fg 1 2 0 0 2	fga 3 3 0 7	4 0 1 3 4 1	7 6 3 3 6	of 0 2 0 0 0	de 3 5 1 7 2	tot 3 7 1 7 2	pf 1 3 2 3 4	11 20 3 9 10	4 4 0 1	0 5 1 1 0	0 0 3 1 0	2 3 0 2	33 37 13 31 34 17
## Player 00 ANDERSON * 11 WEBB * 22 WILMER * 24 BREKKE * 32 SCHULER * 33 ANTWI 10 BENTON	to fg 3 9 1 3 2 3	t-fg fga 8 11 2 7 9 5	3- fg 1 2 0 2 1 0	fga 3 0 0 7 2	4 0 1 3 4 1 0	7 6 3 6 2	of 0 2 0 0 0 0	de 3 5 1 7 2 1	tot 3 7 1 7 2 1	pf 1 3 2 3 4 2	11 20 3 9 10 8	4 4 1 1 0	0 5 1 1 0	0 0 3 1 0	2 3 0 2 0 0	33 37 13 31 34 17
## Player 00 ANDERSON * 11 WEBB * 22 WILMER * 24 BREKKE * 25 SCHULER * 03 ANTWI 10 BENTON 12 ALLARD	to fg 3 9 1 3 2 3 0	t-fg fga 8 11 2 7 9 5 0	3- fg 1 2 0 2 1 0	fga 3 0 7 2 0	4 0 1 3 4 1 0 1	7 3 3 6 2 0	of 0 2 0 0 0 0 0 0	de 3 5 1 7 2 1 0	tot 3 7 1 7 2 1 0	pf 1 3 2 3 4 2 2 1	11 20 3 9 10 8 0	4 0 1 1 0 0	0 5 1 0 1 0	0 3 1 0 0	2 3 0 2 0 0 0 0	33 37 13 31 34 17 1
## Player 00 ANDERSON * 11 WEBB * 22 WILMER * 24 BREKKE * 23 SCHULER * 33 ANTWI 10 BENTON 10 BENTON 12 ALLARD 33 ARCHER	to fg 3 9 1 3 2 3 0 1	t-fg fga 8 11 2 7 9 5 0 3	3- fg 1 2 0 2 1 0 0 2	fga 3 0 7 2 0 0	4 0 1 3 4 1 0 1 0	7 3 3 6 2 0 3	of 0 2 0 0 0 0 0 0 0 0	de 3 5 1 7 2 1 0 0	tot 3 7 1 7 2 1 0 0	pf 1 3 2 3 4 2 2 1	11 20 3 9 10 8 0 3	4 0 1 1 0 0 1	0 5 1 0 1 0 0	0 3 1 0 0 0	2 3 0 2 0 0 0 0 0 0	33 37 13 31 34 17 1 12
## Player 00 ANDERSON * 11 WEBB * 22 WILMER * 24 BREKKE * 32 SCHULER * 33 ANTWI 10 BENTON 12 ALLARD 33 ARCHER 42 TRAYLOR	to fg 3 9 1 3 2 3 0 1 2	t-fg fga 8 11 2 7 9 5 0 3 3	3- fg 1 2 0 2 1 0 0 2 0 0 0 0	fga 3 0 7 2 0 1	4 0 1 3 4 1 0 1 0	7 3 3 6 2 0 3 0	of 0 2 0 0 0 0 0 0 0 2	de 3 5 1 7 2 1 0 0 2	tot 3 7 1 7 2 1 0 0 4 1	pf 1 3 2 3 4 2 2 1 0	11 20 3 9 10 8 0 3 4	4 4 0 1 1 0 0 1 1	0 5 1 0 1 0 0 1 0	0 3 1 0 0 0 3	2 3 0 2 0 0 0 0 0 0	33 37 13 31 34 17 1 12 20
## Player 00 ANDERSON * 11 WEBB * 22 WILMER * 24 BREKKE * 32 SCHULER * 33 ANTWI 10 BENTON 12 ALLARD 33 ARCHER 42 TRAYLOR TEAM	to fg 3 9 1 3 2 3 0 1 2 1	t-fg fga 8 11 2 7 9 5 0 3 3 2	3- fg 1 2 0 2 1 0 0 2 0 0 0 0	fga 3 0 7 2 0 1	4 0 1 3 4 1 0 1 0	7 3 3 6 2 0 3 0	of 0 2 0 0 0 0 0 0 0 2 1	de 3 5 1 7 2 1 0 0 2 0	tot 3 7 1 7 2 1 0 4	pf 1 3 2 3 4 2 2 1 0	11 20 3 9 10 8 0 3 4	4 4 0 1 1 0 0 1 1	0 5 1 0 1 0 1 0	0 3 1 0 0 0 3	2 3 0 2 0 0 0 0 0 0	33 37 13 31 34 17 1 12 20
## Player 10 ANDERSON * 11 WEBB * 22 WILMER * 24 BREKKE * 25 SCHULER * 33 ANTWI 10 BENTON 12 ALLARD 33 ARCHER 13 ARCHER 14 TRAYLOR TEAM TOTAL FG%	to fg 3 9 1 3 2 3 0 1 2 1 50	t-fg fga 8 11 2 7 9 5 0 3 3 2	3- fg 1 2 0 2 1 0 0 2 0 0 0 0	fga 3 0 7 2 0 1	4 0 1 3 4 1 0 1 0	7 3 3 6 2 0 3 0	of 0 2 0 0 0 0 0 0 0 2 1	de 3 5 1 7 2 1 0 0 2 0	tot 3 7 1 7 2 1 0 0 4 1	pf 1 3 2 3 4 2 2 1 0	11 20 3 9 10 8 0 3 4	4 4 0 1 1 0 0 1 1	0 5 1 0 1 0 0 1 0	0 3 1 0 0 0 3	2 3 0 2 0 0 0 0 0 0	33 37 13 31 34 17 1 12 20
## Player 00 ANDERSON * 11 WEBB * 22 WILMER * 24 BREKKE * 22 SCHULER * 33 ANTWI 10 BENTON 12 ALLARD 33 ARCHER 34 CHER 34 CHER 34 CHER 34 CHER 34 CHER 36 CHER 36 CHER 36 CHER 37 CHER 37 CHER 37 CHER 37 CHER 38 CHER	to fg 3 9 1 3 2 3 0 1 2 3 0 1 2 1 50 37	t-fg fga 8 11 2 7 9 5 0 3 3 2 .0%	3- fg 1 2 0 2 1 0 0 2 0 0 0 0	fga 3 0 7 2 0 1	4 0 1 3 4 1 0 1 0	7 3 3 6 2 0 3 0	of 0 2 0 0 0 0 0 0 0 2 1	de 3 5 1 7 2 1 0 0 2 0	tot 3 7 1 7 2 1 0 0 4 1	pf 1 3 2 3 4 2 2 1 0	11 20 3 9 10 8 0 3 4	4 4 0 1 1 0 0 1 1	0 5 1 0 1 0 0 1 0	0 3 1 0 0 0 3	2 3 0 2 0 0 0 0 0 0	33 37 13 31 34 17 1 12 20
TOTAL FG% 3-Pt. FG% F Throw %	to fg 3 9 1 3 2 3 0 1 2 1 2 1 50 37 46	t-fg fga 8 11 2 7 9 5 0 3 2 .5% .5%	3- fg 1 2 0 2 1 0 0 0 0 0	fga 3 0 0 7 2 0 0 1 0	4 0 1 3 4 1 0 1 0 0	7 6 3 6 2 0 3 0 0	of 0 2 0 0 0 0 0 0 2 1 1	de 3 5 1 7 2 1 0 2 0 2 0 1	tot 3 7 1 7 2 1 0 0 4 1 2	pf 1 3 2 3 4 2 2 1 0 1	11 20 3 9 10 8 0 3 4	4 4 0 1 1 0 0 1 1	0 5 1 0 1 0 0 1 0	0 3 1 0 0 0 3	2 3 0 2 0 0 0 0 0 0	33 37 13 31 34 17 1 12 20
## Player 00 ANDERSON * 11 WEBB * 22 WILMER * 24 BREKKE * 32 SCHULER * 03 ANTWI 10 BENTON 12 ALLARD 33 ARCHER 42 TRAYLOR TEAM TOTAL FG% 3-PL FG%	to fg 3 9 1 3 2 3 0 1 2 1 50 37 46 10, C	t-fg fga 8 11 2 7 9 5 0 3 2 .5% .5% .7% Court	3- fg 1 2 0 2 1 0 0 2 1 0 0 0	fga 3 0 0 7 2 0 0 1 0 9 4 0	4 0 1 3 4 1 0 1 0 0 0 0 0 0 0 0 0 0 0 0 0 0 0 0	7 6 3 6 2 0 3 0 0	of 0 2 0 0 0 0 0 2 1 1 5 0	de 3 5 1 7 2 1 0 2 0 1	tot 3 7 1 7 2 1 0 0 4 1 2 : Hat	pf 1 3 2 3 4 2 2 1 0 1	11 20 3 9 10 8 0 3 4	4 4 0 1 1 0 0 1 1	0 5 1 0 1 0 0 1 0	0 3 1 0 0 0 3	2 3 0 2 0 0 0 0 0 0	33 37 13 31 34 17 1 12 20



(Kansas City, Mo.) - The Kansas City men's basketball team had to face one of the top presses in the nation on Saturday, going up against No. 5 Louisville and turning it over 24 times on the way to a 99-47 loss in front of 20,074 at the KFC Yum! Center.

The Cardinals (8-1) got a career-high 31 points from guard Russ Smith, and they turned the 'Roos turnovers into 35 points. Kansas City (4-5) got off to a rough start in the contest, turning it over nine times in the first nine minutes to trail by a 30-9 score. The 'Roos never guit though, and went on a 12-4 run to cut it down to 34-21 with 6:26 on the clock

UL came right back though, and went into the break with a 25-point lead after a shot at the buzzer went in, making it 53-28. The Cardinals shot 60.6 percent in the opening period, and forced 16 Kansas City turnovers. The 'Roos hit 40 percent from the floor. including a team-high eight points from junior Nelson Kirksey.

The second stanza was all Cardinals though, as the 'Roos hit only 14.8 percent of its shots while UL drilled 51.5 percent. UMKC did do better in the turnover department though, making only eight miscues

Louisville had the advantage to 80-34 by the 11:15 mark in the final period, and coasted from there. Kansas City continued to play hard though, and made some nice hustle plays down the stretch. The margin ended up being 52, the second-worst loss in school history.

Kirksey and junior forward Trinity Hall tied for the team lead with nine points apiece. Kirksey also had a team-best six rebounds in a game that saw the home team come away with a 47-33 advantage on the glass.

Smith's 31 on 12-of-18 shooting led the Cardinals, while Luke Hancock had 15 and Montrezl Harrell put up 14. Smith and Harrell each had seven boards as well

	ITORS: Kansas City		5 t-fq	3-	pt			ro	ho	und	5						
##	Player		fqa			4	6 -2					tn	2	to	hlk	~	min
	KIRKSEY, f	~	iya 5		2	3			3	6	1	ιμ 9	a 1	2	0		21
		3		1	4	2			1	1	1	5	2	2	-	-	
	STATON, f	1	10					0	3			2			0		18
	CHATMON, c	1	3	0	0	0	-	1	-	4	3	_	0	0	1	-	17
	ROGERS, g	2	6	_	5	0		1	1	2	4	6	3	5	0		19
	TYLER, g	2	9	_	3	0	-	0	0	0	2	6	1	2	0	-	25
	BURKE,	0	4	-	2	2	_	1	0	1	2	2	0	0	0	-	9
	WEDEL	0	2	0	1	0	-	0	4	4	0	0	0	3	0	-	15
	FRANKLIN	0	1	0	1	0	-	0	1	1	0	0	0	1	1	0	-
10	TANNER	1	2	0	0	4	5	0	1	1	1	6	2	2	0	0	13
23	HALL	3	6	0	1	3	3	3	1	4	2	9	0	3	1	0	16
31	JOHNSON	0	0	0	0	0	0	0	0	0	1	0	0	0	0	0	8
33	REID	1	1	0	0	0	0	0	2	2	3	2	0	1	1	0	15
44	KORVER	0	3	0	3	0	0	2	2	4	2	0	0	2	1	0	21
	TEAM							2	1	3				2			
TO	TAL FG%	26	.9%														
3-P	rt. FG%	22	.7%														
FΤ	hrow %	70	.0%														
но	OME TEAM: LOUISV		E 8-1 t-fg	3-	pt			re	bo	und	s						
##	Player	fg	fga	fg	fga	ft	fta	of	de	tot	pf	tp	а	to	blk	s	min
20	BLACKSHEAR, f	3	5	1	2	0	1	1	1	2	3	7	0	1	0	0	14
21	BEHANAN, f	1	2	0	0	1	2	2	2	4	0	3	0	2	0	1	21
25	PRICE, c	2	2	0	0	1	2	1	2	3	3	5	0	0	1	0	15
02	SMITH, g	12	18	3	5	4	7	1	6	7	2	31	5	2	0	_	27
03	SIVA, g	1	3	-												5	
			2	0	1	2	2	0	0	0	3	4	6	1	0		21
05	WARE	3	5 6	-	1 0	2 2	_	0 2	0 5	0 7	3 1	4 8		_	-	1	21 19
	WARE HANCOCK		-	-		_	2	2	-	-	-		6	1	0	1 4	
11		3	6	0	0	2	2	2 4	5	7	1	8	6 2	1 1	0	1 4	19 23
11 14	HANCOCK	3 6	6 10	0 2	0 3	2 1	2 2 0	2 4	5 2	7 6	1 3	8 15	6 2 5	1 1 2	0 0 0	1 4 0 0	19 23
11 14 15	HANCOCK BAUMANN	3 6 0	6 10 3	0 2 0	0 3 0	2 1 0	2 2 0 0	2 4 0	5 2 2	7 6 2	1 3 0	8 15 0	6 2 5 0	1 1 2 0	0 0 0 0	1 4 0 0 1	19 23 3
11 14 15 22	HANCOCK BAUMANN HENDERSON	3 6 0 2	6 10 3 4	0 2 0 2	0 3 0 4	2 1 0 0	2 2 0 0	2 4 0 0	5 2 2 2	7 6 2 2	1 3 0 1	8 15 0 6	6 2 5 0	1 1 2 0 1	0 0 0 0 1	1 4 0 1 1	19 23 3 8
11 14 15 22 24	HANCOCK BAUMANN HENDERSON BOND	3 6 0 2 0	6 10 3 4 1	0 2 0 2 0	0 3 0 4 1	2 1 0 0 0	2 2 0 0 0 6	2 4 0 0 0	5 2 2 2 2 0	7 6 2 2 0	1 3 0 1 0	8 15 0 6 0	6 2 5 0 0 0	1 1 2 0 1 0	0 0 0 0 1 0	1 4 0 1 1	19 23 3 8 3 23
11 14 15 22 24 32	HANCOCK BAUMANN HENDERSON BOND HARRELL	3 6 0 2 0 5	6 10 3 4 1 8	0 2 0 2 0 0 0	0 3 0 4 1 0	2 1 0 0 4	2 2 0 0 0 6 2	2 4 0 0 2	5 2 2 2 0 5	7 6 2 2 0 7	1 3 0 1 0 2	8 15 0 6 0 14	6 2 5 0 0 0 0	1 1 2 0 1 0 1	0 0 0 1 0 1	1 4 0 1 1 2 0	19 23 3 8 3 23
11 14 15 22 24 32	HANCOCK BAUMANN HENDERSON BOND HARRELL BAFFOUR	3 6 0 2 0 5 0	6 10 3 4 1 8 2	0 2 0 2 0 0 0 0	0 3 0 4 1 0 2	2 1 0 0 4 2	2 2 0 0 0 6 2	2 4 0 0 2 0	5 2 2 2 0 5 0	7 6 2 2 0 7 0	1 3 0 1 0 2 0	8 15 0 6 0 14 2	6 2 5 0 0 0 0 0 0	1 1 2 0 1 0 1 0	0 0 0 1 0 1 0	1 4 0 1 1 2 0	19 23 3 8 3 23 3
11 14 15 22 24 32 44	HANCOCK BAUMANN HENDERSON BOND HARRELL BAFFOUR VAN TREESE	3 6 0 2 0 5 0 2	6 10 3 4 1 8 2	0 2 0 2 0 0 0 0	0 3 0 4 1 0 2	2 1 0 0 4 2	2 2 0 0 0 6 2	2 4 0 0 2 0 2 0 2	5 2 2 2 2 0 5 0 3	7 6 2 2 0 7 0 5	1 3 0 1 0 2 0	8 15 0 6 0 14 2	6 2 5 0 0 0 0 0 0	1 1 2 0 1 0 1 0	0 0 0 1 0 1 0	1 4 0 1 1 2 0	19 23 3 8 3 23 3
11 14 15 22 24 32 44 TO	HANCOCK BAUMANN HENDERSON BOND HARRELL BAFFOUR VAN TREESE TEAM	3 6 0 2 0 5 0 2 5 0 2 56	6 10 3 4 1 8 2 2	0 2 0 2 0 0 0 0	0 3 0 4 1 0 2	2 1 0 0 4 2	2 2 0 0 0 6 2	2 4 0 0 2 0 2 0 2	5 2 2 2 2 0 5 0 3	7 6 2 2 0 7 0 5	1 3 0 1 0 2 0	8 15 0 6 0 14 2	6 2 5 0 0 0 0 0 0	1 1 2 0 1 0 1 0	0 0 0 1 0 1 0	1 4 0 1 1 2 0	19 23 3 8 3 23 3
11 14 15 22 24 32 44 TO 3-P	HANCOCK BAUMANN HENDERSON BOND HARRELL BAFFOUR VAN TREESE TEAM TAL FG%	3 6 0 2 0 5 0 2 56 44	6 10 3 4 1 8 2 2	0 2 0 2 0 0 0 0	0 3 0 4 1 0 2	2 1 0 0 4 2	2 2 0 0 0 6 2	2 4 0 0 2 0 2 0 2	5 2 2 2 2 0 5 0 3	7 6 2 2 0 7 0 5	1 3 0 1 0 2 0	8 15 0 6 0 14 2	6 2 5 0 0 0 0 0 0	1 1 2 0 1 0 1 0	0 0 0 1 0 1 0	1 4 0 1 1 2 0	19 23 3 8 3 23 3
11 14 15 22 24 32 44 TO 3-F F T	HANCOCK BAUMANN HENDERSON BOND HARRELL BAFFOUR VAN TREESE TEAM TAL FG% t, FG% hrow %	3 6 0 2 0 5 0 2 56 44 65	6 10 3 4 1 8 2 2 .1% .4%	0 2 0 2 0 0 0 0 0	0 3 0 4 1 0 2 0	2 1 0 0 4 2 0	2 2 0 0 0 6 2 0	2 4 0 0 2 0 2 1	5 2 2 2 2 0 5 0 3 1	7 6 2 2 0 7 0 5	1 3 0 1 0 2 0	8 15 0 6 0 14 2	6 2 5 0 0 0 0 0 0	1 1 2 0 1 0 1 0	0 0 0 1 0 1 0	1 4 0 1 1 2 0	19 23 3 8 3 23 3
11 14 15 22 24 32 44 TO 3-F F T Off	HANCOCK BAUMANN HENDERSON BOND HARRELL BAFFOUR VAN TREESE TEAM TAL FG% t. FG% hrow % ficials: Ed Corbett,	3 6 0 2 0 5 0 2 56 44 65 Ear	6 10 3 4 1 8 2 2 .1% .4% .4% I Wal	0 2 0 2 0 0 0 0 0 0	0 3 0 4 1 0 2 0	2 1 0 0 4 2 0 att	2 2 0 0 6 2 0	2 4 0 0 2 0 2 1	5 2 2 2 2 2 2 0 5 0 3 1	7 6 2 2 0 7 0 5 2	1 3 0 1 0 2 0	8 15 0 6 0 14 2	6 2 5 0 0 0 0 0 0	1 1 2 0 1 0 1 0	0 0 0 1 0 1 0	1 4 0 1 1 2 0	19 23 3 8 3 23 3
11 14 15 22 24 32 44 TO 3-F F T Off Tec	HANCOCK BAUMANN HENDERSON BOND HARRELL BAFFOUR VAN TREESE TEAM TAL FG% t, FG% hrow %	3 6 0 2 0 5 0 2 56 44 65 Ear	6 10 3 4 1 8 2 2 .1% .4% .4% I Wal	0 2 0 2 0 0 0 0 0 0	0 3 0 4 1 0 2 0	2 1 0 0 4 2 0 att	2 2 0 0 6 2 0	2 4 0 0 2 0 2 1	5 2 2 2 2 2 2 0 5 0 3 1	7 6 2 2 0 7 0 5 2	1 3 0 1 0 2 0	8 15 0 6 0 14 2	6 2 5 0 0 0 0 0 0	1 1 2 0 1 0 1 0	0 0 0 1 0 1 0	1 4 0 1 1 2 0	19 23 3 8 3 23 3
11 14 15 22 24 32 44 TO 3-F F T Off Tec	HANCOCK BAUMANN HENDERSON BOND HARRELL BAFFOUR VAN TREESE TEAM TAL FG% Pt. FG% hrow % ficials: Ed Corbett, thnical fouls: UMKK	3 6 0 2 0 5 0 2 56 44 65 Ear	6 10 3 4 1 8 2 2 .1% .4% .4% I Wal	0 2 0 2 0 0 0 0 0 0	0 3 0 4 1 0 2 0	2 1 0 0 4 2 0 att	2 2 0 0 6 2 0	2 4 0 0 2 0 2 1 tte	5 2 2 2 2 2 2 0 5 0 3 1	7 6 2 2 0 7 0 5 2	1 3 0 1 0 2 0	8 15 0 6 0 14 2	6 2 5 0 0 0 0 0 0	1 1 2 0 1 0 1 0	0 0 0 1 0 1 0	1 4 0 1 1 2 0	19 23 3 8 3 23 3

Website: UMKCKangaroos.com

Kansas City Season Recaps and Box Scores

Game 10

Dec. 16, 2012 Kansas City, Mo. Swinney Recreation Center

App. State 81, Kansas City 71

(Kansas City, Mo.) – Appalachian State shot 61.9 percent in the second half and out-ran Kansas City on the way to an 81-71 victory in men's basketball action on Sunday afternoon at Swinney Recreation Center. The Kangaroo loss came despite a career day from junior forward Nelson Kirksey, who scored 18 points on 8-of-8 shooting.

Kansas City (4-6) allowed 48 second-half points to the fast-paced attack of the Mountaineers (2-7), who played their first game of the season with normal starting point guard Mike Neal, who was declared eligible this week.

The two squads shot better than 60 percent in the final half, but the difference came from the three-point line and free throw stripe. The Mountaineers went 18-of-20 from the line, and 4-of-6 from the in the second stanza.

The contest started well for ASU, going out to an 18-11 lead in the first eight minutes, capped by a three from Jamaal Trice. After the 'Roos cut it to four on a Kirksey layup, App State went on a 7-2 rally to get the advantage to nine with 8:14 on the clock. The Mountaineers cooled down though, after shooting close to 80 percent in the first 12 minutes, helping the 'Roos go on a run. Over the next four minutes, UMKC out-scored the guests by an 11-2 margin, and tied the game at 28 with 4:16 on the clock on a layup by Caleb Johnson.

The squads traded scores for the rest of the half, but a layup by ASU's Jay Canty with two seconds on the clock sent the visitors into the locker room with a 33-32 lead. Estan Tyler led the 'Roos with 10 points at the break, while Kirksey had eight. Tevin Baskin was the leader for the Mountaineers with 11, while Canty had 10. ASU shot 50 percent, while the 'Roos hit 42.9 percent from the floor.

The final stanza was all about offense though. Kansas City jumped out to an early 38-34 lead, but App State took over from there, taking the lead for good by the 13:22 mark on a three by Nathan Healy, making it 47-44.

The lead got stretched to seven on a three by Trice with 10:37 to play, and as many as 14 by the 2:28 mark. The closest UMKC got during the stretch was five.

Thomas Staton and Kirksey each had 10 second half points for the 'Roos, but 10 turnovers in the stanza for UMKC was too much to overcome, as was the 62 percent shooting by ASU.

Kirksey's 18 led all scorers, while Tyler put up 15 points and Staton had 12 for Kansas City. The Mountaineers got 18 from Baskin, while Tab Hamilton had 17, Trice was at 16, and Canty scored 12. For the contest, Appalachian State shot 55.3 percent, while UMKC hit 51 percent. Iowa State 76, Kansas City 61GameDec. 19, 201211Kansas City, Mo.
Municipal Auditorium

(Kansas City, Mo.) – The Kansas City men's basketball 'Roos held a second half lead against lowa State on Wednesday night, but a 14-0 run by the Cyclones was the difference midway through the final period, taking the game 76-61 in front of 3,614 at Municipal Auditorium.

Through the game's first 25 minutes, Kansas City (4-7) was neck-and-neck with lowa State (9-3), battling the Big 12 team hard in an entertaining opening half. The 'Roos jumped out to an 8-2 lead in the first five minutes, playing with energy and forcing four ISU turnovers during the run, while getting back-to-back threes from junior guard Nate Rogers. The Cyclones tightened it up after that though, and the score was tied three times in the next five minutes, sitting at 13-13 with 10:54 on the clock.

The first big lowa State rally was kicked off by five straight points from Anthony Booker and capped by a three from Tyrus McGee to make it an 8-0 spurt that took less than two minutes. UMKC kept it close though, and with ISU leading 30-24 with 3:09 left in the period, made its run. Over the final three minutes, the 'Roos out-scored the Cyclones 5-0 to go into the break down only 30-29.

ISU out-scored Kansas City 18-4 in the paint and had an 18-9 rebound edge, but 6-of-10 three-point shooting from the 'Roos (also forced 10 Cyclone turnovers) kept it close. Sophomore guard Estan Tyler was on fire in the opening half, scoring 13 points, including 3-of-3 from three-point range. Booker and Chris Babb each had nine for Iowa State.

The second period was all Kansas City in the opening minutes, taking a 6-2 run to make it 35-32 in favor of the 'Roos, forcing ISU coach Fred Hoiberg to call a timeout. The Cyclones came out strong and tied it, but back-to-back buckets by junior forward Nelson Kirksey and Tyler gave the Kangaroos their biggest lead since the opening minutes at 39-35 with 15:54 to play.

lowa State caught fire from there, and got into transition, going on a 14-0 run over the next five minutes to make it 49-39. McGee was the catalyst, hitting for 17 second half points and 5-of-6 from three-point land. His three at the 7:43 mark pushed the advantage to 11, but Kansas City had one last run in it, cutting it to six with 6:18 to play. McGee hit two more threes to answer that though, making it 12 with 5:18 on the clock, and the Cyclones coasted down the stretch to seal the win.

The 'Roos came out much stronger on the glass in the final stanza with only a 14-12 deficit, but the difference proved to be ISU's three-point shooting, as it hit 8-of-12 in the period.

Tyler matched a career-high with 17 points to lead Kansas City, while Rogers had 13, senior Thomas Staton put up 12, and Kirksey tallied 11. McGee finished with a game-high 20 points, while three others finished in double-figures for ISU, who played only eight players.

Kansas City also finished with a season-best 10 three-pointers on only 19 attempts. ISU went 11-of-23 for the game.

VISITORS: Appalachia	an S	tate	2-	7												
	to	t-fg	3-	pt			re	bo	und	s						
## Player	fg	fga	fg	fga							tp				s	min
04 OBACHA, f	1	4	0	0	3	6	2	2	4	3	5	0	1	0	0	16
11 HEALY, f	4	7	1	2	0	0	1	2	3	3	9		2	2	0	32
35 CANTY, f	4	8	0	1	4	6	1		6	3	12	3	4	0	1	30
02 HAMILTON, g	4	5	1	2	8	8	0	1	1	2	17	3	1	0	0	24
13 TRICE, g	5	9	4	5	2	2	0		1	1	16	0	1	0	1	30
01 BASKIN	7	12	0	0	4	6	1	3	4	2	18	0	0	0	1	32
10 BURGESS	0		0	0	0	0	0	0	0	1	0	2	0	0		5
23 NEAL	1	2	0	1	2	2	0	1	1	2	4	4	2	1	2	31
TEAM							5		5							
TOTAL FG%	55	.3%														
3-Pt. FG%	54	.5%														
F Throw %	76	.7%														
HOME TEAM: Kansas	Cit	y 4-6														
	to	t-fg	3-	pt			re	bo	und	s						
## Player	fg	fga	fg	fga	ft	fta	of	de	tot	pf	tp	а	to	blk	s	min
13 STATON, f	4	10	0	1	4	4	1	0	1	2	12	1	1	0	3	20
23 HALL, f	1	3	0	0	2	2	0	2	2	3	4	0	1	0	0	10
21 CHATMON, c	2	2	0	0	0	0	1	2	3	3	4	2	2	1	0	20
00 ROGERS, g	1	5	0	3	0	0	0	1	1	1	2	4	1	1	1	21
11 TYLER, g	4	6	3	4	4	4	0	2	2	1	15	2	4	0	0	28
01 KIRKSEY	8	8	0	0	2	3	1	2	3	3	18	0	5	1	3	31
03 BURKE	0	0	0	0	0	0	0	1	1	2	0	0	0	0	0	5
04 WEDEL	0	1	0	1	0	0	0	0	0	0	0	1	0	0	1	14
10 TANNER	2		0	1	2	2	0	0	0	2	6	0	0	0	0	17
31 JOHNSON	3	5	0	1	0	0	2	1	3	1	6	0	0	0	1	15
33 REID	1	3	0	0	0	0	1	0	1	0	2	0	0	0	0	4
44 KORVER	0	3	0	3	2	2	0	2	2	2	2	0	0	0	0	15
TEAM							4		4							
TOTAL FG%	51	.0%														
3-Pt. FG%	21	.4%														
F Throw %	94	.1%														
Officials: Hal Lusk, Ke	lly	Pfeif	er,	Rob	K	Jen	em	nan								
Technical fouls: Appa	lac	hian	St	ate-	No	ne.	Ka	ans	as C	ity-	Non	ne.				
Attendance: 779																

tot-fg 3-pt rebounds # Player fg fg <th>22</th>	22
3 Ejim, f 2 4 0 0 0 1 4 5 3 4 2 3 1 4 Gibson, c 0 2 0	22
4 Gibson, c 0 2 0 <td< td=""><td></td></td<>	
2 Babb, g 5 8 2 4 0 0 1 1 3 12 4 1 0 1 3 Lucious, g 4 8 3 6 0 2 1 3 2 11 8 5 0 1	
3 Lucious, g 4 8 3 6 0 0 2 1 3 2 11 8 5 0 1	-
1 Clyburn, g 4 6 0 1 1 2 1 4 5 1 9 3 3 0 1	
	_
2 Booker 5 6 0 1 1 1 3 4 7 1 11 0 1 0 1	
5 McGee 7 11 6 9 0 0 0 2 2 2 20 5 0 0 2	
1 Niang 4 10 0 2 1 2 2 6 8 2 9 2 0 1 1	23
TEAM 1 1	
OTAL FG% 56.4%	
-Pt. FG% 47.8%	
Throw % 60.0%	
IOME TEAM: Kansas City 4-7	
tot-fg 3-pt rebounds	
# Player fg fga fg fga ft fta of de tot pf tp a to blk s	mir
1 KIRKSEY, f 4 6 1 2 2 2 0 2 2 2 11 2 2 0 2	28
0 TANNER, f 0 1 0 1 0 0 0 0 0 2 0 0 1 0 0	16
1 CHATMON, c 4 8 0 0 0 0 2 5 7 1 8 0 2 1 0	32
3 BURKE, g 0 0 0 0 0 0 0 1 1 1 0 1 1 0 1	13
1 TYLER, g 6 11 3 6 2 2 1 4 5 0 17 4 4 0 0	35
0 ROGERS 4 9 4 7 1 3 0 1 1 1 1 3 1 1 0 1	24
4 WEDEL 0 0 0 0 0 0 0 0 0 0 0 1 0 0	3
3 STATON 4 11 2 2 2 3 1 1 2 0 12 1 0 0 1	24
1 JOHNSON 0 0 0 0 0 0 0 0 0 0 0 0 0 0 0 0 0 0 0	1
3 REID 0 1 0 0 0 0 0 0 1 0 0 0 1 0	5
4 KORVER 0 1 0 1 0 0 1 1 2 1 0 0 0 0 1	19
TEAM 1 1	
OTAL FG% 45.8%	
-Pt. FG% 52.6%	
Throw % 70.0%	
Officials: Lamont Simpson, Bo Boroski, Jeff Campbell	
)fficials: Lamont Simpson, Bo Boroski, Jeff Campbell echnical fouls: Iowa State-None. Kansas City-None.	



SEMO 66, Kansas City 65 Dec. 22, 2012 Kansas City, Mo. Swinney Recreation Center

(Kansas City, Mo.) – The Kansas City men's basketball team couldn't get a good look in the final 27 seconds against SEMO State, and saw one shot blocked, followed by a guarded second attempt, and fell in a 66-65 heartbreaker on Saturday afternoon.

The Redhawks (8-6) got two free throws from Tyler Stone with 28 seconds on the clock to take the lead. He grabbed the offensive board off a missed jumper, and was fouled to get to the line. On the previous possession, Kansas City (4-8) took the lead on a three-pointer from junior forward Kirk Korver with 42 seconds left.

SEMO jumped out to a 9-3 lead in the opening four minutes and led the rest of the half, getting a strong inside performance from Stone, who paced the Redhawks with 12 points. The 'Roos cut the score to one on one occasion, and to two several times, but the Redhawks answered each with a bucket.

A Thomas Staton jumper with 3:43 left in the half sliced the margin to 23-21, but SEMO scored the game's next seven points to have its biggest lead of the day with 1:27 left in the period. The Redhawks would take a 32-24 advantage into the break.

The 'Roos shot only 30 percent in the half, while SEMO tallied 48 percent shooting. Nate Rogers paced UMKC with seven points at the half.

The second period started quickly for SEMO State, pushing the margin to as many as 11 within the first five minutes, but Kansas City fought back, chipping away at the advantage. A 13-4 run that spanned the next three minutes cut the advantage to only two, led by two threes from Staton during the rally.

The Redhawks managed to keep the 'Roos at bay, even getting the lead to six on a Corey Wilford layup with 9:14 on the clock, but UMKC kept battling. A three from Rogers, followed by an old-fashioned three-point play from junior forward Fred Chatmon tied the game at 53 with 8:18 left. After a stop on the other end, Kansas City took its first lead of the game on a Chatmon lay-up with 7:36 on the clock.

The two squads traded the lead five times over the final six minutes, but the final exchange wasn't in favor of the 'Roos on the last possession, extending the losing streak to four and ending the home stand without the taste of victory.

Stone finished with a game-high 28 points for SEMO, while Wilford chipped in with 15. Kansas City got its second double-double from Chatmon, who had 11 points, and matched a career-high with 13 rebounds. Rogers led the team with 14 points, while Staton had 13. Estan Tyler had a career-best nine assists for the 'Roos as well, committing only one turnover.

It was the first time in the last 10 games that the 'Roos posted a positive assist-to-turnover ratio, but it couldn't overcome 34.9 percent shooting in the end, as SEMO hit 46.2 percent.

Г

VISITORS: SEMO 8-6	4.01		2					h a .	und	_						
		t-fg			~	~				-						
## Player																min
01 JOHNSON, f	1	3	-	0	_	6		7		2		-	1	3	-	26
33 STONE, f		17	0	1	8		4		9	2	28		1	2	-	38
04 WILFORD, g	6	12	1	5	2			6	6	2	15	6	2	0		30
13 NUTT, g	3	5	1	2	2	-	0	_	2	1	9	5	1	0	_	35
23 SMITH, g	2		1	2	1	_	-	1	1	0	6	_	1	0	-	27
02 JONES	2		-	0	0	-	~	1	1	3	4	-	1	0	-	12
03 NIEMCZYK	0		~	1	0	-	~	1	1	0	0	-	0	0	-	16
15 TOLBERT	0	-	0	-	0	-	-	5	5	3	0	0	0	0	-	11
24 WHITE	0	1	0	0	0	0	-	0	0	1	0	0	0	0	0	5
TEAM							1	1	2							
TOTAL FG%		.2%	DI	EAD	BA	LL										
3-Pt. FG%		.3%														
F Throw %	71	.4%														
HOME TEAM: Kansas		· ·														
		t-fg							und							
## Player	fg		fg	fga											s	min
01 KIRKSEY, f	3	7	0			1		1	3	0	6		0	-	-	19
10 TANNER, f	0	3	0	2	2			2	2	3	2	0	1	0		11
21 CHATMON, c	4	10	0	0	3	-	-	8	13	2	11	0	0	1	-	32
03 BURKE, g	1	2	1	2	0	-		1	1	0	3	0	1	0	0	- 1
11 TYLER, g	2	11	1	5	3	-	-	2	2	2	8	9	1	0		38
00 ROGERS	5	10	3	6	1	_	-	1	1	2	14	2	2	0	-	31
04 WEDEL	-	1	0	-	0	-	-	0	0	0	0	0	1	0		4
13 STATON	4	-	_	5	2	_	1	4	5	1	13	1	1	0	-	25
31 JOHNSON	0		0	-	0	-	0	0	0	1	0	0	0	1	0	
33 REID	1	2	0	0	0	-	1	0	1	1	2	0	0	0	-	3
44 KORVER	2	7	2	6	0	0	1	4	5	2	6	0	1	0	0	25
TEAM							1	1	2							
TOTAL FG%	34	.9%														
3-Pt. FG%		.0%														
F Throw %		.6%														
Officials: Toby Martin										ky						
Technical fouls: SEM	D-N	one.	Ka	insa	s C	ity-	No	one								
Attendance: 886																
	-				-			-		-	-		-	-	-	

Kansas City Season Recaps and Box Scores

Kansas St. 52 at Kansas City 44 Game Dec. 29, 2012 Manhattan, Kan. 13 Bramlage Coliseum

(Manhattan, Kan.) - The Kansas City men's basketball team played its clos est ever game against a top-25 team on Saturday night versus the No. 25 Kansas State Wildcats, but eventually fell 52-44.

The 'Roos (4-9) previous closest game against a top-25 team was 15 points at No. 24 Kansas on November 16, 2008. The contest was also the third against a top-25 program this season, marking the first time in school history the 'Roos have faced that many.

The game looked like it could get out of hand in the early going as Kansas State (10-2) jumped out to a 12-3 lead by the 15:47 mark, but the 'Roos got a three from junior forward Kirk Korver on the next possession to keep it under control

The Wildcats pushed their lead to as many as 11 with 10:57 on the clock, but Kansas City answered with a 7-1 over the next four minutes to make it a fivepoint lead. The offense was tough going for both teams over the final six minutes of the half, with each team making only two field goals. UMKC got to within two at 23-21 on a Thomas Staton three with 1:22 left, but K-State's Thomas Gipson put down a dunk with 49 seconds left, taking the Wildcats into the locker room up four.

Kansas City controlled the glass in the opening period (21-16 rebound edge) thanks to 10 boards from Fred Chatmon, but committed 14 turnovers that led to 12 KSU points. Both teams shot poorly, with UMKC hitting 34.8 percent, and K-State shooting only 31 percent. Wildcat senior Rodney McGruder was the game's leading scorer with 10 at the break

The second stanza was much of the same for offense, but both teams had two players sitting out due to injury. Kansas City was missing both Trinity Hall and Nelson Kirksey, while KSU was missing Angel Rodriguez and Martavious Irving.

The 'Roos staved within striking distance in the early going of the half, with the score hovering between four and seven points until the midway point of the period. Kansas City held K-State scoreless from the 13 minute mark until 8:51 was on the clock, and it got to within two during the stand. That was as close as the 'Roos would get though.

Kansas State pushed its lead to nine by the 2:19 mark, and Kansas City could only get as close as six the rest of the way

The difference in the half proved to be in the rebound department, as KSU flipped its performance to take a 24-15 advantage on the glass. UMKC took care of the ball much better though, making only five turnovers in the final half. For the game, Kansas City hit 32 percent, while KSU shot 33.3 percent.

Chatmon finished the night with a monster game on the glass, tallying a career-best 16 rebounds to go with nine points, while Staton was the only player in double-figure scoring at 13. McGruder led K-State with 17 points, while Gipson had 13. Nino Williams had 13 rebounds for the Wildcats.

	_	_	_	_	_	_	_	_	_	_	_	_	_	_	_	
VISITORS: Kansas City	4-9	9														
· · · · · · · · · · · · · · · · · · ·	to	t-fg	3-	pt			re	boı	und	s						
## Player	fg	fga	fg	fga	ft	fta	of	de	tot	pf	tp	а	to	blk	s	min
10 TANNER, f	õ	4	0	2	0	0	2	3	5	3	0	0	2	0	1	25
21 CHATMON, f	4	8	0	0	1	4	4	12	16	3	9	0	4	2	1	29
44 KORVER, c	2	5	2	5	2	2	1	4	5	3	8	0	1	0	0	30
03 BURKE, g	1	2	0	0	0	0	0	0	0	2	2	0	3	1	0	7
11 TYLER, g	3	6	0	0	0	0	1		2	2	6	4	2	0	1	33
00 ROGERS	2	9	0	1	0	0	0		2	2	4	1	3	0	1	32
04 WEDEL		1		1	0	0	0	0		2	0		0	0		5
13 STATON	3		2	3	5	6	1	1	2		13	-			-	29
33 REID	1	1	0	0	0	0	3	0	3	4	2	0	1	1	0	10
TEAM							1		1				1			
TOTAL FG%	33	.3%														
3-Pt. FG%		.3%														
F Throw %	66	.7%														
HOME TEAM: Kansas																
		t-fg							und							
## Player																min
11 Williams, f	-	12	0			5				3	8	2	1	0		32
42 Gipson, f	4	8	0	-	_	8	_	1	6	-	13	-	-	-	-	24
01 Southwell, g		4	0			2		4			1		1	0	-	26
22 McGruder, g		17	1		_			4	5	1			2			39
55 Spradling, g	2	8	1		_	4		3		3	8		2	-		38
12 Lawrence		3	0	-	_	4	-	2	_	-	5		1	0	_	22
20 Diaz	0	-	0	-	-	0	-	0	-	1	0		2		-	3
21 Henriquez 50 Johnson	0	-	0	~	~	4	2		3	3 0	0	0	2	-	-	12
	0	1	0	0	0	0	1	0	1	0	0	0	0	0	0	4
TEAM TOTAL FG%	22	10/					2		2							
3-Pt. FG%		.1%														
F Throw %		.0%														
Officials: John Higgin			Ec	Icall	10	h L	lar	+	~ ~							
Technical fouls: Kans										-						
Attendance: 12528	asu	.ity-i	NO	ne. r	d	1545	536	ale	-140	me.						
Attenuance. 12320																

Omaha 77, Kansas City 65 Dec. 31, 2012 Game Omaha, Neb. **Ralston Arena**

(Omaha, Neb.) – A 22-point halftime deficit was too much to overcome on Monday night as the Kansas City men's basketball squad dropped a 77-65 road contest in league play to Omaha. Senior Thomas Staton tallied 21 of his 23 points in the final stanza, but lights-out shooting from the Mavericks kept the game out of reach for the 'Roos.

14

Kansas City (4-10, 1-2 SL) has now lost six straight overall, and eight consecutive conference road games. The 'Roos came into the contest after their best-ever showing against a ranked team, playing No. 25 Kansas State to only eight points on Saturday.

UNO (4-12, 1-3 SL) earned its first conference win, and snapped a two game skid. It used an early barrage of threes to build its lead, with the duo of C.J. Carter and Justin Simmons leading the way. A Carter layup with 12:23 on the clock made it 22-12 in favor of the Mays.

With 6:20 to play in the first half. Simmons drilled a three to make it 31-17. starting a 12-0 run that would get the Mavs up by as many as 26 with three minutes to play. UNO went into the break, up 43-21.

Omaha shot 47 percent in the period, while forcing the 'Roos into 10 turnovers and only 33.3 percent shooting. The Mavs also drilled 8-of-14 from three-point land and had four players with at least eight points. Fred Chatmon led Kansas City with seven at the break.

The Kansas City offense came alive in the final stanza, shooting 54.8 percent, including 8-of-10 shooting from Staton. The Mavericks also stayed hot though, and hit 50 percent from the floor, with Carter scoring 16 and Simmons drilling 11 points.

The 'Roos got the score down to 16 in the early going, but Omaha quickly put it back to 22 by the 12:54 mark. UMKC answered with a 10-0 run though, sparked by eight points from Staton to get it to 12.

A Staton three with 4:55 to play cut the score to its closest since early in the first half at 68-58, but that was as narrow as it would get. UNO kept the 'Boos scoreless for the next 3+ minutes to seal the win.

Estan Tyler scored all 12 of his points in the final half as well, while the only other double-figure scorer outside of Staton was Nelson Kirksey with 10. Staton also added seven rebounds to his team season-high 23 points. while Chatmon led the way with eight boards.

Carter finished with 26 points for the Mavs, while Simmons tallied 20. UNO shot 48.3 percent for the game, while hitting 10-of-22 from three. UMKC hit 44.8 percent, but turned it over 18 times. The 'Roos took advantage of the boards with a 35-31 edge.

Game	SDSU 77, Kansas (Jan. 3, 2013
15	Kansas City, Mo. Municipal Audito

(Kansas City, Mo.) - Summit League favorite South Dakota State built a big first half lead and cruised to a 77-61 win over Kansas City on Thursday night at Municipal Auditorium in men's basketball action.

City 61

rium

The Jackrabbits (11-5, 2-1 SL) jumped out to a 12-4 lead by the 14:13 mark of the opening half and never trailed the rest of the night. Kansas City (4-11, 1-3 SL) got to within three on a Nelson Kirksey tip-in with 10:08 on the clock, but SDSU answered with an 8-0 run less than two minutes later.

The end of the period is what ended up costing the 'Roos though, as an old fashioned three-point play by sophomore Alton Tanner with 4:26 left ended up being their last points of the half. South Dakota State turned an 11-point lead into a 29-point advantage, going on an 18-0 rally to end the stanza

The three-point shot was on for the Jacks as they hit 10-of-17 in the first half, including four from both Chad White and Jordan Dykstra. Summit League Preseason Player of the Year Nate Wolters led all scorers with 16 though, including six assists and three steals. SDSU also shot 58.1 percent, while holding UMKC to 32 percent shooting. Kirksey was the 'Roos leading scorer at the break with nine.

Kansas City's offense came alive the half two, shooting 55.6 percent, while SDSU cooled off from three-point range, going 2-of-10. Thomas Staton and Estan Tyler each had 10 points in the period for the 'Roos, but they couldn't get the margin closer than 14, which happened with just more than a minute remaining.

UMKC out-scored the Jacks by a 41-28 score in the second half, as SDSU took the pedal off the gas with five minutes left.

Wolters finished the game with 23 points and seven assists, while Dykstra had 21 points. For the game SDSU shot 50.9 percent and had 21 assists.

Kansas City was paced by Staton for the third straight game as he put up 14 points, while Kirksey finished with 12 and Tyler had 10. Staton also had a game-high five assists. As a team the 'Roos shot 44.2 percent overall, but drilled 6-of-11 threes in the final half.

VISITORS: Kansas City	y 4-	10 (1	-2)												
	to	t-fg	3-	pt			re	bo	und	s						
## Player	fg	fga	fg	fga	ft	fta	of	de	tot	pf	tp	а	to	blk	s	min
44 KORVER, f	2	5	0	3	1	1	0	1	1	1	5	1	2	2	1	26
21 CHATMON, c	3	5	0	0	1	2	1	7	8	2	7	0	1	0	2	25
00 ROGERS, g	1	5	0	3	2	2	1	1	2	5	4	2	5	0	2	20
11 TYLER, g	5	11	1	5	1	2	0	2	2	1	12	3	3	0	1	34
13 STATON, g	9	18	1	2	4	4	3	4	7	4	23	1	3	1	2	30
01 KIRKSEY	4	9	1	4	1	1	1	3	4	1	10	0	2	0	1	21
03 BURKE	0	0	0	0	0	0	0	1	1	2	0	0	1	0	0	8
04 WEDEL	1	2	0	1	0	0	0	1	1	1	2	0	0	0	1	11
10 TANNER	0	1	0	1	0	0	1	2	3	2	0	0	1	0	1	11
33 REID	1	2	0	0	0	0	2	1	3	1	2	1	0	1	0	14
TEAM							2	1	3							
TOTAL FG%	44	.8%														
3-Pt. FG%		.8%														
F Throw %	83	.3%														
HOME TEAM: Omaha		12 /1	21													
HOIVIE TEAWI, OITIatta		12 (1 t-fq					ro	ho	und	c						
## Player					ft	fta					tn	а	to	blk	c	min
31 WELHOUSE, f	4	6		3		0	3		10		10			0		27
44 KARHOFF, c	4	12	0	0	0	2	1	0	1	3	8	1	3	2	1	29
04 PHILLIPS, a	3	6	1	3	2	2	0	0	0	0	9	1	1	0	2	16
10 CARTER, g	10	12	2	3	4	4	0	4	4	2	26	4	3	0	0	35
21 SIMMONS, g	6	13	5	9	3	4	1	2	3	3	20	2	3	1	3	28
11 COLEMAN	0	2	0	0	0	0	0	0	0	0	0	1	1	0	2	6
12 STEFFENSMEIER	0	3	0	3	0	0	0	2	2	1	0	1	0	0	1	20
23 TYUS	1	3	0	1	1	2	0	3	3	0	3	3	3	0	0	15
25 EGLI	0	0	0	0	0	2	0	0	0	0	0	0	0	0	0	1
40 KRYCH	0	0	0	0	1	2	0	1	1	1	1	0	1	0	0	5
42 HAGERBAUMER	0	1	0	0	0	0	2	3	5	1	0	0	1	0	1	18
TEAM							2		2							
TOTAL FG%		.3%														
3-Pt. FG%	45	.5%														
F Throw %		.1%														
Officials: John Higgir										11						
Technical fouls: Kans	as (City-I	٧o	ne. (Dm	nah	a-N	lon	e.							
Attendance: 642																

VISITORS: South D)akota	S+ 1	1-5	; 2	1 5	a –										
VISITORS. SOUTHE		t-fq				-	re	ho	und							
## Player					ft	fta					tp	а	to	blk	s	min
34 FIEGEN, f	3	6	0			0	1			2	6		0	0		26
42 DYKSTRA, f	7	13	5			2	1	2	3	1	21			0	-	31
03 WOLTERS, g		16				4		4		1	23			0		36
12 CARLSON, g	2		1					4		0	5	6	2	0	1	33
25 WHITE, g	5		4	7		0	0	7	7		14			1	0	32
04 BITTLE	0	0	0	0	2	2	0	0	0	1	2	1	1	0	0	14
05 PRINCE	3	4	0	0	0	1	1	0	1	2	6	0	1	0	0	8
24 HORSTMAN	0	1	0	1	0	0	1	1	2	0	0	0	0	0	0	5
32 HEEMSTRA	0	1	0	0	0	0	0	0	0	1	0	1	2	0	0	15
TEAM								3	3							
TOTAL FG%	50	.9%														
3-Pt. FG%	44	.4%														
F Throw %	77	.8%														
HOME TEAM: Kan	sas Cit	y 4-1	1,	1-3 !	SL											
	to	t-fg	3-	pt			re	bo	und	5						
## Player	fg	fga	fg	fga	ft	fta	of	de	tot	pf	tp	а	to	blk	s	min
13 STATON, f	5	11	0	2	4	4	0	3	3	1	14	5	1	0	1	31
44 KORVER, f	3	8	2	6	1	2		2	3	2	9	0	0	0	1	25
21 CHATMON, c		3	0					5		3	4		0			26
00 ROGERS, g	3	10	2		1	2		1		1	9		3		0	28
11 TYLER, g	4		2		0	0		2			10					32
01 KIRKSEY	5		2	-		-	1	5			12					23
03 BURKE	0		0			0	0	0		2	0		0			8
05 FRANKLIN	0		0			0		0	0	0	0		0		0	
10 TANNER	1	_	-	1		1		0		0	3	-	0	-		12
33 REID	0	1	0	0	0	0	-	1		1	0	1	0	1	0	14
TEAM							1	2	3				1			
TOTAL FG%		.2%														
3-Pt. FG%		.1%														
F Throw %		.8%														
Officials: Glenn M																
Technical fouls: So		akot	a S	tN	on	e. K	an	sas	City	/-N	one					
Attendance: 1046	,															

Kansas City Season Recaps and Box Scores

Anno Service And Anno Service And Anno Service And Anno Service And Anno Service An

(Kansas City, Mo.) – The North Dakota State Bison used a strong defensive effort to coast past the Kansas City 'Roos on Saturday night in men's basketball action, taking a 63-44 win in the final game of the season at Municipal Auditorium.

The Kangaroos (4-12, 1-4 SL) have now lost eight straight games, the longest streak since dropping eight last year from December 19-January 14. North Dakota State (13-3, 4-0 SL) extended its win streak to five games, and remained unbeaten in conference play.

Another slow start plagued the 'Roos as NDSU jumped out to a 12-4 advantage in the first seven minutes. The Bison held UMKC without a bucket until the 13:09 mark on a layup by Nelson Kirksey.

North Dakota State would lead the rest of the night, and pushed its advantage to as many as 14 in the first period. TrayVonn Wright hit a jumper with 6:26 on the clock to make it 23-9, but Kansas City closed the half by scoring 10 points in the final 6:11, keeping the margin to nine at the half, 28-19.

The 'Roos shot 37.5 percent in the half against the Bison, who came into the contest holding opponents to a conference best 38 percent. Kansas City also made 10 turnovers in the half, while NDSU hit 48 percent, scoring 18 of its 28 points in the paint.

The final stanza was much of the same, as the Bison scored 22 of their 35 points in the paint. Kansas City could get as close as seven points at the 14:51 mark, but North Dakota State locked it down on defense and held the 'Roos without a point until 7:15 showed on the clock. During that stand, NDSU built its advantage to as many as 23 points (48-25), virtually sealing the contest.

Kansas City shot only 29.2 percent in the final half, and 32.5 percent for the game. NDSU also took a 37-25 advantage on the glass, and out-scored UMKC 40-18 in the paint.

Estan Tyler was the only 'Roos in double figures with 10 points. Wright led NDSU with 17 points and 10 boards, while Taylor Braun finished with 14 and Marshall Bjorklund had 11.

Utah Valley 78, Kansas City 66GameJan. 9, 201317Kansas City, Mo.Swinney Recreation Center

(Kansas City, Mo.) – Kansas City knew it had a tough hill to climb going into Wednesday night's contest against Utah Valley, with five players out due to injury or sickness. It proved to be too much to overcome as the Wolverines took the 78-66 win.

The Kangaroos (4-13), who dropped their ninth straight, played the contest without any of the three players that had seen significant time at the point guard position. Starter Estan Tyler, along with Nate Rogers and Mason Wedel all sat out. Also injured for the game were forwards Trinity Hall (who has been out the last seven games) and Alton Tanner.

Getting his first career start at point guard for the 'Roos was junior walk-on Aaron Washington, who had only practiced with the team eight times and played one minute of game-time ever at UMKC coming in. He performed admirably, logging 32 minutes, eight points and five assists.

The 'Roos also got career-high scoring performances from true freshman John Burke and redshirt freshman Trevor Franklin. Burke led the squad with 15 points, while Franklin put up eight in the game.

The contest started tight, with neither team leading by more than four points in the first half. The Wolverines (8-10) and 'Roos battled back-andforth for eight ties and four lead changes during the period, but UVU went into the half with a 31-27 advantage.

Utah Valley held Kansas City without a bucket for the final 2:53, and scored the final four points of the period. The difference proved to be turnovers, as UMKC made nine turnovers that turned into 16 points for UVU, while the Wolverines made only four miscues.

The final stanza was all Utah Valley though, as the guests shot a ridiculous 77.3 percent from the floor, while Kansas City hit 57.7 percent. UVU took 18 of its 22 shots in the period from within 10 feet of the bucket.

The Wolverines pushed their lead to 10 by the 13:39 mark on a layup by Ben Aird, but within two minutes the 'Roos had cut the margin to only four on a Thomas Staton jumper. UVU went on a run with 10 minutes on the clock though, and iced the game. Over the next 5:50, Utah Valley outscored Kansas City 19-6, pushing its lead to a game-high 18 with only 4:10 to play. It coasted to the victory from there.

Burke's 15 points led the 'Roos, while Staton and junior Nelson Kirksey added 10 apiece. As a team UMKC hit 51.9 percent from the field, while 14 turnovers led to 25 Utah Valley points.

UVU was paced by three players with 18 points in Aird, Alfonzo Hubbard, and Nick Thompson.

VISITORS: North Dak	ota	St. 1	3-3	8, 4-0) S	L										
		t-fg							und	-						
## Player	fg	fga	fg	fga	ft	fta	of	de	tot	pf	tp	а		blk	s	min
32 WRIGHT, f	7	12	0	2	3	3		7	10	1	17	1	2	1	2	33
42 BJORKLUND, f	5	10	0	0	1	2	3	1	4	3	11	2	0	0	1	31
12 ALEXANDER, g	2	7	0	3	3	4	1	4	5	2	7	4	3	0	2	36
22 BROWN, g	1	2	0	0	0	0	0	3	3	4	2	1	1	0	0	23
24 BRAUN, g	6	13	2	4	0	0	1	2	3	1	14	1	0	0	2	36
00 NEWELL	0	0	0	0	0	0	0	0	0	0	0	0	0	0	0	1
03 FELT	2	8	2	8	2	2	1	1	2	1	8	2	0	0	1	18
13 ZASTROW	0	0	0	0	0	0	0	0	0	0	0	1	1	0	0	3
21 MAUCH	0	1	0	1	0	0	0	1	1	1	0	0	0	0	0	1
23 VANDENBERGH	0	0	0	0	0	0	0	0	0	0	0	0	0	0	0	2
34 KADING	1	2	0	0	0	0	2	2	4	1	2	0	0	0	0	14
44 AABERG	0	0	0	0	2	2	0	0	0	0	2	0	0	0	0	2
TEAM							2	3	5							
TOTAL FG%		.6%														
3-Pt. FG%	22	.2%														
F Throw %	84	.6%														
HOME TEAM: Kansas					SL											
		t-fg							und							
## Player	fg	fga	fg	fga			of	de	tot	pf						min
01 KIRKSEY, f	fg 1	fga 3	fg 0	fga 1	0	2	of 0	de 3	tot 3	pf 1	2	0	1	1	0	22
01 KIRKSEY, f 44 KORVER, f	fg 1 0	fga 3 2	fg 0 0	fga 1 1	0 2	2 2	of 0 1	de 3 2	tot 3 3	pf 1 2	2 2	0 0	1 2	1 0	0 1	22 21
01 KIRKSEY, f 44 KORVER, f 21 CHATMON, c	fg 1 0 2	fga 3 2 2	fg 0 0 0	fga 1 1 0	0 2 4	2 2 6	of 0 1 1	de 3 2 4	tot 3 3 5	pf 1 2 2	2 2 8	0 0 1	1 2 2	1 0 3	0 1 1	22 21 22
01 KIRKSEY, f 44 KORVER, f 21 CHATMON, c 11 TYLER, g	fg 1 0 2 4	fga 3 2 2 8	fg 0 0 2	fga 1 1 0 6	0 2 4 0	2 2 6 0	of 0 1 1 0	de 3 2 4 3	tot 3 3 5 3	pf 1 2 2 1	2 2 8 10	0 0 1 2	1 2 2 4	1 0 3 0	0 1 1 1	22 21 22 33
01 KIRKSEY, f 44 KORVER, f 21 CHATMON, c 11 TYLER, g 13 STATON, g	fg 1 0 2 4 3	fga 3 2 2 8 11	fg 0 0 2 1	fga 1 1 0 5	0 2 4 0 0	2 2 6 0	of 0 1 1 0 0	de 3 2 4 3 2	tot 3 5 3 2	pf 1 2 2 1	2 2 8 10 7	0 0 1 2 1	1 2 2 4 1	1 0 3 0 0	0 1 1 1 0	22 21 22 33 24
01 KIRKSEY, f 44 KORVER, f 21 CHATMON, c 11 TYLER, g 13 STATON, g 00 ROGERS	fg 1 2 4 3 0	fga 3 2 2 8 11 2	fg 0 0 2 1 0	fga 1 1 0 5 2	0 2 4 0 3	2 6 0 3	of 0 1 1 0 0 0	de 3 2 4 3 2 1	tot 3 5 3 2 1	pf 1 2 1 1 2	2 2 8 10 7 3	0 0 1 2 1 1	1 2 4 1 3	1 0 3 0 0 0	0 1 1 1 0 1	22 21 22 33 24 17
01 KIRKSEY, f 44 KORVER, f 21 CHATMON, c 11 TYLER, g 13 STATON, g 00 ROGERS 03 BURKE	fg 1 2 4 3 0 0	fga 3 2 2 8 11 2 0	fg 0 0 2 1 0 0	fga 1 1 0 5 2 0	0 2 4 0 3 0	2 6 0 3 0	of 0 1 1 0 0 0 0	de 3 2 4 3 2 1 1	tot 3 5 3 2 1 1	pf 1 2 1 1 2 2 2 2	2 2 8 10 7 3 0	0 0 1 2 1 1 0	1 2 4 1 3 1	1 0 3 0 0 0 0	0 1 1 1 0 1 0	22 21 22 33 24 17 10
01 KIRKSEY, f 44 KORVER, f 21 CHATMON, c 11 TYLER, g 13 STATON, g 00 ROGERS 03 BURKE 05 FRANKLIN	fg 1 2 4 3 0 0 0	fga 3 2 8 11 2 0 3	fg 0 0 2 1 0 0 0	fga 1 1 6 5 2 0 0	0 2 4 0 3 0 2	2 6 0 3 0 3	of 0 1 1 0 0 0 0 1	de 3 2 4 3 2 1 1 0	tot 3 5 3 2 1 1 1	pf 1 2 1 1 2 0	2 2 8 10 7 3 0 2	0 0 1 2 1 1 0 0	1 2 4 1 3 1 0	1 0 3 0 0 0 0 0	0 1 1 1 0 1 0 0	22 21 22 33 24 17 10 21
01 KIRKSEY, f 44 KORVER, f 21 CHATMON, c 11 TYLER, g 13 STATON, g 00 ROGERS 03 BURKE 05 FRANKLIN 10 TANNER	fg 1 2 4 3 0 0 0 0	fga 3 2 2 8 11 2 0 3 2	fg 0 0 2 1 0 0 0 0	fga 1 1 6 5 2 0 0	0 2 4 0 3 0 2 2	2 6 0 3 0 3 2	of 0 1 1 0 0 0 0 1 0	de 3 2 4 3 2 1 1 0 1	tot 3 5 3 2 1 1 1 1	pf 1 2 1 1 2 2 0 0	2 8 10 7 3 0 2 2	0 0 1 2 1 1 0 0 0	1 2 4 1 3 1 0 0	1 0 3 0 0 0 0 0 0 0	0 1 1 1 0 1 0 0 0	22 21 22 33 24 17 10 21 12
01 KIRKSEY, f 44 KORVER, f 21 CHATMON, c 11 TYLER, g 13 STATON, g 00 ROGERS 03 BURKE 05 FRANKLIN 10 TANNER 12 WASHINGTON	fg 1 2 4 3 0 0 0 0 0 0	fga 3 2 8 11 2 0 3 2 0	fg 0 2 1 0 0 0 0 0	fga 1 0 6 5 2 0 0 0 0	0 2 4 0 3 0 2 2 0	2 6 0 3 0 3 2 0	of 0 1 1 0 0 0 0 1 0 0 0	de 3 2 4 3 2 1 1 0 1 0	tot 3 5 3 2 1 1 1 0	pf 1 2 1 1 2 0 0 0	2 8 10 7 3 0 2 2 0	0 0 1 2 1 1 0 0 0 0	1 2 4 1 3 1 0 0 0	1 0 3 0 0 0 0 0 0 0	0 1 1 1 0 1 0 0 0 0	22 21 22 33 24 17 10 21 12 1
01 KIRKSEY, f 44 KORVER, f 21 CHATMON, c 11 TYLER, g 13 STATON, g 00 ROGERS 03 BURKE 05 FRANKLIN 10 TANNER 12 WASHINGTON 31 JOHNSON	fg 1 2 4 3 0 0 0 0 0 1	fga 3 2 8 11 2 0 3 2 0 1	fg 0 0 2 1 0 0 0 0 0 0 0 0	fga 1 1 0 6 5 2 0 0 0 0 0 0	0 2 4 0 0 3 0 2 2 0 2	2 6 0 3 0 3 2 0 2	of 0 1 1 0 0 0 0 1 0 0 0 0 0 0	de 3 2 4 3 2 1 1 0 1 0 0	tot 3 5 3 2 1 1 1 1 0 0	pf 1 2 1 1 2 0 0 0 0 0	2 2 8 10 7 3 0 2 2 0 4	0 0 1 2 1 1 0 0 0 0 0 0 0	1 2 4 1 3 1 0 0 0 0	1 0 3 0 0 0 0 0 0 0 0 0	0 1 1 1 0 1 0 0 0 0 0 0	22 21 22 33 24 17 10 21 12 1 3
01 KIIRKSEY, f 44 KORVER, f 21 CHATMON, c 11 TYLER, g 13 STATON, g 00 ROGERS 03 BURKE 05 FRANKLIN 10 TANNER 12 WASHINGTON 31 JOHNSON 33 REID	fg 1 2 4 3 0 0 0 0 0 0	fga 3 2 8 11 2 0 3 2 0	fg 0 2 1 0 0 0 0 0	fga 1 0 6 5 2 0 0 0 0	0 2 4 0 0 3 0 2 2 0 2	2 6 0 3 0 3 2 0	of 0 1 1 0 0 0 0 1 0 0 0	de 3 2 4 3 2 1 1 0 1 0 1 0	tot 3 5 3 2 1 1 1 1 0 0 3	pf 1 2 1 1 2 0 0 0	2 8 10 7 3 0 2 2 0	0 0 1 2 1 1 0 0 0 0 0 0 0	1 2 4 1 3 1 0 0 0	1 0 3 0 0 0 0 0 0 0	0 1 1 1 0 1 0 0 0 0 0 0	22 21 22 33 24 17 10 21 12 1
01 KIRKSEY, f 44 KORVER, f 21 CHATMON, c 11 TYLER, g 13 STATON, g 00 ROGERS 03 BURKE 05 FRANKLIN 05 TRANKLIN 10 TANNER 12 WASHINGTON 31 JOHNSON 33 REID TEAM	fg 1 0 2 4 3 0 0 0 0 0 0 1 2	fga 3 2 2 8 11 2 0 3 2 0 1 6	fg 0 0 2 1 0 0 0 0 0 0 0 0	fga 1 1 0 6 5 2 0 0 0 0 0 0	0 2 4 0 0 3 0 2 2 0 2	2 6 0 3 0 3 2 0 2	of 0 1 1 0 0 0 0 1 0 0 0 0 0 0	de 3 2 4 3 2 1 1 0 1 0 0	tot 3 5 3 2 1 1 1 1 0 0	pf 1 2 1 1 2 0 0 0 0 0	2 2 8 10 7 3 0 2 2 0 4	0 0 1 2 1 1 0 0 0 0 0 0 0	1 2 4 1 3 1 0 0 0 0	1 0 3 0 0 0 0 0 0 0 0 0	0 1 1 1 0 1 0 0 0 0 0 0	22 21 22 33 24 17 10 21 12 1 3
01 KIRKSEY, f 44 KORVER, f 21 CHATMON, c 11 TYLER, g 13 STATON, g 00 ROGERS 03 BURKE 05 FRANKLIN 10 TANNER 12 WASHINGTON 31 JOHNSON 33 REID TEAM TOTAL FG%	fg 1 0 2 4 3 0 0 0 0 0 0 0 1 2 32	fga 3 2 2 8 11 2 0 3 2 0 1 6	fg 0 0 2 1 0 0 0 0 0 0 0 0	fga 1 1 0 6 5 2 0 0 0 0 0 0	0 2 4 0 0 3 0 2 2 0 2	2 6 0 3 0 3 2 0 2	of 0 1 1 0 0 0 0 1 0 0 0 0 0 0	de 3 2 4 3 2 1 1 0 1 0 1 0	tot 3 5 3 2 1 1 1 1 0 0 3	pf 1 2 1 1 2 0 0 0 0 0	2 2 8 10 7 3 0 2 2 0 4	0 0 1 2 1 1 0 0 0 0 0 0 0	1 2 4 1 3 1 0 0 0 0	1 0 3 0 0 0 0 0 0 0 0 0	0 1 1 1 0 1 0 0 0 0 0 0	22 21 22 33 24 17 10 21 12 1 3
01 KIIRKSEY, f 44 KORVER, f 21 CHATMON, c 11 TYLER, g 13 STATON, g 00 ROGERS 03 BURKE 05 FRANKLIN 10 TANNER 12 WASHINGTON 31 JOHNSON 31 JOHNSON 33 REID TEAM TOTAL FG% 3-Pt. FG%	fg 1 0 2 4 3 0 0 0 0 0 0 0 1 2 32 20	fga 3 2 2 8 11 2 0 3 2 0 1 6 .5%	fg 0 0 2 1 0 0 0 0 0 0 0 0	fga 1 1 0 6 5 2 0 0 0 0 0 0	0 2 4 0 0 3 0 2 2 0 2	2 6 0 3 0 3 2 0 2	of 0 1 1 0 0 0 0 1 0 0 0 0 0 0	de 3 2 4 3 2 1 1 0 1 0 1 0	tot 3 5 3 2 1 1 1 1 0 0 3	pf 1 2 1 1 2 0 0 0 0 0	2 2 8 10 7 3 0 2 2 0 4	0 0 1 2 1 1 0 0 0 0 0 0 0	1 2 4 1 3 1 0 0 0 0	1 0 3 0 0 0 0 0 0 0 0 0	0 1 1 1 0 1 0 0 0 0 0 0	22 21 22 33 24 17 10 21 12 1 3
01 KIRKSEY, f 44 KORVER, f 21 CHATMON, c 11 TYLER, g 13 STATON, g 00 ROGERS 03 BURKE 05 FRANKLIN 05 TRANKLIN 10 TANNER 12 WASHINGTON 31 JOHNSON 33 REID TEAM TOTAL FG% 3-Pt. FG% 5 Throw %	fg 1 0 2 4 3 0 0 0 0 0 0 0 1 2 20 75	fga 3 2 2 8 11 2 0 3 2 0 1 6 .5% .0%	fg 0 2 1 0 0 0 0 0 0 0	fga 1 1 0 6 5 2 0 0 0 0 0 0 0	024003022020	2 6 0 0 3 0 3 2 0 2 0	of 0 1 1 0 0 0 1 0 0 0 2	de 3 2 4 3 2 1 1 0 1 0 1 2	tot 3 5 3 2 1 1 1 0 0 3 2	pf 1 2 1 1 2 0 0 0 1	2 2 8 10 7 3 0 2 2 0 4	0 0 1 2 1 1 0 0 0 0 0 0 0	1 2 4 1 3 1 0 0 0 0	1 0 3 0 0 0 0 0 0 0 0 0	0 1 1 1 0 1 0 0 0 0 0 0	22 21 22 33 24 17 10 21 12 1 3
01 KIRKSEY, f 44 KORVER, f 21 CHATMON, c 11 TYLER, g 13 STATON, g 00 ROGERS 03 BURKE 05 FRANKLIN 10 TANNER 12 WASHINGTON 31 JOHNSON 33 REID TEAM TOTAL FG% 3-Pt: FG% F Throw % Officials: Ted Hillary,	fg 1 2 4 3 0 0 0 0 0 0 1 2 20 75 Joh	fga 3 2 2 8 11 2 0 3 2 0 1 6 	fg 0 0 2 1 0 0 0 0 0 0 0 0 0 0 0 0 0 0 0 0	fga 1 1 0 6 5 2 0 0 0 0 0 0 0 0	024003022020	2 6 0 3 0 3 0 2 0 2 0 Eera	of 0 1 0 0 0 0 1 0 0 0 2	de 3 2 4 3 2 1 1 0 1 0 1 2 Wil	tot 3 5 3 2 1 1 1 1 0 0 3 2	pf 1 2 1 1 2 2 1 1 2 2 0 0 0 0 1	2 2 8 10 7 3 0 2 2 0 4 4	0 0 1 2 1 1 0 0 0 0 0 0 0	1 2 4 1 3 1 0 0 0 0	1 0 3 0 0 0 0 0 0 0 0 0	0 1 1 1 0 1 0 0 0 0 0 0	22 21 22 33 24 17 10 21 12 1 3
01 KIRKSEY, f 44 KORVER, f 21 CHATMON, c 11 TYLER, g 13 STATON, g 00 ROGERS 03 BURKE 05 FRANKLIN 05 TRANKLIN 10 TANNER 12 WASHINGTON 31 JOHNSON 33 REID TEAM TOTAL FG% 3-Pt. FG% 5 Throw %	fg 1 2 4 3 0 0 0 0 0 0 1 2 20 75 Joh	fga 3 2 2 8 11 2 0 3 2 0 1 6 	fg 0 0 2 1 0 0 0 0 0 0 0 0 0 0 0 0 0 0 0 0	fga 1 1 0 6 5 2 0 0 0 0 0 0 0 0	024003022020	2 6 0 3 0 3 0 2 0 2 0 Eera	of 0 1 0 0 0 0 1 0 0 0 2	de 3 2 4 3 2 1 1 0 1 0 1 2 Wil	tot 3 5 3 2 1 1 1 1 0 0 3 2	pf 1 2 1 1 2 2 1 1 2 2 0 0 0 0 1	2 2 8 10 7 3 0 2 2 0 4 4	0 0 1 2 1 1 0 0 0 0 0 0 0	1 2 4 1 3 1 0 0 0 0	1 0 3 0 0 0 0 0 0 0 0 0	0 1 1 1 0 1 0 0 0 0 0 0	22 21 22 33 24 17 10 21 12 1 3

BASKETBALL

VISITORS: Utah Valley	8-	10														
		t-fg	3-	pt			re	bo	und	s						
## Player	fg	fga	fg	fga	ft	fta	of	de	tot	pf	tp	а	to	blk	s	min
20 Hubbard, f	7	12	1	2	3	4	0	2	2	1	18	3	0	0	2	32
22 Thompson, f	8	9	0	0	2	2	2	7	9	3	18	6	4	0	1	35
34 Aird, c	8	14	0	0	2	2	3	4	7	3	18	0	1	1	0	38
03 Enos, g	1	3	1	2	0	0	0	0	0	2	3	1	1	0	2	13
12 Hunsaker, g	4	8	1	3	2	2	0	1	1	1	11	4	2	0	3	39
02 Hosley	0	2	0	1	0	0	0	1	1	0	0	0	2	0	1	16
11 Johnson	3	3	1	1	3	7	0	0	0	3	10	2	0	0	1	16
24 Jones	0	0	0	0	0	0	0	0	0	0	0	0	0	0	0	4
32 Brown	0	0	0	0	0	0	0	0	0	0	0	2	0	0	0	5
45 Sinclair	0	0	0	0	0	0	0	1	1	0	0	0	0	1	0	2
TEAM							2	2	4							
TOTAL FG%	60	.8%														
3-Pt. FG%	44	.4%														
F Throw %	70	.6%														
HOME TEAM: Kansas	Cit	y 4-1	3													
	to	t-fg	3-	pt			re	bo	und	s						
## Player	fg	fga	fg	fga	ft	fta	of		tot	pf	tp	а	to	blk	s	min
01 KIRKSEY, f	4	11	0	1	2	2	1	2	3	1	10	1	0	0	1	30
44 KORVER, f	1	1	1	1		0		3	4	0	3	0	3	1		32
21 CHATMON, c	1	3	0	1			0		6	-	3	-	3	1	0	19
03 BURKE, g	6	9	3	4	0	1	0	0	0	2	15	0	2	0	1	17
12 WASHINGTON, g	4	7	0		0		~	1	1	2	8	5	3	0		32
05 FRANKLIN	3	6	0	3	2	_	0	0	0	1	8	0	1	0	0	23
13 STATON	4	8	0	0	2	2	1	0	1	5	10	2	2	0	0	20
31 JOHNSON	~	0	0	0	0	0	~	1	1	0	0	0	0	0	0	7
33 REID	4	7	0	0	1	2	3	3	6	1	9	0	0	3	0	20
TEAM							1		1							
TOTAL FG%	51	.9%														
3-Pt. FG%		.3%														
F Throw %		.7%														
Officials: John Moore																
Technical fouls: Utah	Val	ley-l	Nor	ne. k	ar	nsas	i Ci	ity-	Non	e.						
Attendance: 905																

Game 18

Kansas City 90, USD 86 Jan. 12, 2013 Vermillion, S.D. Dakota Dome

(Kansas City, Mo.) – Kansas City set a school record by shooting 82.6 percent in the second half on Saturday night and snapped its losing streak with a 90-86 victory at South Dakota. Sophomore guard Estan Tyler also had a career night, scoring 25 points to lead the way.

The 'Roos (5-13, 2-4 SL) got their first road win in Summit League play since the conference opener at IPFW in December of 2011. They also defeated South Dakota (7-11, 3-3 SL) for the first time ever. The Kangaroos won their first game of the year after being behind at the half, and it was the largest deficit (9) they have overcome this season.

The opening half started quickly in favor of Kansas City, jumping out to a 14-9 lead in the first 4:21. The Coyotes cut it to one on two occasions over the next five minutes, but UMKC went on a 9-1 sput to take its biggest lead of the half at 28-19, sparked by five points from Tyler.

USD quickly answered though, going on an 11-0 run to take a 33-28 lead. The Coyotes went up by as many as seven before the halftime, but Kansas City got an 80-foot three-point bomb from senior Thomas Staton at the buzzer to make it 41-37.

The 'Roos were led by Tyler, who had 11 at the half. As a team USD had seven points off turnovers, but UMKC had an 18-13 rebound edge, getting nine second-chance points.

South Dakota pushed its lead to as many as nine early in the second half, but Kansas City kept it close, and trailed by only six with 10:17 to play. That's when it went on a run. Three-pointers by Nate Rogers and Kirk Korver on back-to-back possessions tied the game, and started a 16-3 rally that put the 'Roos up for good. A layup by Tyler with 3:07 on the clock made it 81-72, and that virtually iced it.

Kansas City missed only four shots in the entire second half (19-of-23), and got 14 and 13 points from Tyler and Staton, respectively. Korver also tallied nine points in the half and the team drilled seven threes.

The 'Roos shot 61.1 percent from the field for the game, and hit a seasonbest 13 three-pointers. Kansas City also had a 16-to-8 assist-to-turnover ratio and a 28-20 rebound edge. Tyler's 25 points were the most for a Kangaroo this season, while Staton scored 19, Korver had 15, and Fred Chatmon put up 10.

USD was led by Juevol Myles with 24 points, while Brandon Bos tallied 19. USD shot 53.1 percent in the contest, and 57.9 percent from three.

VISITORS: Kansas City 5-13, 2-4 SL																
		-fg					re	boı	und	s						
## Player	fq	fga	fq	fga	ft	fta	of	de	tot	pf	tp	а	to	blk	s	min
44 KORVER, f	5	8	4	7	1	3	0	1	1	4	15	4	2	0	0	32
21 CHATMON, c	5	6	0	0	0	0	1	5	6	5	10	0	0	0	1	28
01 KIRKSEY, g	3	3	0	0	0	0	1	0	1	2	6	1	0	0	0	17
03 BURKE, g	0	1	0	1	0	0	0	0	0	1	0	0	1	0	0	5
12 WASHINGTON, g	1	2	0	0	0	0	0	2	2	0	2	2	0	0	0	14
00 ROGERS	1	6	1	4	6	6	1	3	4	3	9	1	2	0	0	24
04 WEDEL	0	1	0	1	0	0	0	0	0	1	0	0	1	0	0	7
05 FRANKLIN	0	1	0	0	0	0	0	0	0	0	0	0	0	0	0	4
11 TYLER	10	13	5	7	0	0	0	2	2	3	25	5	0	0	0	28
13 STATON	6	10	3	4	4	6	0		3		19	2	1	0	1	30
33 REID	2	3	0	0	0	0	4	3	7	2	4	1	1	1	0	11
TEAM							1	1	2							
TOTAL FG%	61	.1%														
3-Pt. FG%	54	.2%														
F Throw %	73	.3%														
HOME TEAM: South E					3 :	SL										
	tot	t-fq														
								bo		-						
## Player	fg	fga	fg	fga			of	de	tot	pf						min
22 ROWSON, f	fg 2	fga 4	fg 0	fga 0	8	10	of 1	de 2	tot 3	pf 2	12	1	1	0	0	30
22 ROWSON, f 50 GRUIS, c	fg 2 5	fga 4 8	fg 0 0	fga 0 0	8 4	10 7	of 1 1	de 2 4	tot 3 5	pf 2 2	12 14	1 2	1 2	0 2	0 0	30 35
22 ROWSON, f 50 GRUIS, c 05 MYLES, g	fg 2 5 6	fga 4 8 11	fg 0 0 2	fga 0 0 5	8 4 10	10 7 12	of 1 1 0	de 2 4 1	tot 3 5 1	pf 2 2 4	12 14 24	1 2 0	1 2 1	0 2 0	0 0 1	30 35 34
22 ROWSON, f 50 GRUIS, c 05 MYLES, g 12 BOS, g	fg 2 5 6 7	fga 4 8 11 15	fg 0 2 5	fga 0 0 5 8	8 4 10 0	10 7 12 0	of 1 1 0 3	de 2 4 1 4	tot 3 5 1 7	pf 2 2 4 2	12 14 24 19	1 2 0 4	1 2 1 0	0 2 0 0	0 0 1 1	30 35 34 40
22 ROWSON, f 50 GRUIS, c 05 MYLES, g 12 BOS, g 14 KASPERBAUER, g	fg 2 5 6 7 3	fga 4 8 11 15 7	fg 0 2 5 2	fga 0 0 5 8 3	8 4 10 0 0	10 7 12 0 0	of 1 1 0 3 0	de 2 4 1 4 1	tot 3 5 1 7 1	pf 2 2 4 2 4	12 14 24 19 8	1 2 0 4 3	1 2 1 0 0	0 2 0 0 0	0 0 1 1	30 35 34 40 32
22 ROWSON, f 50 GRUIS, c 05 MYLES, g 12 BOS, g 14 KASPERBAUER, g 02 BOOTS	fg 2 5 6 7 3 2	fga 4 8 11 15 7 3	fg 0 2 5 2 2	fga 0 5 8 3 3	8 4 10 0 0 0	10 7 12 0 0 0	of 1 1 0 3 0 0	de 2 4 1 4 1 0	tot 3 5 1 7 1 0	pf 2 2 4 2 4 0	12 14 24 19 8 6	1 2 0 4 3 2	1 2 1 0 0	0 2 0 0 0 0	0 1 1 1 0	30 35 34 40 32 15
22 ROWSON, f 50 GRUIS, c 05 MYLES, g 12 BOS, g 14 KASPERBAUER, g 02 BOOTS 03 TECKER	fg 2 5 7 3 2 1	fga 4 8 11 15 7 3 1	fg 0 2 5 2 2 0	fga 0 5 8 3 3 0	8 4 10 0 0 1	10 7 12 0 0 0 2	of 1 1 0 3 0 0 0	de 2 4 1 4 1 0 0	tot 3 5 1 7 1 0 0	pf 2 4 2 4 0 0	12 14 24 19 8 6 3	1 2 4 3 2 1	1 2 1 0 0 0	0 2 0 0 0 0 0	0 1 1 1 0 0	30 35 34 40 32 15 10
22 ROWSON, f 50 GRUIS, c 05 MYLES, g 12 BOS, g 14 KASPERBAUER, g 02 BOOTS 03 TECKER 23 FLACK	fg 2 5 6 7 3 2	fga 4 8 11 15 7 3 1	fg 0 2 5 2 2 0	fga 0 5 8 3 3	8 4 10 0 0 1	10 7 12 0 0 0	of 1 1 0 3 0 0 0	de 2 4 1 4 1 0 0 0	tot 3 5 1 7 1 0 0 0	pf 2 2 4 2 4 0	12 14 24 19 8 6 3	1 2 4 3 2 1	1 2 1 0 0 0	0 2 0 0 0 0	0 1 1 1 0 0	30 35 34 40 32 15
22 ROWSON, f 50 GRUIS, c 05 MYLES, g 12 BOS, g 14 KASPERBAUER, g 02 BOOTS 03 TECKER 23 FLACK TEAM	fg 2 5 6 7 3 2 1 0	fga 4 8 11 15 7 3 1 0	fg 0 2 5 2 2 0	fga 0 5 8 3 3 0	8 4 10 0 0 1	10 7 12 0 0 0 2	of 1 1 0 3 0 0 0	de 2 4 1 4 1 0 0	tot 3 5 1 7 1 0 0	pf 2 4 2 4 0 0	12 14 24 19 8 6 3	1 2 4 3 2 1	1 2 1 0 0 0	0 2 0 0 0 0 0	0 1 1 1 0 0	30 35 34 40 32 15 10
22 ROWSON, f 50 GRUIS, c 05 MYLES, g 12 BOS, g 14 KASPERBAUER, g 02 BOOTS 30 TECKER 23 FLACK TEAM TOTAL FG%	fg 2 5 6 7 3 2 1 0 53	fga 4 8 11 15 7 3 1 0	fg 0 2 5 2 2 0	fga 0 5 8 3 3 0	8 4 10 0 0 1	10 7 12 0 0 0 2	of 1 1 0 3 0 0 0	de 2 4 1 4 1 0 0 0	tot 3 5 1 7 1 0 0 0	pf 2 4 2 4 0 0	12 14 24 19 8 6 3	1 2 4 3 2 1	1 2 1 0 0 0	0 2 0 0 0 0 0	0 1 1 1 0 0	30 35 34 40 32 15 10
22 ROWSON, f 50 GRUIS, c 05 MYLES, g 12 BOS, g 14 KASPERBAUER, g 02 BOOTS 03 TECKER 23 FLACK TEAM TOTAL FG% 3-PL: FG%	fg 2 5 6 7 3 2 1 0 53 57	fga 4 8 11 15 7 3 1 0 .1% .9%	fg 0 2 5 2 2 0	fga 0 5 8 3 3 0	8 4 10 0 0 1	10 7 12 0 0 0 2	of 1 1 0 3 0 0 0	de 2 4 1 4 1 0 0 0	tot 3 5 1 7 1 0 0 0	pf 2 4 2 4 0 0	12 14 24 19 8 6 3	1 2 4 3 2 1	1 2 1 0 0 0	0 2 0 0 0 0 0	0 1 1 1 0 0	30 35 34 40 32 15 10
22 ROWSON, f 50 GRUIS, c 50 SMYLES, g 12 BOS, g 14 KASPERBAUER, g 02 BOOTS 03 TECKER 23 FLACK TEAM TOTAL FG% 5 Throw %	fg 2 5 6 7 3 2 1 0 53 57 74	fga 4 8 11 15 7 3 1 0 .1% .9% .2%	fg 0 2 5 2 2 0 0	fga 0 5 8 3 0 0	8 4 10 0 0 1 0	10 7 12 0 0 2 0	of 1 1 0 3 0 0 0 0	de 2 4 1 4 1 0 0 3	tot 3 5 1 7 1 0 0 0 3	pf 2 2 4 2 4 0 0	12 14 24 19 8 6 3 0	1 2 4 3 2 1	1 2 1 0 0 0	0 2 0 0 0 0 0	0 1 1 1 0 0	30 35 34 40 32 15 10
22 ROWSON, f 50 GRUIS, c 05 MYLES, g 12 BOS, g 14 KASPERBAUER, g 02 BOOTS 30 TECKER 23 FLACK TEAM TOTAL FG% 5 Throw % Officials: Bart Wegeni	fg 2 5 6 7 3 2 1 0 53 57 74 ke,	fga 4 8 11 15 7 3 1 0 .1% .9% .2% Dan	fg 0 2 5 2 2 0 0 No	fga 0 5 8 3 0 0	8 4 10 0 0 1 0	10 7 12 0 0 2 0	of 1 1 0 3 0 0 0 0	de 2 4 1 4 1 0 0 3 ew	tot 3 5 1 7 1 0 0 3 3	pf 2 2 4 2 4 0 0 0	12 14 24 19 8 6 3 0	1 2 4 3 2 1	1 2 1 0 0 0	0 2 0 0 0 0 0	0 1 1 1 0 0	30 35 34 40 32 15 10
22 ROWSON, f 50 GRUIS, c 50 MYLES, g 12 BOS, g 14 KASPERBAUER, g 02 BOOTS 03 TECKER 23 FLACK TEAM TOTAL FG% 3-PL FG% F Throw % Officials: Bart Wegen Officials: Bart Wegen	fg 2 5 6 7 3 2 1 0 53 57 74 ke,	fga 4 8 11 15 7 3 1 0 .1% .9% .2% Dan	fg 0 2 5 2 2 0 0 No	fga 0 5 8 3 0 0	8 4 10 0 0 1 0	10 7 12 0 0 2 0	of 1 1 0 3 0 0 0 0	de 2 4 1 4 1 0 0 3 ew	tot 3 5 1 7 1 0 0 3 3	pf 2 2 4 2 4 0 0 0	12 14 24 19 8 6 3 0	1 2 4 3 2 1	1 2 1 0 0 0	0 2 0 0 0 0 0	0 1 1 1 0 0	30 35 34 40 32 15 10
22 ROWSON, f 50 GRUIS, c 05 MYLES, g 12 BOS, g 14 KASPERBAUER, g 02 BOOTS 30 TECKER 23 FLACK TEAM TOTAL FG% 5 Throw % Officials: Bart Wegeni	fg 2 5 6 7 3 2 1 0 53 57 74 ke,	fga 4 8 11 15 7 3 1 0 .1% .9% .2% Dan	fg 0 2 5 2 2 0 0 No	fga 0 5 8 3 0 0	8 4 10 0 0 1 0	10 7 12 0 0 2 0	of 1 1 0 3 0 0 0 0	de 2 4 1 4 1 0 0 3 ew	tot 3 5 1 7 1 0 0 3 3	pf 2 2 4 2 4 0 0 0	12 14 24 19 8 6 3 0	1 2 4 3 2 1	1 2 1 0 0 0	0 2 0 0 0 0 0	0 1 1 1 0 0	30 35 34 40 32 15 10

Kansas City Season Recaps and Box Scores

Game January 19 ^{Rochest}	81, Kansas City 68 17, 2013 er Hills, Mich. s Center O'Rena	Game 20	Kansas City at Fort Wayne Jan. 19, 2013 Fort Wayne, Ind. Memorial Coliseum		Game 21	Houston Baptist at Kansas City Jan. 22, 2012 Kansas City, Mo. Swinney Recreation Center
Oakland on Thursday night, but th	ity went into the half tied at 33 with he Grizzlies jumped out quickly in the oos in a turnover-laden contest, 81-68.					
3-3 SL), and has not won a gam combined for 41 turnovers (UMKC opening stanza. The difference p	dropped 13 straight to Oakland (8-12, e at OU since 2006. The two teams 21, OU 20), 29 of which were in the roved to be a 23-point second half r though, drilling four threes and went					
scored only two points over a spar nine-point advantage with 7:29 to	zlies in the opening five minutes, but of seven minutes as the hosts built a olay, 21-12. Oakland pushed its lead to t Kansas City fought back, cutting it to					
by Drew Valentine, but UMKC close	eft in the half on a three-point play sed the stanza on a 9-0 run with two nd a three with two seconds left from					
miscues themselves. The Grizzlies	overs in the period, while making 12 shot 66.7 percent while UMKC hit for age in points off turnovers kept the Roos with nine points.					
trailed again. At the 15:41 mark the but Kansas City cut it to five with 1	points of the second half and never home squad was up by a 51-39 score, 1:24 on the clock. OU committed only f though, while the 'Roos made nine					
Oakland had an answer every time on the clock cut it to 70-65, but the	er than five in the stanza though, as a A three by Thomas Staton with 2:31 Grizzlies scored the next seven points s in the half, while scoring 11 points for r UMKC in the period.					
	-3 in points off turnovers in the final in the period. Oakland also out-scored w line.					
game and second in a row. The or Kirksey with 10 points. Bader finish	the 'Roos, his second career 20-point nly other player in double figures was led with a game-high 30 points, while ig-record eight steals and eight boards. rebounds for OU as well.					
13 STATON, f 3 9 2 6 21 CHATMON, f 3 6 0 0 01 KIRKSEY, g 4 8 1 3 11 TVLER, g 6 11 4 7 12 WASHINGTON, g 3 3 0 0 00 ROGERS 3 9 2 4 23 HALL 1 3 0 1 33 REID 2 2 0 0	$\begin{array}{c ccccccccccccccccccccccccccccccccccc$					
HOME TEAM: Oakland 8-12, 3-3 tot-fg 3-pt ## Player fg fga fga 15 VALENTINE, f 6 8 1 1 42 PETROS, f 7 8 0 0 03 BADER, g 8 17 5 11 10 MONDY, g 1 5 1 3 33 BASS, g 2 7 1 3 12 NEELY II 0 0 0 0 0 21 CARTER 1 1 0 0 22 BAENZIGER 0 0 0 0 0						
		We	osite: UMKCKangaro	oos.c	om Twi	itter: @TheUMKCRoos