

CHILD TRAVEL DOCUMENT APPLICATION

for stateless and protected persons in Canada (under 16 years of age)

GENERAL INFORMATION AND INSTRUCTIONS

Aussi disponible en français

Entitlement to a Travel Document

- Travel Document (United Nations Convention Relating to the Status of Refugees, 1951 and its Protocol of 1967): issued to persons in Canada with protected person status, including Convention refugees and persons in need of
- · Certificate of Identity: issued to persons legally landed in Canada for less than three years who are stateless or who are unable to obtain a national passport for a valid reason.

Eligibility for either document can only be determined after all required information has been submitted and reviewed. These documents are issued only in Gatineau, Quebec.

Periods of Validity for Travel Documents Issued to Children

For a child aged:

- 3 to 15 years, the maximum period of validity is 5 years for a Travel Document and 3 years for a Certificate of Identity.
- under 3 years, the maximum period of validity is 3 years.

Note: Children who have been issued a travel document in their first 12 months may be issued a one-time replacement travel document, free of charge, valid for the balance of the validity period of the original travel document. Full application requirements must be met. To ensure the photo is a current and true likeness of the child, it must be taken within one month of the date the application is submitted.

Who May Apply for a Child's Travel Document?

- · One of the parents;
- The custodial parent in cases of separation or divorce; or
- The legal guardian.

Requirements Checklist

- All FOUR pages of the application form completed and signed within the last 12 months.
- ▼ TWO identical passport photos of the child (see "Photo") Specifications").
- Application form and one of the photos certified by the
- ✓ Original proof of immigration status in Canada for the child (no copies or notarized copies). The document will be returned to you.
- Any travel document or passport in which the child's name appears.
- All legal documents that refer to custody or mobility of, or access to, the child (if applicable).
- A copy of the receipt for fees paid (IMM 5401) if you have applied for Canadian citizenship for the child.
- The fee.
- **BOTH** labels (PPTC 220) completed.

Additional documents may be requested in support of the

Failure to provide all information will delay issuance of the travel document.

Where to Apply



BY MAIL

Certificate of Identity Section Passport Canada Foreign Affairs and International Trade Canada Gatineau Canada K1A 1L2



COURIER

OR

PERSON

Certificate of Identity Section Passport Canada Place du Centre, Commercial Level 2

200 Promenade du Portage Gatineau QC J8X 4B7

Several months may be required to process the application. DO NOT mail or bring your application form to any other Passport Canada office.

Fee

For a child aged: · under 3 years - \$22 ·3 to 15 years - \$37

Note: • These fees are subject to change.

• These fees are non-refundable processing fees.

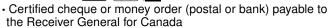
By mail or courier

- Credit card VISA MasterCord MasterCord (complete section on application form)
- · Certified cheque or money order (postal or bank) payable to the Receiver General for Canada

In person

- Cash
- · Debit (Interac)
- Credit card VISA MosterCard MosterCard





Administrative fees and any applicable interest will be applied to all dishonoured payments.

Protection of Information

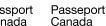


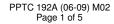
Personal information provided on your application form is protected and used in accordance with the provisions of the *Privacy Act* (Personal Information Bank No. FAI PPU 025) to determine the current

and ongoing entitlement of the child to travel documentation and to provide information to the Consular Affairs Bureau of Foreign Affairs and International Trade Canada in the event assistance is required while travelling abroad. The information provided, including the photograph, is subject to routine verifications and security queries. To further strengthen Canadian travel document security, the child's photograph is stored on an alphanumeric template and incorporated into the travel document as a digital image.

Passport Canada may contact you to solicit feedback about travel document services.









Additional Information

Specific information on travel documents is available during regular office hours. Application forms are available in Braille, on diskette or in large print for persons with a visual impairment.

INFORMATION ON TRAVEL DOCUMENTS AND FEES



Web site: www.passportcanada.gc.ca



Toll-free: 1 800 567-6868 Fax: 819-953-9546



TTY (For persons who are deaf or hard of hearing)
Toll-free: 1 866 255-7655

OFFICE HOURS:

Monday to Friday 08:30 - 16:30

INFORMATION ON IMMIGRATION STATUS AND RETURNING TO CANADA (Citizenship and

Immigration Canada)



Web site: www.cic.gc.ca



Toll-free: 1 888 242-2100



TTY (For persons who are deaf or hard of hearing)
Toll-free: 1 888 576-8502 (from 07:00 - 17:00)
Permanent Resident Card: 1 800 255-4541

INFORMATION ON TRAVEL CONDITIONS AND REQUIREMENTS



Web site: www.voyage.gc.ca



Consular Affairs Bureau (Foreign Affairs and International Trade Canada)

Toll-free: 1 800 267-6788 National Capital Region: 613-944-6788

Travel document applications and related forms are available from any office of Passport Canada. You may also obtain the application form on-line. For the location of the office of Passport Canada nearest you, we suggest you visit our Web site or consult your local telephone directory.

Photo Specifications (same as passport photo)

Note: The photo specifications for the travel document are different from those for the permanent resident card.

IMAGE INFORMATION

- Eyes must be open and clearly visible. Glasses, including tinted ones with prescription, may be worn as long as the eyes are clearly visible. Sunglasses are unacceptable.
- Facial expression must be neutral (not frowning or smiling) with the mouth closed.
- Photos must show a full front view of the face with both edges of the face showing clearly. The face and shoulders must be centred in the photo and squared to the camera.
- · Photos must reflect/represent natural skin tones.
- The length from chin to crown of head (natural top of head) must be 31 mm to 36 mm.
- The image must be clear, sharp and in focus.
- Photos must be taken with uniform lighting and not show shadows or flash reflection on the face and head. Photos with shadows on the face or background are unacceptable.
- Photos must be taken against a plain, uniform, white or light-coloured background.
- Hats or head coverings are not permitted except when worn for religious reasons and only if the full facial features are clearly visible.
- ·Black and white or colour photos are acceptable.
- Photos must be originals, not taken from any existing photo, and have been taken within the last 12 months **or** if applying for a replacement passport, taken within the last month.
- Only the head and shoulders of young children must appear on the photo (e.g. no hands holding the child).

QUANTITY AND FORMAT

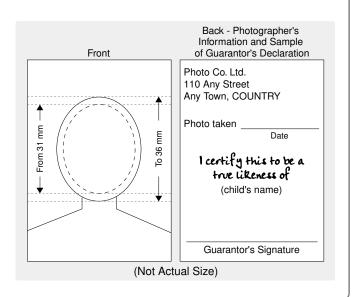
• Two identical unaltered photos produced from the same film or from the same electronic file capturing the digital image.

SIZE AND PAPER

- The maximum photo size must be 50 mm wide x 70 mm long.
- · Heavy weight paper is unacceptable.
- Photos must be printed on high quality photographic paper.

PHOTOGRAPHER AND GUARANTOR

- Photos must be taken by a commercial photographer.
- The name of the photographer or studio, the address and the date the photo was taken (not the date the photo was printed) must be provided directly on the back of one photo (see illustration).
- One photo must be signed by a guarantor as a true likeness of the child.



Child's Personal Information

NAME TO APPEAR IN TRAVEL DOCUMENT

Write the child's name to appear in the travel document. This name will normally be the same as the surname and given name(s) shown on the child's proof of immigration status. If this name is different from the name on the child's proof of immigration status, the original of the documentation listed below may be required:

- ·child's legal change of name document (original document from issuing authority); or
- proof that the records of entry at Citizenship and Immigration Canada have been amended (i.e. approved "Request to Amend Immigration Record of Landing" form IMM 1436).

Additional documents may be requested to verify the child's identity.

SURNAME AT BIRTH/FORMER SURNAME


Complete only if different from the surname to appear in the travel document (for Passport Canada information only; will not appear in the travel document).

DATE OF BIRTH

The date of birth will be inscribed in the travel document exactly as it appears on the proof of immigration status unless Citizenship and Immigration Canada records have been amended subsequent to the child's admission to Canada. In this case, the original approved "Request to Amend Immigration Record of Landing" form IMM 1436 is required. If the child's proof of immigration status does not show a complete date of birth, indicate a specific **day**, **month** and **year** of the birth. Provide copies of any documents you may have showing this date of birth (i.e. provincial health care card).

SIGNATURE

Children 11 years of age or over **MUST** sign their usual signature. The signature **MUST NOT** exceed the inner limits of the signature box.



(2)

Information on Applicant

Both parents are requested to participate in obtaining travel document services for their child and to sign the application form. The other parent may be contacted.

CUSTODY. SEPARATION AND DIVORCE

Where a court order or agreement exists referring to custody of the child, only the person with custodial rights may apply. All legal documents that refer to custody or mobility of, or access to, the child must be provided. If a divorce has been granted, a copy of the divorce judgement or order must also be provided. Where joint custody provisions exist, either parent may apply.

RELATIONSHIP WITH OTHER PARENT

Indicate your current relationship with the other parent: single, common law, married, separated, divorced, widowed. Indicate date of marriage to the other parent, if applicable. Additional information or documentation may be requested. For further information, contact Passport Canada.

(3)

Proof of Immigration Status in Canada

Provide **ONE** of the immigration status documents listed in section **3** of the application form **(copies or notarized copies are not accepted)**. Additional information may be requested to confirm the child's immigration status in Canada. If you require an immigration status document for the child, contact Citizenship and Immigration Canada *(see page 2 - Additional Information)*. **Note:** If the child has protected person status and his/her refugee claim was filed in and processed within Canada, you should include a copy of the certificate issued by the Immigration and Refugee Board that certifies the recognition of the child's claim to refugee protection.



Declaration of Guarantor

A guarantor is a person who confirms the child's identity and has knowledge of the child. The guarantor must perform **free of charge** the following **TWO** tasks:

- 1. Certify the information on the application form by completing and signing the "Declaration of Guarantor" section;
- 2. Write on the back of **ONE** of the child's photos, "I certify this to be a true likeness of (child's name)" and sign.

Your guarantor must:

- be a Canadian citizen or a permanent resident living in Canada and must be accessible to Passport Canada for verification;
- have known you (the applicant) personally for at least SIX months;
- have known you and the child well enough to be confident that the statements you have made in the application form are true;
- sign the "Declaration of Guarantor" section on the application form;
- sign the statement on the back of **ONE** of the photos; and
- be included in **ONE** of the following groups:
- dentist, medical doctor or chiropractor
- judge, magistrate, police officer (municipal, provincial or RCMP)
- lawyer (member of a provincial bar association), notary in Quebec
- mayor
- minister of religion authorized under provincial law to perform marriages
- notary public
- optometrist
- pharmacist

- postmaster
- principal of primary or secondary school
- professional accountant (member of APA, CA, CGA, CMA, PA or RPA)
- professional engineer (P. Eng., Eng. in Quebec)
- senior administrator in a community college (includes CEGEPs)
- senior administrator or teacher in a university
- veterinarian.

The list above is not a recognition or endorsement by Passport Canada of professional status or superior qualifications.

If you have **not known** an eligible guarantor for at least **SIX** months, complete a "Statutory Declaration in Lieu of Guarantor for a Travel Document" form PPTC 326, available from any office of Passport Canada. This form must be completed at your expense before a person authorized by law to administer an oath or solemn affirmation. **This may delay the processing time of the travel document.**

(5)

Previous Canadian Travel Document

- Enclose any valid Canadian travel document issued to the child or in which the child's name appears.
- A person's name may appear in only **ONE** valid Canadian travel document.
- If the valid travel document has been lost, stolen, damaged, destroyed or is inaccessible, complete a "Statutory Declaration" form PPTC 203, available from any office of Passport Canada. A Canadian travel document, once reported lost or stolen, is no longer valid and is not to be used for any travel.

(6)

Citizenship and Travel Documentation

- Enclose any travel document or national passport issued to the child or in which the child's name appears. If you are no longer in possession of this travel document or passport, write on the application form a description of the document, date and place of issue and explain its present whereabouts.
- If the child has visited another country since his or her entry to Canada, write the dates he or she left Canada, the dates he or she returned and explain the reason for the visit. (If insufficient space, use page 4 of the application.)
- If the child has been refused a national passport, enclose the letter of refusal. If this letter is not in either English or French, we require a translation of the letter signed before a notary public or other official authorized by law to administer an oath or solemn affirmation as being a true translation.
- If the child has been refused a national passport and you have not received a letter of refusal from the authorities to whom the application was made, enclose copies of any relevant letters you may have retained regarding the request for a passport or renewal of such a document for the child. Write on the application form the results of the application including the date you were refused. (If insufficient space, use page 4 of the application form.)
- If you have applied for a national passport for the child and have not received a written response, write in detail on the application form all the steps you have taken (in order of their dates) to obtain the passport and the results achieved. Enclose copies of any relevant letters you may have retained. (If insufficient space, use page 4 of the application form.)



Application for Canadian Citizenship

- If you have lost your Canadian citizenship receipt, write the date the application was made.
- If you were unsuccessful in your application for Canadian citizenship, enclose the letter of refusal. If you have lost the letter of refusal, write the date you applied and the reason for the refusal.

IMPORTANT INFORMATION CONCERNING CHILDREN TRAVELLING ABROAD

Travelling with Children or Children Travelling Alone



Immigration authorities in most countries are becoming increasingly vigilant when children are crossing international borders. Whether travelling alone or accompanied by an adult, each child travelling abroad must have a valid travel document and may also require supporting documentation. Prior to any travel that includes a child, you should contact the embassy or consulate of all countries the child will be visiting to inquire about entry requirements.

Documentation to Facilitate Travel Abroad



The following documents may be required to support the entry of a child to another country:

- · Birth certificate showing the names of both parents
- · Legal documents pertaining to custody
- If the child is travelling with one parent, a letter signed and dated from the other parent authorizing travel (letter may have to be notarized)
- If the child is travelling with someone other than the parent, a letter signed and dated from both parents authorizing travel with that person (letter may have to be notarized)
- If the child is travelling alone, a letter signed and dated from both parents authorizing travel (letter may have to be notarized)
- If one of the parents is deceased, the death certificate.

Documentation and Tips to Facilitate the Return to Canada



The following tips may help to avoid delays when a child is returning to Canada:

- Always carry proper identification for yourself and the child passport, travel document, birth certificate, citizenship card, proof of immigration status.
- · If you have legal custody of the child, carry with you copies of documents specifying custody rights.
- If you are not the legal guardian of the child, carry a letter of permission or authorization for you to have custody when entering Canada. When a parent is travelling alone with a child, a letter from the other parent can also facilitate the return of both the parent and the child. The letter should also contain telephone numbers where the parent or legal guardian can be contacted.
- If you are travelling as part of a caravan, be sure you are in the same vehicle as the child you are accompanying when arriving at a border crossing.
- · Have the child memorize your home and/or office telephone number and teach him or her to call you in an emergency.

Custody Information

1. Custody arrangements in Canada may not be recognized in another country. In extreme cases, the child may not be able to leave the country visited. It is recommended that, before leaving on a trip, you check with the embassy or consulate of the country or countries the child will be visiting to determine what documentation may be required relating to the custody of the child. For further information, contact:



Foreign Affairs and International Trade Canada: In Canada 1 800 387-3124 Outside Canada 613-943-1055

2. If a custody dispute could possibly arise while travelling with the child, you should talk to a Canadian lawyer prior to your departure. We suggest you also read the publication, *International Child Abductions: A Manual for Parents*. For a free copy call:



In Canada 1 800 267-8376 Outside Canada 613-944-4000

You may also order a copy on-line or access an on-line version:



Web site www.international.gc.ca

Aussi disponible en français PPTC 192 (06-09) M02

CHILD TRAVEL DOCUMENT APPLICATION for stateless and protected persons in Canada (under 16 years of age)

INFORMATION PROTECTED

WARNING to all applicants and guarantors - Any false statement, misrepresentation or concealment of any material fact on this form or any document presented in support of this application may lead to refusal or revocation of a travel document and be grounds for criminal prosecution.

Print in block letters using black or dark blue ink.						
(1)	Child's Perso	nal Informatior	<u> </u>			
Surname						
Given Name(s)						
		1 1 1 1				
Surname at Birth/Former Surnar	ne (See instruction No. 1)					
Date of Birth	Place of Birth					
Year Month Day	l lace of biltin					
	City		Province/Territory (If app			
Sex	Eye Colour Hair Co	olour	Height	Weight		
Female Male						
Address of Permanent Residence	e					
Number Street	Apartment	City	Pr	rovince/Territory Postal Code		
Mailing Address (If different from a	•	,				
Number Street	Apartment	City	D	rovince/Territory Postal Code		
Number Street	Apartinent	City		re touches border		
Children 11 years of age or over	must sign in the signature box.					
Date Year , Month , Day	Signed at					
Year Month Day	City Province/Ten	ritory				
(2)	Information	on Applicant				
Is the child the subject of an ado	ption process?		No Yes —	Enclose all legal		
	nents, court orders or legal proceed	edinas 🗀	No Yes —	documents (See instruction No. 2).		
pertaining to custody or mobility	·	<u> </u>	Other Pa	<u> </u>		
Applicant (Parent of Surname at Birth	r Legai Guardian)	Surname at Bir		rent		
Surrianie at Dirtii		Surname at bir	uı			
Civen Name		Given Name				
Given Name		Given Name				
D : (5:4)	Country of Birth			0 1 (5: ::		
Date of Birth Year , Month , Day	Date of Birth	, Month , Day	Country of Birth			
Relationship with Other Parent	Date of Marriage (If applicable)	Relationship with	Parent Applying	Date of Marriage (If applicable)		
	Year Month Day			Year Month Day		
Address		Address	,			
Number Street Apartment	City Province/Territory Postal Code	Number Street	Apartment	City Province/Territory Postal Code		
	phone No./Ext. Cell. Number (Optional)	Home Telephone				
	()		()			
DECLARATION - I solemnly declare	that I am the parent or legal	DECLARATION -	I solemnly declare t	hat I am the parent of the child		
guardian of the child named above and that the statements made in named above and that the statements made in this application are true.						
this application are true.						
Signature of Applicant (Also sign section	Date Signed at	Signaturo	of Other Parent	Date Signed at		





PPTC 192 (06-09) M02								
(3)		Proof of I	mmigratio	n Status In	Canad	da		
In order to establish t	he child's immigra	tion status in C	Canada, prov	ride ONE of th	ne follov	ving documents	(No copies):	
Record of Landi	ng (IMM 1000)	Pro	tected Perso	on Status Doc	ument		Minister's Permit	
Permanent Resi	dent Card	Ter	nporary Res	ident Permit				
Serial/Doo	cument Number		Date of Iss	sue Month	Day	Date of Expiry	(If applicable)	
Surname of Applicant Child's Travel Document?") Relationship to Child DECLARATION - I soler likeness of the child and	Surnal	on, page 1 "Who Ma me of Child	ay Apply for a	of Applican Given Name	of Appl	icant I I I I I I I I I I I I I I I I I I I		
Date Year Month	Signe		Province/Territo					
(4)		De		of Guaranto	nr			
Surname			Ciaration	Given Name	<i>)</i>			
				divoir raino				
Occupation (See instru	uction No. 4)			Name of Firn	n/Orgar	nization		.
Pusinoss Tolophono N	Number/Extension	Homo Tolon	hono Numbe	nr.		Coll Number	(Ontional)	
Business Telephone Number/Extension Home Telephone Number			Cell. Number (Optional)					
() () () () Business Address								
Number Street DECLARATION - I soler	nnly declare that I ar	n a nermanent	14 1 1	City		Provi	nce/Territory	Postal Code
resident of Canada or a my knowledge and belie application are true. I ha for at least SIX months. I have certified, on the ba true likeness of the child	Canadian citizen and f, the statements may be known the application of the knowledge of the ck of one photo, that	d, to the best of de in this ant personally the child and I	Knowledge of applicar	nt		Signature of	Guarantor	
Name of Applicant	Name of Chi	ld	Date			Signed at		
			Year	Month	Day	City	D	rovince/Territory
	I		redit Card	Information	,	Oity	P	- OVINCE/ TETTILOTY
COMPLETE ONLY if	vou are not annea					·d. T		
COMPLETE ONLY if you are not appearing in person and you wish to pay by credit card. FOR OFFICIAL USE ONLY								
VISA			1 1 1	1 1 1	1 1	_		
MasterCard	Card Number					Date of Expiry	Authorization	ivumber
AMERICAN DOPRESS 0				1 1 1	, [Month Year		
AUTHORIZATION - I		ure of Cardhol	der	Date				
Passport Canada to o	charge redit card			Year	1	Month Day		

PPTC 192 (06-09) M02				
(5)	Prev	vious Canadian Travel Docu	ment	
		d to the child or does the child's na	ame appear in any v	alid Canadian travel document?
No Yes	s → Enclose the document (Se	ee instruction No. 5).		
		aged, destroyed or is inaccessible from any office of Passport Cana		application form a completed
6	Citizo	enship and Travel Documen	tation	
	,	No	-	
		rt or travel document from any country	-	ee instruction No. 6).
Has the child visi	ted another country since his or	r her entry to Canada?		
□ No →	Date Left Year Month Day	Date Returned Year Month Day	Country	Reason
(Specify)	Date Left Year Month Day	Date Returned Year Month Day	Country	Reason
Yes → If re		letter of refusal. If unable to provinction No. 6).		n. If no reply received, write all
(7)	App	lication for Canadian Citizer	nship	
	for Canadian citizenship for the		Γ-	
	lain why you have not applied.			
☐ Yes → End	close the receipt confirming pay	ment of fees (IMM 5401) or the le	tter of refusal.	
		Declaration of Applicant		
DECLARATION -	I solemnly declare that the stat	tements made in this application a	are true.	
Signature of App	olicant	Date	Signed at	

Province/Territory

PPTC 192 (06-09) M02	-
Notes	
Declaration of Applicant	
DECLARATION - I solemnly declare that the statements made in this application are true.	

Date

Year

Month

Day

Signed at

Province/Territory

Signature of Applicant



Passeport Canada Passport Canada

Travel Destination LabelList the individual countries to be visited. Travel documents are not endorsed for the country of origin or citizenship unless there is evidence that the bearer is not a citizen of that country.

Étiquette de destination

d'origine ou de citoyenneté du titulaire ne figure pas dans Énumérez les pays individuels qui seront visités. Le pays le document de voyage, sauf s'il existe une preuve que le titulaire n'est pas citoyen de ce pays.

BOTH labels MUST be completed. Les DEUX étiquettes DOIVENT **ÊTRE** remplies.

Address Label

Print (in block letters) your full address.

Étiquette d'adresse

Inscrivez (en lettres moulées) votre adresse au complet.

PPTC 220 (05-03)

és.		What is the duration of the trip? Quelle sera la durée du voyage?		
name au countries to be visited. Énumérez tous les pays qui seront visités.		What is the reason for the trip? Quel est le motif du voyage?		