

20.32mm (0.8INCH) 16 SEGMENT SINGLE DIGIT ALPHANUMERIC DISPLAY

PSC08-11GWA

GREEN

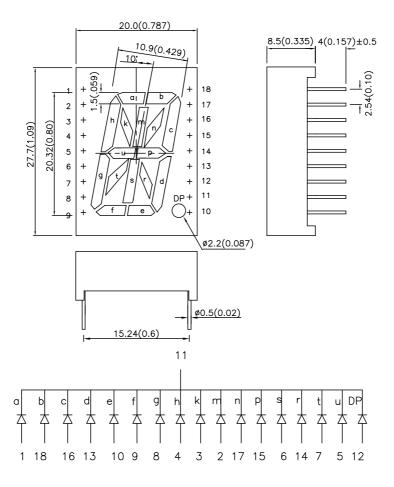
Features

- •0.8 INCH CHARACTER HEIGHT.
- •LOW CURRENT OPERATION.
- •HIGH CONTRAST AND LIGHT OUTPUT.
- COMMON CATHODE AND COMMON ANODE AVAILABLE.
- EASY MOUNTING ON P.C. BOARDS OR SOCKETS.
- •MECHANICALLY RUGGED.
- •STANDARD: GRAY FACE, WHITE SEGMENT.
- •RoHS COMPLIANT.

Description

The Green source color devices are made with Gallium Phosphide Green Light Emitting Diode.

Package Dimensions & Internal Circuit Diagram



Notes:

- 1. All dimensions are in millimeters (inches), Tolerance is $\pm 0.25 (0.01")$ unless otherwise noted.
- 2. Specifications are subject to change without notice.

SPEC NO: DSAD2401 APPROVED: J. Lu REV NO: V.4 CHECKED: Joe Lee DATE: APR/23/2005 DRAWN: W.J.ZHU PAGE: 1 OF 3 ERP:1311000124

Kingbright

Selection Guide

Part No.	Dice	Lens Type	lv (ucd) @ 10mA		Description
			Min.	Тур.	= 555 p
PSC08-11GWA	GREEN (GaP)	WHITE DIFFUSED	1200	4700	Common Cathode, Rt. Hand Decimal.

Electrical / Optical Characteristics at Ta=25°C

Symbol	Parameter	Device	Тур.	Max.	Units	Test Conditions
λpeak	Peak Wavelength	Green	565		nm	IF=20mA
λD	Dominant Wavelength	Green	568		nm	IF=20mA
Δλ1/2	Spectral Line Half-width	Green	30		nm	IF=20mA
С	Capacitance	Green	15		pF	VF=0V;f=1MHz
VF	Forward Voltage	Green	2.2	2.5	V	IF=20mA
IR	Reverse Current	Green		10	uA	VR = 5V

Absolute Maximum Ratings at Ta=25°C

Parameter	Green	Units		
Power dissipation	105	mW		
DC Forward Current	25	mA		
Peak Forward Current [1]	140	mA		
Reverse Voltage	5	V		
Operating / Storage Temperature	-40°C To +85°C			
Lead Solder Temperature [2] 260°C For 5 Seconds				

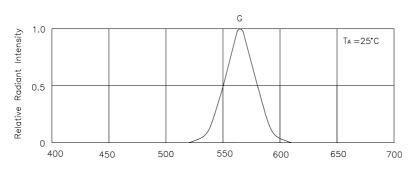
Notes

1. 1/10 Duty Cycle, 0.1ms Pulse Width.

2. 5mm below package base.

SPEC NO: DSAD2401 REV NO: V.4 DATE: APR/23/2005 PAGE: 2 OF 3
APPROVED: J. Lu CHECKED: Joe Lee DRAWN: W.J.ZHU ERP:1311000124

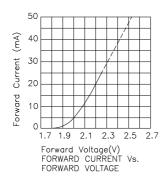
Kingbright

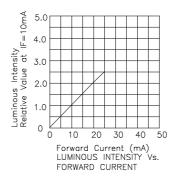


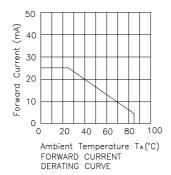
wavelength \nearrow (nm) RELATIVE INTENSITY Vs. WAVELENGTH

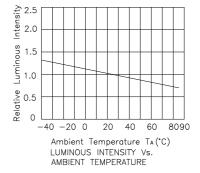
Green

PSC08-11GWA









Remarks

If special sorting is required (e.g. binning based on forward voltage, luminous intensity, or wavelength), the typical accuracy of the sorting process is as follows:

- 1. Wavelength: +/-1nm
- 2. Luminous Intensity: +/-15%
- 3. Forward Voltage: +/-0.1V

Note: Accuracy may depend on the sorting parameters.

 SPEC NO: DSAD2401
 REV NO: V.4
 DATE: APR/23/2005
 PAGE: 3 OF 3

 APPROVED: J. Lu
 CHECKED: Joe Lee
 DRAWN: W.J.ZHU
 ERP:1311000124