Guide to register

on the Blue Cross and Blue Shield of North Carolina Member Services site

Dear Member,

We have designed this visual guide to help you register for our Member Services website. Once registered, you will have instant access to this secure and confidential website 24 hours a day, 7 days a week.

Note: this guide is for your reference only and the examples provided in this document do not determine the benefits covered under your health plan.

Topics included in this guide

General information about Member Services

How to register on Member Services

® Mark of the Blue Cross and Blue Shield Association. Blue Cross and Blue Shield of North Carolina is an independent licensee of the Blue Cross and Blue Shield Association. U9201, 6/13

Page 1 of 5



General information about Member Services of BCBSNC

The member site at BCBSNC is a confidential and secure online portal designed for you. Here, you can find information about your benefits and claims as well as resources to help

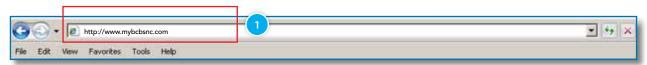
you stay healthy. Register for access to the site and setup your user ID and password immediately, which will give you access to a 24/7 service for your health insurance.

How to Register for Member Services

Have your BCBSNC Member ID card on-hand and follow the instructions below.

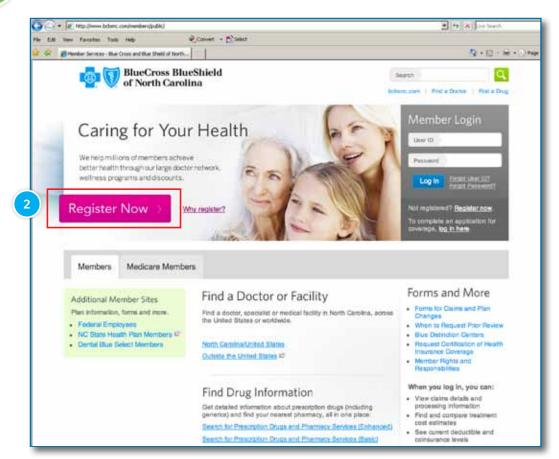


Go to mybcbsnc.com.



2

Click "Register Now."



® Mark of the Blue Cross and Blue Shield Association. Blue Cross and Blue Shield of North Carolina is an independent licensee of the Blue Cross and Blue Shield Association. U9201, 6/13

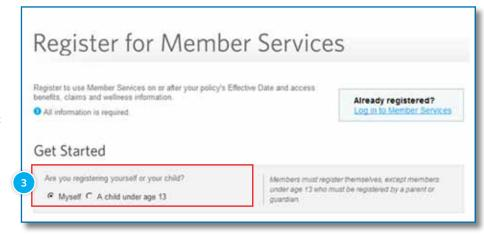
Page 2 of 5



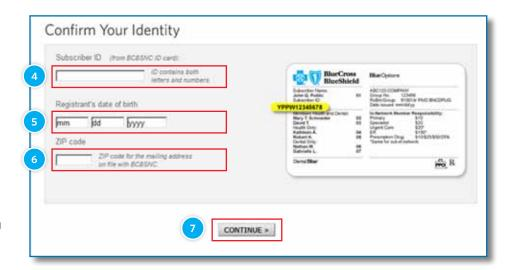
3

Select the correct box based on who is registering.

Note: participants must register themselves unless they are under 13 years old, in that case they must be registered by one their parents or their legal guardian.



- To confirm your identity, enter your Subscriber ID found on your BCBSNC Member ID card. Your Subscriber ID contains both letters and numbers.
- Enter the date of birth of the person who is being registered. Enter the date using 2 digits for the month, 2 digits for the day and 4 digits for the year.
- Enter the ZIP code of the mailing address where you receive correspondence from BCBSNC regarding your health insurance.
- Click **"Continue"** to go to the next page.



® Mark of the Blue Cross and Blue Shield Association. Blue Cross and Blue Shield of North Carolina is an independent licensee of the Blue Cross and Blue Shield Association. U9201, 6/13

Page 3 of 5



8

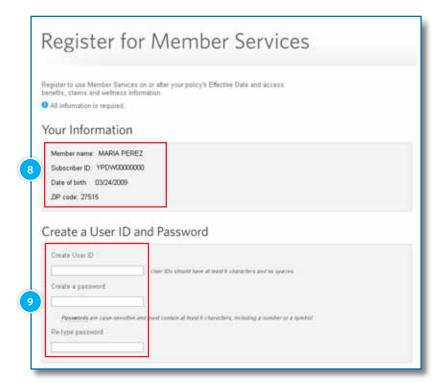
Verify that the information shown is correct and continue to step 9.



You need to create a User ID and Password. Keep this information in a safe place.

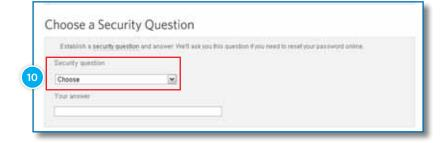
We also suggest that you use a username and password you can remember easily.

- + The User ID must be at least 6 characters with no spaces and can be a combination of numbers and letters.
- + The password must be at least 6 characters with no spaces and must include a number or symbol.
- + You need to enter your password a second time to confirm it.





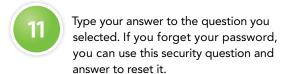
Select a security question or choose to create your own.

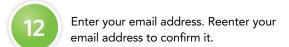


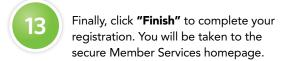
® Mark of the Blue Cross and Blue Shield Association. Blue Cross and Blue Shield of North Carolina is an independent licensee of the Blue Cross and Blue Shield Association. U9201, 6/13

Page 4 of 5

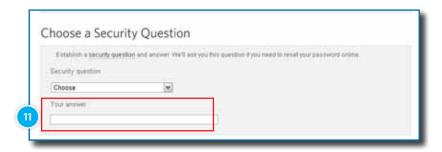


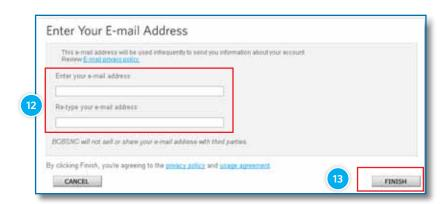












® Mark of the Blue Cross and Blue Shield Association. Blue Cross and Blue Shield of North Carolina is an independent licensee of the Blue Cross and Blue Shield Association. U9201, 6/13



If you need assistance to register for Member Services, please contact customer service at the number listed on the back of your BCBSNC ID card. Select option 2 for assistance in Spanish.

Page **5** of 5

