

<u>Subjects</u>

Adhesives/Glues Antique Tools Bandsaws **Conversion Charts** Education Finishes Free Catalogs Hand/Power Tools Kiln Drying Machinery Magazines **Museums/Galleries Planers Plans Index Pneumatic Tools** Safety/Supplies Sawmills Software **Supplies** Tablesaws **Tips/Techniques Tole Painting TV Shows Unfinished Items** Web Articles Web Rings Wooden Kits Wood/Components Woodworkers' Sites Hardware

Subject Library

All articles on this topic

Free Woodworking Plans

Whenever possible I locate free plans on the internet, and occasionally I draw some up that hopefully will be beneficial to you. On the following four pages you will find a list of both types of free plans.

We all would like to see more free plans available to us at a click of the mouse. There are many unique <u>plans available on the internet</u>.

There are links to thousands of plans on this Woodworking site. More plans will be added on a regular basis. If you can't locate a plan at this time, please take advantage of this Woodworking.About.com's <u>Forum</u>. Someone may see your posted question, and know exactly where you can find what your looking for, or perhaps you can help out another fellow woodworker, by answering a question they may have.

Free Plans From the Internet A-C

Aldo Leopold Bench

Wild Ones has a free bench plan that is made from 2" x 6", 2" x 8", and 2" x 10" material.

Aquarium Table new

An article that describes how to make a table that can support a 3' long fish tank. The table also includes a shelf underneath. Material list measurements are in millimeters.

Artist's Easel

Benjamin Grosser shows how to build a heavy duty easel with free drawings and instructions.

Baby Changing Table

Amateur Woodworker has instructions, and a

Related Sites

from About Architecture Basketry Decorative Arts Folk Art Forestry Home Repair Interior Decorating Landscaping Miniatures Model Railroading

Also Recommended Apply to <u>become</u> <u>a partner</u> for this site.

Magazine Offer





HotJobs Onward! Upward!

win millions!! Just three easy steps can make you a millionaire!

Prize Crazy.com win a Mercedes or \$50,000

Grolier Books 4 FREE gifts-all new from Scooby-Doo!

Go!

Stay up-to-date! Subscribe to our newsletter.

Enter Email

Want a free web site? It's easy with new About SiteBuilder! <u>Get your site now</u> Want to add search to your

site? Link to Sprinks - and earn money! Become an Affiliate

Got a question? Ask an Expert material list for building a Baby Changing Table, that can also be used as a chest of drawers.

Ball and Bat Rack

HouseNet has a full-sized building diagram and instructions for a Ball and Bat Rack that is designed for two bats and three balls.

Barrister Bookcases

Popular Woodworking magazine offers a free download construction drawing in PDF format of Barrister Bookcases.

Baseball Cap Rack

Minwax® has this page that has free assembly diagrams, procedure information, tips, plus a tools, and materials list in order to make a Baseball Cap Rack.

Bathroom Vanity

Popular Mechanics has a free project plan, materials list, plus instructions for a bathroom vanity that starts on this page.

Bedroom Organizer

Minwax® has this page that has free assembly diagrams, procedure information, tips, plus a tools, and materials list in order to make a Bedroom Organizer.

Bedside Table

Minwax® has this page that has free assembly diagrams, procedure information, tips, plus a tools, and materials list in order to make a Bedside Table.

Bench

California Redwood Association has free plans and step-by-step instructions for building a Mendocino Bench.

Birdhouse 1 new

L & R Designs offers a free PDF download plan to build a traditional 9 1/2" high x 8 1/2" wide x 10" deep birdhouse. All built from 1" x 6" material.

Birdhouse 2

Johnathon Press Home and Workshop Online has a free plan and instructions for a family project for a birdhouse that kids could make.

The Bird Ornament Patterns

WoodCraft Projects has free full scale patterns of various bird ornaments for a weekend wood/craft hobbyist. Painting instructions are included.

Blanket Chest 1

August Home Publishing Co. has free plans and descriptions to build a Country Classic Blanket



• <u>gambling</u> @ home

Chest.

Blanket Chest 2

Popular Mechanics has a free project plan, materials list, plus instructions for a blanket chest that starts on this page.

Bluebird House Plans

Here's an article that describes how to build a bluebird house, complete with step by step instructions.

Booklet With Weekend Projects

Minwax® will send you a free Easy Weekend Projects booklet just by simply filling out a request form.

Book/Magazine Stand

Popular Woodworking Magazine offers free instructions, a material list, and a downloadable construction drawing for building a tall book/magazine stand.

Bread Box

Amateur Woodworker offers a free plan and instructions for building a Bread Box. Tools required are a drill, sander, jigsaw, and router.

Build An Office Desk

Popular Mechanics has a free project plan, materials list, plus instructions for a office desk that starts on this page.

Building An Inexpensive Wine Rack

From About.com Your About Wine Guide Lisa Shea has very nice colored photos and free instructions for building a wine rack with plywood and PVC pipe.

Bungalow Mailbox

Popular Woodworking magazine offers a free download construction drawing in PDF format of a Bungalow Mailbox.

Byrdcliffe Cabinet

Popular Woodworking magazine offers a free download construction drawing in PDF format of a Byrdcliffe Cabinet.

A Cabinetmaker's Toolchest

Ralph Brendler offers his free basic plans and a description of a toolchest.

CD Carousel new

Freeplans.com[™] offers a free detailed plan and instructions for building a CD Carousel that looks like it could hold somewhere around 96 CDs.

CD Holder

Minwax® has this page that has free assembly diagrams, procedure information, tips, plus a tools, and materials list in order to make a CD Holder.

Chattahoochee Chair

Wolmanized® offers this page with material list, and detailed plan.

Classic Winter Sled

Drawings, instructions, material and hardware lists are included on this page to build a Classic Winter Sled that is just under four feet long, and it can be built with common tools.

Coffee Table

Popular Mechanics offers free instructions and photos for building a knock down Coffee Table that looks similar to a trestle table.

Computer Desk

Instructions and a cutting diagram for making a Computer Desk or Study Carrel from a single sheet of plywood.

Computer Desk, and More

Black & Decker has free project instructions, and detailed plans on how-to build an Adirondack Chair, Computer Desk, Indoor Firewood Rack, and an Outdoor Wood Organizer.

Corner Cabinet

Jeff Greef Woodworking supplies detailed instructions and photos for building a small wall mounted Corner Cabinet.

Corner Cupboard

Popular Mechanics offers detailed two part plans, with details on how-to do the case construction, doors, and trim, plus a materials list.

Continue

Free Plans From The Internet D-P

Continue on to a list of more free plans from the internet.

Free Plans From The Internet Q-Z

Continue on to a list of more free plans from the internet.


Free Plans From Your Woodworking Guide

Continue on to another list of links to free plans, drawn up by your Woodworking Guide.

Visit the <u>Woodworking Forums</u> to browse as a

guest, or register for free and post.

Bookmark Woodworking.About.com Thank You



Subscribe to The Woodworking Newsletter

Name	Email	
		subscribe

Just One Click! Please take a moment and click here. It will help to keep Woodworking.About.com noticed. Thank you!

Previous Features

Email this page!

Sponsored Links

Find Books About Woodworking at Half.com

Free \$5 on your first purchase and Get up to 50-90% off everyday! Buy and Sell previously owned Books, CDs, DVDs, Movies and Video Games.

http://www.half.com/ (Listing fee: \$0.28)

Eagle Creek Custom Etched

Laser engraved and sand carved personalized gifts and awards for animal lovers. Let us transfer your ranch brand, logo, or photo of your special animal onto a lasting "treasure".

http://www.custom-etched.com/ (Listing fee: \$0.18)

NBAF: Magazine Subscriptions

Best price or we pay you! hundreds of popular magazine subscriptions on every topic and interest.

http://nbaf.com/ (Listing fee: \$0.09)

NorthernTool

Visit NorthernTool and find power tools, air tools, hand tools, hydraulics, lawn and garden, hunting and handyman products.

http://www.northerntool-1.com/ (Listing fee: \$0.08)

StreetFairAmerica.com Buy and sell crafts. Free! StreetFa marketplace for crafts, handmade Sellers register online. Free setup fees. Buyers can browse over 600 items. http://www.streetfairamerica.com/	products. and no monthly handmade
	uy a Link Now!



About Us | User Agreement | Privacy & Kids' Privacy Policy | Help

Copyright © 2001 About.com, Inc. About and About.com are registered trademarks of About.com, Inc. The About logo is a trademark of About.com, Inc. All rights reserved.

About.com : http://www.blackanddecker.com/outdoorsandpowertools/powertools/index.html





A Classic Winter Sled

RATE THIS MATERIAL

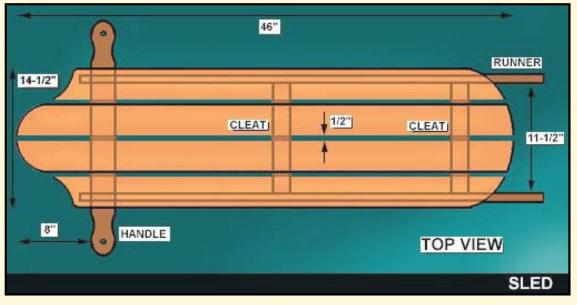
It hasn't escaped our attention, here in the woodshop, that it is winter in the heartland as I write this. It isn't surprising that a visitor to the Woodshop Notebook would ask about plans for a sled.

Here's one to make with common workshop tools. Use oak. A salvaged wooden pallet could supply most of the material. The slats are 1/2" thick boards; everything else is 3/4". Use galvanized wood screws in this sled. Dampness, and the tannin in the wood will destroy uncoated steel screws.

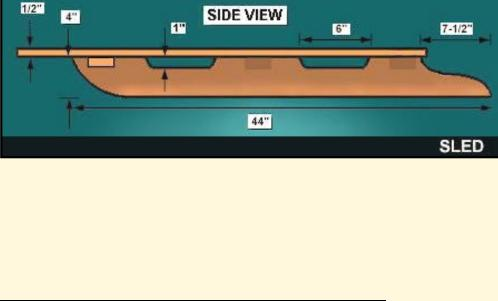
Begin by making the runners, cleats and handle. Notch the runners for the handle and mark the locations of the cleats. Screw through the sides of the

by the runners, cleats and handle. Place two screws at each intersection of slat and cleat. Round off the handle and any sharp edges or corners. Finally, coat with a marine grade finish, wax the runners and wait for snow.

Materials List			
QUAN	PART	DIMENSIONS	
2	cleats	3/4"x1-3/4"x11-1/2"	
2	runners	3/4"x4"x44"	
1	handle	3/4"x2-1/2"x25"	
2	inside slats	1/2"x3-1/4"x46"	
2	outside slats	1/2"x3-1/4"x43"	



runners and into the cleats and down through the handle. Finish your sled by attaching the slats to the frame made





QUAN	PART	SIZE
8	galv. roundhead wood screw	#8 x 1-1/2"
4	galv. flathead wood screw	#8 x 1-1/2"
24	galv. flathead wood screw	#8 x 1"

Addendum

A reader sent along this suggestion:

Attach a 5'length of 1/2" galv. electrical conduit under each runner (have an electrician bend the front curve with his pipe bending tool - fold the back end up and over - attach with screws through the pipe and into the wooden runner form) and this thing will fly - especially in the Southern US where there is a high level of ice in the snowstorms.



Rate the Winter Sled Project		
I found the sled plan to be:		
Useful and interesting to me. I might make this project.		
I am viewing this page with the browser below:		
No Choice Selected		
If you'd like to leave a comment about this project, you may write a message in the <u>guestbook</u> .		
Submit this Rating		
Back to the top of this document		