This is an "Inspection Copy". Whilst some worksheets have been removed this does not alter the format and overall content of the published version of the workbook.

Chapter 1

Gross Pay Calculations

1. Anne Ryan	Overtime		
Dov		x 1.5	200
Day	x 1.25	X 1.5	x 2.0
			16
) \
Total overtime hours:			
Ordinary hours:	•		
Total hours worked:	114	<u>)</u>	
Gross pay calculation:			
2. Colin Rooney	Overtime		
Day	x 1.25	x 1.5	x 2.0
143			
Total overtime hours:			
Ordinary hours:			
Total hours worked:			
Gross pay calculation:			

3. Jenny O' Hallorar	3.	Jenny	O '	Hal	lorar
----------------------	----	-------	------------	-----	-------

	Overtime		
Day	x 1.25	x 1.5	x 2.0
Total overtime hours:			
Ordinary hours:			1
Total hours worked:			16
Gross pay calculation:			<u>) </u>
4. Eileen Mc Neela			
Ordinary hours:			
Commission:		\	
Gross pay calculation:	X		
5. Tom Jones	Overtime		
Day	x 1.25	x 1.5	x 2.0
071			
1111			
			ı
Total overtime hours:			
Ordinary hours:			
Total hours worked:			
Bonus:			
Gross pay calculation:			

Chapter 2

Calculations Using Tax Bands and Credits

CALCULATIONS USING TAX BANDS

Sample

Anthony and Maria earn €40,000 and €37,000, respectively.

Taxed as individuals:

Anthony	€	Maria	€
€33,800 at 20%	6,760	€33,800 at 20%	6,760
€ 6,200 at 40%	2,480	€ 3,200 at 40%	1,280
Gross tax	9,240	Gross tax	8,040
TOTAL TAX €17,280			

Taxed as a married couple:

	€
€67,600 at 20%	13,520
€ 9,400 at 40%	3,760
TOTAL TAX	17,280

1. Taxed as individuals:

Tom	€	Helen	€
•			

Taxed as a married couple:

0.0.
€

_	_					
2.	laxe	d as	ınd	ıvıd	uals:	

Tom	€	Helen	€

Taxed as a married couple:

€

3. Taxed as individuals:

Tom	€ Helen	€

Taxed as a married couple:

iaxeu as a marrie	a couple.
	€

CALCULATIONS OF TAX CREDITS

1. Marion King

Credit	€
Personal	
Personal with dependent child(ren)	
Personal without dependent child(ren)	
Widowed parent	
PAYE	
Incapacitated child	
Dependent relative	
Annual total	
Monthly total	
Weekly total	

2. Rita Carroll

Credit	€
Personal	
Personal with dependent child(ren)	
Personal without dependent child(ren)	
Widowed parent	
PAYE	
Incapacitated child	
Dependent relative	
Annual total	
Monthly total	
Weekly total	

CALCULATIONS OF TAX CREDITS

3. Michael Healy

Credit	€
Personal	
Personal with dependent child(ren)	
Personal without dependent child(ren)	
Widowed parent	
PAYE	
Incapacitated child	
Dependent relative	
Annual total	
Monthly total	
Weekly total	

4. Kevin and Betty Clancy

Credit	€
Personal	
Personal with dependent child(ren)	
Personal without dependent child(ren)	
Widowed parent	
PAYE	
Incapacitated child	
Dependent relative	
Annual total	
Monthly total	
Weekly total	

CALCULATIONS OF TAX CREDITS

5. Derek and Teresa Timmons

Credit	€
Personal	
Personal with dependent child(ren)	
Personal without dependent child(ren)	
Widowed parent	
PAYE	
Incapacitated child	
Dependent relative	
Annual total	
Monthly total	
Weekly total	

6. Robert and Mary Kiely

Credit	€
Personal	
Personal with dependent child(ren)	
Personal without dependent child(ren)	
Widowed parent	
PAYE	
Incapacitated child	
Dependent relative	
Annual total	
Monthly total	
Weekly total	

Chapter 3

Cumulative Tax System Calculations

CALCULATING PRSI CONTRIBUTIONS

Sample

Deirdre earns €550.00 per week and pays Subclass A1 PRSI.

Employee's Share	€	€
€550.00 x 4.00%	22.00	\ \ \ \ \ \ \ \ \ \ \ \ \ \ \ \ \ \ \
Total Employee Share		22.00
Employer's Share		
€550.00 x 10.75%		59.13
Total PRSI Contribution		81.13

1. Gerard Silke

PRSI Subclass:

Employee's Share	€	€
Total Employee Share		
Employer's Share		
Total PRSI Contribution		

2. Angela Moran

PRSI Subclass:

€	€
	€

3. Robert FitzGerald

PRSI Subclass:

Employee's Share	€
Total Employee Share	
Employer's Share	
Total PRSI Contribution	

4. Katie Cunningham

PRSI Subclass:

Employee's Share	€	€
Total Employee Share		
Employer's Share		
Total PRSI Contribution		

TAX DEDUCTION CARDS – FIRST SET

TAX DEDUCTION CARD (extract) 1. James Reilly

Wk	Standard	Overtime	Gross	Gross Less	Cumulative	Cum. Cut-Off	Cumulative	Cumulative	Cumulative	Cumulative	Cumulative	Tax
No.	Pay	Bonus etc	Pay	Pension	Pay to Date		Standard Tax		Gross Tax	Tax Credit	Tax Due	Refund
1												
2												
3												
4					_							
5												

Wk	Cumulative Gross Pay for USC	Cumulative USC	USC W	eekly Deduction Tax	PRSI	Total Deductions	Net Pay	ER PRSI	Total PRSI
1									
2									
3			2						
4									
5									

2. Laela O' Kelly

Wk No.	Standard Pay	Overtime Bonus etc	Gross Pay	Gross Less Pension	Cumulative Pay to Date	Cum. Cut-Off Point	Cumulative Cumulative Higher Tax Gross Tax	Cumulative Tax Credit	Cumulative Tax Due	Tax Refund
1								•		
2										
3										
4										
5										

Wk	Cumulative Gross Pay for USC	Cumulative USC	Wee USC	ekly Deduction Tax	ns PRSI	Total Deductions	Net Pay	ER PRSI	Total PRSI
1									
2									
3									

3. Sheena Buttimer

Wk	Standard	Overtime	Gross	Gross Less		Cum. Cut-Off				Cumulative	Tax
No.	Pay	Bonus etc	Pay	Pension	Pay to Date	Point	Standard Tax	Higher Tax Gross Tax	Tax Credit	Tax Due	Refund
1											
2											
3											

Wk	Cumulative Gross Pay for USC	Cumulative USC	USC We	eekly Deductio Tax	ons PRSI	Total Deductions	Net Pay	ER PRSI	Total PRSI
1				*					
2									
3									

TAX DEDUCTION CARDS – SECOND SET

TAX DEDUCTION CARD (extract)

1. Ellie Edmond

Wk No.	Standard Pay	Overtime Bonus etc	Gross Pay	Gross Less Pension	Cumulative Pay to Date	Cum. Cut-Off Point	Cumulative Standard Tax	Cumulative Higher Tax	Cumulative Gross Tax	Cumulative Tax Credit	Cumulative Tax Due	Tax Refund
1												
2												
3												
4												
5												

Wk	Cumulative Gross	Cumulative	We	eekly Deduction	ons	Total	Net	ER	Total
	Pay for USC	USC	USC	Tax	PRSI	Deductions	Pay	PRSI	PRSI
1									
2									
3			21						
4									
5									

2. Susie Cunningham

Wk No.	Standard Pay	Overtime Bonus etc	Gross Pay	Gross Less Pension	Cumulative Pay to Date	Cum. Cut-Off Point	Cumulative Cumulative Higher Tax Gross Tax	Cumulative Tax Credit	Cumulative Tax Due	Tax Refund
1										
2										
3										

Wk	Cumulative Gross Pay for USC	Cumulative USC	USC We	eekly Deductio Tax	ons PRSI	Total Deductions	Net Pay	ER PRSI	Total PRSI
1				*					
2									
3									

TAX DEDUCTION CARDS – THIRD SET

TAX DEDUCTION CARD (extract)

1. Ann Rooney

Wk No.	Standard Pay	Overtime Bonus etc	Gross Pay	Gross Less Pension	Cumulative Pay to Date	Cum. Cut-Off Point	Cumulative Standard Tax	Cumulative Higher Tax	Cumulative Gross Tax	Cumulative Tax Credit	Cumulative Tax Due	Tax Refund
1									7			
2												
3												
4												
5												
6					X							

Wk	Cumulative Gross Pay for USC	Cumulative	We	ekly Deduction	ons .	Total	Net	ER	Total
	Pay for USC	USC	USC	Tax	PRSI	Deductions	Pay	PRSI	PRSI
1									
2									
3									
4									
5									
6		•							

2. Sean Mooney

Wk No.	Standard	Overtime	Gross	Gross Less Pension		Cum. Cut-Off Point		Cumulative Cumulative		Cumulative	Tax Refund
NO.	Pay	Bonus etc	Pay	Pension	Pay to Date	Point	Stanuaru iax	Higher Tax Gross Tax	Tax Credit	Tax Due	neiulia
1											
2											
3											
4											
5											
6											

Wk	Cumulative Gross Pay for USC	Cumulative USC	USC	Weekly Deduction	ons PRSI	Total Deductions	Net Pay	ER PRSI	Total PRSI
1									
2									
3									
4		• •							

3. Linda Morris

Wk No.	Standard Pay	Overtime Bonus etc	Gross Pay	Gross Less Pension	Cumulative Pay to Date	Cum. Cut-Off Point	Cumulative Standard Tax	Cumulative Cumulative Higher Tax Gross Tax	Cumulative Tax Credit	Cumulative Tax Due	Tax Refund
1											
2											
3											
4											
5											
6											

Wk	Cumulative Gross Pay for USC	Cumulative		eekly Deduction		Total	Net	ER	Total
	1 4, 101 000	USC	USC	Tax	PRSI	Deductions	Pay	PRSI	PRSI
1									
2									
3									
4									
5									
6									

TAX DEDUCTION CARDS – FOURTH SET

TAX DEDUCTION CARD (extract)

1. Michael Higgins

	Wildflact III	990										
Mth	Standard	Overtime	Gross	Gross Less	Cumulative	Cum. Cut-Off					Cumulative	Tax
No.	Pay	Bonus etc	Pay	Pension	Pay to Date	Point	Standard Tax	Higher Tax	Gross Tax	Tax Credit	Tax Due	Refund
)		
1												
2												
3												
4												
5												
U												

Mth		Cumulative	Monthly Deduction	ons	Total	Net	ER	Total
	Pay for USC	USC	USC Tax	PRSI	Deductions	Pay	PRSI	PRSI
1								
2								
3			27					

TAX DEDUCTION CARD (extract) 2. Anne Shaw

Mth No.	Standard Pay	Overtime Bonus etc	Gross Pay	Gross Less Pension	Cumulative Pay to Date	Cum. Cut-Off Point	Cumulative Cumulative Higher Tax Gross Tax	Cumulative Tax Due	Tax Refund
1									
2							OK.		
3									
4									
5									

Mth		Cumulative	<u>Mo</u>	nthly Deduction	ons ons	Total	Net	ER	Total
	Pay for USC	USC	USC	Tax	PRSI	Deductions	Pay	PRSI	PRSI
1									
2									
3		11	(),						

TAX DEDUCTION CARDS – FIFTH SET

TAX DEDUCTION CARD (extract) 1. John Redmond

Mth	Standard	Overtime	Gross	Gross Less	Cumulative	Cum. Cut-Off	Cumulativa	Cumulative	Cumulative	Cumulative	Cumulative	Tax
No.	Pay	Bonus etc	Pay	Pension	Pay to Date		Standard Tax	Higher Tax		Tax Credit	Tax Due	Refund
	. 4,	201140 010	. 4,	1 01101011	. 4, 10 2410	. •		· · · · · ·	Gill Vo Iviii	Tour Grount	Tun Duo	11010111
1									X			
2												
3												
4												
5												
6					X							
7						V						
8												
9												
10			_	(9							
11			11									
12												

John Redmond

	Cumulative Gross	Cumulative	Mc	onthly Deduction	ns	Total	Net	ER	Total
	Pay for USC	USC	USC	Tax	PRSI	Deductions	Pay	PRSI	PRSI
1						.6			
2							7/		
3									
4)			
5									
6									
7				X					
8									
9									
10		(
11			2/						
12									

2. Helen O' Neill

۷.	HEIGH O N											
Mth	Standard	Overtime	Gross	Gross Less	Cumulative	Cum. Cut-Off			Cumulative	Cumulative	Cumulative	Tax
No.	Pay	Bonus etc	Pay	Pension	Pay to Date	Point	Standard Tax	Higher Tax	Gross Tax	Tax Credit	Tax Due	Refund
1												
2												
3												
4												
5												
6												
7					X							
8												
9												
10				~								

2. Helen O' Neill

Mth	Cumulative Gross	Cumulative	Mo	nthly Deduction	ons	Total	Net	ER	Total
	Pay for USC	USC	USC	Tax	PRSI	Deductions	Pay	PRSI	PRSI
1									
2						- (Α,		
3									
4									
5									
6									
7									
8									
9									
10			CY						

TAX DEDUCTION CARDS – SIXTH SET

TAX DEDUCTION CARD (extract)

1. Anne Kelly

	Aille Kelly											
Wk	Standard	Overtime	Gross	Gross Less	Cumulative	Cum. Cut-Off	Cumulative	Cumulative	Cumulative	Cumulative	Cumulative	Tax
No.	Pay	Bonus etc	Pay	Pension	Pay to Date	Point	Standard Tax	Higher Tax	Gross Tax	Tax Credit	Tax Due	Refund
9												
10												
11												
12												
13												

Wk	Cumulative Gross Pay for USC	Cumulative USC	Weekly S USC	Statutory Dec Tax	luctions PRSI	Voluntary Deduction	Total Deductions	Net Pay	ER PRSI	Total PRSI
9										
10										
11										
12										
13										

2. Mary Lane

Wk	Standard	Overtime	Gross	Gross Less		Cum. Cut-Off				Cumulative	Tax
No.	Pay	Bonus etc	Pay	Pension	Pay to Date	Point	Standard Tax	Higher Tax Gross Tax	Tax Credit	Tax Due	Refund
9											
10											
11											
12											
13											

Wk	Cumulative Gross Pay for USC	Cumulative USC	Weekly S USC	Statutory De Tax	ductions PRSI	Voluntary Deduction	Total Deductions	Net Pay	ER PRSI	Total PRSI
9			300					- ,	_	_
10			•							
11										
12		14								
13										

3. John Ryan

Wk No.	Standard Pay	Overtime Bonus etc	Gross Pay	Gross Less Pension	Cumulative Pay to Date	Cum. Cut-Off Point		Cumulative Cumulative Higher Tax Gross Tax	Cumulative Tax Credit	Cumulative Tax Due	Tax Refund			
9														
10														
11														
12														
13														

Wk	Cumulative Gross Pay for USC	Cumulative		Statutory De		Voluntary	Total	Net	ER	Total
	Pay for USC	USC	USC	Tax	PRSI	Deduction	Deductions	Pay	PRSI	PRSI
9										
10										
11										
12										
13										

Chapter 4

Emergency and Temporary Tax Calculations

EMERGENCY TAX DEDUCTION CARD (Extract)

1. Sharon Mc Cabe

Wk No.	Gross Pay	Gross Less Pension	Cut-Off Point	Standard Tax	Higher Tax	Gross Tax	Tax Credit	Tax Deduct	USC	Ee PRSI	Total Deductions	Net Pay	Total PRSI
1													
2							5						
3													
4							O						
5						-							
6					0	5							
7					X								
8													
9													
10				///									
11													
12													

EMERGENCY TAX DEDUCTION CARD (Extract)

2. Sam Mc Guinness

Wk No.	Gross Pay	Gross Less Pension	Cut-Off Point	Standard Tax	Higher Tax	Gross Tax	Tax Credit	Tax Deduct	USC	Ee PRSI	Total Deductions	Net Pay	Total PRSI
1													
2													
3													
4													
5													
6							U.						
7													
8													
9													
10				N									
11					X								
12													

EMERGENCY TAX DEDUCTION CARD (Extract)

3. Frank Mc Morrow

	FIAIIN IVIC								,				
Wk	Gross	Gross Less	Cut-Off	Standard	Higher	Gross	Tax	Tax	USC	Ee	Total	Net	Total
No.	Pay	Pension	Point	Tax	Tax	Tax	Credit	Deduct		PRSI	Deductions	Pay	PRSI
	•											•	
14													
15									11				
16													
17													
17													
18							4 7						
10													
19													
19													
20													
20													
0.4													
21													
22													
22													
00													
23													
0.4													
24													
0.5													
25													

CUMULATIVE TAX DEDUCTION CARD (extract)Frank Mc Morrow

Wk No.	Standard Pay	Overtime Bonus etc	Gross Pay	Gross Less Pension	Cumulative Pay to Date	Cum. Cut-Off Point		Cumulative Higher Tax Gross Tax	Cumulative Tax Credit	Cumulative Tax Due	Tax Refund
140.	ı ay	Donus Ctc	ı ay	i chision	1 dy to Date	1 Ollit	Otaliaala lax	Tilgifer tax Cross tax	iax orcait	IUX DUC	Herana
21											
22											
23											
24											

Wk	Cumulative Gross Pay for USC	Cumulative USC	USC Wee	ekly Deduction Tax	n <u>s</u> Prsi	Total Deductions	Net Pay	ER PRSI	Total PRSI
21									
22									
23									
24									

EMERGENCY TAX DEDUCTION CARD (Extract)

4. Paul Heffernan

	Paul Her		0.10"	01 1 1		0	_		1100	-	- · · ·	A1 ·	-
Wk	Gross	Gross Less	Cut-Off	Standard	Higher	Gross	Tax	Tax	USC	Ee	Total	Net	Total
No.	Pay	Pension	Point	Tax	Tax	Tax	Credit	Deduct		PRSI	Deductions	Pay	PRSI
1													
2									1/				
3													
4													
5													
6													
7							O '						
8													
9						5							
10					V								
11													
12					7								
13			1,										
14													
15				•									

CUMULATIVE TAX DEDUCTION CARD (extract) Paul Heffernan

Wk	Standard	Overtime	Gross	Gross Less		Cum. Cut-Off		Cumulative				Tax
No.	Pay	Bonus etc	Pay	Pension	Pay to Date	Point	Standard Tax	Higher Tax	Gross lax	Tax Credit	Tax Due	Refund
13									7 1			
14												
15									Ť			
16												

Wk	Cumulative Gross Pay for USC	Cumulative USC	Wee	ekly Deduction Tax	n <u>s</u> PRSI	Total Deductions	Net Pay	ER PRSI	Total PRSI
13									
14				5					
15									
16									

TEMPORARY TAX DEDUCTION CARD (Extract)

1. Deirdre Mc Kenzie

Wk	Gross	Gross Less	Cut-Off	Standard	Higher	Gross	Tax	Tax	USC	Ee	Total	Net	Total
No.	Pay	Pension	Point	Tax	Tax	Tax	Credit	Deduct		PRSI	Deductions	Pay	PRSI
1									1				
2									11				
3													
4													
5													
6													
7							O						
8													
9						5							
10													
11													
12													
13			1,										
14													
15				_									

CUMULATIVE TAX DEDUCTION CARD (extract) Deirdre Mc Kenzie

Wk No.	Standard Pay	Overtime Bonus etc	Gross Pay	Gross Less Pension	Cumulative Pay to Date	Cum. Cut-Off Point	Cumulative Standard Tax	Cumulative Higher Tax <	Cumulative Gross Tax	Cumulative Tax Credit	Cumulative Tax Due	Tax Refund
7												
8									7 7	•		
9												
10												
11												
12												
13												

Wk	Cumulative Gross Pay for USC	Cumulative USC	USC We	eekly Deduction Tax	PRSI	Total Deductions	Net Pay	ER PRSI	Total PRSI
7									
8									
9									
10									
11									
12									
13									

TEMPORARY TAX DEDUCTION CARD (Extract)

2. Kevin Nolan

	IXC VIII IAC												
Wk No.	Gross Pay	Gross Less Pension	Cut-Off Point	Standard Tax	Higher Tax	Gross Tax	Tax Credit	Tax Deduct	USC	Ee PRSI	Total Deductions	Net Pay	Total PRSI
13													
14								- (1/				
15													
16							`						
17							5						
18						• (
19							O						
20													
21						5							

CUMULATIVE TAX DEDUCTION CARD (extract) Kevin Nolan

Wk No.	Standard Pay	Overtime Bonus etc	Gross Pay	Gross Less Pension	Cumulative Pay to Date	Cum. Cut-Off Point	Cumulative Standard Tax	Cumulative Higher Tax		Cumulative Tax Credit	Cumulative Tax Due	Tax Refund
16												
17									5			
18								V				
19												

Wk	Cumulative Gross Pay for USC	Cumulative USC	We USC	ekly Deductio Tax	ons PRSI	Total Deductions	Net Pay	ER PRSI	Total PRSI
16				X					
17					5				
18									
19				V					

Chapter 5

Completing Tax Forms


P45 CERTIFICATE NO.	INCOME IAX - FAT A	as you earn - cessation of Employee Leavi		PART 1
Surname of Employee	Turribular 5 6	Employee Address	5	iges.
irst Name		DDS Number		Date of Birth
ist Name		PP5 Number		D D M M V V
ayroll/Works No.	Employer Registered Numbe	er Date of Cessar	tion Date of	of Commencement (if after 1 Januar
				DDMMYY
tark box 🗵 if employee is deceased	and state the name and addres	s of the personal representative of	the deceased employee, if	
lame			Mark box 🗵 if employ was on Week 1/Month	
ddress			basis at Date of Cessation	emergency basis at Date of Cessation
lark box 🗵 if employee was paid week	kty or monthly Weekty	Monthly	Week/Month Number	
Weekly/Monthly Tax Credit		Weekly/Monthly Cut-Off Poin	O A I	MDIE
			SA	MPIF
	om 1 January to Date of Cessation	Total Tax Deducted		***
Total Pay	- 00	IOLE IAX DEGUCES	- (incl	cent)
	January enter Pay and Tax deduc		riod of employment only	
Pay (this employment)		Tax Deducted or Tax Refund	ed	Mark box ⊠ if the tax figure at
(c) Amount of Trumble 1 1980 DIV	- 00 M PAYMENT on termination include	ded in airms on Sausa about 1	- I manifestate	(b) is a refund
(c) Amount or laxable LUMP Sur	O0	ded in either pay figure above - in	applicable	
(d) Total amount of taxable illness	s Benefit included in pay figure ab	ove - if applicable		
	- 00			
Weekly/Monthly USC Cut-Off Po	oint 1 Wes	ekly/Monthly USC Cut-Off Point 2	2 1	Weekly/Monthly USC Cut-Off Point :
(a) Total Cross Day for USC nu	rposes & USC deducted from 1	January to Date of Cessation		
	poses	a USC Deducted		
Total Gross Pay for USC purp	- 00			
Total Gross Pay for USC purp	- 00 January enter Gross Pay for USC	,	r USC refunded) for this pe	eriod of employment only
Total Gross Pay for USC purp	January enter Gross Pay for USC (this employment) USC	purposes and USC deducted (o C Deducted or USC Refunded		
Total Gross Pay for USC purp (f) If employment started since 1	January enter Gross Pay for USC	purposes and USC deducted (of Deducted or USC Refunded ,	N.	eriod of employment only tank box (至) if the USC gure at (f) is a refund
Total Gross Pay for USC purp (f) If employment started since 1. Gross Pay for USC purposes PRSI - This Employment	January enter Gross Pay for USC s (this employment) USC - 00	, c purposes and USC deducted (oc Deducted or USC Refunded ,	N.	lark box 🗵 if the USC
Total Gross Pay for USC purp (f) If employment started since 1 Gross Pay for USC purposes PRSI - This Employment Total PRSI	January enter Gross Pay for USC s (this employment) USC - 00	C Deducted or USC Refunded	N fi	lark box 🗵 if the USC gure at (f) is a refund
(f) If employment started since 1. Gross Pay for USC purposes PRSI - This Employment Total PRSI	January enter Gross Pay for USC (this employment) USC - 00 t Only Employee	C Deducted or USC Refunded , , es Share	N fi	lark box ⊠ if the USC gure at (f) is a refund Total number of weeks at Class A
(f) If employment started since 1. Gross Pay for USC purposes PRSI - This Employment Total PRSI	January enter Gross Pay for USC (this employment) USC - 00	C Deducted or USC Refunded , , es Share	N fi	lark box ⊠ if the USC gure at (f) is a refund Total number of weeks at Class A
Total Gross Pay for USC purp (f) If employment started since 1. Gross Pay for USC purposes PRSI - This Employment Total PRSI PRSI Classes other than Cla	January enter Gross Pay for USC (this employment) USC - 00 t Only Employee ass A or Subclass "A" in this period	C Deducted or USC Refunded , , es Share	N fi	lark box ⊠ if the USC gure at (f) is a refund Total number of weeks at Class A
Total Gross Pay for USC purp (f) If employment started since 1. Gross Pay for USC purposes PRSI - This Employment Total PRSI PRSI Classes other than Cla Total amount of Local Proper	January enter Gross Pay for USC (this employment) USC - 00 t Only Employee	C Deducted or USC Refunded , , es Share	N fi	lark box ⊠ if the USC gure at (f) is a refund Total number of weeks at Class A
Total Gross Pay for USC purp (f) If employment started since 1. Gross Pay for USC purposes PRSI - This Employment Total PRSI PRSI Classes other than Cla	January enter Gross Pay for USC (this employment) USC - 00 t Only Employee ass A or Subclass "A" in this period	C Deducted or USC Refunded , , es Share	N fi	lark box ⊠ if the USC gure at (f) is a refund Total number of weeks at Class A
Total Gross Pay for USC purp (f) If employment started since 1. Gross Pay for USC purposes PRSI - This Employment Total PRSI PRSI Classes other than Cla Total amount of Local Proper	January enter Gross Pay for USC (this employment) USC - 00 t Only Employee ass A or Subclass "A" in this period	C Deducted or USC Refunded , , es Share	N fi	lark box ⊠ if the USC gure at (f) is a refund Total number of weeks at Class A
Total Gross Pay for USC purp (f) If employment started since 1. Gross Pay for USC purposes PRSI - This Employment Total PRSI PRSI Classes other than Cla Total amount of Local Proper	January enter Gross Pay for USC s (this employment) - 00 t Only Employee uss A or Subclass "A" in this period only Tax deducted in this period of e	C Deducted or USC Refunded , , es Share	N fi	lark box ⊠ if the USC gure at (f) is a refund Total number of weeks at Class A
Total Gross Pay for USC purp (f) If employment started since 1. Gross Pay for USC purposes PRSI - This Employment Total PRSI PRSI Classes other than Cla	January enter Gross Pay for USC s (this employment) - 00 t Only Employee uss A or Subclass "A" in this period only Tax deducted in this period of e	C Deducted or USC Refunded , , es Share	N fi	lark box ⊠ if the USC gure at (f) is a refund Total number of weeks at Class A
Total Gross Pay for USC purp (f) If employment started since 1. Gross Pay for USC purposes PRSI - This Employment Total PRSI PRSI Classes other than Cla Total amount of Local Proper Certify that the particulars entered Employer	January enter Gross Pay for USC s (this employment) - 00 t Only Employee uss A or Subclass "A" in this period only Tax deducted in this period of e	C Deducted or USC Refunded S Share I mployment - if applicable Trade name if different	In the second of	lark box ⊠ if the USC gure at (f) is a refund Total number of weeks at Class A
Total Gross Pay for USC purp (f) If employment started since 1. Gross Pay for USC purposes PRSI - This Employment Total PRSI PRSI Classes other than Cla Total amount of Local Proper certify that the particulars entered	January enter Gross Pay for USC s (this employment) - 00 t Only Employee uss A or Subclass "A" in this period only Tax deducted in this period of e	C Deducted or USC Refunded , , Share employment - if applicable	N fi	lark box ⊠ if the USC gure at (f) is a refund Total number of weeks at Class A
Total Gross Pay for USC purp (f) If employment started since 1. Gross Pay for USC purposes PRSI - This Employment Total PRSI PRSI Classes other than Cla Total amount of Local Proper Certify that the particulars entered Employer	January enter Gross Pay for USC s (this employment) - 00 t Only Employee uss A or Subclass "A" in this period only Tax deducted in this period of e	Ps Share I make the share if different the s	In the second of	lark box ⊠ if the USC gure at (f) is a refund Total number of weeks at Class A
Total Gross Pay for USC purp (f) If employment started since 1. Gross Pay for USC purposes PRSI - This Employment Total PRSI PRSI Classes other than Cla Total amount of Local Proper Certify that the particulars entered Employer	January enter Gross Pay for USC s (this employment) - 00 t Only Employee uss A or Subclass "A" in this period only Tax deducted in this period of e	C Deducted or USC Refunded S Share I mployment - if applicable Trade name if different	In the second of	lark box ⊠ if the USC gure at (f) is a refund Total number of weeks at Class A

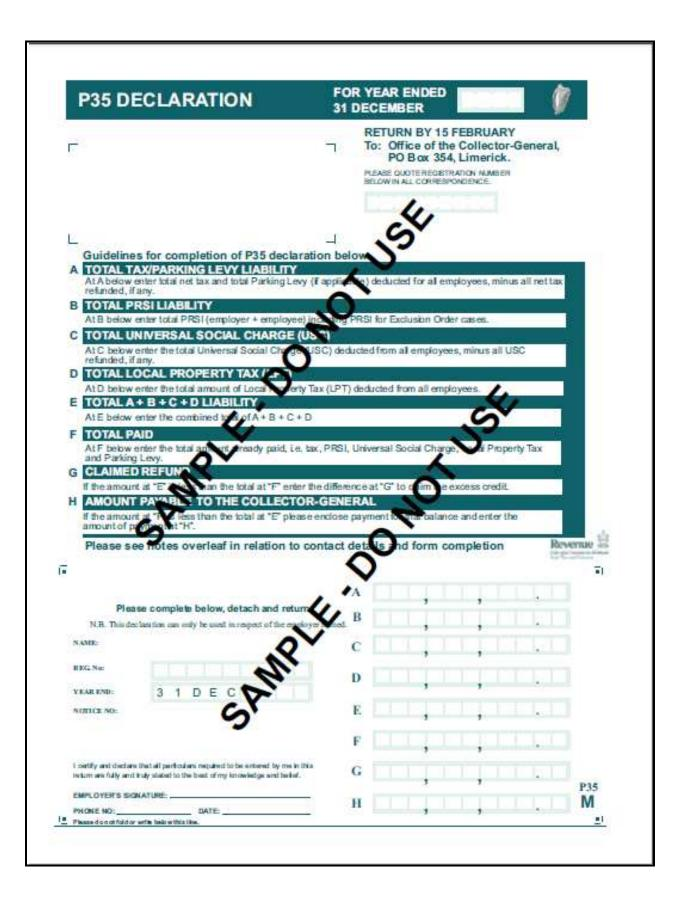
P45 CERTIFICATE NO.		you earn - cessation certific Employee Leaving	CATE	PART 1	
Surname of Employee		Employee Address			
irst Name		PPS Number		Date of Birth	
ayroll/Works No.	Employer Registered Number	Date of Cessation	Date of 0	Commencement (if aft	er 1 Januar
lark box ☑ if employee is deceased larme	and state the name and address of	was on	x 🗵 if employee Week 1/Month 1 Date of		on sis
Nark box 🗵 if employee was paid weekt	y or monthly Weekly	Monthly Week/M	onth Number		
Weekly/Monthly Tax Credit - (a) Total Pay & Tax deducted from Total Pay	1 January to Date of Cessation	Weekly/Monthly Cut-Off Point	(incl. cs	/PL	.E
(b) If employment started since 1 J Pay (this employment)		(or Tax refunded) for this period of empl Tax Deducted or Tax Refunded	oyment only	Mark box 🗵 if the tax figure at (b) is a refund	
(d) Total amount of taxable lilness	00 Benefit included in pay figure above 00 Wealth Wealth	- if applicable //Monthly USC Cut-Off Point 2	Me	ekty/Monthly USC Cu	L/OF Doint
	poses & USC deducted from 1 Jan			, ·	
(f) If employment started since 1 Ji Gross Pay for USC purposes (rposes and USC deducted (or USC refur educted or USC Refunded -	Mar	od of employment only fx box 🗵 if the USC re at (f) is a refund	
PRSI - This Employment	Only Employee's S A or Subclass "A" in this period		er of weeks	Total number of week or Subclass "A" in this	
PRSI Classes other than Clas					
	Tax deducted in this period of employees	Trade name if different	one Number		



P60 Certificate of Pay, Tax, Pay Charge and Local Property	-Related Social Insurance, Universal Social Tax Year Ended 31st Dec.	a			
Name of Employee PPS No.	Payroll/Works No. (if applicable)				
Tax Credit € USC Rate Band 1 € USC Rate Band 2 €	Rate Band € USC Rate Band 3 €				
'1' indicates that temporary basis applied '2' indicates that emergency basis applied at 31Dec.	Enter 'D' if employee was a director.				
Enter 'X' if there were 53 pay days in the year.	Enter 'W' if week 1/month 1 applied				
Date of commencement of employment.					
(A) PAY	€ (D) Pay for Universal Social Charge (USC) purposes	€			
 Total pay (i.e. gross pay less any superannuation contributions allowable for income tax purposes) in above year including pay in respect of previous employment(s), and taxable Illness Benefit, if any. 	 Total pay for USC purposes in above year, including pay for USC purposes in respect of previous employment(s), if any. 				
Pay in respect of previous employment(s), if any,	Pay for USC purposes in respect of previous employment(s), if any, in the above year.				
in above year.	Pay for USC purposes in respect of this period of employment. Use this figure in PAYE Anytime.				
 Pay in respect of this period of employment (i.e. gross pay less any superannuation contributions 	(E) USC Deducted	€			
allowable for income tax purposes), including taxable Illness Benefit, if any. Use this figure in PAYE Anytime.	 Total USC deducted in above year, including USC deducted by previous employer(s), if any. 				
 Total amount of taxable Illness Benefit included in the above pay figure. Use this figure in PAYE Anytime. 	 USC in respect of previous employment(s), if any, in above year. 				
(B) TAX	€ 3. Net USC deducted (D)/refunded (R)				
Total net tax deducted in above year (including	in this employment. Use this figure in PAYE Anytime.				
tax deducted by previous employer(s), if any).	(F) PRSI in this employment	€			
Tax in respect of previous employment(s), if any, in above year.	Gross pay for employee PRSI purposes.				
	Employee's PRSI.				
Net tax deducted (D)/refunded (R) in this employment.	Total (employer + employee) PRSL				
Use this figure in PAYE Anytime.	 Total number of weeks insurable employment. 				
(C) Local Property Tax (LPT)	€ 5. Initial social insurance contribution class.				
LPT deducted in this period of employment,	Subsequent social insurance contribution class.				
if applicable.	Number of weeks at the class entered at 6 above.				
I/We certify that the particulars given above in respect of Pay, Tax	, PRSI, USC and LPT are correct in respect of this employment.				
Employer's Name Employer's Phone Number	Employer's PAYE Regd, No. Date				
TO THE EMPLOYEE: THIS IS	A VALUABLE DOCUMENT				
You should retain this document carefully as evidence of tax, I					
Note: There is a four-year time limit on claiming refunds of to You may also require this document as evidence if you claim s					

P60 Certificate of Pay, Tax, Pay-I Charge and Local Property T				
Name of Employee PPS No.	(if applicable)	Bu		
Tax Credit € USC Rate Band 1 € USC Rate Band 2 €	Rate Band € USC Rate Band 3 €			
1' indicates that temporary basis applied 2' indicates that emergency basis applied 3 at 31Dec.	Enter 'D' if employee was a director.			
Enter 'X' if there were 53 pay days in the year.	Enter 'W' if week 1/month 1 applied			
Date of commencement of employment				
(A) PAY €	(D) Pay for Universal Social Charge (USC) purposes	€		
Total pay (i.e. gross pay less any superannuation contributions allowable for income tax purposes) in above year including pay in respect of previous employment(s), and taxable Illness Benefit, if any.	Total pay for USC purposes in above year, including pay for USC purposes in respect of previous employment(s), if any.			
Pay in respect of previous employment(s), if any,	Pay for USC purposes in respect of previous employment(s), if any, in the above year.			
in above year.	 Pay for USC purposes in respect of this period of employment. Use this figure in PAYE Anytime. 			
 Pay in respect of this period of employment (i.e. gross pay less any superannuation contributions 	(E) USC Deducted	€		
allowable for income tax purposes), including taxable Illness Benefit, if any. Use this figure in PAYE Anytime.	 Total USC deducted in above year, including USC deducted by previous employer(s), if any. 			
 Total amount of taxable Illness Benefit included in the above pay figure. Use this figure in PAYE Anytime. 	 USC in respect of previous employment(s), if any, in above year. 			
(B) TAX	Net USC deducted (D)/refunded (R) in this employment.			
Total net tax deducted in above year (including	Use this figure in PAYE Anytime.			
tax deducted by previous employer(s), if any).	(F) PRSI in this employment	€		
Tax in respect of previous employment(s), if any, in above year.	 Gross pay for employee PRSI purposes. 			
	2. Employee's PRSI.			
Net tax deducted (D)/refunded (R) in this employment.	3. Total (employer + employee) PRSI.			
Use this figure in PAYE Anytime.	4. Total number of weeks insurable employment,			
(C) Local Property Tax (LPT) €	Initial social insurance contribution class.			
LPT deducted in this period of employment,	Subsequent social insurance contribution class.			
if applicable.	Number of weeks at the class entered at 6 above.			
I/We certify that the particulars given above in respect of Pay, Tax, I	PRSI, USC and LPT are correct in respect of this employment.			
Employer's Name Employer's Phone Number	Employer's PAYE Regd. No. Date			
TO THE EMPLOYEE: THIS IS A	VALUABLE DOCUMENT			
You should retain this document carefully as evidence of tax, PR Note: There is a four-year time limit on claiming refunds of tax You may also require this document as evidence if you claim soc	SI, Universal Social Charge and LPT deducted. or Universal Social Charge.			





Chapter 6

Tax Treatment of Married Couples and Civil Partners

1. ROGER AND MICHELLE

JOINT ASSESSMENT

JUINT ASSESSIV				
			€	€
Gross Salary (co	ombin	ed)		
Roger				
€	@	%		
€	@	%		
Michelle				
€	@	%		
€	@	%		
Total Gross Tax		,		
Less Credits				
Personal				
PAYE				
Incapacitated Ch	ild			
Dependent Relat	ive	\mathcal{O}		
Total Credits				
Total Tax Payab	le			

SEPARATE ASSESSMENT

SEPARAI E ASS			€	€
Gross Salary				
Roger				
€	@	%		
€	@	%		
€	@	%		
Total Gross Tax				
Less Credits				1
Personal				
PAYE				
Incapacitated Ch	nild			
Dependent Rela	tive			
Total Credits				
Total Tax Payab	ole			
Michelle		X		
Gross Salary				
€	@	%		
€	@	%		
€	@	%		
Total Gross Tax		7		
Less Credits				
Personal				
PAYE				
Incapacitated Ch	nild			
Dependent Rela	tive			
Total Credits				
Total Tax Payab	ole			
Combined Tax	Total		€	

ASSESSMENT AS A SINGLE INDIVIDUAL

		NGLE IND		€	€
Gross Salary					
Roger					
€	@	%			
€	@	%			
Total Gross Tax					
Less Credits					
Personal					
PAYE					K
Incapacitated Ch	nild				
Dependent Rela	tive				
Total Credits					
Total Tax Payab	le				
Michelle					
Gross Salary					
€	@	%			
€	@	%	<u></u>		
Total Gross Tax		V			
Less Credits	V				
Personal		7			
PAYE	J				
Incapacitated Ch	nild				
Dependent Rela	tive				
Total Credits					
Total Tax Payab	le				
Combined Tax	Total			€	

2. PATRICK AND ANTONIA

JOINT ASSESSMENT

			€	€
Gross Sala	ry (combine	d)		
Patrick				
€	@	%		
€	@	%		
Antonia				WA.
€	@	%		
€	@	%		
Total Gross	Tax			
Less Credits	S			
Personal				
PAYE		X		
Incapacitate	ed Child			
Dependent	Relative			
Total Credit	S	V		
Total Tax P	ayable		€	

SEPARATE ASSESSMENT

	LOOIVIL		€	€
Gross Salary				
Patrick				
€	@	%		
€	@	%		
€	@	%		
Total Gross Tax				
Less Credits				
Personal				
PAYE				
Incapacitated Ch	nild			
Dependent Relat	tive			
Total Credits				
Total Tax Payab	le			
Antonia		X		
Gross Salary				
€	@	%		
€	@	%		
€	@	%		
Total Gross Tax		2		
Less Credits				
Personal				
PAYE				
Incapacitated Ch	nild			
	tive			
Dependent Relat				
Dependent Relate Total Credits				

ASSESSMENT AS A SINGLE INDIVIDUAL

				€	€
Gross Salary					
Patrick					
€	@	%			
€	@	%			
Total Gross Tax					
Less Credits					
Personal					
PAYE					
Incapacitated Ch	nild				
Dependent Rela	tive				
Total Credits					
Total Tax Payab	le				
Antonia		\			
Gross Salary					
€	@	%			
€	@	%			
Total Gross Tax	1				
Less Credits	,				
Personal					
PAYE	\	_			
Incapacitated Ch	nild				
Dependent Rela	tive				
Total Credits					
Total Tax Payab	le				
Combined Tax	Total		1	€	•

EFFECT OF BUDGETARY CHANGES ON TAKE-HOME PAY

1. Michael Byrne

1. Michael Byrne			€	€	€	€
				ear 1	Ye	ar 2
Gross Salary						
Less superannua	tion					
Reckonable earni						
TAX	3-					
€	@	%				
€	@	%				
Total Gross Tax						
TAX						
€	@	%				
€	@	%				
Total Gross Tax						
Less credits						
Personal						
PAYE				A		
Incapacitated chil	d		. (
Dependent relativ	⁄e		• •			
Total credits						
Total net tax						
PRSI						
€	@	%				
PRSI						
€	@	%				
USC	1					
€	@	%				
€	@	%				
€	@	%				
Total USC						
USC						
€	@	%				
€	@	%				
€	@	%				
Total USC						
Total deductions						
Take-Home Pay						
Better off / Worse	off by	,	€			

2. Colette Higgins

2. Colette Higgins			€	€	€	€
				ear 1		Year 2
Gross Salary						
Less superannua	tion					
Reckonable earni						
TAX						
€	@	%				
€	@	%				
Total Gross Tax						
TAX						
€	@	%				
€	@	%				T
Total Gross Tax						
Less credits						
Personal						
PAYE						
Incapacitated chil	ld					
Dependent relativ	/e		• (
Total credits						
Total net tax						
PRSI						
€	@	%				
PRSI						
€	@	%				
USC						
€	@	%				
€	@	%				
€	@	%				
Total USC						
USC						
€	@	%				
€	@	%				
€	@	%				
Total USC						
Total deductions						
Take-Home Pay						
Better off / Worse	off by	/	€			

3. David FitzGerald

3. David FitzGera			€		€	€		€
				Year			Year 2	2
Gross Salary								
Less superannua	tion							
Reckonable earn	ings							
TAX								
€	@	%						
€	@	%						
Total Gross Tax								
TAX								
€	@	%						
€	@	%						
Total Gross Tax								
Less credits								
Personal								
PAYE								
Incapacitated chil	ld							
Dependent relativ	/e							
Total credits								
Total net tax			~~					
PRSI				3				
€	@	%						
PRSI								
€	@	%						
USC								
€	@	%						
€	@	%						
€	@	%						
Total USC								
USC								
€	@	%						
€	@	%						
€	@	%						
Total USC								
Total deductions								
Take-Home Pay								
Better off / Worse	off by	,	€					

Chapter 8

Revision

Sample QQI Manual Assignment

TAX DEDUCTION CARD (extract) 1. Rita Smith

Wk	Standard	Overtime	Gross	Gross Less	Cumulative	Cum. Cut-Off	Cumulative	Cumulative	Cumulative	Cumulative	Cumulative	Tax
No.	Pay	Bonus etc	Pay	Pension	Pay to Date	Point	Standard Tax	Higher Tax	Gross Tax	Tax Credit	Tax Due	Refund
44												
45												
46												
47												
48												
49												

Wk	Cumulative Gross Pay for USC	Cumulative USC	Weekly S USC	Statutory Deductions Tax PRSI	Voluntary Deduction	Total Deductions	Net Pay	ER PRSI	Total PRSI
44									
45									
46									
47									
48									
49									

TAX DEDUCTION CARD (extract) 2. Vincent Sheridan

Mth	Standard	Overtime	Gross	Gross Less	Cumulative	Cum. Cut-Off	Cumulative	Cumulative	Cumulative	Cumulative	Cumulative	Tax
No.	Pay	Bonus etc	Pay	Pension	Pay to Date	Point	Standard Tax	Higher Tax	Gross Tax	Tax Credit	Tax Due	Refund
8								N				
9									K	-		
10												

Mth	Cumulative Gross	Cumulative	Monthly S	Statutory D	eductions	Voluntary	Total	Net	ER	Total
	Pay for USC	USC	USC	Tax	PRSI		Deductions	Pay	PRSI	PRSI
8				•)				
9										
10				0	5					

EMERGENCY TAX DEDUCTION CARD (Extract)

3. Conor O' Sullivan

3. (Jonor O	Suilivan											
Wk	Gross	Gross Less	Cut-Off	Standard	Higher	Gross	Tax	Tax	USC	Ee	Total	Net	Total
No.	Pay	Pension	Point	Tax	Tax	Tax	Credit	Deduct		PRSI	Deductions	Pay	PRSI
40									1				
41								- (JE				
42										•			
43													
44													
45						• (
46					•		U.						
47													
48													
49													
50													

CUMULATIVE TAX DEDUCTION CARD (extract) Conor O' Sullivan

Wk No.	Standard Pay	Overtime Bonus etc	Gross Pay	Gross Less Pension	Cumulative Pay to Date	Cum. Cut-Off Point	Cumulative Standard Tax	Cumulative Higher Tax	Cumulative Gross Tax	Cumulative Tax Credit	Cumulative Tax Due	Tax Refund
49												
50												

Wk	Cumulative Gross Pay for USC	Cumulative USC	Wee USC	kly Deductions Tax PRS	Total Deductions	Net Pay	ER PRSI	Total PRSI
49								
50								

TEMPORARY TAX DEDUCTION CARD (Extract)

4. Patricia Fogarty

	attrola i e	94.19											
Wk	Gross	Gross Less		Standard	Higher	Gross	Tax	Tax	USC	Ee	Total	Net	Total
No.	Pay	Pension	Point	Tax	Tax	Tax	Credit	Deduct		PRSI	Deductions	Pay	PRSI
45													
46									17				
47													
48													
49													
50						• (

P45 CERTIFICATE NO	INCOME IAX - FAT AO	you earn - cessation certificate Employee Leaving	PART 1
Surname of Employee		Employee Address	•
irst Name		PPS Number	Date of Birth
Payroll/Works No.	Employer Registered Number	Date of Cessation	Date of Commencement (if after 1 Januar
Nark box 🗵 if employee is deceased	and state the name and address of	the personal representative of the deceased empl	
ddress		Mark box ⊠ if was on Week basis at Date o	1/Month 1 employee was on
Nark box 🗵 if employee was paid wee	kty or monthly Weekty	Cessation Monthly Week/Month N	
Total Pay	m 1 January to Date of Cessation	Total Tax Deducted	MPLE (incl. cent)
(b) If employment started since 1 Pay (this employment)		(or Tax refunded) for this period of employmen Tax Deducted or Tax Refunded	Mark box ⊠ if the tax figure at
(c) Amount of Taxable LUMP SU	M PAYMENT on termination included	in either pay figure above - if applicable	(b) is a refund
(c) Amount of Taxable LUMP SU	M PAYMENT on termination included - 00 s Benefit included in pay figure above - 00	in either pay figure above - if applicable	(b) is a refund
(d) Total amount of taxable lines , , Weekly/Monthly USC Cut-OffP . (e) Total Gross Pay for USC pu	- 00 s Benefit included in pay figure above - 00 oint 1 Weeklyl rposes & USC deducted from 1 Janu poses Total US	- if applicable /Monthly USC Cut-Off Point 2	
(d) Total amount of taxable lines Weekly/Monthly USC Cut-OffP (e) Total Gross Pay for USC pur Total Gross Pay for USC pur	- 00 s Benefit included in pay figure above - 00 oint 1 Weeklyl rposes & USC deducted from 1 Janu poses Total US - 00 January enter Gross Pay for USC pur	Monthly USC Cut-Off Point 2 uary to Date of Cessation SC Deducted poses and USC deducted (or USC refunded) for	Weekly/Monthly USC Cut-Off Point :
(d) Total amount of taxable lilnes WeeklyMonthly USC Cut-Off P (e) Total Gross Pay for USC pur Total Gross Pay for USC pur	- 00 s Benefit included in pay figure above - 00 oint 1 Weeklyl rposes & USC deducted from 1 Janu poses Total US - 00 January enter Gross Pay for USC pur	Monthly USC Cut-Off Point 2 uary to Date of Cessation SC Deducted	Weekly/Monthly USC Cut-Off Point :
(d) Total amount of taxable lilnes WeeklylMonthly USC Cut-Off P (e) Total Gross Pay for USC pur Total Gross Pay for USC pur (f) If employment started since 1 Gross Pay for USC purposes	- 00 s Benefit included in pay figure above - 00 oint 1 Weeklyl rposes & USC deducted from 1 Janu poses Total US - 00 January enter Gross Pay for USC pur s (this employment) USC De	Monthly USC Cut-Off Point 2 uary to Date of Cessation SC Deducted , poses and USC deducted (or USC refunded) for educted or USC Refunded , Total number of w	Weekly/Monthly USC Cut-Off Point: , or this period of employment only Mark box ⊠ if the USC figure at (f) is a refund
(c) Amount of taxable LUMP SU (d) Total amount of taxable lines Weekly/Monthly USC Cut-OffP (e) Total Gross Pay for USC pur Total Gross Pay for USC pur (f) If employment started since 1 Gross Pay for USC purposes	- 00 s Benefit included in pay figure above - 00 oint 1 Weekly/ rposes & USC deducted from 1 Janu poses Total US - 00 January enter Gross Pay for USC pur s (this employment) USC De-	Monthly USC Cut-Off Point 2 uary to Date of Cessation SC Deducted , poses and USC deducted (or USC refunded) for educted or USC Refunded , Total number of w	Weekly/Monthly USC Cut-Off Point: or this period of employment only Mark box ☑ if the USC figure at (f) is a refund eeks Total number of weeks at Class A
(d) Total amount of taxable lines Weekly/Monthly USC Cut-OffP (e) Total Gross Pay for USC pur Total Gross Pay for USC pur (f) If employment started since 1 Gross Pay for USC purposes PRSI - This Employment Total PRSI PRSI Classes other than Cla	- 00 s Benefit included in pay figure above - 00 oint 1 Weekly/ rposes & USC deducted from 1 January enter Gross Pay for USC pur (this employment) USC Detection to the control of the con	Monthly USC Cut-Off Point 2 uary to Date of Cessation SC Deducted poses and USC deducted (or USC refunded) for educted or USC Refunded Total number of workinsurable employed.	Weekly/Monthly USC Cut-Off Point 3 or this period of employment only Mark box ☑ if the USC figure at (f) is a refund eeks Total number of weeks at Class A
(d) Total amount of taxable lilnes WeeklyMonthly USC Cut-Off P (e) Total Gross Pay for USC pur Total Gross Pay for USC pur (f) If employment started since 1 Gross Pay for USC purposes PRSI - This Employment Total PRSI PRSI Classes other than Cla	- 00 s Benefit included in pay figure above - 00 oint 1 Weekly/ rposes & USC deducted from 1 January enter Gross Pay for USC pur (this employment) USC Detection to the control of the con	//Monthly USC Cut-Off Point 2 uary to Date of Cessation SC Deducted poses and USC deducted (or USC refunded) for educted or USC Refunded Total number of workinsurable employment - if applicable	Weekly/Monthly USC Cut-Off Point 3 or this period of employment only Mark box ☑ if the USC figure at (f) is a refund seeks Total number of weeks at Class A byment or Subclass "A" in this period

P60 Certificate of Pay, Tax, Pay- Charge and Local Property	Payroll/Works No.	W
PPS No.	(if applicable)	y.
Tax Credit € USC Rate Band 1 € USC Rate Band 2 €	Rate Band € USC Rate Band 3 €	_
1' indicates that temporary basis applied 2' indicates that emergency basis applied 3 at 31Dec.	Enter 'D' if employee was a director.	
Enter 'X' if there were 53 pay days in the year.	Enter 'W' if week 1/month 1 applied	
Date of commencement of employment		
(A) PAY	(D) Pay for Universal Social Charge (USC) purposes	€
 Total pay (i.e. gross pay less any superannuation contributions allowable for income tax purposes) in above year including pay in respect of previous employment(s), and taxable Illness Benefit, if any. Pay in respect of previous employment(s), if any, in above year. 	Total pay for USC purposes in above year, including pay for USC purposes in respect of previous employment(s), if any. Pay for USC purposes in respect of previous employment(s), if any, in the above year. Pay for USC purposes in respect of this period of employment. Use this figure in PAYE Anytime.	
 Pay in respect of this period of employment (i.e. gross pay less any superannuation contributions 	(E) USC Deducted	€
allowable for income tax purposes), including taxable Illness Benefit, if any. Use this figure in PAYE Anytime.	Total USC deducted in above year, including USC deducted by previous employer(s), if any.	
 Total amount of taxable Illness Benefit included in the above pay figure. Use this figure in PAYE Anytime. 	 USC in respect of previous employment(s), if any, in above year. 	
Total net tax deducted in above year (including	Net USC deducted (D)/refunded (R) in this employment. Use this figure in PAYE Anytime.	
tax deducted by previous employer(s), if any).	(F) PRSI in this employment	€
2. Tax in respect of previous employment(s), if any, in above year. 3. Net tax deducted (D)/refunded (R) in this employment. Use this figure in PAYE Anytime.	Gross pay for employee PRSI purposes. Employee's PRSI. Total (employer + employee) PRSI. Total number of weeks insurable employment.	
(C) Local Property Tax (LPT)	 5. Initial social insurance contribution class. 	
LPT deducted in this period of employment, if applicable.	Subsequent social insurance contribution class. Number of weeks at the class entered at 6 above.	
I/We certify that the particulars given above in respect of Pay, Tax,	PRSI, USC and LPT are correct in respect of this employment.	
Employer's Name Employer's Phone Number	Employer's PAYE Regd. No. Date	
TO THE EMPLOYEE: THIS IS	A VALUABLE DOCUMENT	



In all correspondence please quote: Collector-General Samfield House Registration No: Francis Street Notice No: Limerick P30 Monthly PAYE/PRSI/USC and LPT return Please complete details of PAYE, PRSI, Universal Social Charge (USC) and Local Property Tax (LPT) on the payslip as follows: In the PAYE field below, please visert Income Tax (PAYE). In the PRSI field below, please inserf social insurance contributions including PRSI for Exclusion Order cases. In the USC field below, please insert Universal Social Charge (USC) contributions including USC for Exclusion In the LPT field below, please insert details of Local Property Tax deducted. Return completion and methods of payment are detailed overleaf. Period: Payment due not later than: Please do not photocopy this form or payslip or use it for any other period or customer. BANK GIRO PAYSLIP P30 Revenue III To: BANK OF IRELAND, COLLEGE GREEN, DUBLIN 2. For: COLLECTOR-GENERAL IBAN: E08B0F190001703288444 BIC: BOFI IE 20 1= -1 I declare that the amounts shown below are the amounts I am liable to remit to the Collector-General for the above period(s). PAYE 00 Signed: Date: PRS .00 Registration No: USC Natice No: Period:

Dale Repolved:


.00 TOTAL AMOUNT

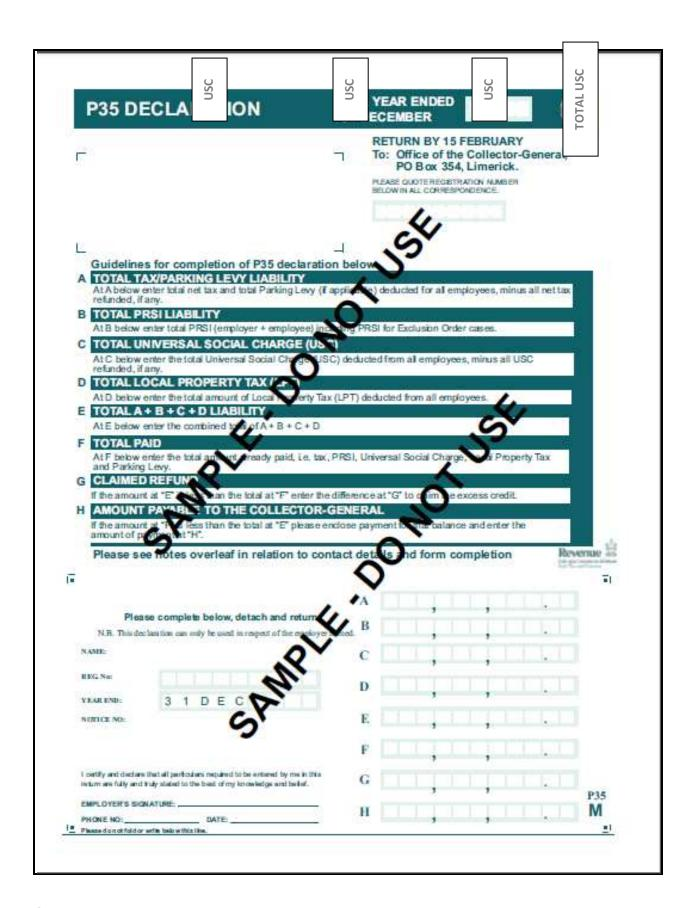
P30

LPT

TOTAL

.00





TAX TREATMENT OF FRANK AND MIRIAM

ASSESSMENT AS A SINGLE INDIVIDUAL

ASSESSMENT			€	€
Gross Salary				
Frank				
€	@	%		
€	@	%		
Total Gross Ta	Х			
Less Credits				
Personal				
PAYE				9 ,
Incapacitated (Child			
Dependent Re	lative			
Total Credits				
Total Tax Paya	able			
Miriam				
Gross Salary			9	
€	@	%		
€	@	%		
Total Gross Ta	X			
Less Credits	9	T		
Personal	13			
PAYE				
Incapacitated (Child			
Dependent Re	lative			
Total Credits				
Total Tax Paya	able			
Combined Tax	(Total		€	1

SEPARATE ASSESSMENT

SEPARAIE ASS			€	€
Gross Salary				
Frank				
€	@	%		
€	@	%		
€	@	%		
Total Gross Tax				
Less Credits				
Personal				NY
PAYE				
Incapacitated C	hild			
Dependent Rela	ative			
Total Credits				
Total Tax Payal	ble			
Miriam		X		
Gross Salary				
€	@	%		
€	@	%		
€	@	%		
Total Gross Tax				
Less Credits				
Personal				
PAYE				
Incapacitated C	hild			
Dependent Rela	ative			
Total Credits				
Total Tax Payal	ble			
Combined Tax	Total		€	

JOINT ASSESSMENT

			€	€
Gross Sala	ry (combine	d)		
Frank				
€	@	%		
€	@	%		
Miriam				
€	@	%		.01
€	@	%		
Total Gross	Tax			
Less Credits	S			
Personal				
PAYE				
Incapacitate	ed Child			
Dependent	Relative	\\\\\\\\\\\\\\\\\\\\\\\\\\\\\\\\\\\\\\		
Total Credits	S			
Total Tax Pa	ayable			

- Amount: €

ANNUAL TAKE-HOME PAY CALCULATION - HELEN

ANNUAL TAKE-F	IOIVIE	PAI			€	€
			€ € Year 1		€ Year 2	
Gross Salary						
Less superannua	tion					
Reckonable earn						
TAX	iriys					
€	<u>@</u>	%				
€	@	% %				
€ Total Gross Tax	@	70				
TAX		2.1				
€	@	%				
€	@	%				
Total Gross Tax						
Less credits						
Personal						
PAYE						
Incapacitated chi						
Dependent relative	/e					
Total credits						
Total net tax						
PRSI						
€	@	%				
PRSI						
€	@	%				
USC	N.					
€	@	%				
€	@	%				
€	@	%				
Total USC						
USC						
€	@	%				
€	@	%				
€	@	%				
Total USC	~					
Total deductions						
Take-Home Pay						1
Better off / Worse	off by		€			
_ 5.1.5. 5.1.7 110100			-			

