ALPHABET BOOK TEMPLATE


Alphabet books are a staple in most elementary classroom libraries. Creating ABC books is a familiar writing activity for the primary grades, but there are many ways to use these great resources with intermediate grades as well.

Try sharing these innovative alphabet books with your students. They will be completely engaged as they try to guess why the letter stands for the object. Have students follow the format to create an alphabet book that coincides with your current unit of study – a fantastic writing experience for students of all ages!

- <u>Q is for Duck</u> by Marcia McClintock Folsom Q is for Duck because ducks quack. A is for Zoo because there are animals in the zoo.
- <u>Tomorrow's Alphabet</u> by George Shannon A is for Seed, tomorrow's apple. B is for Eggs, tomorrow's birds. <u>A is for Zebra</u> by Mark Shulman – A is for Zebra, Z is for Jazz and so on. The last letter of the word is celebrated on each page with many eye-catching illustrations along with the featured word.

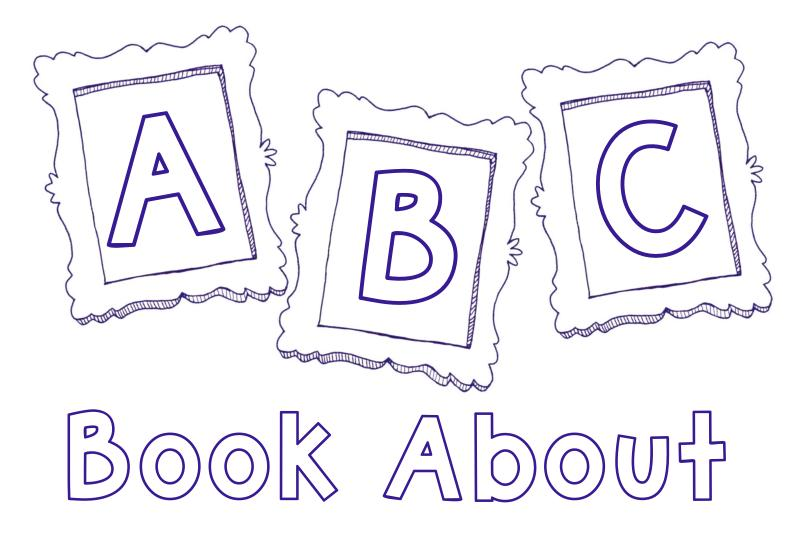
Lots of free great ideas, lesson plans and examples using alphabet books can be found here: http://writingfix.com/classroom tools/alphabet books.htm

> For more engaging classroom materials, visit me at: <u>http://www.teacherspayteachers.com/Store/SunnyDays-/Products</u> FOllow me on Facebook at: <u>http://www.facebook.com/pages/SunnyDays-Curriculum-Connection/186112358076796</u> Visit my blog: <u>SunnyDaysinSecondGrade.blogspot.com</u> Feel free to contact me directly at Letters?me@me.com

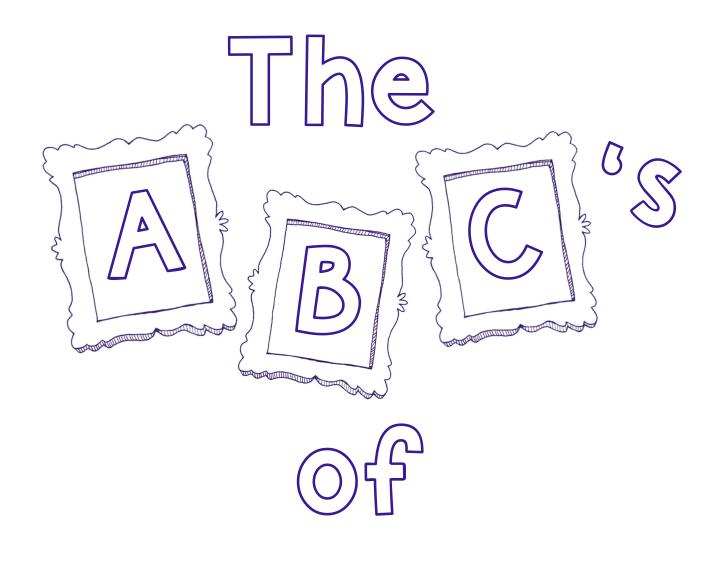




Written and Illustrated by:



Written and Illustrated by:



Written and Illustrated by:

