RETAIL BUSINESS

MANAGER

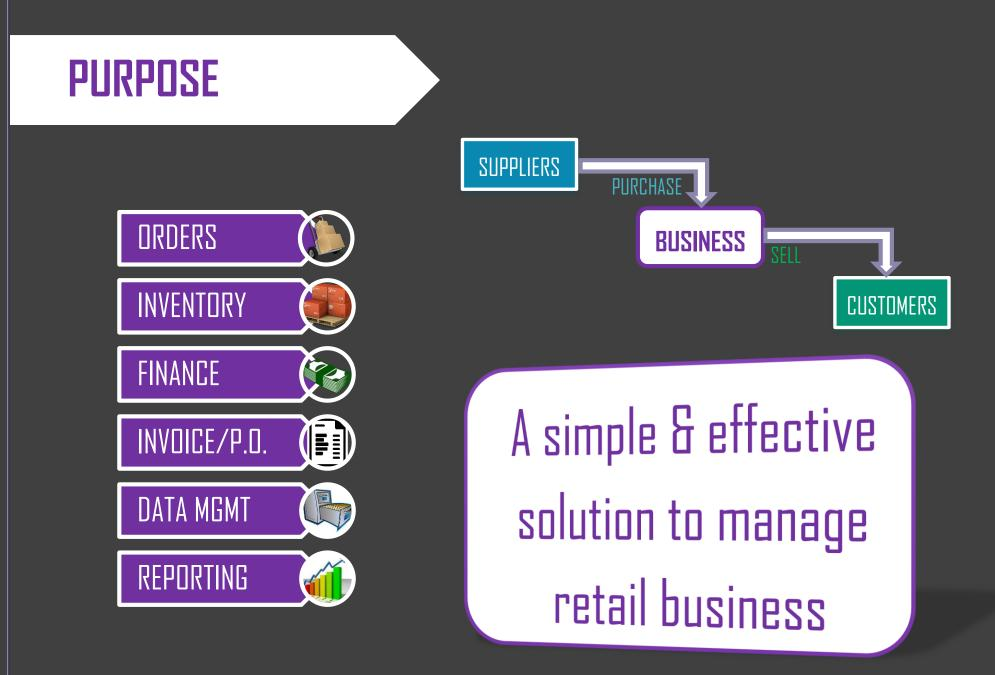




www.indzara.com







Retail Business Manager Excel Template

www.indzara.com

FEATURES

- Order Management
 - 5 types of orders
 - Handles returns
 - Auto-populate product prices in orders
- Inventory Management
 - Calculates current inventory of a product
 - Set re-order points and know what to order
 - Checks availability while creating invoices
- Finance Management
 - Track payments on orders
 - Handles Tax
 - Handles product level and order level Discounts
 - Track operational expenses
 - Calculates COGS, Gross and Net Profit

- Invoice / P.O.
 - Generate automatic Invoice/P.O.
 - Export to PDF or print
 - Customize with logo and data as needed
- Data Management
 - Easily accessible Product and Order Lists
 - Organized Customer/Supplier data
 - Maintain product price data
- Reporting
 - 6 Page interactive report
 - 12 month trends of all key metrics
 - Identify best products and partners
 - Inventory Value calculation
 - Know when payments are due

BENEFITS



IMPROVED BUSINESS MANAGEMENT



SAVE TIME



AUTOMATED INVOICES/REPORTS



SAVE MONEY VS COSTLY SOFTWARE

ALL WITHIN FAMILIAR EXCEL

<u>www.indzara.com</u>

SCREENSHOTS

<u>www.indzara.com</u>


Retail Business Manager Excel Template

5

INVOICE

Customizable Invoice

- Logo
- Customer Info
- Order Info
- Product Info
- Order Total Info




<u>www.indzara.com</u>

PURCHASE ORDER

Customizable P.O.

- Logo
- Customer Info
- Order Info
- Product Info
- Order Total Info



CHECK INVENTORY

AVAILABLE Order can be fulfilled

WARNING

Order can be fulfilled only if purchase orders arrive on day

NOT AVAILABLE Order cannot be fulfilled

This section	This section will not be printed.						
Evaluate w	Evaluate whether inventory is available to fulfill the order						
Summary	Summary 🖌 Inventory available to fulfill order						
INV FLAG	EXP DATE	INV AVAILABLE END OF DAY	INV AVAILABLE DAY BEFORE				
1	06-May-2016	5	15				
✓	06-May-2016	5	25				

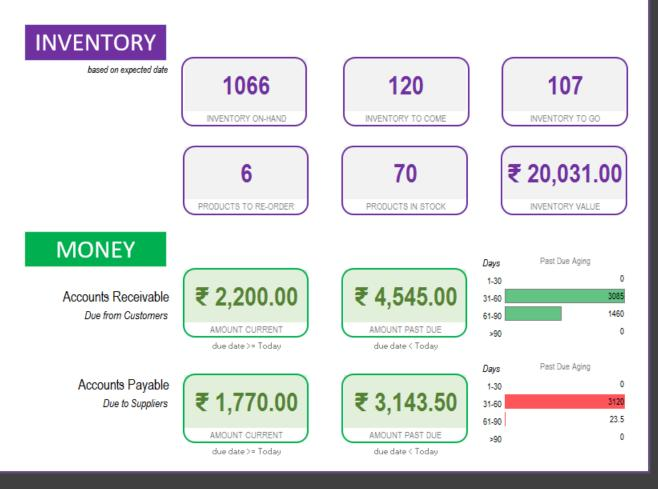
This section will not be printed.						
Evaluate whether inventory is available to fulfill the order						
Summary I Check below messages						
2 Product nee	ds transactions or	the expected day in order to ful	fill			
INV FLAG	EXP DATE	INV AVAILABLE END OF DAY	INV AVAILABLE DAY BEFORE			
I	06-May-2016	5	0			
I	06-May-2016	5	0			

This section will not be printed.					
Evaluate whether inventory is available to fulfill the order					
Summary	×	Check below messages			
2 Product(s) cannot be fulfilled					
INV FLAG	EXP DATE	INV AVAILABLE END OF DAY	INV AVAILABLE DAY BEFORE		
×	06-May-2016	-10	0		
×	06-May-2016	-20	0		

<u>www.indzara.com</u>

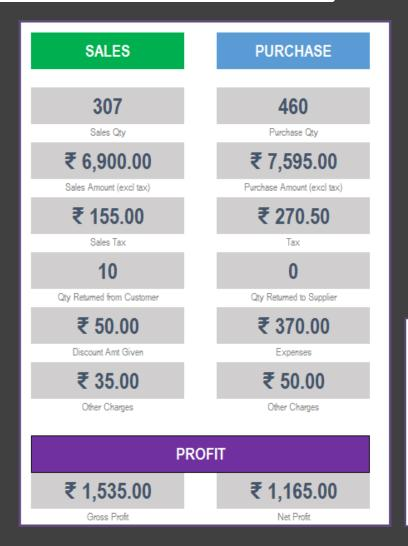
CURRENT STATUS

CURRENT STATUS



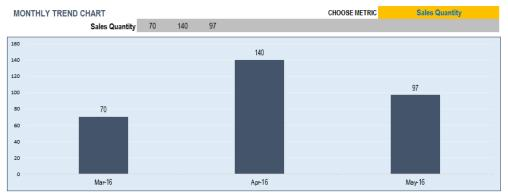
www.indzara.com

REPORT SUMMARY



MONTHLY METRICS

MONTHLY TABLE	Feb-16	Mar-16	Apr-16	May-16	
Sales Amount		1550	3385	1965	
Cost of Goods Sold		1255	2785	1325	
Gross Profit		295	600	640	
Operating Expenses		150	200	20	
Net Profit		145	400	620	
Sales Quantity		70	140	97	
Purchase Quantity		165	175	120	
Purchase Amount		2705	3120	1770	
Qty Returned by Customers		0	0	10	
Qty Returned to Suppliers		0	0	0	



<u>www.indzara.com</u>

TOP PRODUCTS

TOP 10 CATEGORIES					
RANK	PRODUCT CATEGORY	QUAN	ТІТҮ	%	
1	Boys -M		90	29%	
2	Men -M		50	16%	
3	Boys -S		50	16%	
4	Men -S		35	11%	
5	Men -L		35	11%	
6	Girls -S		20	7%	
7	Girls -M		10	3%	
8	Girls -L		10	3%	
9	Boys -L		7	2%	
10	Women -S		0	0%	

	BOT 10 CATEG	ORIES		
RANK	PRODUCT CATEGORY	QUANTITY		%
12	Women -L		0	0%
11	Women -M		0	0%
10	Women -S		0	0%
9	Boys -L		7	2%
8	Girls -L		10	3%
7	Girls -M		10	3%
6	Girls -S		20	7%
5	Men -L		35	11%
4	Men -S		35	11%
3	Boys -S		50	16%

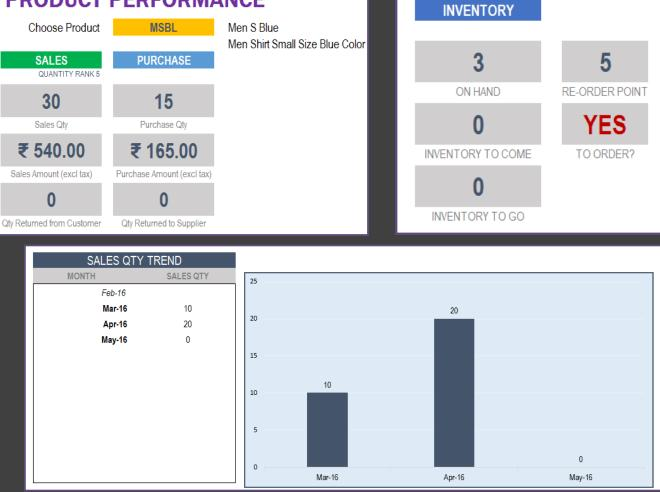
TOP 10 PRODUCTS				
RANK	PRODUCT NAME	QUANTITY		%
1	Boys S Orange		50	16%
2	Boys M Green		50	16%
3	Men M Orange		40	13%
4	Boys M Red		40	13%
5	Men S Blue		30	10%
6	Men L Orange		25	8%
7	Men M Yellow		15	5%
8	Girls S Red		15	5%
9	Men L White		10	3%
10	Girls L White		10	3%

	BOT 10 PRODL	ICTS		
RANK	PRODUCT NAME	QUANTITY		%
72	Men S White		0	0%
71	Girls L Red		0	0%
70	Girls L Orange		0	0%
69	Girls L Yellow		0	0%
68	Girls L Green		0	0%
67	Girls L Blue		0	0%
66	Girls M Red		0	0%
65	Girls M Orange		0	0%
64	Girls M Green		0	0%
63	Girls M Blue		0	0%

www.indzara.com

PRODUCT REPORT

PRODUCT PERFORMANCE

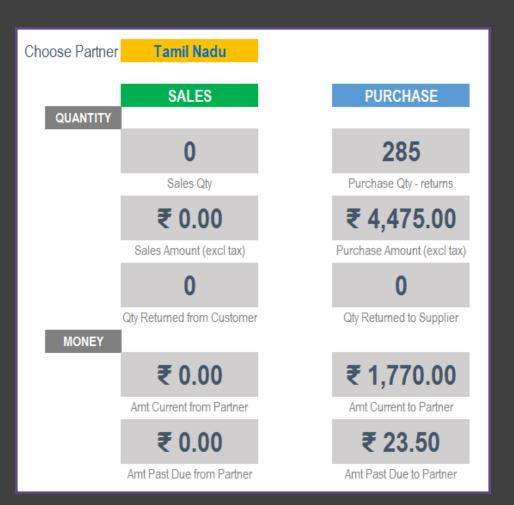


www.indzara.com

TOP PARTNERS

TOP 10 CUSTOMERS					
RANK	NAME	SALES (AMT)	%		
1	Rajasthan	5310	75%		
2	Maharashtra	1730	25%		
3	Tamil Nadu	0	0%		
4	Karnataka	0	0%		
5	Kerala	0	0%		
6	Gujarat	0	0%		
7					
8					
9					
10					

	TOP 10 SUPPLIERS					
RANK	NAME	PURCHASES (AMT)	%			
1	Tamil Nadu	4785.5	61%			
2	Karnataka	3120	39%			
3	Maharashtra	0	0%			
4	Kerala	0	0%			
5	Rajasthan	0	0%			
6	Gujarat	0	0%			
7						
8						
9						
10						



<u>www.indzara.com</u>

LIMITATIONS

- \circ 1 warehouse location
- Does not support bar code scanning

REQUIREMENTS

Excel for Windows (2010 and above)
Excel for Mac (2011 and above)



<u>Product Page</u>

Product Support Page

Site: indzara.com

Email: indzara@gmail.com

www.indzara.com