

free



print-your-own stationery

just ask Jo-ann-how to

more projects, tips & techniques at Joann.com®

wiltonprint.com makes it all so easy

Create custom-printed stationery for any event or occasion! Choose save-the-date cards, invitations for shower, bachelorette and wedding events, programs, place cards and more. Wilton makes it all so easy to create at wiltonprint.com. This specialized Web site provides free online templates that create personalized stationery in the comfort of your home, in your own style, and features:

- 120 etiquette-correct wording templates for 10 major occasions—like weddings, anniversaries and birth announcements
- Wilton Print Wizard, with 3 easy steps to customize and print stationery
- On-screen viewing of stationery as you personalize it
- 12 font styles, from traditional and formal to more contemporary and trendy
- A simple way to customize text by changing font colors, alignments and adding bold or italics
- Microsoft® Word templates to expand your personalization possibilities
- Instructions in English, Spanish and French





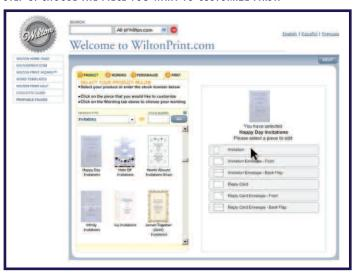
Planning a wedding? Hosting a shower? Announcing baby's arrival? Choose from a complete line of paper and stationery products that celebrate life's special moments—from weddings small to grand, or to baby's arrival announcement! Follow the easy steps at wiltonprint.com to customize and print your personalized stationery!

STEP 1: GO TO WILTONPRINT.COM:



Begin the easy steps that create your personalized stationery. Looking for the easiest route? Use the Wilton Print Wizard (shown here). Or select Templates for MS Word if you want to add special touches like inserting clip art and photos.

STEP 3: CHOOSE THE PIECE YOU WANT TO CUSTOMIZE FIRST:



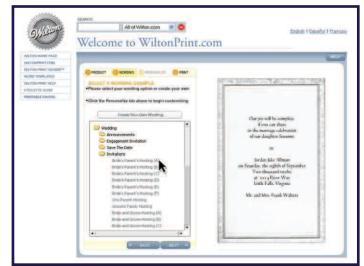
To the right, the screen will show you the different printable components your stationery design includes.

STEP 2: SELECT YOUR PRODUCT:



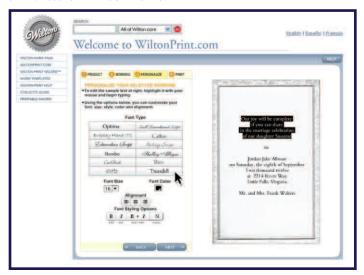
Your purchased stationery product information can be accessed either by clicking on its picture or by entering the article number.

STEP 4: SELECT YOUR WORDING:



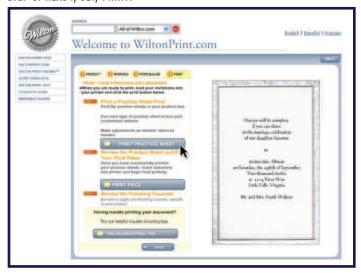
Now the fun begins! Wilton Print offers over 120 wording templates for all of life's key celebrations. Choose from one of the many available templates or create your own wording.

STEP 5: CUSTOMIZE YOUR WORDS:



To edit your text, simply highlight, then select from 12 distinctive fonts. Adjust size, style, alignment and color, too. The changes appear on the screen as your final invitation is displayed.

STEP 6: READY, SET, PRINT!



Every Wilton stationery product includes test sheets to ensure that you are satisfied with how your stationery prints. Now, choose to print a test piece. Happy with the results? If so, print your finished pieces! Projects courtesy of Wilton Industries, Inc.



print-your-own favors

Favors not only treat your guests, but can also tell a beautiful story, make an announcement and send thanks, too!





Send guests home with personalized favors that coordinate with your event. Choose unique and fun favor kits with many personalization options—tags, labels, place cards and more!



complete your personalized stationery using

PictureItPostage™

Official U.S. postage you design online using photos that match your event—perfect for save-the-date cards, wedding invitations, birth announcements and thank you notes.

Please read and follow all manufacturers' instructions for all tools and materials used. Provide adult supervision if children participate in this project. ©2009 Jo-Ann Stores, Inc. All rights reserved.

