Level 3 Certificate in Assessing Vocational Achievement (6317-33)



Learner logbook 501/1679/4

www.cityandguilds.com April 2013 Version 1.1

About City & Guilds

As the UK's leading vocational education organisation, City & Guilds is leading the talent revolution by inspiring people to unlock their potential and develop their skills. We offer over 500 qualifications across 28 industries through 8500 centres worldwide and award around two million certificates every year. City & Guilds is recognised and respected by employers across the world as a sign of quality and exceptional training.

City & Guilds Group

The City & Guilds Group operates from three major hubs: London (servicing Europe, the Caribbean and Americas), Johannesburg (servicing Africa), and Singapore (servicing Asia, Australia and New Zealand). The Group also includes the Institute of Leadership & Management (management and leadership qualifications), City & Guilds Land Based Services (land-based qualifications), the Centre for Skills Development (CSD works to improve the policy and practice of vocational education and training worldwide) and Learning Assistant (an online e-portfolio).

Copyright

The content of this document is, unless otherwise indicated, © The City and Guilds of London Institute and may not be copied, reproduced or distributed without prior written consent. However, approved City & Guilds centres and candidates studying for City & Guilds qualifications may photocopy this document free of charge and/or include a PDF version of it on centre intranets on the following conditions:

- centre staff may copy the material only for the purpose of teaching candidates working towards a City & Guilds qualification, or for internal administration purposes
- candidates may copy the material only for their own use when working towards a City & Guilds qualification

The Standard Copying Conditions (see the City & Guilds website) also apply.

Please note: National Occupational Standards are not © The City and Guilds of London Institute. Please check the conditions upon which they may be copied with the relevant Sector Skills Council.

Published by City & Guilds, a registered charity established to promote education and training

Every effort has been made to ensure that the information contained in this publication is true and correct at the time of going to press. However, City & Guilds' products and services are subject to continuous development and improvement and the right is reserved to change products and services from time to time. City & Guilds cannot accept liability for loss or damage arising from the use of information in this publication.

City & Guilds
1 Giltspur Street
London EC1A 9DD
T +44 (0)844 543 0033
F +44 (0)20 7294 2413

www.cityandguilds.com learnersupport@cityandguilds.com

Level 3 Certificate in Assessing Vocational Achievement (6317-33)



Learner logbook

www.cityandguilds.com April 2013 Version 1.1

Version and date	Change detail	Section
1.1 April 2013	Corrected number in Unit 303	Units

City & Guilds

Believe you can



www.cityandguilds.com

Contents

1	About your learner logbook	5
1.1	Contact details	5
1.2	Introduction to the logbook	6
2	About QCF qualifications	7
2.1	What are QCF qualifications?	7
2.2	The structure of QCF qualifications	8
2.3	Types of centres	10
2.4	Assessment roles	11
3	About learners	12
4	The assessment process	13
4.1	Before you start	13
4.2	Assessment for your qualification	14
5	Using your logbook	16
Unit 301	Understanding the principles and practices of assessment	17
Unit 302	Assess occupational competence in the work environment	27
Unit 303	Assess vocational skills, knowledge and understanding	32
Appendix 1	Assessment and Quality Assurance Generic Skillscan	37
Appendix 2	Learner Skillscan	38
Appendix 3	Recording Forms	47
Form 1	Learner and centre details	48
Form 2	Learner profile	49
Form 3	Expert / witness status list	50
Form 4	Assessment plan, review and feedback	51
Form 5	Performance evidence record	53
Form 6	Questioning evidence record	55
Form 7	Professional discussion evidence record	56
Form 8A	Evidence location sheet	58
Form 8B	Evidence location sheet	59
Form 9	Unit assessment and verification declaration	60
Form 10A	Summary of unit and qualification achievement	61
Form 10B	Summary of unit and qualification achievement	62
Appendix 4 Summary of City & Guilds assessment policies		63

City & Guilds

Believe you can



www.cityandguilds.com

1 About your learner logbook

1.1 Contact details

Learner name	
Learner enrolment no	
Centre name	
Centre number	
Start date	

Keep a record of relevant contact details in the space provided below. You may find it helpful to make a note of phone numbers and e-mail addresses here.

Your Assessor(s)	
Your Internal Quality Assurer	
Quality Assurance Contact	

1 About your learner logbook

1.2 Introduction to the logbook

This logbook will help you complete your qualification. It contains

- the units you need to achieve to complete your qualification
- information about your responsibilities as a learner
- forms you can use to record and organise your work.

It will also tell you:

- about qualifications
- what you need to do to complete your qualification
- who will help you.

About City & Guilds

City & Guilds is your awarding body for this qualification. City & Guilds is the UK's leading awarding body for vocational qualifications.

Information about City & Guilds and our Qualifications is available on our website **www.cityandguilds.com**.

2 About QCF qualifications

2.1 What are QCF qualifications?

Qualifications and Credit Framework (QCF)

The QCF is a credit based framework that replaces the National Qualifications Framework (NQF). The framework assigns credit values to units and qualifications, allowing learners and centres easily to track progression and accumulation of learning and skills. The QCF tracks achievement data via a unique learner number (ULN). Centres will need to register with the Learner Registration Service (LRS) to get ULNs for their learners, by emailing **Irssupport@miap.gov.uk** or by calling **0845 602 2589**, stating that City & Guilds is their Awarding Organisation (AO).

You are going to undertake the **Level 3 Certificate in Assessing Vocational Achievement**. It is one of a set of qualifications designed for assessors. It fits into the suite as follows:

Qualification title	Number
Level 3 Award in Understanding the Principles and Practices of Assessment	6317 -30
Level 3 Award in Assessing Competence in the Work Environment	6317 -31
Level 3 Award in Assessing Vocationally Related Achievement	6317 -32
Level 3 Certificate in Assessing Vocational Achievement	6317 -33

You can find out more about all the qualifications for assessors on www.cityandguilds.com

2 About QCF qualifications

2.2 The structure of QCF qualifications

How is a qualification made up?

Each qualification is made up of a number of **units**. Each unit covers a different activity so you can build up to the full qualification unit by unit. There are three different types of units:

- 1. Knowledge- based units where you have to show you have the required knowledge and understanding
- 2. Performance-based units where you have to demonstrate your competence
- 3. A mixture of the two where you have to show that you have both

In some qualifications there are 'Rules of Combination' that you have to comply with in order to have the right units for the qualification. In this qualification you must complete both units to achieve.

Mandatory units

You will have to complete all three of these Level 3 units to get your qualification:

Unit 301	Understanding the principles and practices of assessment – 3 credits
Unit 302	Assess occupational competence in the work environment – 6 credits
Unit 303	Assess vocational skills, knowledge and understanding – 6 credits

Optional units

There are no optional units in this qualification.

Structure of a unit

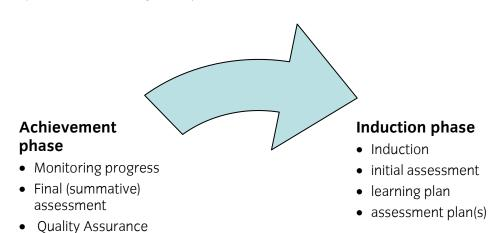
Units describe what you must do to show you have

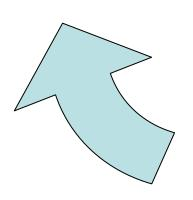
- the required knowledge (as in Unit 301) and/or
- the competence to carry out the activities (as in Unit 302 and 303)

Units are broken down into

- **Learning Outcomes** the activities you need to do
- Assessment Criteria which describe what you have to do to for each activity

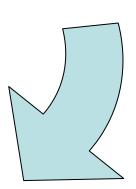
The process of achieving your qualification will follow this sort of model:





Learning phase

- Training sessions
- Individual study
- Ongoing (formative) assessment



2 About QCF qualifications

2.3 Types of centres

Assessment for your qualification will be carried out at your centre. Your centre may be your place of work, a college, training provider or a combination of these.

City & Guilds approves centres to offer qualifications and regularly monitors them to make sure they meet our quality standards and follow our assessment policies.

Centre responsibilities

Your centre is responsible for the administration of your qualification. Centre staff will

- register you with City & Guilds
- give you your City & Guilds enrolment number
- apply for your certificate(s) when you have completed your qualification or units.

Centres are also responsible for supporting you as your work towards your qualification. Centres will

- carry out an initial assessment with you
- identify any special assessment requirements you may have
- tell you about any learning, training and/or resources you will need to help you complete your qualification
- provide an induction programme to explain how the qualification assessment process works
- produce an assessment plan for you.

2 About QCF qualifications

2.4 Assessment roles

The following people at your centre will help you to achieve your qualification.

The assessor

The assessor is the person you will have the most contact with as you work towards your qualification. Your assessor will

- help you identify any training you need
- agree an assessment plan with you
- help you plan and organise your development
- help you to identify sources of evidence
- observe you carrying out your job in the workplace
- ask you questions about the work you do
- make assessment decisions about the work you submit both evidence and assignment(s)
- judge when you have met the requirements of the qualification
- give you feedback about your evidence and assignment(s).

Your assessor may be your manager or supervisor at work or they may be peripatetic and visit you in your workplace. You may have more than one assessor depending on the activities that you complete.

The internal quality assurer

The internal quality assurer maintains the quality of assessment within the centre. They will make sure that your assessor:

- gives you suitable guidance
- makes fair and reliable assessment decisions
- gives you feedback
- keeps suitable records

The external verifier

The external verifier is employed by City & Guilds to ensure that your centre meets the required national standards for quality and assessment.

Witnesses

Witnesses do not judge your overall competence but may provide you with statements about your performance which can be used as evidence towards achieving parts of your qualification.

3 About learners

Learner role and responsibilities

Your responsibilities as a City & Guilds learner are to

- provide your centre with your personal details so you can be registered with City & Guilds
- participate in an initial assessment and induction
- agree a personal assessment plan with your assessor
- complete any training or learning activities set by your assessor
- collect and organise your work as agreed in your assessment plan
- attend regular meetings with your assessor to discuss your progress and to amend your plan when required
- meet with other centre and City & Guilds staff to talk about your qualification
- make sure you understand and comply with relevant law and regulations such as Health & Safety at Work, Equality, Data Protection etc.

Your centre **may** ask you to agree and sign a learning contract with them to show how you will be assessed for your qualification

Learner enrolment number

Make sure you keep a note of your unique City & Guilds enrolment number on the front page of this logbook.

You will need this number again if you take any other City & Guilds Qualifications – or add further units in the future. Using the same enrolment number helps City & Guilds keep a record of every unit and qualification you complete.

Moving to a new centre

If you change jobs or move to a new centre before you complete your qualification, you may be able to complete it at a new centre. Ask your centre to apply for any certificates of unit credit for you before you leave, and add them to your qualification records.

A new centre will need your learner enrolment number, your assessment records and evidence to help you complete your qualification.

4 The assessment process

4.1 Before you start

Initial assessment

Before you start work on your qualification you will meet with your assessor to discuss what you need to do to achieve. This can include

- checking you are taking the right qualification at the right level
- identifying any training or learning you will need to help you complete
- agreeing an assessment plan
- signing a learning contract.

Skill scan

As part of this meeting, you will discuss the skills and knowledge you may already have, and decide how this can be used towards your qualification. This process is sometimes carried out by using a Skill Scan. There are two skill scan forms in the appendix of this logbook. One is generic and one is specific to this Certificate. The skill scan process can help to confirm and record the relevant skills you may already have and identify areas for development.

4 The assessment process

4.2 Assessment for your qualification

Before you begin your qualification your assessor will make and agree an assessment plan with you. This will show

- the units the plan covers
- when you will be assessed
- where the assessment will take place
- what you will be doing
- what evidence you will produce
- who will assess you.

The plan should also indicate the methods of assessment to be used to collect your evidence.

Evidence can include

- recognition of prior learning
- observation by your assessor
- products of your work
- learner statements/reflective statements
- projects and assignments
- questioning this could be verbal, written or computer based
- professional discussions
- witness testimonies

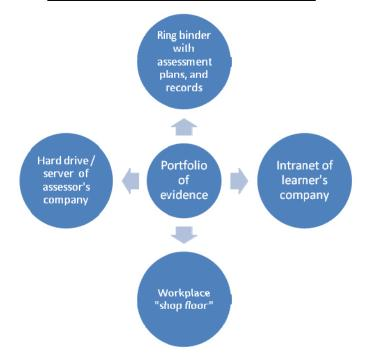
Your centre will explain the different types of activities and evidence to you in more detail. There is an assessment plan form you can use in the appendix of this logbook.

Building your portfolio

Your assessor will guide you in how to put together your work – and remember that a portfolio does not have to be a file filled with paper! Here is an alternative suggestion as to how you a portfolio might be put together:

This is what most people think of as a 'portfolio'. It will contain your initial assessment, assessment plans, assessment records and the decisions and feedback from your assessor. It will also contain details of the location of your evidence and work so there is an audit trail which can be followed by others (such as the Internal and External Quality Assurers) who will want to sample the work.

Your assessor may have digitally recorded you using audio or visual equipment. You may have been doing a discussion or been answering questions. Or it could be a visual recording of when they observed you. Your assessor will agree with you how best to record these activities and keep the information in their assessment records.



This may contain the Policies and Procedures that you need to show that you understand. Your assessor will record that they have judged these as part of an assessment decision and record them on their assessment records.

This may be evidence which is impossible or not appropriate to put in a 'portfolio'. It could include confidential records, a piece of equipment or a structure built by the learner you are assessing.

5 Using your logbook

Appendices and recording forms

This logbook contains all of the forms you and your assessor will need to plan, review and organise your work. Your assessor will be able to help you decide which forms you need to complete and help you fill them in.

Unit 301	Understanding the principles and practices of assessment
Unit 302	Assess occupational competence in the work environment
Unit 303	Assess vocational skills, knowledge and understanding
Appendix 1	Generic Skill Scan
Appendix 2	Certificate Skill Scan
Appendix 3	Recording Forms (Please photocopy these forms as required)

Terminology

Authentic	Being the learner's own work.
Equality	A state of fair treatment that is the right of all the people regardless of differences in, for example, culture, ability, gender race, religion, wealth, sexual orientation, or any other group characteristic
Diversity	Acknowledging that each individual is unique and recognising our individual differences in, for example, culture, ability, gender, race, religion, wealth, sexual orientation, or any other individual characteristic.
Evidence	Evidence of a learner's knowledge, understanding, skill or competence that can be used to make a judgment of their achievement against agreed standards/criteria
Learner	The person being assessed by the candidate assessor
Reliable	Consistently achieves the same results with different assessors and the same (or similar) group of learners.
Requirements	These could be the requirements of the practitioner's own organisation or those of an external organisation, such as awarding organisation.
Sufficient	Enough evidence as specified in Evidence Requirements or Assessment Strategy.
Valid	Relevant to the standards/criteria against which the candidate is being assessed.
Fair	Ensuring that everyone has an equal chance of getting an objective and accurate assessment.

Unit 301 Understanding the principles and practices of assessment

Level:

3

Credit value:

3

General guidance

This unit assesses a candidate assessor's knowledge of the principles and practices of assessment in a learning and development context.

Evidence for this unit could take the form of:

- written statements or answers by the candidate assessor
- oral statements or answers by the candidate assessor
- discussions between the candidate assessor and their own assessor
- assignments
- projects

Considerable evidence could be generated for this unit in the form of statements and discussions if the candidate assessor attempts either of the following units at the same time as this one:

- Assess occupational competence in the work environment
- Assess vocational skills, knowledge and understanding

Unit 301 Understanding the principles and practices of assessment

Learning outcomes The candidate assessor will:	Assessment criteria The candidate assessor can:	Your work must show that you know and understand:
Understand the principles and requirements of assessment	1.1 explain the functions of assessment in learning and development	 The roles of: initial assessment in identifying learner needs formative assessment in tracking learner progress summative assessment in assessing learner achievement
	1.2 define the key concepts and principles of assessment	 The following key concepts and principles: assessment as a process of making judgments of learners' knowledge, skills and competence against set criteria what is meant by validity and reliability the role of evidence in making assessment decisions what is meant by evidence being authentic, sufficient and current the importance of objectivity and fairness to learners the importance of transparency for the learner
	1.3 explain the responsibilities of the assessor	 The following assessor responsibilities: understanding and applying the standards and requirements they are working to planning assessments to meet learner needs communicating assessment requirements to learners carrying out assessments comparing evidence with set standards making assessment decisions recording the assessment process and decisions providing feedback to learners taking part in standardisation processes taking part in continuing professional development Holistic assessment opportunities If the candidate assessor is also attempting either

of the following units:

environment

• Assess occupational competence in the work

Learning outcomes The candidate assessor will:	Assessment criteria The candidate assessor can:	Your work must show that you know and understand:
		 Assess vocational skills, knowledge and understanding evidence for the above could come from a discussion with the candidate assessor about their assessment activities.
	1.4 identify the regulations and requirements relevant to assessment in own area of practice	 The general requirements for the assessments they are responsible for – for example, those of the awarding organisation or regulatory body – and the key source documents. The importance of complying with the relevant assessment strategy if assessing a qualification
		Holistic assessment opportunities If the candidate assessor is also attempting either of the following units:
		 Assess occupational competence in the work environment
		 Assess vocational skills, knowledge and understanding
		evidence for the above could come from a discussion with the candidate assessor about the requirements for the assessments they carry out.
Understand different types of	2.1 compare the strengths and limitations of a range of assessment methods with	The strengths and weaknesses of four different assessment methods selected from:
assessment method		 observation of performance in the work environment
	reference to the needs of individual learners	 examining products of work
		 discussing with the learner
		 use of others (witness testimony)
		looking at candidate statements
		recognising prior learning
		assessments in simulated environments
		skills testsoral and written questions
		oral and written questionsassignments
		projects
		case studies
		Holistic assessment opportunities
		If the candidate assessor is also attempting either of the following units:
		 Assess occupational competence in the work environment
		 Assess vocational skills, knowledge and understanding
		evidence for the above could come from a discussion with the candidate assessor about why they have selected particular assessment methods.
3. Understand how	3.1 summarise key factors	The following factors:

Learning outcomes The candidate assessor will:	Assessment criteria The candidate assessor can:	Your work must show that you know and understand:
to plan assessment	to consider when planning assessment	 standards/criteria to be used types and volume of evidence required choice of assessment methods communication with learner and others involved location and resources time and duration of assessment specific learner needs and any support required how to manage the assessment process recording assessment processes and decisions feedback to learner the importance of complying with the relevant assessment strategy if planning the
using a holistic approach to assessment 3.3 explain how to a holistic assessme		 assessment of a qualification Holistic assessment opportunities If the candidate assessor is also attempting either of the following units: Assess occupational competence in the work environment Assess vocational skills, knowledge and
		understanding evidence for the above could come from a discussion with the candidate assessor about the factors they have considered when planning their assessments.
	approach to	 The value of holistic assessment in: efficient evidence collection for the learner and assessor evidence that can be used for more than one unit identifying how the learner integrates for example, knowledge and understanding into their practice
	3.3 explain how to apply holistic assessment when planning	How to plan assessments so that a variety of required evidence can be derived from one assessment occasion.
	assessment	 Holistic assessment opportunities If the candidate assessor is also attempting either of the following units: Assess occupational competence in the work environment Assess vocational skills, knowledge and understanding

evidence for the above could come from a discussion with the candidate assessor about how they have planned assessments to make the most efficient use of evidence generation.

Learning outcomesThe candidate assessor will:

Assessment criteria

The candidate assessor can:

Your work must show that you know and understand:

3.4 summarise the types of risks that may be involved in assessment in own area of responsibility

The following risks;

- health and safety
- unrealistic/unnecessary stress on the learner
- inauthentic evidence/collusion/unjustifiable support to the learner
- over-assessment
- potential for unfairness to learner
- failing to meet the requirements of any relevant assessment strategy if assessing a qualification

Holistic assessment opportunities

If the candidate assessor is also attempting either of the following units:

- Assess occupational competence in the work environment
- Assess vocational skills, knowledge and understanding

evidence for the above could come from a discussion with the candidate assessor about how they identified risks when planning the assessment process.

3.5 explain how to minimise risks through the planning process

How to manage assessments to minimise risks associated with:

- health and safety
- learner stress
- potential for inauthentic evidence, collusion, unjustifiable support to the learner
- fairness

Holistic assessment opportunities

If the candidate assessor is also attempting either of the following units:

- Assess occupational competence in the work environment
- Assess vocational skills, knowledge and understanding

evidence for the above could come from a discussion with the candidate assessor about how they minimized risks when planning the assessment process.

- 4. Understand how to involve learners and others in assessment
- 4.1 explain the importance of involving the learner and others in the assessment process

The benefits of involving learners in the assessment process:

- transparency learner understanding the standards/criteria they are being assessed against and how assessment decisions are made
- efficiency learner identifying and providing evidence themselves, others for example expert witnesses providing evidence

Learning outcomes The candidate assessor will:

Assessment criteria

The candidate assessor can:

Your work must show that you know and understand:

Holistic assessment opportunities

If the candidate assessor is also attempting either of the following units:

- Assess occupational competence in the work environment
- Assess vocational skills, knowledge and understanding

evidence for the above could come from a discussion with the candidate assessor about why they involved the learner and others.

4.2 summarise types of information that should be made available to learners and others involved in the assessment process

The following types of information:

- standards and criteria for the assessment
- types of evidence required and methods to be used
- practical arrangements
- how feedback will be given
- use of assessment outcomes and records
- 4.3 explain how peer and self-assessment can be used effectively to promote learner involvement and personal responsibility in the assessment of learning

The benefits of the learner and others contributing to formative assessment and therefore advising on when summative assessment might be appropriate. The benefits of the learner developing a sense of ownership over the learning and assessment process.

4.4 explain how assessment arrangements can be adapted to meet the needs of individual learners

Examples of how assessment arrangements may need to be adapted to meet:

- language requirements
- cultural or religious requirements
- physical disabilities
- particular learning needs
- working patterns

Holistic assessment opportunities

If the candidate assessor is also attempting either of the following units:

- Assess occupational competence in the work environment
- Assess vocational skills, knowledge and understanding

evidence for the above could come from a discussion with the candidate assessor about how they adapted assessment arrangements to meet particular learner needs.

- 5. Understand how to make assessment decisions
- 5.1 explain how to judge whether evidence is:
- valid
- authentic

How to use e.g. in-house and/or awarding organisation guidelines to ensure evidence meets requirements.

Holistic assessment opportunities

If the candidate assessor is also attempting either

Assessment criteria Your work must show that you know and Learning outcomes understand: The candidate assessor can: The candidate assessor will: of the following units: current Assess occupational competence in the work sufficient environment Assess vocational skills, knowledge and understanding evidence for the above could come from a discussion with the candidate assessor about how they judged the quality of evidence. 5.2 explain how to ensure How to: that assessment interpret assessment standards/criteria decisions are:made correctly against specified match and measure evidence against criteria assessment standards/criteria valid ensure that consistent judgments are being reliable made in own practice and liaise with other fair assessors and verifiers to ensure reliability consider any possibility that individual learners are being treated differently to others in the assessment process Holistic assessment opportunities If the candidate assessor is also attempting either of the following units: Assess occupational competence in the work environment Assess vocational skills, knowledge and understanding evidence for the above could come from a discussion with the candidate assessor about how they made assessment decisions. 6. Understand own 6.1 evaluate the contribution to importance of quality the quality assurance in the fairness to individual learners assurance of assessment process

assessment

The importance of quality assurance in terms of:

- ensuring the reliability of assessment decisions
- upholding the credibility of assessment processes and decisions
- ensuring consistency

6.2 summarise quality assurance and standardisation procedures in own area of practice

Typical quality assurance and standardisation processes relevant to own area of practice or

Holistic assessment opportunities

If the candidate assessor is also attempting either of the following units:

- Assess occupational competence in the work environment
- Assess vocational skills, knowledge and understanding

evidence for the above could come from a discussion with the candidate assessor about why the quality assurance and standardization

Learning outcomes The candidate assessor will:	Assessment criteria The candidate assessor can:	Your work must show that you know and understand:	
		processes relevant to their own practice.	
	6.3 summarise the relevant procedures to follow when there are disputes concerning assessment in own area of practice	Appeals procedures relevant to own area of practice or interest.	
7. Understand how to manage information	7.1 explain the importance of following procedures for the management of	The importance of the candidate assessor completing and storing assessment records in order to:	
relating to assessment of	information relating to assessment	 provide accurate information on learner achievement 	
occupational competence		 contribute to quality assurance and standardisation processes 	
		 provide a basis for feedback to the learner and review learner progress 	
		 make available information in the event of appeals 	
	7.2 explain how feedback and questioning contributes to the assessment process	How feedback to the learner and others assists transparency of the assessment process and assists learner progression.	
		Holistic assessment opportunities	
		If the candidate assessor is also attempting either of the following units:	
		 Assess occupational competence in the work environment 	
		 Assess vocational skills, knowledge and understanding 	
		evidence for the above could come from a discussion with the candidate assessor about why they provided feedback to the learner.	
8. Understand the legal and good practice	8.1 explain legal issues, policies and procedures relevant to assessment, including those for confidentiality, health, safety and welfare	Legal requirements and the policies and procedures of own organisation and awarding organisation concerning:	
requirements in relation to		 health and safety, including learner emotional welfare 	
assessment		 confidentiality 	
		• transparency	
		 record keeping 	
		 equal opportunities and diversity 	
		 compliance with the relevant assessment strategy if assessing a qualification 	
		Holistic assessment opportunities	
		If the candidate assessor is also attempting either of the following units:	
		Assess occupational competence in the work environment	

environment

Assess vocational skills, knowledge and

Learning outcomes The candidate assessor will:

Assessment criteria

The candidate assessor can:

Your work must show that you know and understand:

understanding

evidence for the above could come from a discussion with the candidate assessor about legal, organizational and awarding organization policies and procedures that govern their practice.

8.2 explain the contribution that technology can make to the assessment process

How technology can be used to enhance the assessment process:

- video evidence of skills/performance
- recording of oral evidence
- paperless portfolio
- computer-based/on-line testing

Holistic assessment opportunities

If the candidate assessor is also attempting either of the following units:

- Assess occupational competence in the work environment
- Assess vocational skills, knowledge and understanding

evidence for the above could come from a discussion with the candidate assessor about how they used technology to enhance the assessment process.

8.3 evaluate requirements for equality and diversity and, where appropriate, bilingualism in relation to assessment

How legal and best practice requirements may have implications for the assessment process in regard to:

- gender
- disability
- race/culture/religion
- language

Holistic assessment opportunities

If the candidate assessor is also attempting either of the following units:

- Assess occupational competence in the work environment
- Assess vocational skills, knowledge and understanding

evidence for the above could come from a discussion with the candidate assessor about how they took account of equality, diversity and bilingual requirements that affect the assessment process.

8.4 explain the value of reflective practice and continuing professional development in the assessment process

How the assessor must:

- continuously reflect on their assessment practice and ensure it meets legal, organisational and awarding body requirements
- learn lessons from their assessment practice, interactions with learners, other assessors and

Learning outcomes

The candidate assessor will:

Assessment criteria

The candidate assessor can:

Your work must show that you know and understand:

- those involved in the quality assurance and standardisation processes and improve what they do
- maintain their occupational expertise by keeping up with changes in technology, working practices and standards in their sector
- maintain their expertise in assessment by keeping up-to-date with new assessment standards, requirements and methods

Holistic assessment opportunities

If the candidate assessor is also attempting either of the following units:

- Assess occupational competence in the work environment
- Assess vocational skills, knowledge and understanding

evidence for the above could come from a discussion with the candidate assessor about how they reflect on their assessment practice and maintain their occupational and assessment expertise.

Unit 302 Assess occupational competence in the work environment

Level:

3

Credit value:

6

General guidance:

This unit assesses a candidate assessor's competence in assessing the occupational competence of others. Primary evidence for the learning outcomes and assessment criteria must come from the candidate assessor assessing two real learners on two occasions in a real work environment against standards/criteria that are approved by the organisation. These standards/criteria may include national occupational standards, components of qualifications or in-house standards.

Each assessment must be a substantial but realistic and manageable piece of a learner's work.

The unit covers seven assessment methods in total. The candidate assessor must show that they have covered a minimum of three of these assessment methods in their real practice. The candidate assessor is allowed, if necessary, to provide other forms of evidence – for example through a statement or by discussion – to show how they would use the other assessment methods.

Evidence from this unit – in the form of statements and discussions – can be used as evidence for the following unit:

301: Understanding the principles and practices of assessment

Unit 302 Assess occupational competence in the work environment

Learning outcomes

The candidate assessor will:

Assessment criteria

The candidate assessor can:

Evidence

The candidate assessor must provide the following:

Where evidence is located

You can record here where your Assessment and Quality Assurance assessor can find your evidence:

- 1. Be able to plan the assessment of occupational competence
- 1.1 plan assessment of occupational competence based on the following methods:
- observation of performance in the work environment
- examining products of work
- questioning the learner
- discussing with the learner
- use of others (witness testimony)
- looking at learner statements
- recognising prior learning

Products of work showing planning for two assessments of two learners (four assessments in total), covering as a minimum across the four assessments:

- observation of performance in the work environment
- examining products of work
- questioning the learner

If the candidate assessor's planning does not include the following assessment methods:

- discussing with the learner
- use of others (witness testimony)
- looking at candidate statements
- recognising prior learning

they must show through a statement or by discussion how they would plan to use these assessment methods.

1.2 communicate the purpose, requirements and processes of assessing occupational competence to the

Observation, products of work or witness testimony

Learning outcomes The candidate assessor will:	Assessment criteria The candidate assessor can:	Evidence The candidate assessor must provide the following:	Where evidence is located You can record here where your Assessment and Quality Assurance assessor can find your evidence:
	1.3 plan the assessment of occupational competence to address learner needs and current achievements 1.4 Identify opportunities for	As in 1.1 above As in 1.1 above	
2. Be able to make assessment decisions about occupational competence	holistic assessment 2.1 use valid, fair and reliable assessment methods including: • observation of performance • examining products of work • questioning the learner • discussing with the learner • use of others (witness testimony) • looking at learner statements • recognising prior learning	Observations showing two assessments of two learners (four assessments in total). The candidate assessor must use, as a minimum, the following assessment methods during these assessments: • observation of performance in the work environment • examining products of work • questioning the learner If the candidate assessor does not include the following assessment methods: • discussing with the learner • use of others (witness testimony) • looking at candidate statements • recognising prior learning they must show through a statement or by discussion how they would plan to use these assessment methods.	
	2.2 make assessment decisions of occupational competence against	As above	

Learning outcomes The candidate assessor will:	Assessment criteria The candidate assessor can:	Evidence The candidate assessor must provide the following:	Where evidence is located You can record here where your Assessment and Quality Assurance assessor can find your evidence:
	specified criteria		
	2.3 follow standardisation procedures	As above	
	2.4 provide feedback to learners that affirms achievement and identifies any further implications for learning, assessment and progression	Observation of feedback to learners on at least one occasion.	
3. Be able to provide required information following the assessment of occupational competence	3.1 maintain records of the assessment of occupational competence, its outcomes and learner progress	Products of work in the form of assessment records completed by the candidate assessor.	
	3.2 make assessment information available to authorised colleagues	Products of work as above.	
	3.3 follow procedures to maintain the confidentiality of assessment information	Discussion or statement	
4. Be able to maintain legal and good practice requirements when assessing occupational competence	4.1 follow relevant policies, procedures and legislation for the assessment of occupational competence including those for health, safety and welfare	There must be evidence through the observations and associated products of work above that the candidate assessor has applied all relevant legal requirements – in particular for health, safety and welfare – and all relevant organisational policies and procedures.	
	4.2 apply requirements for equality and diversity and, where appropriate, bilingualism when assessing occupational competence	There must be evidence through the observations and associated products of work above that the candidate assessor has applied all relevant legal requirements for equality, diversity and, if appropriate (for example in Wales) for bilingualism, and all relevant organisational	

Learning outcomes The candidate assessor will:	Assessment criteria The candidate assessor can:	Evidence The candidate assessor must provide the following:	Where evidence is located You can record here where your Assessment and Quality Assurance assessor can find your evidence:
		policies and procedures.	
	4.3 evaluate own work in carrying out assessments of occupational competence	Discussion or statement	
	4.4 maintain the currency of own expertise and competence as relevant to own role in assessing occupational competence	Discussion or statement	

Unit 303 Assess vocational skills, knowledge and understanding

Level:

3

Credit value:

6

General guidance:

This unit assesses a candidate assessor's competence in assessing a learner's vocational skills, knowledge and understanding in contexts other than a work environment, for example in a simulated environment, in a workshop or classroom. Primary evidence for the learning outcomes and assessment criteria must come from the candidate assessor assessing two real learners on two occasions against standards/criteria that are approved by the organisation. These standards/criteria may include components of qualifications or in-house training requirements.

Each assessment must be a substantial but realistic and manageable piece of a learner's work.

The unit covers seven assessment methods in total. The candidate assessor must show that they have covered a minimum of three of these assessment methods in their real practice. The candidate assessor is allowed, if necessary, to provide other forms of evidence – for example through a statement or by discussion – to show how they would use the other assessment methods.

Evidence from this unit – in the form of statements and discussions – can be used as evidence for the following unit:

301: Understanding the principles and practices of assessment

Unit 303 Assess vocational skills, knowledge and understanding

Learning outcomes

The candidate assessor will:

Assessment criteria

The candidate assessor can:

Evidence

The candidate assessor must provide the following:

Where evidence is located

You can record here where your Assessment and Quality Assurance assessor can find your evidence:

- 1. Be able to prepare assessments of vocational skills, knowledge and understanding
- 1.1 select methods to assess vocational skills, knowledge and understanding which address learner needs and meet assessment requirements, including:
- assessments of the learner in simulated environments
- skills tests
- oral and written questions
- assignments
- projects
- case studies
- recognising prior learning

Products of work showing planning for two assessments of two learners (four assessments in total), covering as a minimum (across the four assessments three of the methods under 1.1 opposite.

If the candidate assessor's planning does not include the other methods listed in 1.1 opposite, they must show through a statement or by discussion how they would plan to use these assessment methods.

1.2 prepare resources and conditions for the assessment of vocational skills, knowledge and understanding Products of work showing preparation of resources for two assessments of two learners (four assessments in total), covering as a minimum (across the four assessments) three of the methods under 1.1 above If the candidate assessor's planning does not include the other methods listed in 1.1 above, they must show through a statement or by discussion how they would plan to use these assessment methods.

Learning outcomes The candidate assessor will:	Assessment criteria The candidate assessor can:	Evidence The candidate assessor must provide the following:	Where evidence is located You can record here where your Assessment and Quality Assurance assessor can find your evidence:
	1.3 communicate the purpose, requirements and processes of assessment of vocational skills, knowledge and understanding to learners	Observation, products of work or witness testimony	
2. Be able to carry out assessments of vocational skills, knowledge and understanding	2.1 manage assessments of vocational skills, knowledge and understanding to meet assessment requirements	Observations showing the management of two assessments of two learners (four assessments in total), covering as a minimum (across the four assessments) three of the methods under 1.1 above. If the candidate assessor's planning does not include the other methods listed in 1.1 above, they must show through a statement or by discussion how they would plan to use these assessment methods.	
	2.2 provide support to learners within agreed limitations	Observation or statement/discussion with candidate assessor.	
	2.3 analyse evidence of learner achievement	Statement/discussion corroborated where necessary by a subject expert.	
	2.4 make assessment decisions relating to vocational skills, knowledge and understanding against specified criteria	Statement/discussion corroborated where necessary by a subject expert.	
	2.5 follow standardisation procedures	Statement/discussion corroborated where necessary.	
	2.6 provide feedback to the learner that affirms achievement and	Observation of feedback to learners on at least one occasion.	

Learning outcomes The candidate assessor will:	Assessment criteria The candidate assessor can:	Evidence The candidate assessor must provide the following:	Where evidence is located You can record here where your Assessment and Quality Assurance assessor can find your evidence:
	any further implications for learning, assessment and progression		
3. Be able to provide required information following the assessment of vocational	3.1 maintain records of the assessment of vocational skills, knowledge and understanding, its outcomes and learner progress	Products of work.	
skills, knowledge and understanding	3.2 make assessment information available to authorised colleagues as required	Products of work.	
	3.3 follow procedures for the confidentiality of assessment information	Discussion or statement	
4. Be able to maintain legal and good practice requirements when assessing vocational skills, knowledge and understanding	4.1 follow relevant policies, procedures and legislation relating to the assessment of vocational skills, knowledge and understanding, including those for health, safety and welfare	There must be evidence through the observations and associated products of work above that the candidate assessor has applied all relevant legal requirements – in particular for health, safety and welfare – and all relevant organisational policies and procedures.	
	4.2 apply requirements for equality and diversity and, where appropriate, bilingualism	There must be evidence through the observations and associated products of work above that the candidate assessor has applied all relevant legal requirements for equality, diversity and, if appropriate (for example in Wales) for bilingualism, and all relevant organisational policies and procedures.	
	4.3 evaluate own work in carrying out	Discussion or statement	

Learning outcomes The candidate assessor will:	Assessment criteria The candidate assessor can:	Evidence The candidate assessor must provide the following:	Where evidence is located You can record here where your Assessment and Quality Assurance assessor can find your evidence:
	assessments of vocational skills, knowledge and understanding		
	4.4 take part in continuing professional development to ensure current expertise and competence in assessing vocational skills, knowledge and understanding	Discussion or statement	

Appendix 1 Assessment and Quality Assurance Generic Skillscan

Learner Name	Qualification Name
Date of Completion	Assessor Name

Requirement	Yes	No	Comments/Responses	Action to be taken	By whom	By when
Are you currently assessing or carrying out internal quality assurance?						
Have you been involved in assessment or quality assurance in the past? If yes – do you already have any qualifications or units or credits towards either assessment or internal quality assurance?						
Will you be assessing or carrying out internal quality assurance of a qualification? If yes – what is it called and what occupational sector is it in? If no – what criteria are you going to be assessing against e.g. in-house standards?						
Having looked at the content of the Assessment and Quality Assurance unit(s) you are going to do – are there any parts where you anticipate problems? If yes – what Learning Outcomes or Assessment Criteria do you think may be problematic?						

You n	low need to	use the Skillscan	related to the	he Level 3	Certificate in	Assessing
Comp	etence in the	e Work Environm	ent -see be	low		

Learner signatureAssessor signature

Appendix 2 Learner Skillscan

6317-33

Level 3 Certificate in Assessing Competence in the Work Environment

Learner Name	Date
--------------	------

Unit 301 Understanding the Principles and Practices of Assessment

For each of the statements below mark **Yes** or **No** with a tick or cross in the box.

Outcome 1 understand the principles and requirements of assessment

Do yo	ou already know:	Yes	No	Notes
1.1	The function of assessment in learning and development			
1.2	The key concepts and principles of assessment			
1.3	The responsibilities of an assessor			
1.4	The regulations and requirements relevant to assessment in my own area of practice			

Outcome 2 understand different types of assessment methods

Do yo	ou already know:	Yes	No	Notes
2.1	How to use different types of assessment to meet individual learner needs			
2.2	The strengths and limitations of a range of assessment methods in relation to the individual learner needs			

Outcome 3 understand how to plan assessment

Do yo	ou already know:	YES	NO	Notes
3.1	The key factors to consider when planning assessment			
3.2	The benefits of using an holistic approach to assessment			
3.3	How to apply holistic assessment when planning assessment			
3.4	The types of risks that may be involved in assessment in my own area of responsibility			
3.5	How to minimize risks through the planning process			

Outcome 4 understand how to involve learners and others in assessment

Do yo	ou already know:	Yes	No	Notes
4.1	The importance of involving the learner and others in the assessment process			
4.2	The types of information that should be made available to learners and others involved in the assessment process			
4.3	How peer and self-assessment can be used effectively to promote learner involvement and personal responsibility in the assessment of learning			
4.4	How assessment arrangements can be adapted to meet the needs of individual learners			

Outcome 5 understand how to make assessment decisions

Do yo	ou already know:	YES	NO	Notes
5.1	The meaning of the terms valid, authentic, current and sufficient when judging evidence			
5.2	How to ensure that assessment decisions are made against specified criteria and are reliable and fair			

Outcome 6 understand how your assessments contribute to the quality assurance of assessment

Do yo	ou already know:	Yes	No	Notes
6.1	The importance of quality assurance in the assessment process			
6.2	The quality assurance and standardisation procedures in your own area of practice			
6.3	The relevant procedures to deal with disputes related to assessment in your own area of practice			

Outcome 7 understand how to manage information relating to assessment of occupational competence

Do yo	Do you already know:		NO	Notes
7.1	The importance of following procedures for the management of information relating to assessment			
7.2	How feedback and questioning contribute to the assessment process			

Outcome 8 understand the legal and good practice requirements in relation to assessment

Do yo	ou already know:	YES	NO	Notes
8.1	The legal issues, policies and procedures relevant to assessment, including those for confidentiality, health, safety and welfare			
8.2	The contribution that technology can make to the assessment process			
8.3	The requirements for equality and diversity and, where appropriate, bilingualism in relation to assessment			
8.4	The value of reflective practice and continual professional development in the assessment process			

eedback and discussion	

Date	Assessor Signature
Date	Learner Signature

Unit 302 Assess occupational competence in the work environment

For each of the statements below indicate whether you carry out the activities listed - often (O), sometimes (S) or never (N). Jot down some possible evidence you could use.

Outcome 1 be able to plan the assessment of occupational competence

Are y	ou already involved in:	0	S	N	Possible evidence/difficulties
1.1	Planning assessment based on the following methods, observation, examination of products, questioning, discussions, witness testimonies, looking a statements, recognising prior learning				
1.2	Communicating the purpose, requirements and processes of assessment to the learner				
1.3	Planning assessment as appropriate to learner needs and current achievement				
1.4	Identifying opportunities for holistic assessment				

Outcome 2 be able to make assessment decisions about occupational competence

Are y	ou already involved in:	0	S	N	Possible evidence/difficulties
2.1	Using valid, fair and reliable assessment methods including, observation, examination of products, questioning, discussions, witness testimonies, looking a statements, recognising prior learning				
2.2	Making assessment decisions against specified criteria				
2.3	Following standardisation procedures				
2.4	Providing feedback to the learner that affirms achievement and identifies any further implications for assessment				

Outcome 3 be able to provide required information following the assessment of occupational competence

Are y	Are you already involved in:		S	N	Possible evidence/difficulties
3.1	Maintaining records of assessment process, its outcomes and learner progress				
3.2	Making assessment information available to authorised colleagues as required				
3.3	Following procedures for the confidentiality of assessment information				

Outcome 4 be able to maintain legal and good practice requirements when assessing occupational competence

Are y	ou already involved in:	0	S	N	Possible evidence/difficulties
4.1	Following relevant policies, procedures and legislation including those for health, safety and welfare				
4.2	Applying requirements for equality and diversity and, where appropriate, bilingualism				
4.3	Evaluating my own work in carrying out assessments				
4.4	Maintaining the currency of my own expertise and competence as relevant to my role in assessing occupational competence.				

Feedback and d	iscussion		

Date	Assessor Signature
Date	Learner Signature

Unit 303 Assess vocational skills, knowledge and understanding

For each of the statements below indicate whether you carry out the activities listed - often (O), sometimes (S) or never (N). Jot down some possible evidence you could use.

Outcome 1 be able to prepare assessments of vocaitonal skills, knowledge and understanding

Are y	ou already involved in:	0	S	N	Possible evidence/difficulties
1.1	Selecting methods to assess vocational skills, knowledge and understanding which address learner needs and meet assessment requirements including, simulation, skills tests, oral and written questioning, assignments, projects, case studies, recognising prior learning				
1.2	Preparing resources and conditions for the assessment of vocational skills, knowledge and understanding				
1.3	Communicating the purpose, requirements and processes of assessment of vocational skills, knowledge and understanding to learners				

Outcome 2 be able to carry out assessments of vocational skills, knowledge and understanding

Are	ou already involved in:	0	S	N	Possible evidence/difficulties
2.1	Managing assessments of vocational skills, knowledge and understanding to meet assessment requirements				
2.2	Providing support to learners within agreed limitations				
2.3	Analysing evidence of learner achievement				
2.4	Making assessment decisions relating to vocational skills, knowledge and understanding against specified criteria				
2.5	Following standardisation procedures				
2.6	Providing feedback to the learner that affirms achievement and any further implications for learning, assessment and progression				

Outcome 3 be able to provide required information following the assessment of vocational skills knowledge and understanding

Are y	ou already involved in:	0	S	N	Possible evidence/difficulties
3.1	Maintaining records of vocational skills, knowledge and understanding, its outcomes and learner progress				
3.2	Making assessment information available to authorised colleagues as required				
3.3	Following procedures for the confidentiality of assessment information				

Outcome 4 be able to maintain legal and good practice requirements when assessing vocational skills, knowledge and understanding

Are y	ou already involved in:	0	S	N	Possible evidence/difficulties
4.1	Following relevant policies, procedures and legislation relating to the assessment of vocational skills, knowledge and understanding, including those for health, safety and welfare				
4.2	Applying requirements for equality and diversity and, where appropriate, bilingualism				
4.3	Evaluating my own work in carrying out assessments of vocational skills, knowledge and understanding				
4.4	Taking part in continuing professional development to ensure current expertise and competence in assessing vocational skills, knowledge and understanding				

Feedback and discussion		

Date	Assessor Signature
Date	Learner Signature

Appendix 3 Recording Forms

City & Guilds has developed the following recording forms for you and your assessor to use.

Form 1 Learner and centre contact details

Record these details on the form at the beginning of the logbook or on this form.

Form 2 Learner résumé

You can use this form to record your personal details if you have not yet produced a CV.

Form 3 Expert/witness status list

This is used to record the details of people who have provided you with witness testimony.

Form 4 Assessment plan

You and your assessor will use this form to agree which units you will work on, and what type of activities you will need to complete.

Form 5 Performance evidence record

Anyone who can confirm that you have carried out an activity can use this to record what they saw

Form 6 Questioning evidence record

Your assessor can record your answers to questions on this form

Form 7 Professional discussion evidence record

This can be used by your assessor to summarise what you have said during a professional discussion

Form 8A/8B Evidence location sheets

You can use these to record where your evidence is located. 8A is portrait, 8B is landscape.

Form 9 Declaration form

This is where you and your assessor confirm that the work included is yours and that it has been completed to the required standard. You will complete one of these for each unit

Form 10A/10B Summary of achievement

This form is used to show how many units of your qualification you have completed. When you have completed all of the units and are ready to ask for your certificate, you and your assessor will sign this. 10A is portrait, 10B is landscape.

Form 1 Learner and centre details



Keep a record of relevant contact details in the space provided below:

City & Guild	ls qualifi	cation title:					
Qualification	number:				Level:		
		·					
Learner det	ails						
Name:						Signature	:
City & Guilds	s registrat	ion / unique lea	rne	r number (Ul	LN):		
Date enrolle	d with cer	ntre:					
Date registe	red with C	City & Guilds:					
Centre deta	ils						
Name:						Number:	
Contact num	nber:						
Quality assu							
Internal Qua	ality Assı	urer details					
Name:					Sig	nature:	
Contact num	nber:				Pos	osition:	
Assessor d	etails						
(1) Name:					Sig	nature:	
Contact num	nber:				Pos	sition:	
Type (please	e tick):	Work-based [Peripatetic	Ir	ndependen	t 🗌
Assessing u	nit(s):						
(2) Name:					Sig	nature:	
Contact num	nber:				Pos	sition:	
Type (please	e tick):	Work-based [Peripatetic	In	ndependen	t 🗌
Assessing u	nit(s):						

Form 2 Learner profile



If you have a CV you can use that instead of this form.	
Name:	
Place of work:	
Assessor:	
Outline of current job role:	_
Previous relevant work roles and responsibilities, including voluntary work:	
Previous relevant qualifications and training:	

Form 3 Expert / witness status list



Qualification titl	e:				
					
				written a report are include I by the witness as being	
Witness name	and signature	Status*	Professional relationship to learner**	Unit or outcomes witnessed	Date
*Witness status	categories				
				Expert Witness; 2. Occupation -expert not familiar with the s	
**Professional r	elationship to learner				
Manager = M	Supervisor = S	Colleague =	= Coll Customer =	Cus Other (please specif	fy)
Assessor signa	ture:		Date:		· · · · · · · · · · · · · · · · · · ·

Form 4 Assessment plan, review and feedback



earner name:	
ssessor name:	
nit number(s) and title(s):	
· · · · · · · · · · · · · · · · · · ·	_

This record can be used for single and multiple unit planning. Remember that all planning should be SMART – Specific, Measurable, Achievable, Realistic and Time Bound.

Date action agreed	What has to be done / What has been reviewed and the feedback / Record of judgment or outcome	Date to be done by / Date done	Learner and assessor signatures	Evidence reference

Date action agreed	What has to be done / What has been reviewed and the feedback / Record of judgment or outcome	Date to be done by / Date done	Learner and assessor signatures	Evidence reference
The abov	e is an accurate record of the discussion.	I	1	I
Learner s	ignature:	Da	te:	
Assessor	signature:	Da	ite:	

Form 5 Performance evidence record



Qualification/unit:								
Use this	Use this form to record details of activities (tick as appropriate) Evidence ref(s):							
	observed by y	our assessor						
	seen by exper			Unit number(s):				
	seen by witnes	SS						
	self / reflective	account						
recording	these. The pers	on who observed/w	e questions relating to this activity. The vitnessed your activity must sign and da	re is a separate sheet for ate overleaf.				
Unit(s)	Learning outcome(s)	Assessment criteria	Evidence					

Unit(s)	Learning outcome(s)	Assessment criteria	Evidence		
I confirm	that the evider d in the standar	nce listed is my o ds.	wn work and was carried out under the conditions and context		
Learner	signature:		Date:		
Assessor/Expert Witness* signature:Date:					
*delete a	s appropriate				
IOA siar	nature (if sample	ed).	Date [.]		

Form 6 Questioning evidence record



Unit:	Jnit:							
Learn								
	1							
Unit	Learning outcome(s)	Assessment criteria	Questions	Answers				
The a	bove is an acci	urate record of tl	ne questioning.					
Learn	er signature:			Date:				
Asses	sor signature:_			Date:				
IQA si	QA signature (if sampled):Date:							

Form 7 Professional discussion evidence record



Learne	er name:						
Assessor name:							
Unit	Learning outcome(s)	Assessment criteria	What is to be covered in the discussion	Counter ref			
Outlin	le record of di	scussion conte	nt				

Assessment decision and feedback to learner	
-	
The above is an accurate record of the discussion.	
Learner signature:	_Date:
Assessor signature:	_Date:
IQA signature (if sampled):	_Date:
. , ,	

Form 8A Evidence location sheet



Learner name:		
Unit number/title:		

	1	2	3	4	5	6	7	0	1	
					_	0	ı ,	8	9	10
										\vdash
										-
										_
										-
										-
										-
										-

^{*} Location key: P = portfolio, O = office (add further categories as appropriate)

Form 8B Evidence location sheet



Learner name:	
Unit number/title:	

Item of evidence	Loc*	Ref	Ref Link to assessment criteria (✓)																			
			1	2	3	4	5	6	7	8	9	10	11	12	13	14	15	16	17	18	19	20
																						
			+																			_
																						-

^{*} Location key: P = portfolio, O = office (add further categories as appropriate)

Form 9 Unit assessment and verification declaration



Qualification title:		
Unit number and title:		
Loomor docloration		
Learner declaration I confirm that the evidence listed for this unit is my own work.		
Toolinin that the evidence noted for this drift is my own work.		
Learner name:		
Signature:	Date:	
City & Guilds registration / unique learner number (ULN):		
Assessor declaration		
I confirm that this learner has achieved all the requirements of		
there is more than one assessor, the co-ordinating assessor for	or the unit should sign this declaration	on.)
Assessment was conducted under the specified conditions an	d context, and is valid, authentic, rel	iable.
current and sufficient.		,
Assessor name:	Data	
Assessor signature: Countersignature: (if relevant)		
(For staff working towards the assessor qualification)	Date.	
(i.e. etali ileninig terrarae are accessor quanification)		
IQA declaration		
I have internally quality assured the assessment work on this tick):	unit by carrying out the following (ple	ease
uon).		
sampling learner and assessment evidence	Date:	
discussion with learner	Date:	
observation of assessment practice	Date:	
other – please state:	Date:	
I confirm that the learner's sampled work meets the standards	specified for this unit and may be	
presented for external verification and/or certification.		
Not sampled		
I Not sampled		
IQA name:		
IQA signature:	Date:	
Countersignature: (if relevant)		
(For staff working towards the IQA qualification)		

Form 10A Summary of unit and qualification achievement



Centre name: Centre name: Centre name: Centre name: Centre number: Signatures Assessor* Learner IV* EV (if sampled) **If there is a second line assessor/IQA, both must sign. Key for types of evidence (please extend if necessary): O = Observation; Q = Questioning; P = Work products; C = Learner/Reflective account; S = Simulation; PD = Professional discussion; A = Assignments, projects/case studies; WT = Witness testimony; ET = Expert witness testimony; RPL = Recognition of prior learning The requirements have been met in all of the units/the qualification recorded above using the required assessment procedures and the specified conditions/contexts. The evidence meets the requirements for validity, authenticity, currency, reliability and sufficiency. IQA signature: Date:	Learne	er name:				-						
Centre name: Unit Title Date Types of evidence (see key) Grade achieved (ff appropriate) Assessor* Learner IV* EV (if sampled)	City &	Guilds reg	istration n	umber:		Date:						
achieved (if appropriate) Assessor* Learner IV* EV (if sampled)	Centre	e name:				Centre number:						
achieved (if appropriate) Assessor* Learner IV* EV (if sampled)												
*If there is a second line assessor/IQA, both must sign. Key for types of evidence (please extend if necessary): O = Observation; Q = Questioning; P = Work products; C = Learner/Reflective account; S = Simulation; PD = Professional discussion; A = Assignments, projects/case studies; WT = Witness testimony; ET = Expert witness testimony; RPL = Recognition of prior learning The requirements have been met in all of the units/the qualification recorded above using the required assessment procedures and the specified conditions/contexts. The evidence meets the requirements for validity, authenticity, currency, reliability and sufficiency.	Unit	Title	IQA sa	mple								
Key for types of evidence (please extend if necessary): O = Observation; Q = Questioning; P = Work products; C = Learner/Reflective account; S = Simulation; PD = Professional discussion; A = Assignments, projects/case studies; WT = Witness testimony; ET = Expert witness testimony; RPL = Recognition of prior learning The requirements have been met in all of the units/the qualification recorded above using the required assessment procedures and the specified conditions/contexts. The evidence meets the requirements for validity, authenticity, currency, reliability and sufficiency.			Date	evidence	(if	Assessor*	Learner	IV*				
Key for types of evidence (please extend if necessary): O = Observation; Q = Questioning; P = Work products; C = Learner/Reflective account; S = Simulation; PD = Professional discussion; A = Assignments, projects/case studies; WT = Witness testimony; ET = Expert witness testimony; RPL = Recognition of prior learning The requirements have been met in all of the units/the qualification recorded above using the required assessment procedures and the specified conditions/contexts. The evidence meets the requirements for validity, authenticity, currency, reliability and sufficiency.												
Key for types of evidence (please extend if necessary): O = Observation; Q = Questioning; P = Work products; C = Learner/Reflective account; S = Simulation; PD = Professional discussion; A = Assignments, projects/case studies; WT = Witness testimony; ET = Expert witness testimony; RPL = Recognition of prior learning The requirements have been met in all of the units/the qualification recorded above using the required assessment procedures and the specified conditions/contexts. The evidence meets the requirements for validity, authenticity, currency, reliability and sufficiency.												
Key for types of evidence (please extend if necessary): O = Observation; Q = Questioning; P = Work products; C = Learner/Reflective account; S = Simulation; PD = Professional discussion; A = Assignments, projects/case studies; WT = Witness testimony; ET = Expert witness testimony; RPL = Recognition of prior learning The requirements have been met in all of the units/the qualification recorded above using the required assessment procedures and the specified conditions/contexts. The evidence meets the requirements for validity, authenticity, currency, reliability and sufficiency.												
Key for types of evidence (please extend if necessary): O = Observation; Q = Questioning; P = Work products; C = Learner/Reflective account; S = Simulation; PD = Professional discussion; A = Assignments, projects/case studies; WT = Witness testimony; ET = Expert witness testimony; RPL = Recognition of prior learning The requirements have been met in all of the units/the qualification recorded above using the required assessment procedures and the specified conditions/contexts. The evidence meets the requirements for validity, authenticity, currency, reliability and sufficiency.												
Key for types of evidence (please extend if necessary): O = Observation; Q = Questioning; P = Work products; C = Learner/Reflective account; S = Simulation; PD = Professional discussion; A = Assignments, projects/case studies; WT = Witness testimony; ET = Expert witness testimony; RPL = Recognition of prior learning The requirements have been met in all of the units/the qualification recorded above using the required assessment procedures and the specified conditions/contexts. The evidence meets the requirements for validity, authenticity, currency, reliability and sufficiency.												
Key for types of evidence (please extend if necessary): O = Observation; Q = Questioning; P = Work products; C = Learner/Reflective account; S = Simulation; PD = Professional discussion; A = Assignments, projects/case studies; WT = Witness testimony; ET = Expert witness testimony; RPL = Recognition of prior learning The requirements have been met in all of the units/the qualification recorded above using the required assessment procedures and the specified conditions/contexts. The evidence meets the requirements for validity, authenticity, currency, reliability and sufficiency.												
Key for types of evidence (please extend if necessary): O = Observation; Q = Questioning; P = Work products; C = Learner/Reflective account; S = Simulation; PD = Professional discussion; A = Assignments, projects/case studies; WT = Witness testimony; ET = Expert witness testimony; RPL = Recognition of prior learning The requirements have been met in all of the units/the qualification recorded above using the required assessment procedures and the specified conditions/contexts. The evidence meets the requirements for validity, authenticity, currency, reliability and sufficiency.												
Key for types of evidence (please extend if necessary): O = Observation; Q = Questioning; P = Work products; C = Learner/Reflective account; S = Simulation; PD = Professional discussion; A = Assignments, projects/case studies; WT = Witness testimony; ET = Expert witness testimony; RPL = Recognition of prior learning The requirements have been met in all of the units/the qualification recorded above using the required assessment procedures and the specified conditions/contexts. The evidence meets the requirements for validity, authenticity, currency, reliability and sufficiency.												
Key for types of evidence (please extend if necessary): O = Observation; Q = Questioning; P = Work products; C = Learner/Reflective account; S = Simulation; PD = Professional discussion; A = Assignments, projects/case studies; WT = Witness testimony; ET = Expert witness testimony; RPL = Recognition of prior learning The requirements have been met in all of the units/the qualification recorded above using the required assessment procedures and the specified conditions/contexts. The evidence meets the requirements for validity, authenticity, currency, reliability and sufficiency.												
Key for types of evidence (please extend if necessary): O = Observation; Q = Questioning; P = Work products; C = Learner/Reflective account; S = Simulation; PD = Professional discussion; A = Assignments, projects/case studies; WT = Witness testimony; ET = Expert witness testimony; RPL = Recognition of prior learning The requirements have been met in all of the units/the qualification recorded above using the required assessment procedures and the specified conditions/contexts. The evidence meets the requirements for validity, authenticity, currency, reliability and sufficiency.												
Key for types of evidence (please extend if necessary): O = Observation; Q = Questioning; P = Work products; C = Learner/Reflective account; S = Simulation; PD = Professional discussion; A = Assignments, projects/case studies; WT = Witness testimony; ET = Expert witness testimony; RPL = Recognition of prior learning The requirements have been met in all of the units/the qualification recorded above using the required assessment procedures and the specified conditions/contexts. The evidence meets the requirements for validity, authenticity, currency, reliability and sufficiency.												
O = Observation; Q = Questioning; P = Work products; C = Learner/Reflective account; S = Simulation; PD = Professional discussion; A = Assignments, projects/case studies; WT = Witness testimony; ET = Expert witness testimony; RPL = Recognition of prior learning The requirements have been met in all of the units/the qualification recorded above using the required assessment procedures and the specified conditions/contexts. The evidence meets the requirements for validity, authenticity, currency, reliability and sufficiency.	*If there	e is a secon	d line asse	ssor/IQA, both r	nust sign.		<u> </u>					
O = Observation; Q = Questioning; P = Work products; C = Learner/Reflective account; S = Simulation; PD = Professional discussion; A = Assignments, projects/case studies; WT = Witness testimony; ET = Expert witness testimony; RPL = Recognition of prior learning The requirements have been met in all of the units/the qualification recorded above using the required assessment procedures and the specified conditions/contexts. The evidence meets the requirements for validity, authenticity, currency, reliability and sufficiency.					•							
PD = Professional discussion; A = Assignments, projects/case studies; WT = Witness testimony; ET = Expert witness testimony; RPL = Recognition of prior learning The requirements have been met in all of the units/the qualification recorded above using the required assessment procedures and the specified conditions/contexts. The evidence meets the requirements for validity, authenticity, currency, reliability and sufficiency.	Key fo	r types of e	vidence (p	olease extend i	f necessary):							
The requirements have been met in all of the units/the qualification recorded above using the required assessment procedures and the specified conditions/contexts. The evidence meets the requirements for validity, authenticity, currency, reliability and sufficiency.	PD = P	Professional	discussion	; A = Assignmer	nts, projects/cas	e studies; WT =			,			
assessment procedures and the specified conditions/contexts. The evidence meets the requirements for validity, authenticity, currency, reliability and sufficiency.		Apert withes	3 (CStillion)	y, IXI L - IXCCO9	milion of prior ice	arriirig						
IQA signature: Date:	asses	sment proc	edures ar	nd the specifie	d conditions/co	ntexts. The ev						
	IQA si	gnature:					Date:					

Form 10B Summary of unit and qualification achievement



Learner n	ame:			Signature: Date:							
Centre na	me:			Centre number:							
Unit	Title	IQA sam	ple	Grade		Signatures					
		Date	Types of evidence (see key)	achieved (if appropriate)	Assessor*	Learner	IQA*	EV (if sampled)			
	pes of evidence tend if necessary):	discussion;	tion; Q = Questioning; P = nents, projects/case studie	•		·	•				
*If there is	a second line assessor/IC	QA, both must sign									
conditions	contexts. The evidence	ce meets the req	ts/the qualification recorde uirements for validity, auth	nenticity, curre	ncy, reliability and	d sufficiency.	·				
IQA signa	ture:			Date:							

Appendix 4 Summary of City & Guilds assessment policies

Health and Safety

All centres have to make sure that they provide a safe and healthy environment for training, including induction and assessment. City & Guilds external verifiers check this when they visit assessment centres.

You are responsible for making sure that you understand, and comply with, the Health and Safety practice and policies in the workplace where you will be assessed. Your assessment may be stopped if you do not comply, and your assessor will explain the problem to you. You may need to retake your assessment at a later date.

Equal Opportunities

Your centre will have an equal opportunities policy. Your centre will explain this to you during your induction, and may give you a copy of the policy.

City & Guilds equal opportunities policy is available from our website **www.cityandguilds.com**, City & Guilds Customer Relations Team or your centre.

Access to assessment

City & Guilds qualifications are open to all learners, whatever their gender, race, creed, age or special needs. Some learners may need extra help with their assessment, for example, a person with a visual impairment may need a reader. If you think you will need alternative assessment arrangements because you have special needs, you should discuss this with your centre during your induction, and record this on your assessment plan. City & Guilds will allow centres to make alternative arrangements for you if you are eligible and if the qualification allows for this. This must be agreed before you start your qualification.

City & Guilds guidance and regulations document *Access to assessment and Qualifications* is available on the City & Guilds website **www.cityandguilds.com**, from the City & Guilds Customer Relations Team or your centre.

Complaints and appeals

Centres must have a policy and procedure to deal with any complaints you may have. You may feel you have not been assessed fairly, or may want to appeal against an assessment decision if you do not agree with your assessor. These procedures will be explained during induction and you will be provided with information about the Quality Assurance Co-ordinator within your centre who is responsible for this.

Most complaints and appeals can be resolved within the centre, but if you follow the centre procedure and are still not satisfied you can complain to City & Guilds. Our complaints policy is on our website **www.cityandguilds.com** or is available from the City & Guilds Customer Relations Team or your centre.

City & Guilds

Believe you can



www.cityandguilds.com

Useful contacts

UK learners	T: +44 (0)844 543 0033
General qualification information	E: learnersupport@cityandguilds.com
International learners	T: +44 (0)844 543 0033
General qualification information	F: +44 (0)20 7294 2413
	E: intcg@cityandguilds.com
Centres	T: +44 (0)844 543 0000
Exam entries, Certificates,	F: +44 (0)20 7294 2413
Registrations/enrolment, Invoices, Missing or late exam materials, Nominal roll reports, Results	E: centresupport@cityandguilds.com
Single subject qualifications	T: +44 (0)844 543 0000
Exam entries, Results, Certification, Missing	F: +44 (0)20 7294 2413
or late exam materials, Incorrect exam	F: +44 (0)20 7294 2404 (BB forms)
papers, Forms request (BB, results entry), Exam date and time change	E: singlesubjects@cityandguilds.com
International awards	T: +44 (0)844 543 0000
Results, Entries, Enrolments, Invoices,	F: +44 (0)20 7294 2413
Missing or late exam materials, Nominal roll reports	E: intops@cityandguilds.com
Walled Garden	T: +44 (0)844 543 0000
Re-issue of password or username, Technical	F: +44 (0)20 7294 2413
problems, Entries, Results, e-assessment, Navigation, User/menu option, Problems	E: walledgarden@cityandguilds.com
Employer	T: +44 (0)121 503 8993
Employer solutions, Mapping, Accreditation, Development Skills, Consultancy	E: business@cityandguilds.com
Publications	T: +44 (0)844 543 0000
Logbooks, Centre documents, Forms, Free literature	F: +44 (0)20 7294 2413

If you have a complaint, or any suggestions for improvement about any of the services that City & Guilds provides, email: **feedbackandcomplaints@cityandguilds.com**

Published by City & Guilds 1 Giltspur Street London EC1A 9DD T +44 (0)844 543 0033 F +44 (0)20 7294 2413 www.cityandguilds.com

City & Guilds is a registered charity established to promote education and training