

USPSA CLASSIFICATION MATCHES

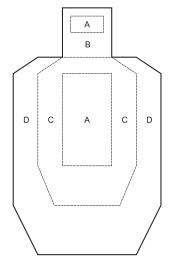


CONTENTS AND INSTRUCTIONS

This manual contains the courses and forms to be used by affiliated clubs for 2013 and beyond. It is essential for clubs to return results to USPSA headquarters RAPIDLY in order to make the system work properly. Results submitted more than 30 DAYS after the match may not be given activity credit.

About the 2013 Edition	. 2
Administration of the USPSA Classification Program	. 3
How The Classification System Works	
Level I Match Activity Report	10
Level I Match Activity Report (with Classifier)	11
Level I Special Match Activity Report	12
Level II Match Activity Report	13
Level II Match Activity Report (with Classifier)	14
Level III Match Activity Report	15
Application for Level II or Level III Match	16
Classifier Summary Sheet—Open	17
Classifier Summary Sheet—Limited	19
Classifier Summary Sheet—Limited 10	21
Classifier Summary Sheet—Production	23
Classifier Summary Sheet—Revolver	25
Classifier Summary Sheet—Single Stack	27
Classifier Stages	226
Classifier Index	227

The Metric Target



With some exceptions, all classifier courses in this book must use only the Metric target that is shown at left. At the time this book was first printed, the Metric target was the only target authorized for use in the United States Region for classification courses, and the basis for the high hit factors. Substituting any other target for the targets designated in the classifier descriptions will invalidate the scores.

Exceptions to this are the following classifiers which use the Classic target. CM06-05 Fluffy's Revenge 2, CM08-02 Steeler Standards, and CM09-06 Quad Standards 2.

ABOUT THE 2013 EDITION OF THE USPSANATIONAL CLASSIFICATION COURSE BOOK

This edition of the USPSA National Classification Course Book is meant to be the last one for a while. The Area Championships have become quite successful matches, and it was felt that demanding that they provide two classifier stages per match was not fair to the organizers. We, therefore, went back through some of the old and some of the current courses to come up with what we felt were proven courses. The USPSA board of directors has elected to remove the restrictions on what stages may be used during a specific year. This allows the clubs to use any of the 63 stages within this book at any time. This should help the indoor clubs to come up with enough courses to choose from for their affiliation requirements.

You will recognize some of the classic stages of years gone by, as well as some of the current ones. Many have been refurbished. The freestyle concept has been removed which was necessary for the classification system to work. To compare your scores with the best in the country, or the world for that matter, you have to have the stages set up the same, and each competitor must be made to shoot the stage the same way. I believe we have provided the clubs with the material in this book to accomplish this fairly.

Successful administration of the classification system begins at the club level. This includes confirming that the stages are set up and competed as designed. As part of those administrative duties, scores must be submitted to the Sedro Woolley office in a timely fashion. To do otherwise is to be unfair to our members.

There were many who put several hours into making this issue the quality that it is. I would like to personally thank them here. Roger Maier put countless hours into the stage designs as well as the score sheets. The instructors of NROI also contributed with the critiquing of the stages, and then a second critiquing. It is a tedious job going over stages checking for correct verbiage, target layouts, penalties, etc. My thanks to them: Mike Braun, Arnie Christianson, John Hurst, Steve Kalamen, Bill Kehoe and Jay Worden. Another thank you goes out to all of you who I know will administer these classification courses of fire consistently and fairly for all competitors because without your help, all the previous work is lost.

I wish you all the success and enjoyment of belonging to the best action shooting organization going.

Respectfully,

John Amidon Director NROI Vice President USPSA

United States Practical Shooting Association

ADMINISTRATION OF THE USPSA CLASSIFICATION PROGRAM

Every possible effort has been made to ensure that all the stages in this book are "game proof." The courses have been repeatedly reviewed by many people with hundreds of years of combined practical shooting and course design experience. These include Range Officers, Chief Range Officers, Range Masters, Range Master Instructors, and the Director of the National Range Officers Institute. The nature of the project is such that there are probably undetected errors in spite of all that effort. In most cases the intent of the course will be obvious. USPSA requests that you honor that intent.

Practical shooting is distinct from other shooting disciplines in that the responsibility for determining the best, safe solution to the problem presented by a course of fire is the competitor's. In other words, practical shooting intends to test the ability to think in addition to testing the ability to shoot rapidly and accurately. That intent is formalized in the Practical Shooting Handbook, in which IPSC 1.1.5 says, "IPSC matches are freestyle." It is, however, necessary to establish an exception in the case of the classification system. The classification system is able to determine a competitor's accuracy and speed as those abilities are quantifiable. The system is not able to measure the ability to "game" a stage as those intangible skills are not quantifiable. If competitors are allowed to outsmart the classification course designer the results are meaningless.

The primary responsibility for honoring this concept of fairness as it applies to the classification system lies with the competitor. The secondary responsibility is that of the match directors and range officers to ensure that the stages are run properly. If the stage description leaves any doubt as to the proper procedure, please call the office for clarification before the match.

In circumstances where target heights are not specified, use the standard measurement of 5 feet high at shoulders. For shooting boxes that do not include dimensions, use boxes that are 3 feet by 3 feet. Poppers placed in front of paper targets are 4 feet from the rear target unless otherwise specified. Again, if there is any doubt, call the USPSA office for clarification.

Administration

Each affiliated club may conduct classification stages as a part of their competitive program. Your club simply

picks any one of the classifier courses from this classifier book and includes that stage with others of your own design for your match. Your club runs the course selected and sends the results to USPSA Headquarters within 30 days of the match. Only one classifier may be run each month unless the club has received permission to run a Level I Special. If your club cannot run events in the winter because of bad weather, etc., you may postpone your regular club events until later in the year; however, your club must conduct and report a minimum of eight matches per year, three of which must be classifier matches. A club may turn in a maximum of 12 regular club events for each division for activity credits in one year. Please note that there is no provision for running a classifier as a separate side event. Any match where a classifier is run is a classifier match, and fees are paid accordingly.

When your club holds a classification match, send a Classifier Match Activity Report with a breakout for each division, all of the division Summary Sheets, the activity credit fee check to USPSA, and, if applicable, a copy of the Level I Special Match Application signed by the section coordinator or club president IF the club is independent. Clubs no longer need to send the score sheets to USPSA, but they should hang on to those score sheets for at least six months in case there are questions. Fees are to be paid for all shooters, not just USPSA members. Users of EzWinScore can generate all the necessary reports by selecting Reports - USPSA Activity Report from the main menu. Remember to print both the Activity Report and Classifier Reports by clicking the appropriate radio buttons at the top of the USPSA Reports form.

Clubs can also choose to upload their activity reports through the USPSA web site, and to pay the fees either by credit card or by mailing a check to USPSA headquarters.

Running A Special Classifier

Twice a year, a club may run a Level I Special match. This match consists of two to a maximum of six classifier courses selected from this National Classification Course Book. The number of classifiers that can be run at a Level I Special match was increased from four to six on June 1,2006. Clubs should let their section coordinators know

when they plan to hold a Special Classifier so any conflicts with other clubs in the section can be resolved.

A Special, when run within a regular club match, will allow a shooter to get up to six scores toward his classification—one regular course of fire and five Special courses of fire. Applications without your section coordinator's signature will be returned for that signature.

When a club runs a Special together with a club match, no activity credit will be credited toward Nationals slots for the Special Classifier courses. Activity credit will be given for the club match and one regular classifier course of fire.

About Your Club Code

Your club code is made up of two elements, letters and numbers. The letters signify the section to which your club belongs, e.g. "NW" is the Northwest Section, "GA" is the Georgia Section. "IPSC" is used for clubs that do not belong to a section. The two digits following the letters are your club's identification number. If your club's identification number is less than 10, it must be preceded by a zero, e.g. "03." When you enter your club code into EzWinScore, do not separate the letters from the numbers with a space or add extra numbers. For example, "NW03" is correct; "NW 03" is not correct, nor is "NW003" or "NW3" or "NW-03." By entering the correct club code and full club name into EzWinScore, you can help USPSA ensure that your club receives the credit it is due and that the competitor's scores are entered with the correct club designation. Typing out your club's full affiliated name is important.

The classifier web upload system requires club codes to be entered into EzWinScore correctly. If you receive an error using the upload system, first check to see if your club code is correct.

If you don't know what your club code is, you can find it at the top of the quarterly Activity Credit report that USPSA mails to your club, or you can call USPSA headquarters at (800) 995-5646. You can also use the Club Finder on the USPSA web page to search for your club.

Entering Classifier Scores In EzWinScore

EzWinScore allows stats officers to register competitors multiple times for classifier purposes. These reregistrations can be for reshooting a classifier in the same division, or for shooting the classifier in a different division. When a competitor is re-entered, EzWinScore will flag the second and subsequent registrations as re-entries because rule 6.2.4 states that only the first gun shot can be used for the match score; all other entries do not count for match placement. However, the USPSA board of directors approved a U.S. rule (US 6.2.4) that provides an exception for Level 1 matches only. Whether to allow

reshoots to count for match score is a match director decision.

EzWinScore version 4.00 had modified the re-entry flag, so it is possible to change the reentry flag in the event of an error. See the EzWinScore help file for a more detailed discussion of this topic.

Classification Verification For Match Directors

Match directors who need to verify the classifications of shooters who have registered for a major match can fax the match registration list, or send it via an email attachment, to the national office at least three working days before the match. USPSA will check the classifications and membership expiration dates and return the list to the match director with any changes prominently noted. This is a service provided to clubs to help them ensure that competitors are competing in the correct classes.

Stats officers can also use a tool built into EzWinScore for verifying classifications. To use this feature, download a text file from the EzWinScore Support web page at www.uspsa.org/ezwinscore. This file is found on the Classification Files page and is called ez class update.txt. A zip file is also available for faster download if you have a zip manager program installed on your computer. After downloading this file to your computer, unzip the file to a temporary directory if you downloaded the zip file, and start EzWinScore. Click Match -> Update Classifications from the EzWinScore menu. The next step is to import the data from the text file into EzWinScore using the Import button. You will be asked to point to the file you downloaded. After clicking the Open button, the data will be imported. This data will remain available until you import a new file. At this point, you have the option to update either the match database or the master database, or both in succession.

EzWinScore version 4.00 does a better job of finding and correction errors in USPSA numbers. It is still not possible for the program to correct numbers if the member has changed to a different number series. For example, changed from annual membership to life membership. If a match is not found, EzWinScore will change any classification to U. It is likely that you will have to correct membership prefixes and run the classification routine a second time.

Submitting Classifier Scores By Web

Beginning in 2003, USPSA began accepting classifier scores through the USPSA web site at www.uspsa.org.

The special text file is created by clicking the Web File command button on the USPSA Reports form. (Reports menu - Activity Report menu item) The text file will be created with a unique file name combining the club

code and match date. This file will be created in the directory established by the "Location to save output files" setting on the Match Information form.

To upload your classifier files, go to the Club Support page of the USPSA web site and click on the Classifier Upload link. Please note that page names and links may be different from those stated in this description. Authorized uploaders can then log in to upload the file created above. Click the browse button to find the file on your computer, then enter your email address. If you choose to pay by credit card, your submission will be processed after your credit card is charged the amount shown for activity fees. If you choose to pay by check, you will need to write the classifier transaction number on your check and mail it to USPSA, 872 North Hill Blvd, Burlington WA 98233. When your check with the transaction number is received, the classifier submission will be processed and the scores entered.

The EzWinScore help file has a more complete topic on how to submit classifiers throught the web site.

Activity Credit Fees

Level I Match - without classifier

\$1.50 per registered competitor per division.

Level I Match - with classifier

3.00 per registered competitor per division.

Level I Special match

with 2 classifier stages

\$4.00 per registered competitor per division. with 3 classifier stages

\$5.00 per registered competitor per division. with 4 classifier stages

\$6.00 per registered competitor per division. with 5 or 6 classifier stages

\$6.50 per registered competitor per division.

Level II Match - without classifier

\$2.50 per registered competitor per division.

Level II Match - with classifier

\$4.00 per registered competitor per division.

Level III Match - with up to 2 classifiers

\$5.00 per registered competitor per division.

HOW THE SYSTEM WORKS

What Is It?

A system for grading practical shooters was first proposed by Jeff Cooper at the second IPSC World Meeting in Rhodesia (now Zimbabwe) in 1977, but it wasn't until 1985 when Dave Stanford proposed the specifics of such a system to the USPSA board of directors that a large number of shooters could be classified from a common database.

The USPSA classification system enters thousands of scores each month and manages more than 10,000 classified members in five competitive divisions. Many of our members do not have a full understanding of the system and how it works. USPSA hopes that this article will increase that understanding.

Hit Factors and Maximum Hit Factors

Members are awarded a class based on a series of percentages that are calculated for them. Each percentage is the score (hit factor) they shoot on a specific stage divided by the maximum hit factor used for that stage. The maximum hit factors are derived from the scores of the top shooters. Since these top shooters can, and sometimes do, make changes in their equipment or technique, the maximum hit factors need to changed as well. For instance, a member's hit factor of 5.64 on a given stage may represent 63 percent of the stage

maximum at the time it is entered, but some time later may represent only 59 percent if the top shooters have forced a change in the stage maximum. The member's score will remain as entered as it is not possible for the staff to recalculate every member's hit factor for the stages that have changed, but all subsequent scores will be calculated based on the new maximum hit factor.

Classification Bracket Percentages

Grand Master	95 to 100%
Master	85 to 94.9%
A	75 to 84.9%
В	60 to 74.9%
C	40 to 59.9%
D	2 to 40%

Earning A Classification

To become classified, a member must have at least four valid scores from different classifier courses in the USPSA database. If more than four scores are in the database when the averages are calculated, the best four of the most recent six valid scores will be used. Any scores in excess of the most recent six valid scores are not used for the initial classification. Those scores over the most recent six *may* be used at the next monthly reclassification if they are within the most recent eight scores.

It is important to note that for INITIAL classifications ALL scores greater than 2 percent will be used to determine a classification. These scores will be continued to be used until they are bumped from the most recent eight scores in use by higher VALID scores. What this means is that even if a higher score is entered, but is flagged with a B or a C, the lower score will be considered valid and be included in the member's current percentage.

Most of the scores will come from classifier courses set up by USPSA-affiliated clubs. The clubs are responsible for setting up these stages according to exact specifications and for administering them uniformly. They are part of the club's monthly match, are included in the calculation of the match results, and are submitted for national classification of the member. According to USPSA board policy, members participating in matches which contain a classifier stage may be allowed to repeat that stage at the convenience of match officials, but this is for classification purposes only. The first score of the classification stage must be used to calculate match standings, but the best single run of the classification stage may be sent in for classification.

Within 30 days of the match, the clubs must send in a classification report, which can be generated automatically by the USPSA EzWinScore program, and \$3.00 per *competitor* per division to cover costs of the administering the classification system. In addition, the \$3.00 fee is due for each division regardless of whether the competitor shot all stages or just the classifier stage.

All valid classification scores received at National Headquarters by the 10th of each month are entered into the computer before the classification program calculates averages, unless there is a problem with the paperwork submitted by the club. For an understanding of what constitutes a valid score, read the section on the "Flagging System" on page 7. After the scores have been entered and verified as correct, the computer calculates a current average for those who have become eligible for a classification and generates a classification card. These cards are mailed out around the 15th of the month.

Reclassification

USPSA currently classifies previously unclassified members as well as reclassifies members on a monthly basis. Whereas new classifications are based on the best four of the most recent six scores in the system, reclassifications are based on the best six of the most recent eight valid scores in the system. Beginning in June 2006, a reclassification would occur if there were only five scores on record. In this event, all five scores would be averaged. If the member's current average is in a higher classification bracket, the member is moved to that class. Members may also request to be moved to a higher class,

not including Grand Master. The member must comply with the same requirements for requesting to be moved down in class.

Moving Down In Class

Members may request to be moved to a lower class because of age or injury. The member must send a letter stating the reasons for reclassification to a lower class along with a letter from the club president or section coordinator endorsing the request. After the request has been received, the member's scores will be checked to see whether there are any recent scores that indicate the member is properly classified.

The member will be notified of the decision in writing, and if the request is granted, a new classification card will be sent.

Please note that even if a member's current average drops into a lower classification bracket, the member will not automatically be reduced in class.

The Revolving Window

It is important to understand what is meant by "the most recent eight valid scores." Because the system is based on using the most recent scores submitted for a member, the scores are sorted by the match date in descending order. For Level I Specials, which result in up to six scores being entered for a given date, the scores are sorted by the course percentage in descending order. This puts the highest score shot on that day at the top and the lowest at the bottom.

As each new score is entered for a member, an older existing score is "bumped out" of the most recent eight scores. An exception to this is when a club submits scores so late that the scores are already older than the most recent eight in the system. Even though these scores are entered into the database, they will not be used for classification purposes because they are no longer within the most recent eight "window."

Sometimes it is difficult to determine what scores were used for a member's current average. Part of the difficulty lies in the fact that by the time the question is asked, more scores have been added to the database and the list no longer looks the same as when the calculating routine was run. It then becomes necessary to look at the dates the scores were entered into the database. Any score entered after the date upon which a new current average was calculated must be excluded when selecting the most recent eight scores. The averages are not always calculated on the same day each month, but the calculation usually occurs somewhere from the 11th through the 14th of a month. USPSA does not resume entering scores until after the 15th of the month. Knowing this, a member can figure out which scores were in the database when the average was calculated.

In addition to the sorting order, scores are evaluated and flagged to indicate whether they are valid scores.

The Flagging System

In the past, range officers were allowed to cross out classifier scores if they believed the score was not representative of the shooter's skills. Crossing out scores is no longer allowed, and the USPSA classification system database has been programmed to recognize invalid scores. All submitted scores will be entered into the database; however, invalid scores will be "flagged" to indicate that they will not be used to calculate percentages. Scores flagged with "Y" were used to calculate the member's current average.

The first three flags—A, B, and C—are assigned when the score is entered into the computer. The remaining flags are assigned when the monthly classification program is run. The flags are:

- A Scores that are more than 15 percent above the member's classification bracket may be given an "A" flag and not used for classifications. Reasons for assigning an "A" flag include seeing evidence that the stage was not set up or run correctly, or if all the member's scores on file are significantly lower than the one being entered. For example, if a C-class shooter has no scores higher than 65 percent, it is likely that a 95 percent score will be flagged with an "A." This is done to prevent the member from being moved to a class higher than the member can reasonably be expected to perform.
- B Scores that are more than 5 percent below the bottom of the member's classification bracket (e.g. a 54 percent score for a B-class member), or less than 2 percent of the stage maximum are flagged with "B."
- C Scores that are more than one class below the member's highest classification in any other division are flagged with "C." For example, if a member with an 'A' classification in Open division submits a C-class score in Limited division, the score will be assigned a "C" flag. An exception to this is if the member has not established a classification in a division. If a member is not classified in a division, all scores higher than 2 percent will be entered in that division until a classification is earned. However, if the resulting classification is more than one class below the other division's classification, the member will be automatically moved to the classification bracket that is one class below the other division.
- D The lower scores for classifier courses that have been shot more than once and are within the most recent eight are flagged with "D." Only the highest score will be used for classification. If the highest score is older, the lower scores "D" flag may be replaced with another flag. It is possible that the lower score may even be reflagged with "Y" after the higher score moves beyond the most

recent eight and used to calculate the current average if the score is one of the highest six scores.

- E Scores that are no longer within the most recent eight (six for initial classifications) are flagged with "E." If a member earns an initial classification with more than six scores in the database, the seventh score and any additional are flagged with "E." If no additional scores are entered before the quarterly reclassification, the seventh and eighth scores will be reflagged based on the "best six of the most recent eight" criteria. Scores flagged with "E" will be removed from the system periodically to keep the sizes of the databases to manageable proportions.
- F Scores that are the two lowest scores of those being considered for classification purposes, six for initial classifications and eight for reclassifications, are flagged with "F."
- Y Scores that were used to calculate the latest current average are flagged with "Y." Scores flagged with Y may later be changed to other flags depending on the criteria already mentioned above. For example, if a member shoots a classifier a second time and the new score is higher than the previously entered hit factor, the previous score will be given a "D" flag at the next calculation if both are still within the most recent eight.

No flag - Scores that have been entered since the last time the classification system was run are not given a flag if they appear to be valid, i.e. the data entry routine did not assign an "A," "B," or "C" flag. These scores have not yet been evaluated by the classification routine and will be assigned the appropriate flag the next time averages are calculated.

Your Scores On The Web Page

Members who want to verify their classifications may call the national office or check their scores on the USPSA web page at http://www.uspsa.org. Please remember that the classification data shown on the web page is updated once a month, usually about the 12th to the 15th of the month. This is not live data. The main reason is that the contents of the score databases in Sedro Woolley are never static. Scores are entered every day by hand, except between the 11th and 15th of a month when the calculating routines are run and reports generated. It is also during that period that data is transmitted to the USPSA web site. After the data is placed on the web server, a program runs during the night to update the web pages and classifier data for members. Since the data entry is still, for the most part, a manual process, mistakes occasionally are made. Staff members run through a list of procedures at the end of each data entry cycle to ensure that the mistakes are removed before the classification averaging routine is run. In addition, club presidents and

section coordinators send in requests to have scores moved from one division to the other because a mistake was made at some point in the match registration. Because it is important that the members see only the correct data, a monthly snapshot is made and presented on the web page.

USPSA staff members frequently receive phone calls or e-mail from members asking why a particular score does not appear on the web page. Usually this is because the club had not submitted the match results before the snapshot was made and sent to the webmaster. Those scores should appear the next month unless the club is having problems submitting results. Another reason is that members sometimes don't give clubs their membership numbers or let them know that their numbers have changed. With the popularity of the three-year and five-year memberships, scores are sometimes missed. If the membership number is not known, scores cannot be entered.

Scores From Major Matches

A shooter's performance in larger matches and tournaments may also be used to help establish a classification. In order for overall scores from a Level II or Level III match to be entered as a classifier, the match director must submit an Application for Level II or Level III match with the "Results for Classification" check box marked. Please note that there is no guarantee that the overall results will be used. As a minimum requirement, the results and competitor list will be reviewed at the USPSA office to determine whether enough top shooters completed the match and performed at a level high enough to be considered a national standard.

If the match is determined to have satisfied all of the requirements, the final score of the match may be entered as a classification score for each shooter. Each division is evaluated based on this criteria so it may be possible for scores from one division to be used while the other division is not.

Level II and Level III matches also may contain classification stages taken from the National Classification Course Book; however, the match director does need to submit the classification report which is generated by the EzWinScore program. Stats officers can program EzWinScore to calculate the correct activity fees for the

various levels of USPSA matches when setting up the match on the computer. Select **Setup - Match Info**, then select the appropriate match type from the drop-down list. Fees for classifier stages are established when the stage is defined. Beginning with EzWinScore version 2.00, classifier files have been pre-defined for you. When defining a stage, set the Classifier drop-down list to Yes to display an additional listing of all authorized classifier stages. If the classifier stage you want to shoot is not listed, it is no longer authorized for use.

In addition, if the competitor shoots an Area Championship or major tournament and wins first or second in a class higher than his or her current classification, the member may be promoted to that higher class, except for Grand Master.

What The System Measures

Many shooters use the classification system as if it were a huge postal match. Their goal is to obtain an Master or Grand Master classification, and they can get discouraged when they see their percentage changing from time to time.

Recently, some members have come to believe that the system was intended to indicate the highest performance level they could reach. Unfortunately, it is a simple matter for members to shoot a particular classifier over and over until they achieve as high a score a possible, then they send that score in to be used. This results in a classification that does not reflect reality, and in most cases, members who have done this cannot realistically compete at that higher level.

It is understood that anyone can do poorly on a classifier stage for various reasons, and this is why the USPSA board of directors has allowed members to reshoot a classifier stage for classification purposes. This permission should not be construed to mean that members can shoot classifier stages repeatedly until they have a score they like. The integrity of the classification system is at stake.

What the system was really designed and meant to show is how well a member can perform on a regular basis so that they can compete against shooters of their own relative skill level. It adds to the fun and excitement of practical shooting, the greatest shooting sport going!



LEVEL I MATCH ACTIVITY REPORT




(No Classifier)

PLEASE RETURN RESULTS WITHIN 30 DAYS OF HOLDING THE MATCH

Use this form for your monthly matches. Make check payable to USPSA. Please do not include payments for memberships or other items with this check. There will be a \$20 handling fee for all returned checks. Send the originals of the Activity Reports to USPSA. Send a copy to your Section Coordinator.

CLUB CODE:	_ CLUB NAME:	
MATCH DATE:		
OPEN DIVISION Registered competitors	MATCH FEES x \$1.50	Enter the number of registered USPSA members and registered non-USPSA members by division on the lines below. USPSA membersNon-USPSA members
LIMITED DIVISION Registered competitors	MATCH FEES x \$1.50	USPSA MembersNon-USPSA members
LIMITED 10 DIVISION Registered competitors	MATCH FEES x \$1.50	USPSA membersNon-USPSA members
PRODUCTION DIVISION Registered competitors	MATCH FEES x \$1.50	USPSA membersNon-USPSA members
REVOLVER DIVISION Registered competitors	MATCH FEES x \$1.50	USPSA membersNon-USPSA members
SINGLE STACK DIVISION Registered competitors	MATCH FEES x \$1.50	USPSA membersNon-USPSA members
	Total Activity Fees	
	ling, together with the overall results ting match fees of \$1.50 per register	

SEND TO: USPSA, 872 North Hill Blvd, Burlington, WA 98233



LEVEL I MATCH ACTIVITY REPORT




(With Classifier)

PLEASE RETURN RESULTS WITHIN 30 DAYS OF HOLDING THE MATCH

Use this form for your monthly matches. Make check payable to USPSA. Please do not include payments for memberships or other items with this check. There will be a \$20 handling fee for all returned checks. Send the originals of the Activity Reports to USPSA. Send a copy to your Section Coordinator.

CLUB CODE:CL	UB NAME:	
MATCH DATE:	CLASSIFIER # (if a	applicable)
		Enter the number of registered USPSA members and registered non-USPSA
OPEN DIVISION	MATCH FEES	members by division on the lines below. USPSA members
Registered competitors	x \$3.00	Non-USPSA members
LIMITED DIVISION	MATCH FEES	
Registered competitors	x \$3.00	USPSA Members Non-USPSA members
Registered competitors	x \$5.00	Non-USPSA members
LIMITED 10 DIVISION	MATCH FEES	USPSA members
Registered competitors	x \$3.00	Non-USPSA members
PRODUCTION DIVISION	MATCH FEES	USPSA members
Registered competitors	x \$3.00	Non-USPSA members
REVOLVER DIVISION	MATCH FEES	USPSA members
Registered competitors	x \$3.00	Non-USPSA members
SINGLE STACK DIVISION	MATCH FEES	TIODO A
	x \$3.00	USPSA members
Registered competitors	x \$5.00	Non-USPSA members
Г	Total Activity Fees	
	together with the overall resumatch fees of \$3.00 per regist	lts, a check payable to USPSA for tered competitor per division.

SEND TO: USPSA, 872 North Hill Blvd, Burlington, WA 98233



LEVEL I SPECIAL MATCH ACTIVITY REPORT




PLEASE RETURN RESULTS WITHIN 30 DAYS OF HOLDING THE MATCH

Use this form for your Level I Special matches. Make check payable to **USPSA**. Please do not include payments for memberships or other items with this check. There will be a \$20 handling fee for all returned checks. Send the originals of the Activity Report to USPSA. Send a copy to your Section Coordinator.

CLUB CODE:	CLUB NA	AME:			
MATCH DATE:					
Classifier Courses: CM	CM	CM	CM	CM	CM
	is \$4, three cla	sifier stages, the assifiers is \$5, fo 6, and five or six	ur	members and reg	r of registered USPSA gistered non-USPSA sion on the lines below
OPEN DIVISION	M	ATCH FEES		USPSA	
Registered competitors		x fee \$			SPSA members
LIMITED DIVISION Registered competitors	M	ATCH FEES x fee \$		USPSA	Members SPSA members
LIMITED 10 DIVISION	M	ATCH FEES		USPSA	members
Registered competitors		x fee \$			SPSA members
PRODUCTION DIVISION	M	ATCH FEES		USPSA	members
Registered competitors		x fee \$		Non-U	SPSA members
REVOLVER DIVISION	M	ATCH FEES		USPSA	members
Registered competitors		x fee \$		Non-U	SPSA members
SINGLE STACK DIVISION	M	ATCH FEES		USPSA	members
Registered competitors		x fee \$		Non-U	SPSA members
	Total Acti	ivity Fees			
\$UBMITTED — I am including \$, representing stages, \$5 per registered competi stages, or \$6.50 per registered co	g match fees of tor per division	\$4 per registern if we ran three	red competite e classifier s	or per division if vatages, \$6 if we ran	we ran two classifier four classifier

SEND TO: USPSA, 872 North Hill Blvd, Burlington, WA 98233

enclosed the signed Level I Special Match Application. (See page 9.)



LEVEL II MATCH ACTIVITY REPORT



(No classifier)

PLEASE RETURN RESULTS WITHIN 30 DAYS OF HOLDING THE MATCH

Use this form for your Level II match. Make check payable to USPSA. Please do not include payments for memberships or other items with this check. There will be a \$20 handling fee for all returned checks. Send the originals of the Activity Reports to USPSA. Send a copy to your Section Coordinator.

MATCH TITLE:	·	MATCH DATE:
CLUB CODE: CLUB	NAME:	
OPEN DIVISION	MATCH FEES	
Registered competitors	x \$2.50	
LIMITED DIVISION	MATCH FEES	
Registered competitors	x \$2.50	
LIMITED 10 DIVISION	MATCH FEES	
Registered competitors	x \$2.50	
PRODUCTION DIVISION	MATCH FEES	
Registered competitors	x \$2.50	
REVOLVER DIVISION [MATCH FEES	
Registered competitors	x \$2.50	
SINGLE STACK DIVISION [MATCH FEES	
Registered competitors	x \$2.50	
	Total Activity Fees	

SUBMITTED — I am including, with the overall match results, classification summary sheets for each division, and a check payable to **USPSA** for \$________, representing match fees of \$2.50 per registered competitor per division.

SEND TO: USPSA, 872 North Hill Blvd, Burlington, WA 98233



LEVEL II MATCH ACTIVITY REPORT



(With classifier)

PLEASE RETURN RESULTS WITHIN 30 DAYS OF HOLDING THE MATCH

Use this form for your Level II match. Make check payable to USPSA. Please do not include payments for memberships or other items with this check. There will be a \$20 handling fee for all returned checks. Send the originals of the Activity Reports to USPSA. Send a copy to your Section Coordinator.

MATCH TITLE:		MATCH DATE:
CLUB CODE: CLUB N	NAME:	
CLASSIFIER #: (if applicable)		
OPEN DIVISION	MATCH FEES]
Registered competitors	x \$4.00]
LIMITED DIVISION	MATCH FEES]
Registered competitors	x \$4.00	
LIMITED 10 DIVISION	MATCH FEES]
Registered competitors	x \$4.00	
PRODUCTION DIVISION	MATCH FEES]
Registered competitors	x \$4.00	
REVOLVER DIVISION	MATCH FEES]
Registered competitors	x \$4.00	
SINGLE STACK DIVISION	MATCH FEES]
Registered competitors	x \$4.00]
Т	otal Activity Fees	
SUBMITTED — I am including.	with the overall match results.	elassification summary sheets for each

division, and a check payable to **USPSA** for \$, representing match fees of \$4.00 per

SEND TO: USPSA, 872 North Hill Blvd, Burlington, WA 98233

registered competitor per division.



PLEASE RETURN RESULTS WITHIN 30 DAYS OF HOLDING THE MATCH

Make check payable to USPSA. Please do not include payments for memberships or other items with this check. There will be a \$20 handling fee for all returned checks. Send the originals of the Activity Reports to USPSA. Send a copy to your Section Coordinator.

MATCH TITLE:		MATCH DATE:
CLUB CODE:	CLUB NAME:	
CLASSIFIER #: (if applicable)		
OPEN DIVISION	MATCH FEES	7
Registered competitors	x \$5.00	
LIMITED DIVISION	MATCH FEES	٦
Registered competitors	x \$5.00	
LIMITED 10 DIVISION	MATCH FEES	٦
Registered competitors	x \$5.00	
PRODUCTION DIVISION	MATCH FEES	
Registered competitors	x \$5.00	
REVOLVER DIVISION	MATCH FEES	
Registered competitors	x \$5.00	
SINGLE STACK DIVISION	MATCH FEES	٦
Registered competitors	x \$5.00	
	Total Activity Fees	
		h results for each division, a check lees of \$5.00 per registered competitor

SEND TO: USPSA, 872 North Hill Blvd, Burlington, WA 98233

per division. I am also including a statement of match income and expenses.



United States Practical Shooting Association

Phil Strader, President

Kimberly Williams, Executive Director

FORM C

Application For

LEVEL II (previously Sanctioned) or LEVEL III (previously Tournament) Match Status USPSA Practical Pistol Match

This form may be printed out and submitted to USPSA by US Mail to the address below, emailed to val@uspsa.org, or faxed to (360) 855-0380, for processing Event Name Event Date____ Match Director/Club President Phone Numbers: Home () Work () Fax (_______e-mail ______ Club Name Club Code _____ City, State, Zip _____ Status: Level II Level III* *Level III only: We request a Level I Level II Level II NROI Seminar at reduced rates to be run prior to the match. Check this box if no seminar is requested. Courses of Fire: 1. Detailed copies of club (match) courses are attached. 2. We intend to use the following classifiers from the current series. CM . CM Level II matches may use one classifier (additional \$1.50 per competitor), Level III matches may use up to two at no additional charge. Total (Minimum) rounds in match ______ Total number of stages in match _____ Match Director Signature ______ Date application submitted _____ Level II matches must be approved by the NROI Director, or a Range Master appointed by him. Match officials must return this form AND copies of the courses of fire to headquarters 30 days in advance of the event. The NROI director, or a Range Master appointed by him, must approve Level III matches. Hosts must request Level III status 60 days in advance by submitting this completed form, along with the courses of fire, to headquarters. Officials should provide the hosts with a photocopy of this form when completed and approved. Hosts must return a photocopy of this form with their match reports to headquarters. Arbitrations, including the committee's decision, provide invaluable training material for NROI. Please submit copies of all arbitrations to USPSA headquarters. Approved by ______Title ____ USPSA # Date USPSA/IPSC endeavors to ensure safe, fair design and running of practical shooting matches. Match directors and officers of USPSA clubs have indicated their willingness to abide by and run matches under current USPSA rules and policies. However, USPSA has no control over the range configuration, match setup, or administration of the events. We cannot, therefore, accept responsibility for their safe and proper conduct. It is the shooters' responsibility to conduct themselves safely, and the match management's responsibility to conduct a safe match.

USPSA National Office

872 North Hill Blvd, Burlington, WA 98233 (360) 855-2245 FAX (360) 855-0380

e-mail: val@uspsa.org web page: http://www.uspsa.org



USPSA CLUB MATCH


CLASSIFIER SUMMARY SHEET

* OPEN *

Please submit this form, along with a Classifier Match Activity Report and the activity credit fee, to USPSA within 30 days of holding the match. A computer printout, if it is set up in this same format, may be submitted in place of this form.

CLUB NAME:		CLUB CODE:
	Do not use initials.	
MATCH DATE:	CLASSIFIER NA	ME
• Send this form to sheets.	USPSA. Scores will be entere	d from this form. Do not send score
• Record all classif	ier match hit factors on this for	rm.
 Enter only valid leaders zeros, DNFs or D 		URRENT USPSA cards. DO NOT enter
	CM COURSE #	-

	USPSA#	SHOOTER NAME	HIT FACTOR
1.			
2.			
3.			
4.			
5.			
6.			
7.			
8.			
9.			
10.			
11.			
12.			
13.			
14.			





USPSA#	SHOOTER NAME	HIT FACTOR
15.		
16.		
17.		
18.		
19.		
20.		
21.		
22.		
23.		
24.		
25.		
26.		
27.		
28.		
29.		
30.		
31.		
32.		
33.		
34.		
35.		
36.		
37.		
38.		
39.		
40.		



USPSA CLUB MATCH

CLASSIFIER SUMMARY SHEET

* LIMITED *

Please submit this form, along with a Classifier Match Activity Report and the activity credit fee, to USPSA within 30 days of holding the match. A computer printout, if it is set up in this same format, may be submitted in place of this form.

CLUB NAME:		CLUB CODE:
	Do not use initials.	
MATCH DATE:	CLASSIFIER NAM	ИЕ
• Send this form to U sheets.	SPSA. Scores will be input f	from this form. Do not send score
• Record all classifier	match hit factors on this form	m.
 Enter only valid hit zeros, DNFs or DQ 		RRENT USPSA cards. DO NOT enter
	CM COURSE #	

	USPSA#	SHOOTER NAME	HIT FACTOR
1.			
2.			
3.			
4.			
5.			
6.			
7.			
8.			
9.			
10.			
11.			
12.			
13.			
14.			





	USPSA #	SHOOTER NAME	HIT FACTOR
15.			
16.			
17.			
18.			
19.			
20.			
21.			
22.			
23.			
24.			
25.			
26.			
27.			
28.			
29.			
30.			
31.			
32.			
33.			
34.			
35.			
36.			
37.			
38.			
39.			
40.			



CLASSIFIER SUMMARY SHEET * LIMITED 10 *

Please submit this form, along with a Classifier Match Activity Report and the activity credit fee, to USPSA within 30 days of holding the match. A computer printout, if it is set up in this same format, may be submitted in place of this form.

CLUB NAME:		CLUB CODE:
	Do not use initials.	
MATCH DATE:	CLASSIFIER NAM	E
• Send this form to USP sheets.	SA. Scores will be input fr	rom this form. Do not send score
• Record all classifier m	atch hit factors on this form	1.
 Enter only valid hit fac zeros, DNFs or DQs. 	ctors for shooters with CUR	RRENT USPSA cards. DO NOT enter
	CM COURSE #	

	USPSA#	SHOOTER NAME	HIT FACTOR
1.			
2.			
3.			
4.			
5.			
6.			
7.			
8.			
9.			
10.			
11.			
12.			
13.			
14.			





	USPSA #	SHOOTER NAME	HIT FACTOR
15.			
16.			
17.			
18.			
19.			
20.			
21.			
22.			
23.			
24.			
25.			
26.			
27.			
28.			
29.			
30.			
31.			
32.			
33.			
34.			
35.			
36.			
37.			
38.			
39.			
40.			




CLASSIFIER SUMMARY SHEET * PRODUCTION *

Please submit this form, along with a Classifier Match Activity Report and the activity credit fee, to USPSA within 30 days of holding the match. A computer printout, if it is set up in this same format, may be submitted in place of this form.

CLUB NAME:	CLUB CODE:	
	Do not use initials.	
MATCH DATE:	CLASSIFIER NAME	
• Send this form to U sheets.	JSPSA. Scores will be input from this form. Do not send	score
• Record all classifie	er match hit factors on this form.	
 Enter only valid hi zeros, DNFs or DQ 	t factors for shooters with CURRENT USPSA cards. DO s.	NOT enter
	CM COURSE #	

	USPSA#	SHOOTER NAME	HIT FACTOR
1.			
2.			
3.			
4.			
5.			
6.			
7.			
8.			
9.			
10.			
11.			
12.			
13.			
14.			





USPSA#	SHOOTER NAME	HIT FACTOR
15.		
16.		
17.		
18.		
19.		
20.		
21.		
22.		
23.		
24.		
25.		
26.		
27.		
28.		
29.		
30.		
31.		
32.		
33.		
34.		
35.		
36.		
37.		
38.		
39.		
40.		



CLASSIFIER SUMMARY SHEET * REVOLVER *

Please submit this form, along with a Classifier Match Activity Report and the activity credit fee, to USPSA within 30 days of holding the match. A computer printout, if it is set up in this same format, may be submitted in place of this form.

CLUB NAME:	CLUB CODE:
	Do not use initials.
MATCH DATE:	CLASSIFIER NAME
• Send this form to U sheets.	SPSA. Scores will be entered from this form. Do not send score
• Record all classifier	match hit factors on this form.
 Enter only valid hit zeros, DNFs or DQs 	factors for shooters with CURRENT USPSA cards. DO NOT enter s.
	CM COURSE #

	USPSA#	SHOOTER NAME	HIT FACTOR
1.			
2.			
3.			
4.			
5.			
6.			
7.			
8.			
9.			
10.			
11.			
12.			
13.			
14.			





USPSA #	SHOOTER NAME	HIT FACTOR
15.		
16.		
17.		
18.		
19.		
20.		
21.		
22.		
23.		
24.		
25.		
26.		
27.		
28.		
29.		
30.		
31.		
32.		
33.		
34.		
35.		
36.		
37.		
38.		
39.		
40.		




CLASSIFIER SUMMARY SHEET * SINGLE STACK *

Please submit this form, along with a Classifier Match Activity Report and the activity credit fee, to USPSA within 30 days of holding the match. A computer printout, if it is set up in this same format, may be submitted in place of this form.

CLUB NAME:	CLUB CODE:
	Do not use initials.
MATCH DATE:	CLASSIFIER NAME
• Send this form to U sheets.	SPSA. Scores will be entered from this form. Do not send score
• Record all classifier	match hit factors on this form.
 Enter only valid hit zeros, DNFs or DQs 	factors for shooters with CURRENT USPSA cards. DO NOT enter s.
	CM COURSE #

	USPSA#	SHOOTER NAME	HIT FACTOR
1.			
2.			
3.			
4.			
5.			
6.			
7.			
8.			
9.			
10.			
11.			
12.			
13.			
14.			





	USPSA#	SHOOTER NAME	HIT FACTOR
15.			
16.			
17.			
18.			
19.			
20.			
21.			
22.			
23.			
24.			
25.			
26.			
27.			
28.			
29.			
30.			
31.			
32.			
33.			
34.			
35.			
36.			
37.			
38.			
39.			
40.			